Providence 66 Creighton 79

February 02, 2025 • D.J. Sokol Arena - Omaha

FINAL STATISTICS

Official Box Score Providence vs Creighton Game Totals -- Final Statistics February 02, 2025 at D.J. Sokol Arena - Omaha

Providence 66

NA

No.	Player	S	Pts	FG	3FG	FT	OR	DR	TR	PF	Α	ТО	Blk	Stl	Min	+/-
02	EFOSA, GRACE	G	9	2-6	1-2	4-4	0	4	4	4	1	2	0	0	32	-9
13	MORALES, MARTA	F	6	3-5	0-1	0-0	0	4	4	1	4	0	1	0	21	-5
15	SCARLETT, MACKAYLA	G	2	1-3	0-2	0-0	1	0	1	0	1	0	0	0	11	1
22	FARRELL, BRYNN	G	11	4-6	1-2	2-2	1	2	3	5	2	2	1	0	28	1
31	OLSEN, OLIVIA	F	22	10-16	1-3	1-4	1	9	10	3	1	3	0	1	36	-6
01	SHEPPARD, KYLEE	G	9	4-6	1-3	0-2	0	2	2	0	4	0	0	1	34	-14
05	HALL, SOPHI	G	7	2-5	2-5	1-4	0	0	0	3	3	0	0	0	23	-10
10	SIRTAUTAITE, UGNE	F	0	0-1	0-0	0-0	0	0	0	0	0	1	0	0	2	-3
11	SCOTT, NARIAH	G	0	0-1	0-1	0-0	0	0	0	0	0	0	0	0	3	-3
23	BANDOMA, SARAH	С	0	0-0	0-0	0-0	0	0	0	1	0	0	0	0	0	-3
24	KOCH, AUDREY	G	0	0-1	0-0	0-0	0	0	0	0	0	0	0	0	1	-1
33	ARCHIBALD, EMILY	F	0	0-0	0-0	0-0	1	0	1	0	0	0	0	0	9	-13
	TEAM						0	1	1	0		0				
	TOTALS		66	26-50	6-19	8-16	4	22	26	17	16	8	2	2	200	

Shooting By Period						
Period	FG	FG%	3FG	3FG%	FT	FT%
1st Qtr	9-14	64%	2-5	40%	2-2	100%
2nd Qtr	5-11	45%	1-4	25%	0-0	0%
3rd Qtr	6-9	67%	3-4	75%	6-12	50%
4th Qtr	6-16	38%	0-6	00%	0-2	00%
1st Half	14-25	56%	3-9	33%	2-2	100%
2nd Half	12-25	48%	3-10	30%	6-14	43%
Game	26-50	52.0%	6-19	31.6%	8-16	50.0%

Deadball Rebounds: 4,0 Last FG: 4th-00:59
Biggest Run: 11-0
Largest lead: By 6 at 3rd-02:43
Technical Fouls: None.

Creighton 79

No.	Player	S	Pts	FG	3FG	FT	OR	DR	TR	PF	Α	TO	Blk	Stl	Min	+/-
11	LOCKETT, KIANI	G	2	1-3	0-0	0-1	1	4	5	0	2	0	0	0	26	6
14	BRAKE, MALLORY	F	7	3-4	0-1	1-2	2	0	2	2	1	0	1	2	22	-10
15	JENSEN, LAUREN	G	16	6-14	2-6	2-4	0	4	4	4	1	0	0	0	34	10
21	MOGENSEN, MOLLY	G	17	7-11	3-4	0-0	1	7	8	1	5	4	0	0	37	12
30	MALY, MORGAN	F	13	5-13	2-6	1-1	2	3	5	4	3	0	1	0	25	10
02	TOWNSEND, KENNEDY	G	7	3-5	1-3	0-0	0	2	2	0	3	0	0	1	21	7
03	GOLLADAY, SYDNEY	G	0	0-0	0-0	0-0	0	1	1	0	0	0	0	0	1	1
12	HORAN, JAYME	G	16	3-7	2-5	8-9	2	2	4	2	3	0	0	0	21	15
13	HEATHCOCK, ALLISON	G	1	0-0	0-0	1-2	0	0	0	0	0	1	0	0	1	3
33	LITTRELL, BROOKE	F	0	0-2	0-2	0-0	1	1	2	0	1	0	0	0	11	10
35	GENTRY, ELIZABETH	С	0	0-0	0-0	0-0	0	0	0	0	0	0	0	0	1	1
	TEAM						1	0	1	0		1				
	TOTALS		79	28-59	10-27	13-19	10	24	34	13	19	6	2	3	200	

Shooting By Period						
Period	FG	FG%	3FG	3FG%	FT	FT%
1st Qtr	9-16	56%	2-5	40%	2-3	67%
2nd Qtr	6-13	46%	5-8	63%	0-0	0%
3rd Qtr	5-15	33%	1-9	11%	3-4	75%
4th Qtr	8-15	53%	2-5	40%	8-12	67%
1st Half	15-29	52%	7-13	54%	2-3	67%
2nd Half	13-30	43%	3-14	21%	11-16	69%
Game	28-59	47.5%	10-27	37.0%	13-19	68.4%

Deadball Rebounds: 5,0 Last FG: 4th-02:25 Biggest Run: 15-0 Largest lead: By 13 at 4th-00:30 Technical Fouls: None.

<u>Game Notes:</u>
Officials: **Alexis Perez, Ashley Gloss, Tasha Smith**Attendance: **2239**

Start Time: 02:04 PM ET End Time: 04:05 PM ET Game Duration: 2:01 Conference Game;

Score	1st	2nd	3rd	4th	TOT
PRO	22	11	21	12	66
CRE	22	17	14	26	79

PRO led for 18:54. CRE led for 15:54. Game was tied for 5:11.
Times tied: 6 Lead Changes: 7

Points	PRO	CRE
In the Paint	38	30
Off Turns	6	6
2nd Chance	6	17
Fast Break	0	8
Bench	16	24
Per Poss	1.119 31/59	1.274 35/62

Official Box Score Providence vs Creighton First Half Statistics Only February 02, 2025 at D.J. Sokol Arena - Omaha



Providence 33

No.	Player	S	Pts	FG	3FG	FT	OR	DR	TR	PF	Α	TO	Blk	Stl	Min	+/-
01	SHEPPARD, KYLEE	G	5	2-3	1-2	0-0	0	1	1	0	1	0	0	1	15	-8
02	EFOSA, GRACE	G	7	2-3	1-1	2-2	0	3	3	2	0	1	0	0	17	-5
05	HALL, SOPHI	G	3	1-1	1-1	0-0	0	0	0	0	0	0	0	0	7	-5
10	SIRTAUTAITE, UGNE	F	0	0-1	0-0	0-0	0	0	0	0	0	1	0	0	2	-3
11	SCOTT, NARIAH	G	0	0-1	0-1	0-0	0	0	0	0	0	0	0	0	2	-2
13	MORALES, MARTA	F	6	3-4	0-1	0-0	0	2	2	1	2	0	0	0	15	-2
15	SCARLETT, MACKAYLA	G	2	1-2	0-1	0-0	1	0	1	0	1	0	0	0	8	1
22	FARRELL, BRYNN	G	2	1-2	0-1	0-0	1	1	2	1	2	1	1	0	14	1
23	BANDOMA, SARAH	С	0	0-0	0-0	0-0	0	0	0	1	0	0	0	0	0	-3
24	KOCH, AUDREY	G	0	0-0	0-0	0-0	0	0	0	0	0	0	0	0	0	0
31	OLSEN, OLIVIA	F	8	4-8	0-1	0-0	0	1	1	0	1	1	0	0	16	1
33	ARCHIBALD, EMILY	F	0	0-0	0-0	0-0	1	0	1	0	0	0	0	0	4	-5
	TEAM		0	0-0	0-0	0-0	0	1	1	0	0	0	0	0	0	
	TOTALS		33	14-25	3-9	2-2	3	9	12	5	7	4	1	1	100	

Shooting By Period Period	FG	FG%	3FG	3FG%	FT	FT%
1st Qtr	9-14	64%	2-5	40%	2-2	100%
2nd Qtr	5-11	45%	1-4	25%	0-0	0%
1st Half	14-25	56%	3-9	33%	2-2	100%
Game	26-50	52.0%	6-19	31.6%	8-16	50.0%

Deadball Rebounds: 4,0 Last FG Half: PRO 2nd-00:02

Creighton 39

No.	Player	S	Pts	FG	3FG	FT	OR	DR	TR	PF	Α	TO	Blk	Stl	Min	+/-
02	TOWNSEND, KENNEDY	G	3	1-1	1-1	0-0	0	1	1	0	2	0	0	1	12	4
03	GOLLADAY, SYDNEY	G	0	0-0	0-0	0-0	0	0	0	0	0	0	0	0	0	0
11	LOCKETT, KIANI	G	0	0-1	0-0	0-0	1	0	1	0	1	0	0	0	12	-2
12	HORAN, JAYME	G	5	1-3	1-3	2-3	0	1	1	0	2	0	0	0	10	6
13	HEATHCOCK, ALLISON	G	0	0-0	0-0	0-0	0	0	0	0	0	0	0	0	0	0
14	BRAKE, MALLORY	F	4	2-2	0-0	0-0	1	0	1	0	0	0	0	1	10	-2
15	JENSEN, LAUREN	G	12	5-8	2-3	0-0	0	1	1	2	0	0	0	0	19	10
21	MOGENSEN, MOLLY	G	10	4-7	2-3	0-0	1	3	4	1	2	2	0	0	18	6
30	MALY, MORGAN	F	5	2-7	1-3	0-0	1	2	3	1	3	0	0	0	13	0
33	LITTRELL, BROOKE	F	0	0-0	0-0	0-0	1	0	1	0	0	0	0	0	7	8
35	GENTRY, ELIZABETH	С	0	0-0	0-0	0-0	0	0	0	0	0	0	0	0	0	0
	TEAM		0	0-0	0-0	0-0	0	0	0	0	0	0	0	0	0	
	TOTALS		39	15-29	7-13	2-3	5	8	13	4	10	2	0	2	100	

Shooting By Period Period	FG	FG%	3FG	3FG%	FT	FT%
1st Qtr	9-16	56%	2-5	40%	2-3	67%
2nd Qtr	6-13	46%	5-8	63%	0-0	0%
1st Half	15-29	52%	7-13	54%	2-3	67%
Game	28-59	47.5%	10-27	37.0%	13-19	68.4%

Deadball Rebounds: 5,0 Last FG Half: CRE 2nd-00:41

<u>Game Notes:</u>
Officials: **Alexis Perez, Ashley Gloss, Tasha Smith**Attendance: **2239**

	Score	1st	2nd	3rd	4th	TOT
	PRO	22	11	21	12	66
ĺ	CRE	22	17	14	26	79

Points from (This Period)	PRO	CRE
In the Paint	20	12
Off Turns	2	5
2nd Chance	4	12
Fast Break	0	0
Bench	8	8

Official Box Score Providence vs Creighton First Quarter Statistics Only February 02, 2025 at D.J. Sokol Arena - Omaha



Providence 22

	TOTALS		22	9-14	2-5	2-2	2	4	6	3	4	1	0	0	50	
	TEAM						0	1	1	0		0				
33	ARCHIBALD, EMILY	F	0	0-0	0-0	0-0	1	0	1	0	0	0	0	0	4	-5
24	KOCH, AUDREY	G	0	0-0	0-0	0-0	0	0	0	0	0	0	0	0	0	0
23	BANDOMA, SARAH	С	0	0-0	0-0	0-0	0	0	0	1	0	0	0	0	0	-3
11	SCOTT, NARIAH	G	0	0-0	0-0	0-0	0	0	0	0	0	0	0	0	0	0
10	SIRTAUTAITE, UGNE	F	0	0-0	0-0	0-0	0	0	0	0	0	0	0	0	0	0
05	HALL, SOPHI	G	0	0-0	0-0	0-0	0	0	0	0	0	0	0	0	0	0
01	SHEPPARD, KYLEE	G	5	2-2	1-1	0-0	0	0	0	0	0	0	0	0	5	-2
31	OLSEN, OLIVIA	F	6	3-5	0-1	0-0	0	0	0	0	1	0	0	0	10	3
22	FARRELL, BRYNN	G	0	0-0	0-0	0-0	0	0	0	1	1	1	0	0	6	5
15	SCARLETT, MACKAYLA	G	0	0-1	0-1	0-0	1	0	1	0	1	0	0	0	5	2
13	MORALES, MARTA	F	4	2-3	0-1	0-0	0	1	1	1	1	0	0	0	10	0
02	EFOSA, GRACE	G	7	2-3	1-1	2-2	0	2	2	0	0	0	0	0	10	0
No.	Player	S	Pts	FG	3FG	FT	OR	DR	TR	PF	Α	TO	Blk	Stl	Min	+/-

Shooting By Period						
Period	FG	FG%	3FG	3FG%	FT	FT%
1st Qtr	9-14	64%	2-5	40%	2-2	100%
2nd Qtr	5-11	45%	1-4	25%	0-0	0%
1st Half	9-14	64%	2-5	40%	2-2	100%
1st Half	14-25	56%	3-9	33%	2-2	100%
Game	26-50	52.0%	6-19	31.6%	8-16	50.0%

Deadball Rebounds: 4,0

Creighton 22

•.•	·9····															
No.	Player	S	Pts	FG	3FG	FT	OR	DR	TR	PF	Α	TO	Blk	Stl	Min	+/-
11	LOCKETT, KIANI	G	0	0-0	0-0	0-0	1	0	1	0	1	0	0	0	6	-2
14	BRAKE, MALLORY	F	4	2-2	0-0	0-0	1	0	1	0	0	0	0	0	4	-2
15	JENSEN, LAUREN	G	6	3-6	0-1	0-0	0	0	0	1	0	0	0	0	10	0
21	MOGENSEN, MOLLY	G	2	1-2	0-0	0-0	1	1	2	1	1	0	0	0	8	0
30	MALY, MORGAN	F	2	1-3	0-1	0-0	0	1	1	0	1	0	0	0	6	-5
02	TOWNSEND, KENNEDY	G	3	1-1	1-1	0-0	0	0	0	0	0	0	0	0	6	2
03	GOLLADAY, SYDNEY	G	0	0-0	0-0	0-0	0	0	0	0	0	0	0	0	0	0
12	HORAN, JAYME	G	5	1-2	1-2	2-3	0	1	1	0	1	0	0	0	6	2
13	HEATHCOCK, ALLISON	G	0	0-0	0-0	0-0	0	0	0	0	0	0	0	0	0	0
33	LITTRELL, BROOKE	F	0	0-0	0-0	0-0	0	0	0	0	0	0	0	0	4	5
35	GENTRY, ELIZABETH	С	0	0-0	0-0	0-0	0	0	0	0	0	0	0	0	0	0
	TEAM						0	0	0	0		0				
	TOTALS		22	9-16	2-5	2-3	3	3	6	2	4	0	0	0	50	

Shooting By Period						
Period	FG	FG%	3FG	3FG%	FT	FT%
1st Qtr	9-16	56%	2-5	40%	2-3	67%
2nd Qtr	6-13	46%	5-8	63%	0-0	0%
1st Half	9-16	56%	2-5	40%	2-3	67%
1st Half	15-29	52%	7-13	54%	2-3	67%
Game	28-59	47.5%	10-27	37.0%	13-19	68.4%

Deadball Rebounds: 5,0

<u>Game Notes:</u>
Officials: **Alexis Perez, Ashley Gloss, Tasha Smith**Attendance: **2239**

Score	1st	2nd	3rd	4th	TOT
PRO	22	11	21	12	66
CRE	22	17	14	26	79

Points (This Period)	PRO	CRE
In the Paint	12	12
Off Turns	0	0
2nd Chance	2	7
Fast Break	0	0
Bench	5	8
Per Poss	1.571	1.571

Official Play-By-Play Providence vs Creighton First Quarter February 02, 2025 at D.J. Sokol Arena - Omaha



Period 1 Starters:

Providence: 2 EFOSA,GRACE (G); 13 MORALES,MARTA (F); 15 SCARLETT,MACKAYLA (G); 22 FARRELL,BRYNN (G); 31 OLSEN,OLIVIA (F); Creighton: 11 LOCKETT,KIANI (G); 14 BRAKE,MALLORY (F); 15 JENSEN,LAUREN (G); 21 MOGENSEN,MOLLY (G); 30 MALY,MORGAN (F);

Time	VISITORS: Providence	Score	Margin	HOME: Creighton
09:58	GOOD! LAYUP by OLSEN, OLIVIA	0-2	V 2	
09:58	ASSIST by SCARLETT, MACKAYLA			
09:44				MISSED JUMPER by MOGENSEN, MOLLY
09:38				REBOUND (OFF) by BRAKE, MALLORY
09:38		2-2	Т	GOOD! JUMPER by BRAKE, MALLORY
09:34	FOUL (OFF) by FARRELL, BRYNN			
09:34	TURNOVER (OFFENSIVE) by FARRELL, BRYNN			
09:26				MISSED LAYUP by JENSEN, LAUREN
09:21	REBOUND (DEF) by MORALES, MARTA			
08:15	GOOD! JUMPER by MORALES, MARTA [PNT]	2-4	V 2	
07:53		4-4	T	GOOD! JUMPER by BRAKE, MALLORY
07:53				ASSIST by MALY, MORGAN
07:40	GOOD! LAYUP by OLSEN, OLIVIA [PNT]	4-6	V 2	
07:40	ASSIST by FARRELL, BRYNN			
07:19		6-6	Т	GOOD! LAYUP by JENSEN, LAUREN
06:51	MISSED 3PTR by SCARLETT, MACKAYLA			,
06:51	REBOUND (OFF) by SCARLETT, MACKAYLA			
06:51				FOUL (PERSONAL) by MOGENSEN, MOLLY
06:42	MISSED LAYUP by OLSEN, OLIVIA			, , ,
06:39	i i			REBOUND (DEF) by MALY, MORGAN
06:29				MISSED JUMPER by MALY, MORGAN
06:23	REBOUND (DEF) by EFOSA, GRACE			, , , , , , , , , , , , , , , , , , , ,
05:56	GOOD! LAYUP by MORALES, MARTA [PNT]	6-8	V 2	
05:43				MISSED 3PTR by MALY, MORGAN
05:39	REBOUND (DEF) by TEAM			misses of the symmetry metror at
05:38	112330112 (32173) 127411			SUB OUT: BRAKE, MALLORY
05:38				SUB OUT: MOGENSEN, MOLLY
05:38				SUB IN: TOWNSEND, KENNEDY
05:38				SUB IN: HORAN, JAYME
05:03				FOUL (PERSONAL) by JENSEN, LAUREN
05:03	SUB OUT: SCARLETT, MACKAYLA			TOOL (FERSONAL) BY SENSEN, EACHEN
05:03	SUB IN: SHEPPARD, KYLEE		V 3	
05:03	GOOD! FT by EFOSA, GRACE	6-9		
05:03	GOOD! FT by EFOSA, GRACE	6-10	V 4	MICCED ODTD by JENICEN I ALIDEN
04:57				MISSED 3PTR by JENSEN, LAUREN
04:57		0.10	\/ 2	REBOUND (OFF) by LOCKETT, KIANI
04:57	COOR ORTE by CHERRADO 10/15F	8-10	V 2	GOOD! LAYUP by MALY, MORGAN [PNT]
04:41	GOOD! 3PTR by SHEPPARD, KYLEE	8-13	V 5	
04:41	ASSIST by OLSEN, OLIVIA			
04:30		10-13	V 3	GOOD! LAYUP by JENSEN, LAUREN
04:30				ASSIST by HORAN, JAYME
04:10	GOOD! LAYUP by OLSEN, OLIVIA	10-15	V 5	
04:10	ASSIST by MORALES, MARTA			
03:59	FOUL (PERSONAL) by MORALES, MARTA			
03:59				SUB OUT: MALY, MORGAN
03:59				SUB IN: LITTRELL, BROOKE
03:59	SUB OUT: FARRELL, BRYNN			
03:59	SUB OUT: OLSEN, OLIVIA			
03:59	SUB IN: BANDOMA, SARAH			
03:59	SUB IN: ARCHIBALD, EMILY			
03:58		13-15	V 2	GOOD! 3PTR by HORAN, JAYME
03:58				ASSIST by LOCKETT, KIANI
03:46	MISSED LAYUP by EFOSA, GRACE			
03:42				REBOUND (DEF) by HORAN, JAYME
03:39	FOUL (PERSONAL) by BANDOMA, SARAH			
03:39				SUB OUT: LOCKETT, KIANI
03:39				SUB IN: MOGENSEN, MOLLY
03:39	SUB OUT: BANDOMA, SARAH			
03:39	SUB IN: OLSEN, OLIVIA			
03:39		14-15	V 1	GOOD! FT by HORAN, JAYME
03:39				MISSED FT by HORAN, JAYME

Time	VISITORS: Providence	Score	Margin	HOME: Creighton
03:39				REBOUND (OFF) by TEAM
03:39		15-15	Т	GOOD! FT by HORAN, JAYME
03:11	MISSED 3PTR by OLSEN, OLIVIA			
03:08	REBOUND (OFF) by ARCHIBALD, EMILY			
03:06	GOOD! LAYUP by SHEPPARD, KYLEE	15-17	V 2	
02:51				MISSED 3PTR by HORAN, JAYME
02:48				REBOUND (OFF) by MOGENSEN, MOLLY
02:30		18-17	H 1	GOOD! 3PTR by TOWNSEND, KENNEDY
02:30				ASSIST by MOGENSEN, MOLLY
02:01	MISSED 3PTR by MORALES, MARTA			
01:58				REBOUND (DEF) by MOGENSEN, MOLLY
01:48				MISSED JUMPER by JENSEN, LAUREN
01:44	REBOUND (DEF) by EFOSA, GRACE			
01:41	GOOD! JUMPER by EFOSA, GRACE	18-19	V 1	
01:06		20-19	H 1	GOOD! LAYUP by JENSEN, LAUREN
00:35	GOOD! 3PTR by EFOSA, GRACE	20-22	V 2	
00:04		22-22	Т	GOOD! LAYUP by MOGENSEN, MOLLY

Providence 22, Creighton 22

Points (This Period)	PRO	CRE
In the Paint	12	12
Off Turns	0	0
2nd Chance	2	7
Fast Break	0	0
Bench	5	8
Per Poss	1.571 10/14	1.571 10/14

Official Box Score Providence vs Creighton Second Quarter Statistics Only February 02, 2025 at D.J. Sokol Arena - Omaha



Providence 11

No.	Player	S	Pts	FG	3FG	FT	OR	DR	TR	PF	Α	TO	Blk	Stl	Min	+/-
02	EFOSA, GRACE	G	0	0-0	0-0	0-0	0	1	1	2	0	1	0	0	7	-5
13	MORALES, MARTA	F	2	1-1	0-0	0-0	0	1	1	0	1	0	0	0	5	-2
15	SCARLETT, MACKAYLA	G	2	1-1	0-0	0-0	0	0	0	0	0	0	0	0	3	-1
22	FARRELL, BRYNN	G	2	1-2	0-1	0-0	1	1	2	0	1	0	1	0	8	-4
31	OLSEN, OLIVIA	F	2	1-3	0-0	0-0	0	1	1	0	0	1	0	0	6	-2
01	SHEPPARD, KYLEE	G	0	0-1	0-1	0-0	0	1	1	0	1	0	0	1	10	-6
05	HALL, SOPHI	G	3	1-1	1-1	0-0	0	0	0	0	0	0	0	0	7	-5
10	SIRTAUTAITE, UGNE	F	0	0-1	0-0	0-0	0	0	0	0	0	1	0	0	2	-3
11	SCOTT, NARIAH	G	0	0-1	0-1	0-0	0	0	0	0	0	0	0	0	2	-2
23	BANDOMA, SARAH	С	0	0-0	0-0	0-0	0	0	0	0	0	0	0	0	0	0
24	KOCH, AUDREY	G	0	0-0	0-0	0-0	0	0	0	0	0	0	0	0	0	0
33	ARCHIBALD, EMILY	F	0	0-0	0-0	0-0	0	0	0	0	0	0	0	0	0	0
	TEAM						0	0	0	0		0				
	TOTALS		11	5-11	1-4	0-0	1	5	6	2	3	3	1	1	50	

Shooting By Period						
Period	FG	FG%	3FG	3FG%	FT	FT%
3rd Qtr	6-9	67%	3-4	75%	6-12	50%
4th Qtr	6-16	38%	0-6	00%	0-2	00%
2nd Half	5-11	45%	1-4	25%	0-0	0%
2nd Half	12-25	48%	3-10	30%	6-14	43%
Game	26-50	52.0%	6-19	31.6%	8-16	50.0%

Deadball Rebounds: 4,0

Creighton 17

	TOTALS		17	6-13	5-8	0-0	2	5	7	2	6	2	0	2	50	
	TEAM						0	0	0	0		0				
35	GENTRY, ELIZABETH	С	0	0-0	0-0	0-0	0	0	0	0	0	0	0	0	0	0
33	LITTRELL, BROOKE	F	0	0-0	0-0	0-0	1	0	1	0	0	0	0	0	3	3
13	HEATHCOCK, ALLISON	G	0	0-0	0-0	0-0	0	0	0	0	0	0	0	0	0	0
12	HORAN, JAYME	G	0	0-1	0-1	0-0	0	0	0	0	1	0	0	0	4	4
03	GOLLADAY, SYDNEY	G	0	0-0	0-0	0-0	0	0	0	0	0	0	0	0	0	0
02	TOWNSEND, KENNEDY	G	0	0-0	0-0	0-0	0	1	1	0	2	0	0	1	6	2
30	MALY, MORGAN	F	3	1-4	1-2	0-0	1	1	2	1	2	0	0	0	7	5
21	MOGENSEN, MOLLY	G	8	3-5	2-3	0-0	0	2	2	0	1	2	0	0	10	6
15	JENSEN, LAUREN	G	6	2-2	2-2	0-0	0	1	1	1	0	0	0	0	9	10
14	BRAKE, MALLORY	F	0	0-0	0-0	0-0	0	0	0	0	0	0	0	1	6	0
11	LOCKETT, KIANI	G	0	0-1	0-0	0-0	0	0	0	0	0	0	0	0	6	0
No.	Player	S	Pts	FG	3FG	FT	OR	DR	TR	PF	Α	TO	Blk	Stl	Min	+/-

Shooting By Period						
Period	FG	FG%	3FG	3FG%	FT	FT%
3rd Qtr	5-15	33%	1-9	11%	3-4	75%
4th Qtr	8-15	53%	2-5	40%	8-12	67%
2nd Half	6-13	46%	5-8	63%	0-0	0%
2nd Half	13-30	43%	3-14	21%	11-16	69%
Game	28-59	47.5%	10-27	37.0%	13-19	68.4%

Deadball Rebounds: 5,0

<u>Game Notes:</u>
Officials: **Alexis Perez, Ashley Gloss, Tasha Smith**Attendance: **2239**


Score	1st	2nd	3rd	4th	TOT
PRO	22	11	21	12	66
CRE	22	17	14	26	79

Points (This Period)	PRO	CRE
In the Paint	8	0
Off Turns	2	5
2nd Chance	2	5
Fast Break	0	0
Bench	3	0
Per Poss	0.846 5/13	1.308 6/13

Official Play-By-Play Providence vs Creighton Second Quarter February 02, 2025 at D.J. Sokol Arena - Omaha









Time	VISITORS: Providence	Score	Margin	HOME: Creighton
03:37				REBOUND (OFF) by MALY, MORGAN
03:36		34-29	H 5	GOOD! 3PTR by MOGENSEN, MOLLY
03:36				ASSIST by TOWNSEND, KENNEDY
02:51	FOUL (OFF) by EFOSA, GRACE			
02:51	TURNOVER (OFFENSIVE) by EFOSA, GRACE			
02:51				SUB OUT: MALY, MORGAN
02:51				SUB IN: LITTRELL, BROOKE
02:51	SUB OUT: EFOSA, GRACE			
02:51	SUB OUT: FARRELL, BRYNN			
02:51	SUB IN: SCOTT, NARIAH			
02:51	SUB IN: OLSEN, OLIVIA			
02:23				MISSED 3PTR by MOGENSEN, MOLLY
02:19	REBOUND (DEF) by MORALES, MARTA			
02:16	TURNOVER (LOSTBALL) by OLSEN, OLIVIA			
02:16				STEAL by TOWNSEND, KENNEDY
02:03				MISSED 3PTR by HORAN, JAYME
01:59				REBOUND (OFF) by LITTRELL, BROOKE
01:55		36-29	H 7	GOOD! JUMPER by MOGENSEN, MOLLY
01:55				ASSIST by TOWNSEND, KENNEDY
01:33	MISSED 3PTR by SCOTT, NARIAH			
01:33	TIMEOUT 30SEC			
01:30				REBOUND (DEF) by TOWNSEND, KENNEDY
01:16				TURNOVER (TRAVEL) by MOGENSEN, MOLLY
01:16	SUB OUT: SCOTT, NARIAH			
01:16	SUB IN: FARRELL, BRYNN			
00:57	GOOD! LAYUP by MORALES, MARTA	36-31	H 5	
00:41		39-31	H 8	GOOD! 3PTR by JENSEN, LAUREN
00:41				ASSIST by MOGENSEN, MOLLY
00:07	MISSED 3PTR by SHEPPARD, KYLEE			·
00:07	REBOUND (OFF) by FARRELL, BRYNN			
00:07				FOUL (PERSONAL) by JENSEN, LAUREN
00:07				SUB OUT: JENSEN, LAUREN
00:07				SUB OUT: LITTRELL, BROOKE
00:07				SUB IN: LOCKETT, KIANI
00:07				SUB IN: BRAKE, MALLORY
00:02	GOOD! LAYUP by OLSEN, OLIVIA [PNT]	39-33	H 6	
00:02	ASSIST by FARRELL, BRYNN			

Providence 33, Creighton 39

Points (This Period)	PRO	CRE
In the Paint	8	0
Off Turns	2	5
2nd Chance	2	5
Fast Break	0	0
Bench	3	0
Per Poss	0.846 5/13	1.308 6/13

Official Box Score Providence vs Creighton Second Half Statistics Only February 02, 2025 at D.J. Sokol Arena - Omaha



Providence 33

No.	Player	S	Pts	FG	3FG	FT	OR	DR	TR	PF	Α	TO	Blk	Stl	Min	+/-
01	SHEPPARD, KYLEE	G	4	2-3	0-1	0-2	0	1	1	0	3	0	0	0	19	-6
02	EFOSA, GRACE	G	2	0-3	0-1	2-2	0	1	1	2	1	1	0	0	15	-4
05	HALL, SOPHI	G	4	1-4	1-4	1-4	0	0	0	3	3	0	0	0	17	-5
10	SIRTAUTAITE, UGNE	F	0	0-0	0-0	0-0	0	0	0	0	0	0	0	0	0	0
11	SCOTT, NARIAH	G	0	0-0	0-0	0-0	0	0	0	0	0	0	0	0	1	-1
13	MORALES, MARTA	F	0	0-1	0-0	0-0	0	2	2	0	2	0	1	0	5	-3
15	SCARLETT, MACKAYLA	G	0	0-1	0-1	0-0	0	0	0	0	0	0	0	0	3	0
22	FARRELL, BRYNN	G	9	3-4	1-1	2-2	0	1	1	4	0	1	0	0	14	0
23	BANDOMA, SARAH	С	0	0-0	0-0	0-0	0	0	0	0	0	0	0	0	0	0
24	KOCH, AUDREY	G	0	0-1	0-0	0-0	0	0	0	0	0	0	0	0	1	-1
31	OLSEN, OLIVIA	F	14	6-8	1-2	1-4	1	8	9	3	0	2	0	1	20	-7
33	ARCHIBALD, EMILY	F	0	0-0	0-0	0-0	0	0	0	0	0	0	0	0	5	-8
	TEAM		0	0-0	0-0	0-0	0	0	0	0	0	0	0	0	0	
	TOTALS		33	12-25	3-10	6-14	1	13	14	12	9	4	1	1	100	

Shooting By Period						
Period	FG	FG%	3FG	3FG%	FT	FT%
3rd Qtr	6-9	67%	3-4	75%	6-12	50%
4th Qtr	6-16	38%	0-6	00%	0-2	00%
2nd Half	12-25	48%	3-10	30%	6-14	43%
Game	26-50	52.0%	6-19	31.6%	8-16	50.0%

Deadball Rebounds: 4,0 Last FG Half: PRO 4th-00:59

Creighton 40

ignton To															
Player	S	Pts	FG	3FG	FT	OR	DR	TR	PF	Α	TO	Blk	Stl	Min	+/-
TOWNSEND, KENNEDY	G	4	2-4	0-2	0-0	0	1	1	0	1	0	0	0	9	3
GOLLADAY, SYDNEY	G	0	0-0	0-0	0-0	0	1	1	0	0	0	0	0	1	1
LOCKETT, KIANI	G	2	1-2	0-0	0-1	0	4	4	0	1	0	0	0	14	8
HORAN, JAYME	G	11	2-4	1-2	6-6	2	1	3	2	1	0	0	0	11	9
HEATHCOCK, ALLISON	G	1	0-0	0-0	1-2	0	0	0	0	0	1	0	0	1	3
BRAKE, MALLORY	F	3	1-2	0-1	1-2	1	0	1	2	1	0	1	1	12	-8
JENSEN, LAUREN	G	4	1-6	0-3	2-4	0	3	3	2	1	0	0	0	15	0
MOGENSEN, MOLLY	G	7	3-4	1-1	0-0	0	4	4	0	3	2	0	0	19	6
MALY, MORGAN	F	8	3-6	1-3	1-1	1	1	2	3	0	0	1	0	12	10
LITTRELL, BROOKE	F	0	0-2	0-2	0-0	0	1	1	0	1	0	0	0	4	2
GENTRY, ELIZABETH	С	0	0-0	0-0	0-0	0	0	0	0	0	0	0	0	1	1
TEAM		0	0-0	0-0	0-0	1	0	1	0	0	1	0	0	0	
TOTALS		40	13-30	3-14	11-16	5	16	21	9	9	4	2	1	100	
	Player TOWNSEND, KENNEDY GOLLADAY, SYDNEY LOCKETT, KIANI HORAN, JAYME HEATHCOCK, ALLISON BRAKE, MALLORY JENSEN, LAUREN MOGENSEN, MOLLY MALY, MORGAN LITTRELL, BROOKE GENTRY, ELIZABETH TEAM	Player S TOWNSEND, KENNEDY G GOLLADAY, SYDNEY G LOCKETT, KIANI G HORAN, JAYME G HEATHCOCK, ALLISON G BRAKE, MALLORY F JENSEN, LAUREN G MOGENSEN, MOLLY G MALY, MORGAN F LITTRELL, BROOKE F GENTRY, ELIZABETH C TEAM	Player S Pts TOWNSEND, KENNEDY G 4 GOLLADAY, SYDNEY G 0 LOCKETT, KIANI G 2 HORAN, JAYME G 11 HEATHCOCK, ALLISON G 1 BRAKE, MALLORY F 3 JENSEN, LAUREN G 4 MOGENSEN, MOLLY G 7 MALY, MORGAN F 8 LITTRELL, BROOKE F 0 GENTRY, ELIZABETH C 0	Player S Pts FG TOWNSEND, KENNEDY G 4 2-4 GOLLADAY, SYDNEY G 0 0-0 LOCKETT, KIANI G 2 1-2 HORAN, JAYME G 11 2-4 HEATHCOCK, ALLISON G 1 0-0 BRAKE, MALLORY F 3 1-2 JENSEN, LAUREN G 4 1-6 MOGENSEN, MOLLY G 7 3-4 MALY, MORGAN F 8 3-6 LITTRELL, BROOKE F 0 0-2 GENTRY, ELIZABETH C 0 0-0 TEAM 0 0-0	Player S Pts FG 3FG TOWNSEND, KENNEDY G 4 2-4 0-2 GOLLADAY, SYDNEY G 0 0-0 0-0 LOCKETT, KIANI G 2 1-2 0-0 HORAN, JAYME G 11 2-4 1-2 HEATHCOCK, ALLISON G 1 0-0 0-0 BRAKE, MALLORY F 3 1-2 0-1 JENSEN, LAUREN G 4 1-6 0-3 MOGENSEN, MOLLY G 7 3-4 1-1 MALY, MORGAN F 8 3-6 1-3 LITTRELL, BROOKE F 0 0-2 0-2 GENTRY, ELIZABETH C 0 0-0 0-0	Player S Pts FG 3FG FT TOWNSEND, KENNEDY G 4 2-4 0-2 0-0 GOLLADAY, SYDNEY G 0 0-0 0-0 0-0 LOCKETT, KIANI G 2 1-2 0-0 0-1 HORAN, JAYME G 11 2-4 1-2 6-6 HEATHCOCK, ALLISON G 1 0-0 0-0 1-2 BRAKE, MALLORY F 3 1-2 0-1 1-2 JENSEN, LAUREN G 4 1-6 0-3 2-4 MOGENSEN, MOLLY G 7 3-4 1-1 0-0 MALY, MORGAN F 8 3-6 1-3 1-1 LITTRELL, BROOKE F 0 0-2 0-2 0-0 GENTRY, ELIZABETH C 0 0-0 0-0 0-0	Player S Pts FG 3FG FT OR TOWNSEND, KENNEDY G 4 2-4 0-2 0-0 0 GOLLADAY, SYDNEY G 0 0-0 0-0 0-0 0 LOCKETT, KIANI G 2 1-2 0-0 0-1 0 HORAN, JAYME G 11 2-4 1-2 6-6 2 HEATHCOCK, ALLISON G 1 0-0 0-0 1-2 0 BRAKE, MALLORY F 3 1-2 0-1 1-2 1 JENSEN, LAUREN G 4 1-6 0-3 2-4 0 MOGENSEN, MOLLY G 7 3-4 1-1 0-0 0 MALY, MORGAN F 8 3-6 1-3 1-1 1 LITTRELL, BROOKE F 0 0-2 0-2 0-0 0 GENTRY, ELIZABETH C 0 0-0 0-0 0-0 0 <td>Player S Pts FG 3FG FT OR DR TOWNSEND, KENNEDY G 4 2-4 0-2 0-0 0 1 GOLLADAY, SYDNEY G 0 0-0 0-0 0-0 0 1 LOCKETT, KIANI G 2 1-2 0-0 0-1 0 4 HORAN, JAYME G 11 2-4 1-2 6-6 2 1 HEATHCOCK, ALLISON G 1 0-0 0-0 1-2 0 0 BRAKE, MALLORY F 3 1-2 0-1 1-2 1 0 JENSEN, LAUREN G 4 1-6 0-3 2-4 0 3 MOGENSEN, MOLLY G 7 3-4 1-1 0-0 0 4 MALY, MORGAN F 8 3-6 1-3 1-1 1 1 LITTRELL, BROOKE F 0 0-2 0-2 0-0</td> <td>Player S Pts FG 3FG FT OR DR TR TOWNSEND, KENNEDY G 4 2-4 0-2 0-0 0 1 1 GOLLADAY, SYDNEY G 0 0-0 0-0 0-0 0 1 1 LOCKETT, KIANI G 2 1-2 0-0 0-1 0 4 4 HORAN, JAYME G 11 2-4 1-2 6-6 2 1 3 HEATHCOCK, ALLISON G 1 0-0 0-0 1-2 0 0 0 BRAKE, MALLORY F 3 1-2 0-1 1-2 1 0 1 JENSEN, LAUREN G 4 1-6 0-3 2-4 0 3 3 MOGENSEN, MOLLY G 7 3-4 1-1 0-0 0 4 4 MALY, MORGAN F 8 3-6 1-3 1-1 1</td> <td>Player S Pts FG 3FG FT OR DR TR PF TOWNSEND, KENNEDY G 4 2-4 0-2 0-0 0 1 1 0 GOLLADAY, SYDNEY G 0 0-0 0-0 0-0 0 1 1 0 LOCKETT, KIANI G 2 1-2 0-0 0-1 0 4 4 0 HORAN, JAYME G 11 2-4 1-2 6-6 2 1 3 2 HEATHCOCK, ALLISON G 1 0-0 0-0 1-2 0 0 0 0 BRAKE, MALLORY F 3 1-2 0-1 1-2 1 0 1 2 JENSEN, LAUREN G 4 1-6 0-3 2-4 0 3 3 2 MOGENSEN, MOLLY G 7 3-4 1-1 0-0 0 4 4 0<td>Player S Pts FG 3FG FT OR DR TR PF A TOWNSEND, KENNEDY G 4 2-4 0-2 0-0 0 1 1 0 1 GOLLADAY, SYDNEY G 0 0-0 0-0 0-0 0 1 1 0 0 LOCKETT, KIANI G 2 1-2 0-0 0-1 0 4 4 0 1 HORAN, JAYME G 11 2-4 1-2 6-6 2 1 3 2 1 HEATHCOCK, ALLISON G 1 0-0 0-0 1-2 0 0 0 0 0 BRAKE, MALLORY F 3 1-2 0-1 1-2 1 0 1 2 1 JENSEN, LAUREN G 4 1-6 0-3 2-4 0 3 3 2 1 MOGENSEN, MOLLY G</td><td>Player S Pts FG 3FG FT OR DR TR PF A TO TOWNSEND, KENNEDY G 4 2-4 0-2 0-0 0 1 1 0 1 0 GOLLADAY, SYDNEY G 0 0-0 0-0 0-0 0 1 1 0 0 0 LOCKETT, KIANI G 2 1-2 0-0 0-1 0 4 4 0 1 0 HORAN, JAYME G 11 2-4 1-2 6-6 2 1 3 2 1 0 HEATHCOCK, ALLISON G 1 0-0 0-0 1-2 0 0 0 0 0 1 1 0 BRAKE, MALLORY F 3 1-2 0-1 1-2 1 0 1 2 1 0 JENSEN, LAUREN G 7 3-4 1-1 0-0<td>Player S Pts FG 3FG FT OR DR TR PF A TO Blk TOWNSEND, KENNEDY G 4 2-4 0-2 0-0 0 1 1 0 1 0 1 0 0</td><td>Player S Pts FG 3FG FT OR DR TR PF A TO Blk StI TOWNSEND, KENNEDY G 4 2-4 0-2 0-0 0 1 1 0 1 0<td>Player S Pts FG 3FG FT OR DR TR PF A TO Blk Stl Min TOWNSEND, KENNEDY G 4 2-4 0-2 0-0 0 1 1 0 0 0 0 9 GOLLADAY, SYDNEY G 0 0-0 0-0 0 1 1 0 0 0 0 1 LOCKETT, KIANI G 2 1-2 0-0 0-1 0 4 4 0 1 0 0 0 1 HORAN, JAYME G 11 2-4 1-2 6-6 2 1 3 2 1 0 0 0 0 0 0 0 0 0 0 0 0 0 0 1 1 0 0 0 0 1 1 0 0 0 0 0 0 0 0</td></td></td></td>	Player S Pts FG 3FG FT OR DR TOWNSEND, KENNEDY G 4 2-4 0-2 0-0 0 1 GOLLADAY, SYDNEY G 0 0-0 0-0 0-0 0 1 LOCKETT, KIANI G 2 1-2 0-0 0-1 0 4 HORAN, JAYME G 11 2-4 1-2 6-6 2 1 HEATHCOCK, ALLISON G 1 0-0 0-0 1-2 0 0 BRAKE, MALLORY F 3 1-2 0-1 1-2 1 0 JENSEN, LAUREN G 4 1-6 0-3 2-4 0 3 MOGENSEN, MOLLY G 7 3-4 1-1 0-0 0 4 MALY, MORGAN F 8 3-6 1-3 1-1 1 1 LITTRELL, BROOKE F 0 0-2 0-2 0-0	Player S Pts FG 3FG FT OR DR TR TOWNSEND, KENNEDY G 4 2-4 0-2 0-0 0 1 1 GOLLADAY, SYDNEY G 0 0-0 0-0 0-0 0 1 1 LOCKETT, KIANI G 2 1-2 0-0 0-1 0 4 4 HORAN, JAYME G 11 2-4 1-2 6-6 2 1 3 HEATHCOCK, ALLISON G 1 0-0 0-0 1-2 0 0 0 BRAKE, MALLORY F 3 1-2 0-1 1-2 1 0 1 JENSEN, LAUREN G 4 1-6 0-3 2-4 0 3 3 MOGENSEN, MOLLY G 7 3-4 1-1 0-0 0 4 4 MALY, MORGAN F 8 3-6 1-3 1-1 1	Player S Pts FG 3FG FT OR DR TR PF TOWNSEND, KENNEDY G 4 2-4 0-2 0-0 0 1 1 0 GOLLADAY, SYDNEY G 0 0-0 0-0 0-0 0 1 1 0 LOCKETT, KIANI G 2 1-2 0-0 0-1 0 4 4 0 HORAN, JAYME G 11 2-4 1-2 6-6 2 1 3 2 HEATHCOCK, ALLISON G 1 0-0 0-0 1-2 0 0 0 0 BRAKE, MALLORY F 3 1-2 0-1 1-2 1 0 1 2 JENSEN, LAUREN G 4 1-6 0-3 2-4 0 3 3 2 MOGENSEN, MOLLY G 7 3-4 1-1 0-0 0 4 4 0 <td>Player S Pts FG 3FG FT OR DR TR PF A TOWNSEND, KENNEDY G 4 2-4 0-2 0-0 0 1 1 0 1 GOLLADAY, SYDNEY G 0 0-0 0-0 0-0 0 1 1 0 0 LOCKETT, KIANI G 2 1-2 0-0 0-1 0 4 4 0 1 HORAN, JAYME G 11 2-4 1-2 6-6 2 1 3 2 1 HEATHCOCK, ALLISON G 1 0-0 0-0 1-2 0 0 0 0 0 BRAKE, MALLORY F 3 1-2 0-1 1-2 1 0 1 2 1 JENSEN, LAUREN G 4 1-6 0-3 2-4 0 3 3 2 1 MOGENSEN, MOLLY G</td> <td>Player S Pts FG 3FG FT OR DR TR PF A TO TOWNSEND, KENNEDY G 4 2-4 0-2 0-0 0 1 1 0 1 0 GOLLADAY, SYDNEY G 0 0-0 0-0 0-0 0 1 1 0 0 0 LOCKETT, KIANI G 2 1-2 0-0 0-1 0 4 4 0 1 0 HORAN, JAYME G 11 2-4 1-2 6-6 2 1 3 2 1 0 HEATHCOCK, ALLISON G 1 0-0 0-0 1-2 0 0 0 0 0 1 1 0 BRAKE, MALLORY F 3 1-2 0-1 1-2 1 0 1 2 1 0 JENSEN, LAUREN G 7 3-4 1-1 0-0<td>Player S Pts FG 3FG FT OR DR TR PF A TO Blk TOWNSEND, KENNEDY G 4 2-4 0-2 0-0 0 1 1 0 1 0 1 0 0</td><td>Player S Pts FG 3FG FT OR DR TR PF A TO Blk StI TOWNSEND, KENNEDY G 4 2-4 0-2 0-0 0 1 1 0 1 0<td>Player S Pts FG 3FG FT OR DR TR PF A TO Blk Stl Min TOWNSEND, KENNEDY G 4 2-4 0-2 0-0 0 1 1 0 0 0 0 9 GOLLADAY, SYDNEY G 0 0-0 0-0 0 1 1 0 0 0 0 1 LOCKETT, KIANI G 2 1-2 0-0 0-1 0 4 4 0 1 0 0 0 1 HORAN, JAYME G 11 2-4 1-2 6-6 2 1 3 2 1 0 0 0 0 0 0 0 0 0 0 0 0 0 0 1 1 0 0 0 0 1 1 0 0 0 0 0 0 0 0</td></td></td>	Player S Pts FG 3FG FT OR DR TR PF A TOWNSEND, KENNEDY G 4 2-4 0-2 0-0 0 1 1 0 1 GOLLADAY, SYDNEY G 0 0-0 0-0 0-0 0 1 1 0 0 LOCKETT, KIANI G 2 1-2 0-0 0-1 0 4 4 0 1 HORAN, JAYME G 11 2-4 1-2 6-6 2 1 3 2 1 HEATHCOCK, ALLISON G 1 0-0 0-0 1-2 0 0 0 0 0 BRAKE, MALLORY F 3 1-2 0-1 1-2 1 0 1 2 1 JENSEN, LAUREN G 4 1-6 0-3 2-4 0 3 3 2 1 MOGENSEN, MOLLY G	Player S Pts FG 3FG FT OR DR TR PF A TO TOWNSEND, KENNEDY G 4 2-4 0-2 0-0 0 1 1 0 1 0 GOLLADAY, SYDNEY G 0 0-0 0-0 0-0 0 1 1 0 0 0 LOCKETT, KIANI G 2 1-2 0-0 0-1 0 4 4 0 1 0 HORAN, JAYME G 11 2-4 1-2 6-6 2 1 3 2 1 0 HEATHCOCK, ALLISON G 1 0-0 0-0 1-2 0 0 0 0 0 1 1 0 BRAKE, MALLORY F 3 1-2 0-1 1-2 1 0 1 2 1 0 JENSEN, LAUREN G 7 3-4 1-1 0-0 <td>Player S Pts FG 3FG FT OR DR TR PF A TO Blk TOWNSEND, KENNEDY G 4 2-4 0-2 0-0 0 1 1 0 1 0 1 0 0</td> <td>Player S Pts FG 3FG FT OR DR TR PF A TO Blk StI TOWNSEND, KENNEDY G 4 2-4 0-2 0-0 0 1 1 0 1 0<td>Player S Pts FG 3FG FT OR DR TR PF A TO Blk Stl Min TOWNSEND, KENNEDY G 4 2-4 0-2 0-0 0 1 1 0 0 0 0 9 GOLLADAY, SYDNEY G 0 0-0 0-0 0 1 1 0 0 0 0 1 LOCKETT, KIANI G 2 1-2 0-0 0-1 0 4 4 0 1 0 0 0 1 HORAN, JAYME G 11 2-4 1-2 6-6 2 1 3 2 1 0 0 0 0 0 0 0 0 0 0 0 0 0 0 1 1 0 0 0 0 1 1 0 0 0 0 0 0 0 0</td></td>	Player S Pts FG 3FG FT OR DR TR PF A TO Blk TOWNSEND, KENNEDY G 4 2-4 0-2 0-0 0 1 1 0 1 0 1 0 0	Player S Pts FG 3FG FT OR DR TR PF A TO Blk StI TOWNSEND, KENNEDY G 4 2-4 0-2 0-0 0 1 1 0 1 0 <td>Player S Pts FG 3FG FT OR DR TR PF A TO Blk Stl Min TOWNSEND, KENNEDY G 4 2-4 0-2 0-0 0 1 1 0 0 0 0 9 GOLLADAY, SYDNEY G 0 0-0 0-0 0 1 1 0 0 0 0 1 LOCKETT, KIANI G 2 1-2 0-0 0-1 0 4 4 0 1 0 0 0 1 HORAN, JAYME G 11 2-4 1-2 6-6 2 1 3 2 1 0 0 0 0 0 0 0 0 0 0 0 0 0 0 1 1 0 0 0 0 1 1 0 0 0 0 0 0 0 0</td>	Player S Pts FG 3FG FT OR DR TR PF A TO Blk Stl Min TOWNSEND, KENNEDY G 4 2-4 0-2 0-0 0 1 1 0 0 0 0 9 GOLLADAY, SYDNEY G 0 0-0 0-0 0 1 1 0 0 0 0 1 LOCKETT, KIANI G 2 1-2 0-0 0-1 0 4 4 0 1 0 0 0 1 HORAN, JAYME G 11 2-4 1-2 6-6 2 1 3 2 1 0 0 0 0 0 0 0 0 0 0 0 0 0 0 1 1 0 0 0 0 1 1 0 0 0 0 0 0 0 0

Shooting By Period Period	FG	FG%	3FG	3FG%	FT	FT%
3rd Qtr	5-15	33%	1-9	11%	3-4	75%
4th Qtr	8-15	53%	2-5	40%	8-12	67%
2nd Half	13-30	43%	3-14	21%	11-16	69%
Game	28-59	47.5%	10-27	37.0%	13-19	68.4%

Deadball Rebounds: 5,0 Last FG Half: CRE 4th-02:25

<u>Game Notes:</u>
Officials: **Alexis Perez, Ashley Gloss, Tasha Smith**Attendance: **2239**

Score	1st	2nd	3rd	4th	TOT
PRO	22	11	21	12	66
CRE	22	17	14	26	79

Points from (This Period)	PRO	CRE
In the Paint	18	18
Off Turns	4	1
2nd Chance	2	5
Fast Break	0	8
Bench	8	16

Official Box Score Providence vs Creighton Third Quarter Statistics Only February 02, 2025 at D.J. Sokol Arena - Omaha



Providence 33

No.	Player	S	Pts	FG	3FG	FT	OR	DR	TR	PF	Α	TO	Blk	Stl	Min	+/-
02	EFOSA, GRACE	G	2	0-1	0-0	2-2	0	1	1	1	1	0	0	0	8	10
13	MORALES, MARTA	F	0	0-0	0-0	0-0	0	1	1	0	1	0	1	0	2	-3
15	SCARLETT, MACKAYLA	G	0	0-0	0-0	0-0	0	0	0	0	0	0	0	0	0	0
22	FARRELL, BRYNN	G	7	2-2	1-1	2-2	0	0	0	2	0	1	0	0	8	8
31	OLSEN, OLIVIA	F	8	3-5	1-2	1-2	0	4	4	1	0	1	0	1	10	7
01	SHEPPARD, KYLEE	G	0	0-0	0-0	0-2	0	1	1	0	2	0	0	0	10	7
05	HALL, SOPHI	G	4	1-1	1-1	1-4	0	0	0	0	2	0	0	0	10	9
10	SIRTAUTAITE, UGNE	F	0	0-0	0-0	0-0	0	0	0	0	0	0	0	0	0	0
11	SCOTT, NARIAH	G	0	0-0	0-0	0-0	0	0	0	0	0	0	0	0	0	0
23	BANDOMA, SARAH	С	0	0-0	0-0	0-0	0	0	0	0	0	0	0	0	0	0
24	KOCH, AUDREY	G	0	0-0	0-0	0-0	0	0	0	0	0	0	0	0	0	0
33	ARCHIBALD, EMILY	F	0	0-0	0-0	0-0	0	0	0	0	0	0	0	0	2	-3
	TEAM						0	0	0	0		0				
	TOTALS		21	6-9	3-4	6-12	0	7	7	4	6	2	1	1	50	

Shooting By Period **Period** FG FG% 3FG 3FG% FT FT% 0% 0-0 0% 2nd Half 0-0 0% 0-0 Game 26-50 52.0% 6-19 31.6% 8-16 50.0%

Deadball Rebounds: 4,0

Creighton 40

No.	Player	S	Pts	FG	3FG	FT	OR	DR	TR	PF	Α	TO	Blk	Stl	Min	+/-
11	LOCKETT, KIANI	G	0	0-1	0-0	0-0	0	2	2	0	1	0	0	0	9	-6
14	BRAKE, MALLORY	F	3	1-2	0-1	1-2	0	0	0	2	1	0	0	1	7	-11
15	JENSEN, LAUREN	G	0	0-3	0-3	0-0	0	1	1	2	0	0	0	0	6	-11
21	MOGENSEN, MOLLY	G	5	2-2	1-1	0-0	0	2	2	0	1	2	0	0	10	-7
30	MALY, MORGAN	F	0	0-1	0-1	0-0	0	0	0	3	0	0	0	0	3	-3
02	TOWNSEND, KENNEDY	G	4	2-3	0-1	0-0	0	0	0	0	0	0	0	0	4	3
03	GOLLADAY, SYDNEY	G	0	0-0	0-0	0-0	0	0	0	0	0	0	0	0	0	0
12	HORAN, JAYME	G	2	0-2	0-1	2-2	2	0	2	1	0	0	0	0	7	-4
13	HEATHCOCK, ALLISON	G	0	0-0	0-0	0-0	0	0	0	0	0	0	0	0	0	0
33	LITTRELL, BROOKE	F	0	0-1	0-1	0-0	0	1	1	0	1	0	0	0	3	4
35	GENTRY, ELIZABETH	С	0	0-0	0-0	0-0	0	0	0	0	0	0	0	0	0	0
	TEAM						1	0	1	0		1				
	TOTALS		14	5-15	1-9	3-4	3	6	9	8	4	3	0	1	50	

Shooting By Period FG% 3FG% Period FG 3FG FT FT% 2nd Half 0-0 0% 0-0 0% 0-0 0% Game 28-59 37.0% 68.4% 47.5% 10-27 13-19

Deadball Rebounds: 5,0

<u>Game Notes:</u>
Officials: Alexis Perez, Ashley Gloss, Tasha Smith

Attendance: 2239

Score	1st	2nd	3rd	4th	TOT
PRO	22	11	21	12	66
CRE	22	17	14	26	70

Points (This Period)	PRO	CRE
In the Paint	6	6
Off Turns	4	0
2nd Chance	0	2
Fast Break	0	2
Bench	4	6
Per Poss	1.313 9/16	0.824 7/17

Official Play-By-Play Providence vs Creighton Third Quarter February 02, 2025 at D.J. Sokol Arena - Omaha



Period 3 Starters:

Providence: 2 EFOSA,GRACE (G); 13 MORALES,MARTA (F); 15 SCARLETT,MACKAYLA (G); 22 FARRELL,BRYNN (G); 31 OLSEN,OLIVIA (F); Creighton: 11 LOCKETT,KIANI (G); 14 BRAKE,MALLORY (F); 15 JENSEN,LAUREN (G); 21 MOGENSEN,MOLLY (G); 30 MALY,MORGAN (F);

Time	VISITORS: Providence	Score	Margin	HOME: Creighton
.0:00	SUB OUT: MORALES, MARTA			
0:00	SUB IN: EFOSA, GRACE			
L0:00				SUB OUT: TOWNSEND, KENNEDY
10:00				SUB OUT: HORAN, JAYME
10:00				SUB IN: JENSEN, LAUREN
10:00				SUB IN: MALY, MORGAN
09:43	GOOD! 3PTR by FARRELL, BRYNN	39-36	H 3	
09:43	ASSIST by SHEPPARD, KYLEE			
09:15				MISSED 3PTR by MALY, MORGAN
09:11	REBOUND (DEF) by EFOSA, GRACE			
09:05				FOUL (PERSONAL) by MALY, MORGAN
09:05	GOOD! FT by FARRELL, BRYNN	39-37	H 2	
09:05	GOOD! FT by FARRELL, BRYNN	39-38	H1	
08:44	FOUL (PERSONAL) by OLSEN, OLIVIA			
08:44				MISSED FT by BRAKE, MALLORY
08:44				REBOUND (OFF) by TEAM
08:44		40-38	H 2	GOOD! FT by BRAKE, MALLORY
08:30	MISSED JUMPER by EFOSA, GRACE			
08:26				REBOUND (DEF) by JENSEN, LAUREN
08:09		43-38	H 5	GOOD! 3PTR by MOGENSEN, MOLLY
08:09				ASSIST by BRAKE, MALLORY
07:54	TURNOVER (BADPASS) by OLSEN, OLIVIA			
07:54				STEAL by BRAKE, MALLORY
07:44				MISSED 3PTR by JENSEN, LAUREN
07:41	REBOUND (DEF) by SHEPPARD, KYLEE			
07:36				FOUL (PERSONAL) by JENSEN, LAUREN
07:30				FOUL (PERSONAL) by MALY, MORGAN
07:30	GOOD! FT by EFOSA, GRACE	43-39	H 4	, , , , ,
07:30	GOOD! FT by EFOSA, GRACE	43-40	H 3	
07:18	· ·			TURNOVER (BADPASS) by MOGENSEN, MOLLY
07:03				FOUL (PERSONAL) by MALY, MORGAN
07:03				SUB OUT: MALY, MORGAN
07:03				SUB IN: HORAN, JAYME
07:03	GOOD! 3PTR by OLSEN, OLIVIA	43-43	Т	·
07:03	ASSIST by EFOSA, GRACE			
07:03	, , , , , , , , , , , , , , , , , , , ,			MISSED 3PTR by JENSEN, LAUREN
07:03	REBOUND (DEF) by OLSEN, OLIVIA			
06:36	GOOD! LAYUP by OLSEN, OLIVIA	43-45	V 2	
06:36	ASSIST by SHEPPARD, KYLEE	12.12		
06:24				MISSED 3PTR by JENSEN, LAUREN
06:20	REBOUND (DEF) by OLSEN, OLIVIA			
05:54	GOOD! JUMPER by OLSEN, OLIVIA [PNT]	43-47	V 4	
05:54	ASSIST by HALL, SOPHI			
05:54	7.66.61 8) 18.62, 66.11			TIMEOUT 30SEC
05:54				11111230133323
05:28				MISSED 3PTR by BRAKE, MALLORY
05:28	REBOUND (DEF) by OLSEN, OLIVIA			WIIGGED OF THE BY BINARE, WALLORT
05:14	GOOD! LAYUP by FARRELL, BRYNN	43-49	V 6	
05:14	ASSIST by HALL, SOPHI	43-49	٧٥	
04:53	ASSIST BY HALL, SOFHI	45-49	V 4	GOOD! JUMPER by BRAKE, MALLORY
		45-49	V 4	ASSIST by MOGENSEN, MOLLY
04:53				<u> </u>
04:29				FOUL (PERSONAL) by BRAKE, MALLORY
04:29				CUD OUT LOCKETT WANT
04:29				SUB OUT: LOCKETT, KIANI
04:29	AUGOED ET L. LIALL GODI''			SUB IN: TOWNSEND, KENNEDY
04:29	MISSED FT by HALL, SOPHI			
04:29	REBOUND (OFF) by TEAM			
04:29	GOOD! FT by HALL, SOPHI	45-50	V 5	
04:06				MISSED 3PTR by HORAN, JAYME
04:02	REBOUND (DEF) by OLSEN, OLIVIA			
03:46	I and the second			FOUL (PERSONAL) by JENSEN, LAUREN

Time	VISITORS: Providence	Score	Margin	HOME: Creighton
03:45				SUB OUT: JENSEN, LAUREN
03:45				SUB IN: LOCKETT, KIANI
03:45	MISSED FT by SHEPPARD, KYLEE			
03:45	REBOUND (OFF) by TEAM			
03:45	MISSED FT by SHEPPARD, KYLEE			
03:45				REBOUND (DEF) by MOGENSEN, MOLLY
03:31				TURNOVER (BADPASS) by MOGENSEN, MOLLY
03:31	STEAL by OLSEN, OLIVIA			
03:09				FOUL (PERSONAL) by HORAN, JAYME
02:59				SUB OUT: BRAKE, MALLORY
02:59				SUB IN: LITTRELL, BROOKE
02:43	GOOD! FT by OLSEN, OLIVIA	45-51	V 6	
02:30	MISSED FT by OLSEN, OLIVIA			
02:29				REBOUND (DEF) by MOGENSEN, MOLLY
02:27	FOUL (PERSONAL) by EFOSA, GRACE			
02:16		47-51	V 4	GOOD! LAYUP by TOWNSEND, KENNEDY
02:16				ASSIST by LITTRELL, BROOKE
02:13	MISSED JUMPER by OLSEN, OLIVIA			
02:13				REBOUND (DEF) by LITTRELL, BROOKE
02:08				MISSED 3PTR by TOWNSEND, KENNEDY
02:08				REBOUND (OFF) by HORAN, JAYME
02:08				MISSED LAYUP by HORAN, JAYME
02:08				REBOUND (OFF) by HORAN, JAYME
02:08	FOUL (PERSONAL) by FARRELL, BRYNN			
02:08	SUB OUT: EFOSA, GRACE			
02:08	SUB OUT: HALL, SOPHI			
02:08	SUB IN: MORALES, MARTA			
02:08	SUB IN: ARCHIBALD, EMILY			
02:08		48-51	V 3	GOOD! FT by HORAN, JAYME [FB]
02:08		49-51	V 2	GOOD! FT by HORAN, JAYME [FB]
02:03	FOUL (OFF) by FARRELL, BRYNN			
02:03	TURNOVER (OFFENSIVE) by FARRELL, BRYNN			
02:03	SUB OUT: FARRELL, BRYNN			
02:03	SUB IN: HALL, SOPHI			
01:58				MISSED 3PTR by LITTRELL, BROOKE
01:58	REBOUND (DEF) by MORALES, MARTA			· · · · · · · · · · · · · · · · · · ·
01:58	GOOD! 3PTR by HALL, SOPHI	49-54	V 5	
01:58	ASSIST by MORALES, MARTA			
01:33	., ., .,	51-54	V 3	GOOD! LAYUP by TOWNSEND, KENNEDY [PNT]
01:06				SUB OUT: HORAN, JAYME
01:06				SUB IN: BRAKE, MALLORY
01:05				FOUL (PERSONAL) by BRAKE, MALLORY
01:05				SUB OUT: BRAKE, MALLORY
01:05				SUB IN: HORAN, JAYME
01:05	MISSED FT by HALL, SOPHI			300 IIV. HORAIN, JAHWE
01:05	REBOUND (OFF) by TEAM			
01:05	MISSED FT by HALL, SOPHI			
01:05	IMOGED I I by TINEE, SOFTII			REBOUND (DEF) by LOCKETT, KIANI
01:05		53-54	V 1	GOOD! LAYUP by MOGENSEN, MOLLY
01:05		53-54	V I	•
	MISSED 2DTD by OLSEN, OLD WA			ASSIST by LOCKETT, KIANI
00:24	MISSED 3PTR by OLSEN, OLIVIA			DEDOLIND (DEE) but OOVETT MAN
00:20				REBOUND (DEF) by LOCKETT, KIANI
00:04				MISSED LAYUP by LOCKETT, KIANI
00:04	DI COM IN MODAL ES MADE:			REBOUND (OFF) by TEAM
00:04	BLOCK by MORALES, MARTA			0.05
00:04				SUB OUT: TOWNSEND, KENNEDY
00:04				SUB OUT: LOCKETT, KIANI
00:04				SUB IN: JENSEN, LAUREN
00:04				SUB IN: MALY, MORGAN
00:04	SUB OUT: HALL, SOPHI			
00:04	SUB IN: SCARLETT, MACKAYLA			
00:04				TURNOVER (SHOTCLOCK) by TEAM

Points (This Period)	PRO	CRE
In the Paint	6	6
Off Turns	4	0
2nd Chance	0	2
Fast Break	0	2
Bench	4	6
Per Poss	1.313 9/16	0.824 7/17

Official Box Score Providence vs Creighton Fourth Quarter Statistics Only February 02, 2025 at D.J. Sokol Arena - Omaha



Providence 12

No.	Player	S	Pts	FG	3FG	FT	OR	DR	TR	PF	Α	TO	Blk	Stl	Min	+/-
02	EFOSA, GRACE	G	0	0-2	0-1	0-0	0	0	0	1	0	1	0	0	7	-14
13	MORALES, MARTA	F	0	0-1	0-0	0-0	0	1	1	0	1	0	0	0	3	0
15	SCARLETT, MACKAYLA	G	0	0-1	0-1	0-0	0	0	0	0	0	0	0	0	3	0
22	FARRELL, BRYNN	G	2	1-2	0-0	0-0	0	1	1	2	0	0	0	0	6	-8
31	OLSEN, OLIVIA	F	6	3-3	0-0	0-2	1	4	5	2	0	1	0	0	10	-14
01	SHEPPARD, KYLEE	G	4	2-3	0-1	0-0	0	0	0	0	1	0	0	0	9	-13
05	HALL, SOPHI	G	0	0-3	0-3	0-0	0	0	0	3	1	0	0	0	7	-14
10	SIRTAUTAITE, UGNE	F	0	0-0	0-0	0-0	0	0	0	0	0	0	0	0	0	0
11	SCOTT, NARIAH	G	0	0-0	0-0	0-0	0	0	0	0	0	0	0	0	1	-1
23	BANDOMA, SARAH	С	0	0-0	0-0	0-0	0	0	0	0	0	0	0	0	0	0
24	KOCH, AUDREY	G	0	0-1	0-0	0-0	0	0	0	0	0	0	0	0	1	-1
33	ARCHIBALD, EMILY	F	0	0-0	0-0	0-0	0	0	0	0	0	0	0	0	3	-5
	TEAM						0	0	0	0		0				
	TOTALS		12	6-16	0-6	0-2	1	6	7	8	3	2	0	0	50	

 Shooting By Period
 FG
 FG%
 3FG
 3FG%
 FT
 FT%

 Game
 26-50
 52.0%
 6-19
 31.6%
 8-16
 50.0%

Deadball Rebounds: 4,0

Creighton 26

No.	Player	S	Pts	FG	3FG	FT	OR	DR	TR	PF	Α	TO	Blk	Stl	Min	+/-
11	LOCKETT, KIANI	G	2	1-1	0-0	0-1	0	2	2	0	0	0	0	0	5	14
14	BRAKE, MALLORY	F	0	0-0	0-0	0-0	1	0	1	0	0	0	1	0	5	3
15	JENSEN, LAUREN	G	4	1-3	0-0	2-4	0	2	2	0	1	0	0	0	9	11
21	MOGENSEN, MOLLY	G	2	1-2	0-0	0-0	0	2	2	0	2	0	0	0	9	13
30	MALY, MORGAN	F	8	3-5	1-2	1-1	1	1	2	0	0	0	1	0	9	13
02	TOWNSEND, KENNEDY	G	0	0-1	0-1	0-0	0	1	1	0	1	0	0	0	5	0
03	GOLLADAY, SYDNEY	G	0	0-0	0-0	0-0	0	1	1	0	0	0	0	0	1	1
12	HORAN, JAYME	G	9	2-2	1-1	4-4	0	1	1	1	1	0	0	0	4	13
13	HEATHCOCK, ALLISON	G	1	0-0	0-0	1-2	0	0	0	0	0	1	0	0	1	3
33	LITTRELL, BROOKE	F	0	0-1	0-1	0-0	0	0	0	0	0	0	0	0	1	-2
35	GENTRY, ELIZABETH	С	0	0-0	0-0	0-0	0	0	0	0	0	0	0	0	1	1
	TEAM						0	0	0	0		0				
	TOTALS		26	8-15	2-5	8-12	2	10	12	1	5	1	2	0	50	

 Shooting By Period Period
 FG
 FG%
 3FG
 3FG%
 FT
 FT%

 Game
 28-59
 47.5%
 10-27
 37.0%
 13-19
 68.4%

Deadball Rebounds: 5,0

<u>Game Notes:</u>
Officials: **Alexis Perez, Ashley Gloss, Tasha Smith**Attendance: **2239**

Score	1st	2nd	3rd	4th	TOT
PRO	22	11	21	12	66
CRE	22	17	14	26	79

Points (This Period)	PRO	CRE
In the Paint	12	12
Off Turns	0	1
2nd Chance	2	3
Fast Break	0	6
Bench	4	10
Per Poss	0.667 6/18	1.368 12/19

Official Play-By-Play Providence vs Creighton Fourth Quarter February 02, 2025 at D.J. Sokol Arena - Omaha



Period 4 Starters:

Providence: 2 EFOSA,GRACE (G); 13 MORALES,MARTA (F); 15 SCARLETT,MACKAYLA (G); 22 FARRELL,BRYNN (G); 31 OLSEN,OLIVIA (F); Creighton: 11 LOCKETT,KIANI (G); 14 BRAKE,MALLORY (F); 15 JENSEN,LAUREN (G); 21 MOGENSEN,MOLLY (G); 30 MALY,MORGAN (F);

Time	VISITORS: Providence	Score	Margin	HOME: Creighton
10:00				SUB OUT: HORAN, JAYME
10:00				SUB IN: TOWNSEND, KENNEDY
10:00	SUB OUT: ARCHIBALD, EMILY			
10:00	SUB IN: FARRELL, BRYNN			
09:45	GOOD! LAYUP by OLSEN, OLIVIA	53-56	V 3	
09:45	ASSIST by MORALES, MARTA			
09:35				MISSED JUMPER by MOGENSEN, MOLLY
09:32	REBOUND (DEF) by MORALES, MARTA			
09:27	MISSED JUMPER by MORALES, MARTA			
09:23				REBOUND (DEF) by MOGENSEN, MOLLY
09:09				MISSED LAYUP by JENSEN, LAUREN
09:05	REBOUND (DEF) by OLSEN, OLIVIA			
08:58	GOOD! LAYUP by FARRELL, BRYNN	53-58	V 5	
08:58	ASSIST by SHEPPARD, KYLEE			
08:43				MISSED 3PTR by LITTRELL, BROOKE
08:43				REBOUND (OFF) by MALY, MORGAN
08:43		55-58	V 3	GOOD! JUMPER by MALY, MORGAN
08:43	FOUL (PERSONAL) by FARRELL, BRYNN			
08:43				SUB OUT: LITTRELL, BROOKE
08:43				SUB IN: BRAKE, MALLORY
08:43	SUB OUT: FARRELL, BRYNN			
08:43	SUB IN: ARCHIBALD, EMILY			
08:43		56-58	V 2	GOOD! FT by MALY, MORGAN
08:26	MISSED 3PTR by SCARLETT, MACKAYLA			
08:22				REBOUND (DEF) by TOWNSEND, KENNEDY
08:11				MISSED 3PTR by TOWNSEND, KENNEDY
80:80	REBOUND (DEF) by OLSEN, OLIVIA			
07:52	MISSED 3PTR by SHEPPARD, KYLEE			
07:46	REBOUND (OFF) by OLSEN, OLIVIA			
07:46	GOOD! JUMPER by OLSEN, OLIVIA	56-60	V 4	
07:30		58-60	V 2	GOOD! LAYUP by JENSEN, LAUREN
07:07	GOOD! LAYUP by SHEPPARD, KYLEE	58-62	V 4	
06:47		61-62	V 1	GOOD! 3PTR by MALY, MORGAN
06:47				ASSIST by TOWNSEND, KENNEDY
06:47				TIMEOUT 30SEC
06:47				
06:47	SUB OUT: MORALES, MARTA			
06:47	SUB OUT: SCARLETT, MACKAYLA			
06:47	SUB IN: EFOSA, GRACE			
06:47	SUB IN: HALL, SOPHI			
06:20	TURNOVER (LOSTBALL) by OLSEN, OLIVIA			
06:06				MISSED JUMPER by JENSEN, LAUREN
06:06				REBOUND (OFF) by BRAKE, MALLORY
06:06	SUB OUT: ARCHIBALD, EMILY			· · · ·
06:06	SUB IN: FARRELL, BRYNN			
06:01				MISSED JUMPER by MALY, MORGAN
05:58	REBOUND (DEF) by OLSEN, OLIVIA			,,,,,,,,,,,,,,,,,,,,,,,,,,,,,,,,,,,,,,,
05:38	GOOD! JUMPER by OLSEN, OLIVIA [PNT]	61-64	V 3	
05:38	ASSIST by HALL, SOPHI			
05:22		63-64	V 1	GOOD! JUMPER by MALY, MORGAN [PNT]
05:22				ASSIST by MOGENSEN, MOLLY
04:58	MISSED 3PTR by HALL, SOPHI			,
04:58	,			REBOUND (DEF) by JENSEN, LAUREN
04:58	FOUL (PERSONAL) by OLSEN, OLIVIA			(DEI) by VERIOLIN, ENOUGH
04:58	. COL (1 ENCOUNT) by CECEN, CEIVIN			SUB OUT: TOWNSEND, KENNEDY
04:58				SUB IN: LOCKETT, KIANI
04:58				SUB OUT: BRAKE, MALLORY
04:58				
		GE 64	LI 1	SUB IN: HORAN, JAYME
04:38 04:38		65-64	H1	GOOD! JUMPER by HORAN, JAYME [PNT] ASSIST by JENSEN, LAUREN

Time	VISITORS: Providence	Score	Margin	HOME: Creighton
04:25	MISSED FT by OLSEN, OLIVIA			
04:25	REBOUND (OFF) by TEAM			
04:25	MISSED FT by OLSEN, OLIVIA			
04:25				REBOUND (DEF) by MALY, MORGAN
04:01		67-64	H 3	GOOD! LAYUP by MOGENSEN, MOLLY
03:24	MISSED 3PTR by HALL, SOPHI			
03:20				REBOUND (DEF) by MOGENSEN, MOLLY
03:07		70-64	H 6	GOOD! 3PTR by HORAN, JAYME
03:07				ASSIST by MOGENSEN, MOLLY
02:34	MISSED JUMPER by FARRELL, BRYNN			•
02:34				BLOCK by MALY, MORGAN
02:26				REBOUND (DEF) by HORAN, JAYME
02:25		72-64	H 8	GOOD! LAYUP by LOCKETT, KIANI [FB]
02:25				ASSIST by HORAN, JAYME
02:25	FOUL (PERSONAL) by EFOSA, GRACE			,
02:25	1 002 (1 21.001.0.12) 25 21 001 (1 01.0.02			MISSED FT by LOCKETT, KIANI
02:25	REBOUND (DEF) by OLSEN, OLIVIA			MICOLD I I BY LOCKETT, KINW
02:21	TIMEOUT 30SEC			
01:56	MISSED JUMPER by EFOSA, GRACE			
	IVII 33ED JUIVIFER DY EFUSA, GRACE			DEDOLIND (DEE) but OOKETT KIANII
01:53				REBOUND (DEF) by LOCKETT, KIANI
01:38	DEPOLING (DEE) L. T.			MISSED 3PTR by MALY, MORGAN
01:34	REBOUND (DEF) by FARRELL, BRYNN			
01:28	FOUL (INTENTIONAL) by FARRELL, BRYNN			
01:28	SUB OUT: FARRELL, BRYNN			
01:28	SUB IN: ARCHIBALD, EMILY			
01:28				MISSED FT by JENSEN, LAUREN
01:28				REBOUND (OFF) by TEAM
01:28		73-64	H 9	GOOD! FT by JENSEN, LAUREN
01:27	FOUL (PERSONAL) by OLSEN, OLIVIA			
01:27		74-64	H 10	GOOD! FT by HORAN, JAYME
01:27		75-64	H 11	GOOD! FT by HORAN, JAYME
01:11	MISSED 3PTR by EFOSA, GRACE			•
01:11	·			REBOUND (DEF) by JENSEN, LAUREN
01:11	FOUL (PERSONAL) by HALL, SOPHI			(),,,
01:11	(, ,			MISSED FT by JENSEN, LAUREN
01:11				REBOUND (OFF) by TEAM
01:11		76-64	H 12	GOOD! FT by JENSEN, LAUREN [FB]
01:09	SUB OUT: ARCHIBALD, EMILY	70 04	1112	OODET 1 by SENSEN, EMOREN [1 b]
01:09	SUB IN: SCOTT, NARIAH			
00:59	·	76-66	H 10	
00:54	GOOD! LAYUP by SHEPPARD, KYLEE [PNT]	70-00	пто	
	FOUL (PERSONAL) by HALL, SOPHI			OUR OUT JENOEN LAUREN
00:54				SUB OUT: JENSEN, LAUREN
00:54			11.64	SUB IN: HEATHCOCK, ALLISON
00:54		77-66	H 11	GOOD! FT by HORAN, JAYME [FB]
00:54		78-66	H 12	GOOD! FT by HORAN, JAYME [FB]
00:54				SUB OUT: HORAN, JAYME
00:54				SUB OUT: MOGENSEN, MOLLY
00:54				SUB OUT: MALY, MORGAN
00:54				SUB IN: GOLLADAY, SYDNEY
00:54				SUB IN: BRAKE, MALLORY
00:54				SUB IN: GENTRY, ELIZABETH
00:54	TIMEOUT TEAM			
00:49	SUB OUT: SHEPPARD, KYLEE			
00:49	SUB IN: KOCH, AUDREY			
00:37	MISSED JUMPER by KOCH, AUDREY			
00:37				BLOCK by BRAKE, MALLORY
00:37				REBOUND (DEF) by GOLLADAY, SYDNEY
00:36				. , , , , , , , , , , , , , , , , , , ,
	TUDNOVED (TDAVEL) by EFOCA CDACE			TURNOVER (LOSTBALL) by HEATHCOCK, ALLISON
00:32	TURNOVER (TRAVEL) by EFOSA, GRACE			
00:30	FOUL (PERSONAL) by HALL, SOPHI			NOOF I I I I I I I I I I I I I I I I I I
00:30				MISSED FT by HEATHCOCK, ALLISON
00:30				REBOUND (OFF) by TEAM
00:30		79-66	H 13	GOOD! FT by HEATHCOCK, ALLISON [FB]
00:20	MISSED 3PTR by HALL, SOPHI			
				REBOUND (DEF) by LOCKETT, KIANI

Points (This Period)	PRO	CRE
In the Paint	12	12
Off Turns	0	1
2nd Chance	2	3
Fast Break	0	6
Bench	4	10
Per Poss	0.667 6/18	1.368 12/19

Official Scoring/Possession Reference Chart Providence vs Creighton Period 1

February 02, 2025 at D.J. Sokol Arena - Omaha

Period 1 Starters:

Providence: 2 EFOSA,GRACE (G); 13 MORALES,MARTA (F); 15 SCARLETT,MACKAYLA (G); 22 FARRELL,BRYNN (G); 31 OLSEN,OLIVIA (F); Creighton: 11 LOCKETT,KIANI (G); 14 BRAKE,MALLORY (F); 15 JENSEN,LAUREN (G); 21 MOGENSEN,MOLLY (G); 30 MALY,MORGAN (F);



Time	VISITORS: Providence	Score	Margin	HOME: Creighton
09:58	GOOD! LAYUP by OLSEN, OLIVIA	0-2	V 2	
09:38		2-2	Т	GOOD! JUMPER by BRAKE, MALLORY
08:15	GOOD! JUMPER by MORALES, MARTA [PNT]	2-4	V 2	
07:53		4-4	Т	GOOD! JUMPER by BRAKE, MALLORY
07:40	GOOD! LAYUP by OLSEN, OLIVIA [PNT]	4-6	V 2	
07:19		6-6	Т	GOOD! LAYUP by JENSEN, LAUREN
05:56	GOOD! LAYUP by MORALES, MARTA [PNT]	6-8	V 2	
05:03	GOOD! FT by EFOSA, GRACE	6-9	V 3	
05:03	GOOD! FT by EFOSA, GRACE	6-10	V 4	
04:57		8-10	V 2	GOOD! LAYUP by MALY, MORGAN [PNT]
04:41	GOOD! 3PTR by SHEPPARD, KYLEE	8-13	V 5	
04:30		10-13	V 3	GOOD! LAYUP by JENSEN, LAUREN
04:10	GOOD! LAYUP by OLSEN, OLIVIA	10-15	V 5	
03:58		13-15	V 2	GOOD! 3PTR by HORAN, JAYME
03:39		14-15	V 1	GOOD! FT by HORAN, JAYME
03:39		15-15	Т	GOOD! FT by HORAN, JAYME
03:06	GOOD! LAYUP by SHEPPARD, KYLEE	15-17	V 2	
02:30		18-17	H 1	GOOD! 3PTR by TOWNSEND, KENNEDY
01:41	GOOD! JUMPER by EFOSA, GRACE	18-19	V 1	
01:06		20-19	H 1	GOOD! LAYUP by JENSEN, LAUREN
00:35	GOOD! 3PTR by EFOSA, GRACE	20-22	V 2	
00:04		22-22	Т	GOOD! LAYUP by MOGENSEN, MOLLY

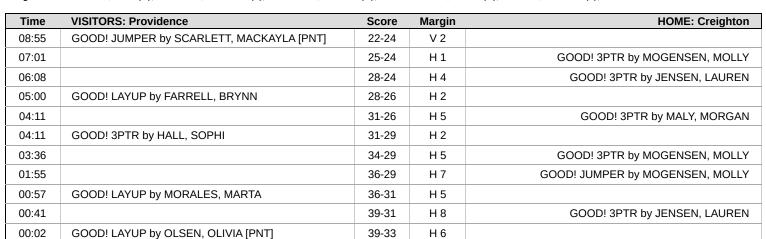
Providence 22, Creighton 22

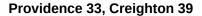
Official Scoring/Possession Reference Chart Providence vs Creighton Period 2

February 02, 2025 at D.J. Sokol Arena - Omaha

Period 2 Starters:

Providence: 2 EFOSA,GRACE (G); 13 MORALES,MARTA (F); 15 SCARLETT,MACKAYLA (G); 22 FARRELL,BRYNN (G); 31 OLSEN,OLIVIA (F); Creighton: 11 LOCKETT,KIANI (G); 14 BRAKE,MALLORY (F); 15 JENSEN,LAUREN (G); 21 MOGENSEN,MOLLY (G); 30 MALY,MORGAN (F);







Official Scoring/Possession Reference Chart Providence vs Creighton Period 3

February 02, 2025 at D.J. Sokol Arena - Omaha

Period 3 Starters:

02:08

02:08

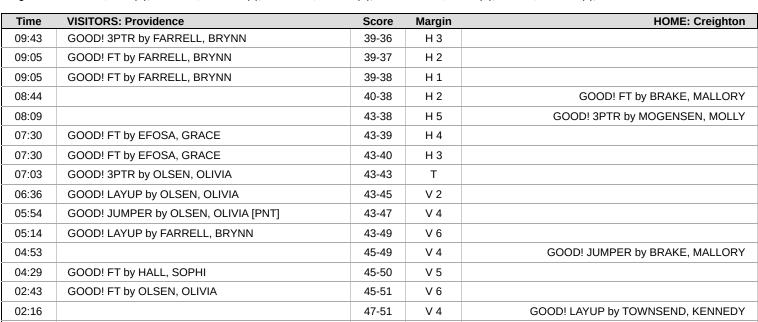
01:58

01:33

01:05

GOOD! 3PTR by HALL, SOPHI

Providence: 2 EFOSA,GRACE (G); 13 MORALES,MARTA (F); 15 SCARLETT,MACKAYLA (G); 22 FARRELL,BRYNN (G); 31 OLSEN,OLIVIA (F); Creighton: 11 LOCKETT,KIANI (G); 14 BRAKE,MALLORY (F); 15 JENSEN,LAUREN (G); 21 MOGENSEN,MOLLY (G); 30 MALY,MORGAN (F);



Providence 54, Creighton 53

48-51

49-51

49-54

51-54

53-54

V 3

V 2

V 5

V 3

V 1



GOOD! FT by HORAN, JAYME [FB]

GOOD! FT by HORAN, JAYME [FB]

GOOD! LAYUP by MOGENSEN, MOLLY

GOOD! LAYUP by TOWNSEND, KENNEDY [PNT]

Official Scoring/Possession Reference Chart Providence vs Creighton Period 4

February 02, 2025 at D.J. Sokol Arena - Omaha

Period 4
Starters:

Providence: 2 EFOSA,GRACE (G); 13 MORALES,MARTA (F); 15 SCARLETT,MACKAYLA (G); 22 FARRELL,BRYNN (G); 31 OLSEN,OLIVIA (F); Creighton: 11 LOCKETT,KIANI (G); 14 BRAKE,MALLORY (F); 15 JENSEN,LAUREN (G); 21 MOGENSEN,MOLLY (G); 30 MALY,MORGAN (F);



Time	VISITORS: Providence	Score	Margin	HOME: Creighton
09:45	GOOD! LAYUP by OLSEN, OLIVIA	53-56	V 3	
08:58	GOOD! LAYUP by FARRELL, BRYNN	53-58	V 5	
08:43		55-58	V 3	GOOD! JUMPER by MALY, MORGAN
08:43		56-58	V 2	GOOD! FT by MALY, MORGAN
07:46	GOOD! JUMPER by OLSEN, OLIVIA	56-60	V 4	
07:30		58-60	V 2	GOOD! LAYUP by JENSEN, LAUREN
07:07	GOOD! LAYUP by SHEPPARD, KYLEE	58-62	V 4	
06:47		61-62	V 1	GOOD! 3PTR by MALY, MORGAN
05:38	GOOD! JUMPER by OLSEN, OLIVIA [PNT]	61-64	V 3	
05:22		63-64	V 1	GOOD! JUMPER by MALY, MORGAN [PNT]
04:38		65-64	H 1	GOOD! JUMPER by HORAN, JAYME [PNT]
04:01		67-64	H 3	GOOD! LAYUP by MOGENSEN, MOLLY
03:07		70-64	H 6	GOOD! 3PTR by HORAN, JAYME
02:25		72-64	H 8	GOOD! LAYUP by LOCKETT, KIANI [FB]
01:28		73-64	H 9	GOOD! FT by JENSEN, LAUREN
01:27		74-64	H 10	GOOD! FT by HORAN, JAYME
01:27		75-64	H 11	GOOD! FT by HORAN, JAYME
01:11		76-64	H 12	GOOD! FT by JENSEN, LAUREN [FB]
00:59	GOOD! LAYUP by SHEPPARD, KYLEE [PNT]	76-66	H 10	
00:54		77-66	H 11	GOOD! FT by HORAN, JAYME [FB]
00:54		78-66	H 12	GOOD! FT by HORAN, JAYME [FB]
00:30		79-66	H 13	GOOD! FT by HEATHCOCK, ALLISON [FB]

Providence 66, Creighton 79

Official Substitutions Log Providence vs Creighton Period 1 February 02, 2025 at D.J. Sokol Arena - Omaha



VISITORS: Providence	Time	Score	HOME: Creighton
2 EFOSA,GRACE			11 LOCKETT,KIANI
13 MORALES,MARTA			14 BRAKE,MALLORY
15 SCARLETT,MACKAYLA			15 JENSEN,LAUREN
22 FARRELL,BRYNN			21 MOGENSEN,MOLLY
31 OLSEN,OLIVIA			30 MALY,MORGAN
	05:38	8-6	SUB OUT: BRAKE,MALLORY
	05:38		SUB OUT: MOGENSEN, MOLLY
	05:38		SUB IN: TOWNSEND, KENNEDY
	05:38		SUB IN: HORAN,JAYME
SUB OUT: 15 SCARLETT,MACKAYLA	05:03	8-6	
SUB IN: 1 SHEPPARD,KYLEE	05:03		
	03:59	15-10	SUB OUT: MALY,MORGAN
	03:59		SUB IN: LITTRELL,BROOKE
SUB OUT: 22 FARRELL,BRYNN	03:59		
SUB OUT: 31 OLSEN,OLIVIA	03:59		
SUB IN: 23 BANDOMA,SARAH	03:59		
SUB IN: 33 ARCHIBALD,EMILY	03:59		
	03:39	15-13	SUB OUT: LOCKETT,KIANI
	03:39		SUB IN: MOGENSEN, MOLLY
SUB OUT: 23 BANDOMA,SARAH	03:39		
SUB IN: 31 OLSEN,OLIVIA	03:39		

Providence 22, Creighton 22

Official Substitutions Log Providence vs Creighton Period 2 February 02, 2025 at D.J. Sokol Arena - Omaha



VISITORS: Providence	Time	Score	HOME: Creighton
2 EFOSA,GRACE			11 LOCKETT,KIANI
13 MORALES,MARTA			14 BRAKE,MALLORY
15 SCARLETT,MACKAYLA			15 JENSEN,LAUREN
22 FARRELL,BRYNN			21 MOGENSEN,MOLLY
31 OLSEN,OLIVIA			30 MALY,MORGAN
	10:00	-	SUB OUT: HORAN,JAYME
	10:00		SUB OUT: JENSEN,LAUREN
	10:00		SUB OUT: LITTRELL,BROOKE
	10:00		SUB IN: LOCKETT,KIANI
	10:00		SUB IN: BRAKE,MALLORY
	10:00		SUB IN: MALY,MORGAN
SUB OUT: 13 MORALES,MARTA	10:00		
SUB OUT: 33 ARCHIBALD, EMILY	10:00		
SUB IN: 15 SCARLETT,MACKAYLA	10:00		
SUB IN: 22 FARRELL,BRYNN	10:00		
	08:37	24-22	SUB OUT: TOWNSEND, KENNEDY
	08:37		SUB IN: JENSEN, LAUREN
SUB OUT: 1 SHEPPARD,KYLEE	06:54	24-25	·
SUB OUT: 31 OLSEN,OLIVIA	06:54	-	
SUB IN: 5 HALL,SOPHI	06:54		
SUB IN: 10 SIRTAUTAITE,UGNE	06:54		
SUB OUT: 15 SCARLETT,MACKAYLA	06:49	24-25	
SUB IN: 1 SHEPPARD,KYLEE	06:49	-	
SUB OUT: 10 SIRTAUTAITE,UGNE	05:12	24-28	
SUB IN: 13 MORALES,MARTA	05:12	-	
	04:11	26-28	SUB OUT: LOCKETT,KIANI
	04:11		SUB OUT: BRAKE,MALLORY
	04:11		SUB IN: TOWNSEND,KENNEDY
	04:11		SUB IN: HORAN, JAYME
	02:51	29-34	SUB OUT: MALY,MORGAN
	02:51		SUB IN: LITTRELL,BROOKE
SUB OUT: 2 EFOSA,GRACE	02:51		
SUB OUT: 22 FARRELL,BRYNN	02:51		
SUB IN: 11 SCOTT,NARIAH	02:51		
SUB IN: 31 OLSEN,OLIVIA	02:51		
SUB OUT: 11 SCOTT,NARIAH	01:16	29-36	
SUB IN: 22 FARRELL.BRYNN	01:16		
	00:07	31-39	SUB OUT: JENSEN,LAUREN
	00:07	3- 30	SUB OUT: LITTRELL,BROOKE
	00:07		SUB IN: LOCKETT,KIANI
	00:07		SUB IN: BRAKE,MALLORY

Providence 33, Creighton 39

Official Substitutions Log Providence vs Creighton Period 3 February 02, 2025 at D.J. Sokol Arena - Omaha





VISITORS: Providence	Time	Score	HOME: Creighton
2 EFOSA,GRACE			11 LOCKETT,KIANI
13 MORALES,MARTA			14 BRAKE,MALLORY
15 SCARLETT,MACKAYLA			15 JENSEN,LAUREN
22 FARRELL,BRYNN			21 MOGENSEN,MOLLY
31 OLSEN,OLIVIA			30 MALY,MORGAN
SUB OUT: 13 MORALES,MARTA	10:00	-	
SUB IN: 2 EFOSA,GRACE	10:00		
	10:00		SUB OUT: TOWNSEND,KENNEDY
	10:00		SUB OUT: HORAN,JAYME
	10:00		SUB IN: JENSEN,LAUREN
	10:00		SUB IN: MALY,MORGAN
	07:03	40-43	SUB OUT: MALY,MORGAN
	07:03		SUB IN: HORAN, JAYME
	04:29	49-45	SUB OUT: LOCKETT,KIANI
	04:29		SUB IN: TOWNSEND, KENNEDY
	03:45	50-45	SUB OUT: JENSEN,LAUREN
	03:45		SUB IN: LOCKETT,KIANI
	02:59	50-45	SUB OUT: BRAKE,MALLORY
	02:59		SUB IN: LITTRELL,BROOKE
SUB OUT: 2 EFOSA,GRACE	02:08	51-47	
SUB OUT: 5 HALL,SOPHI	02:08		
SUB IN: 13 MORALES,MARTA	02:08		
SUB IN: 33 ARCHIBALD, EMILY	02:08		
SUB OUT: 22 FARRELL,BRYNN	02:03	51-49	
SUB IN: 5 HALL,SOPHI	02:03		
	01:06	54-51	SUB OUT: HORAN,JAYME
	01:06		SUB IN: BRAKE,MALLORY
	01:05	54-51	SUB OUT: BRAKE,MALLORY
	01:05		SUB IN: HORAN,JAYME
	00:04	54-53	SUB OUT: TOWNSEND,KENNEDY
	00:04		SUB OUT: LOCKETT,KIANI
	00:04		SUB IN: JENSEN,LAUREN
	00:04		SUB IN: MALY,MORGAN
SUB OUT: 5 HALL,SOPHI	00:04		
SUB IN: 15 SCARLETT,MACKAYLA	00:04		

Providence 54, Creighton 53

Official Substitutions Log Providence vs Creighton Period 4 February 02, 2025 at D.J. Sokol Arena - Omaha



VISITORS: Providence	Time	Score	HOME: Creighton
2 EFOSA,GRACE			11 LOCKETT,KIANI
13 MORALES,MARTA			14 BRAKE,MALLORY
15 SCARLETT,MACKAYLA			15 JENSEN,LAUREN
22 FARRELL,BRYNN			21 MOGENSEN,MOLLY
31 OLSEN,OLIVIA			30 MALY,MORGAN
	10:00	-	SUB OUT: HORAN,JAYME
	10:00		SUB IN: TOWNSEND, KENNEDY
SUB OUT: 33 ARCHIBALD,EMILY	10:00		
SUB IN: 22 FARRELL,BRYNN	10:00		
	08:43	58-55	SUB OUT: LITTRELL,BROOKE
	08:43		SUB IN: BRAKE,MALLORY
SUB OUT: 22 FARRELL,BRYNN	08:43		
SUB IN: 33 ARCHIBALD, EMILY	08:43		
SUB OUT: 13 MORALES,MARTA	06:47	62-61	
SUB OUT: 15 SCARLETT,MACKAYLA	06:47		
SUB IN: 2 EFOSA,GRACE	06:47		
SUB IN: 5 HALL,SOPHI	06:47		
SUB OUT: 33 ARCHIBALD, EMILY	06:06	62-61	
SUB IN: 22 FARRELL,BRYNN	06:06		
	04:58	64-63	SUB OUT: TOWNSEND, KENNEDY
	04:58		SUB IN: LOCKETT,KIANI
	04:58		SUB OUT: BRAKE,MALLORY
	04:58		SUB IN: HORAN,JAYME
SUB OUT: 22 FARRELL,BRYNN	01:28	64-72	
SUB IN: 33 ARCHIBALD, EMILY	01:28		
SUB OUT: 33 ARCHIBALD,EMILY	01:09	64-76	
SUB IN: 11 SCOTT,NARIAH	01:09		
	00:54	66-76	SUB OUT: JENSEN,LAUREN
	00:54		SUB IN: HEATHCOCK,ALLISON
	00:54		SUB OUT: HORAN,JAYME
	00:54		SUB OUT: MOGENSEN, MOLLY
	00:54		SUB OUT: MALY,MORGAN
	00:54		SUB IN: GOLLADAY,SYDNEY
	00:54		SUB IN: BRAKE,MALLORY
	00:54		SUB IN: GENTRY,ELIZABETH
SUB OUT: 1 SHEPPARD,KYLEE	00:49	66-78	
SUB IN: 24 KOCH,AUDREY	00:49		

Providence 66, Creighton 79