FINAL SCORE



#.0. Palm Beach Atl.

67



#.0. Barry

58

January 29, 2025 • Health Sports Center Cesar Odio Court - Miami Shores, FL

FINAL STATISTICS

Official Box Score Palm Beach Atl. vs Barry Game Totals -- Final Statistics

January 29, 2025 at Health Sports Center Cesar Odio Court - Miami Shores, FL

#.0. Palm Beach Atl. 67



No.	Player	S	Pts	FG	3FG	FT	OR	DR	TR	PF	Α	TO	Blk	Stl	Min	+/-
02	WHITLEY, DARRIA	G	3	1-4	0-1	1-2	0	1	1	4	0	3	0	1	26	9
05	AYUSO, KASH	G	14	5-11	1-1	3-5	1	1	2	5	0	3	0	3	29	2
13	ELLISON, ANABEL	G	21	4-14	2-7	11-14	2	3	5	3	2	3	0	5	32	13
21	HAGY, KATELYNN	F	8	3-4	2-3	0-0	0	4	4	4	0	0	2	3	33	5
24	PIERRE, KARYZMA	G	17	5-13	0-0	7-9	2	7	9	4	3	3	1	3	38	4
01	ANDREWS, CARLEIGH	G	0	0-3	0-1	0-0	1	1	2	0	1	1	0	0	18	10
03	WORTINGER, ZOE	G	4	1-5	0-3	2-2	1	1	2	1	1	0	0	0	24	3
15	ALLEN, NATALIE	G	0	0-0	0-0	0-0	0	0	0	0	0	0	0	0	1	-1
	TEAM						2	4	6	0		1				
	TOTALS		67	19-54	5-16	24-32	9	22	31	21	7	14	3	15	200	

Shooting By Period						
Period	FG	FG%	3FG	3FG%	FT	FT%
1st Qtr	7-18	39%	2-5	40%	2-2	100%
2nd Qtr	4-9	44%	1-3	33%	6-8	75%
3rd Qtr	5-18	28%	2-7	29%	2-2	100%
4th Qtr	3-9	33%	0-1	00%	14-20	70%
1st Half	11-27	41%	3-8	38%	8-10	80%
2nd Half	8-27	30%	2-8	25%	16-22	73%
Game	19-54	35.2%	5-16	31.3%	24-32	75.0%

Deadball Rebounds: 7,1 Last FG: 4th-06:42 Biggest Run: 10-0

Largest lead: By 10 at 4th-06:12 Technical Fouls: None.

#.0	. Bar	Υ	58
-----	-------	---	----

	TOTALS		58	16-60	6-18	20-32	27	27	54	26	9	24	4	7	200	
	TEAM						4	1	5	0		1				
33	CHILES, HAILEY	С	14	5-9	0-0	4-6	5	1	6	0	0	1	0	0	13	0
32	GREEN, KYRSTIN	G	5	1-8	1-3	2-2	2	1	3	4	1	5	0	1	16	-18
24	ADAMS, ZOE	G	0	0-2	0-1	0-0	2	0	2	0	0	2	1	0	6	0
21	BUCKNOR, COLLEEN	F	2	1-4	0-0	0-2	0	4	4	4	0	2	0	0	20	-12
15	KAILAHI-FULU, ZAALIYAH	F	2	1-2	0-0	0-0	1	0	1	2	0	0	0	0	1	2
34	PALMORE, AIJAH	F	5	1-3	0-0	3-4	5	3	8	2	0	1	0	0	26	-11
11	JENNINGS, AUDREY	G	10	1-5	0-1	8-10	1	7	8	2	1	4	0	0	34	-12
10	LINDSEY, KAYLA	G	6	2-8	1-1	1-6	6	5	11	4	1	3	1	1	28	0
05	MORALES, KALIYAH	G	8	2-11	2-4	2-2	1	4	5	5	5	3	1	3	30	13
01	WALLHOFF, EMMA	G	6	2-8	2-8	0-0	0	1	1	3	1	2	1	2	25	-7
No.	Player	S	Pts	FG	3FG	FT	OR	DR	TR	PF	Α	TO	Blk	Stl	Min	+/-

Shooting	By I	Per	ioa
----------	------	-----	-----

Period	FG	FG%	3FG	3FG%	FT	FT%
1st Qtr	6-16	38%	3-5	60%	1-2	50%
2nd Qtr	6-14	43%	2-4	50%	5-10	50%
3rd Qtr	2-17	12%	1-6	17%	5-6	83%
4th Qtr	2-13	15%	0-3	00%	9-14	64%
1st Half	12-30	40%	5-9	56%	6-12	50%
2nd Half	4-30	13%	1-9	11%	14-20	70%
Game	16-60	26.7%	6-18	33.3%	20-32	62.5%

Deadball Rebounds: 6,0 Last FG: 4th-04:19
Biggest Run: 6-0
Largest lead: By 6 at 3rd-02:07 Technical Fouls: #05 MORALES,K @ 4th - 07:51;

Points

<u>Game Notes:</u>
Officials: **Shem Rivera, Jasmyne Fox, Horatio Major**

Start Time: 05:30 PM ET End Time: 07:36 PM ET Game Duration: 2:06 Conference Game;

Score	1st	2nd	3rd	4th	TOT
PBA	18	15	14	20	67
BAR	16	19	10	13	58

PBA led for 14:36. BAR led for 21:54. Game was tied for 3:31.
Times tied: 8 Lead Changes: 9

In the Paint	24	18
Off Turns	29	10
2nd Chance	11	23
Fast Break	11	10
Bench	4	23
Per Poss	0.931 31/72	0.806 27/72

BAR

Palm Beach Atl. vs Barry First Half Statistics Only January 29, 2025 at Health Sports Center Cesar Odio Court - Miami Shores, FL



#.0. Palm Beach Atl. 33

No.	Player	S	Pts	FG	3FG	FT	OR	DR	TR	PF	Α	TO	Blk	Stl	Min	+/-
01	ANDREWS, CARLEIGH	G	0	0-2	0-0	0-0	1	0	1	0	1	1	0	0	10	4
02	WHITLEY, DARRIA	G	0	0-0	0-0	0-0	0	0	0	2	0	1	0	1	12	2
03	WORTINGER, ZOE	G	2	1-4	0-2	0-0	0	1	1	1	1	0	0	0	15	0
05	AYUSO, KASH	G	3	1-3	0-0	1-2	1	0	1	0	0	0	0	1	10	-7
13	ELLISON, ANABEL	G	12	3-7	2-4	4-4	1	2	3	3	2	1	0	4	17	3
15	ALLEN, NATALIE	G	0	0-0	0-0	0-0	0	0	0	0	0	0	0	0	1	-1
21	HAGY, KATELYNN	F	5	2-3	1-2	0-0	0	2	2	1	0	0	1	0	17	-4
24	PIERRE, KARYZMA	G	11	4-8	0-0	3-4	2	2	4	2	1	2	0	2	18	-7
	TEAM		0	0-0	0-0	0-0	0	2	2	0	0	1	0	0	0	
	TOTALS		33	11-27	3-8	8-10	5	9	14	9	5	6	1	8	100	

Shooting By Period						
Period	FG	FG%	3FG	3FG%	FT	FT%
1st Qtr	7-18	39%	2-5	40%	2-2	100%
2nd Qtr	4-9	44%	1-3	33%	6-8	75%
1st Half	11-27	41%	3-8	38%	8-10	80%
Game	19-54	35.2%	5-16	31 3%	24-32	75.0%

Deadball Rebounds: 7,1 Last FG Half: PBA 2nd-00:00

#.0. Barry 35

No.	Player	S	Pts	FG	3FG	FT	OR	DR	TR	PF	Α	TO	Blk	Stl	Min	+/-
01	WALLHOFF, EMMA	G	3	1-3	1-3	0-0	0	0	0	2	1	1	1	0	9	1
05	MORALES, KALIYAH	G	6	2-7	2-2	0-0	0	2	2	2	2	0	1	0	18	7
10	LINDSEY, KAYLA	G	6	2-4	1-1	1-6	2	4	6	1	1	0	1	0	16	4
11	JENNINGS, AUDREY	G	4	1-2	0-0	2-2	0	2	2	0	1	2	0	0	17	-2
15	KAILAHI-FULU, ZAALIYAH	F	2	1-2	0-0	0-0	1	0	1	2	0	0	0	0	0	2
21	BUCKNOR, COLLEEN	F	2	1-3	0-0	0-0	0	3	3	1	0	0	0	0	12	0
24	ADAMS, ZOE	G	0	0-1	0-1	0-0	0	0	0	0	0	0	1	0	2	0
32	GREEN, KYRSTIN	G	3	1-4	1-2	0-0	2	0	2	1	1	4	0	1	9	-2
33	CHILES, HAILEY	С	8	3-4	0-0	2-2	3	0	3	0	0	1	0	0	6	1
34	PALMORE, AIJAH	F	1	0-0	0-0	1-2	2	0	2	0	0	1	0	0	12	-1
	TEAM		0	0-0	0-0	0-0	2	0	2	0	0	0	0	0	0	
	TOTALS		35	12-30	5-9	6-12	12	11	23	9	6	9	4	1	100	

Shooting By Period Period	FG	FG%	3FG	3FG%	FT	FT%
1st Qtr	6-16	38%	3-5	60%	1-2	50%
2nd Qtr	6-14	43%	2-4	50%	5-10	50%
1st Half	12-30	40%	5-9	56%	6-12	50%
Game	16-60	26.7%	6-18	33.3%	20-32	62.5%

Deadball Rebounds: 6,0 Last FG Half: BAR 2nd-00:18

<u>Game Notes:</u>
Officials: **Shem Rivera, Jasmyne Fox, Horatio Major**

Score	1st	2nd	3rd	4th	TOT
PBA	18	15	14	20	67
BAR	16	19	10	13	58

Points from (This Period)	PBA	BAR
In the Paint	12	12
Off Turns	11	4
2nd Chance	7	17
Fast Break	4	0
Bench	2	15



Palm Beach Atl. vs Barry First Quarter Statistics Only January 29, 2025 at Health Sports Center Cesar Odio Court - Miami Shores, FL

#.0. Pa	Im Beac l	h Atl	l. 18
---------	------------------	-------	-------

No.	Player	S	Pts	FG	3FG	FT	OR	DR	TR	PF	Α	TO	Blk	Stl	Min	+/-
02	WHITLEY, DARRIA	G	0	0-0	0-0	0-0	0	0	0	1	0	1	0	1	9	1
05	AYUSO, KASH	G	2	1-3	0-0	0-0	1	0	1	0	0	0	0	1	8	-3
13	ELLISON, ANABEL	G	8	2-6	2-4	2-2	1	2	3	0	1	0	0	2	10	2
21	HAGY, KATELYNN	F	0	0-0	0-0	0-0	0	1	1	1	0	0	1	0	7	0
24	PIERRE, KARYZMA	G	6	3-5	0-0	0-0	1	0	1	0	0	1	0	0	8	-3
01	ANDREWS, CARLEIGH	G	0	0-2	0-0	0-0	1	0	1	0	0	0	0	0	2	5
03	WORTINGER, ZOE	G	2	1-2	0-1	0-0	0	1	1	0	1	0	0	0	6	8
15	ALLEN, NATALIE	G	0	0-0	0-0	0-0	0	0	0	0	0	0	0	0	0	0
	TEAM						0	1	1	0		0				
	TOTALS		18	7-18	2-5	2-2	4	5	9	2	2	2	1	4	50	

Shooting By Period						
Period	FG	FG%	3FG	3FG%	FT	FT%
1st Qtr	7-18	39%	2-5	40%	2-2	100%
2nd Qtr	4-9	44%	1-3	33%	6-8	75%
1st Half	7-18	39%	2-5	40%	2-2	100%
1st Half	11-27	41%	3-8	38%	8-10	80%
Game	19-54	35.2%	5-16	31.3%	24-32	75.0%

Deadball Rebounds: 7,1

#.0. Barry 16

No.	Player	S	Pts	FG	3FG	FT	OR	DR	TR	PF	Α	TO	Blk	Stl	Min	+/-
01	WALLHOFF, EMMA	G	3	1-2	1-2	0-0	0	0	0	2	1	1	1	0	6	-1
05	MORALES, KALIYAH	G	3	1-5	1-1	0-0	0	1	1	0	1	0	0	0	9	3
10	LINDSEY, KAYLA	G	2	1-2	0-0	0-0	0	3	3	0	0	0	1	0	7	-1
11	JENNINGS, AUDREY	G	0	0-1	0-0	0-0	0	1	1	0	1	1	0	0	10	-2
34	PALMORE, AIJAH	F	1	0-0	0-0	1-2	2	0	2	0	0	1	0	0	6	-1
15	KAILAHI-FULU, ZAALIYAH	F	0	0-0	0-0	0-0	0	0	0	1	0	0	0	0	0	0
21	BUCKNOR, COLLEEN	F	0	0-1	0-0	0-0	0	2	2	0	0	0	0	0	4	-1
24	ADAMS, ZOE	G	0	0-1	0-1	0-0	0	0	0	0	0	0	1	0	1	-1
32	GREEN, KYRSTIN	G	3	1-1	1-1	0-0	0	0	0	0	0	2	0	0	5	-5
33	CHILES, HAILEY	С	4	2-3	0-0	0-0	2	0	2	0	0	0	0	0	3	-1
	TEAM						1	0	1	0		0				
	TOTALS		16	6-16	3-5	1-2	5	7	12	3	3	5	3	0	50	

Shooting By Period						
Period	FG	FG%	3FG	3FG%	FT	FT%
1st Qtr	6-16	38%	3-5	60%	1-2	50%
2nd Qtr	6-14	43%	2-4	50%	5-10	50%
1st Half	6-16	38%	3-5	60%	1-2	50%
1st Half	12-30	40%	5-9	56%	6-12	50%
Game	16-60	26.7%	6-18	33.3%	20-32	62.5%

Deadball Rebounds: 6,0

<u>Game Notes:</u>
Officials: Shem Rivera, Jasmyne Fox, Horatio Major

Score	1st	2nd	3rd	4th	TOT
PBA	18	15	14	20	67
RΔR	16	10	10	13	58

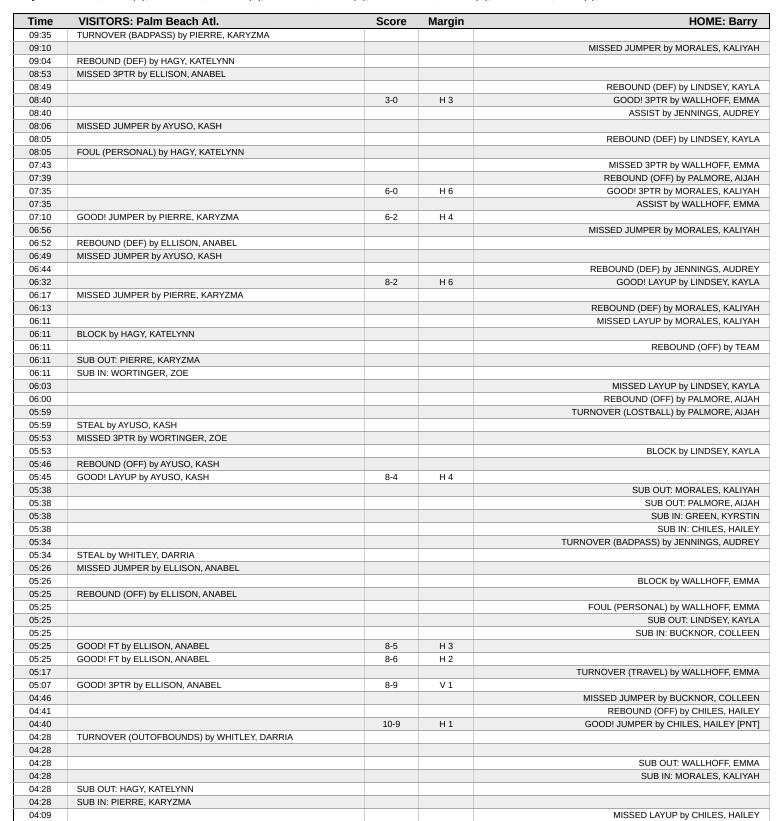
Points (This Period)	PBA	BAR
In the Paint	8	6
Off Turns	9	0
2nd Chance	6	7
Fast Break	2	0
Bench	2	7
Per Poss	1.059 8/17	0.941

Official Play-By-Play Palm Beach Atl. vs Barry First Quarter

January 29, 2025 at Health Sports Center Cesar Odio Court - Miami Shores, FL









Time	VISITORS: Palm Beach Atl.	Score	Margin	HOME: Barry
04:06	REBOUND (DEF) by WORTINGER, ZOE			
03:48	MISSED JUMPER by PIERRE, KARYZMA			
03:45				REBOUND (DEF) by BUCKNOR, COLLEEN
03:36				MISSED JUMPER by JENNINGS, AUDREY
03:33	REBOUND (DEF) by ELLISON, ANABEL			
03:27	MISSED 3PTR by ELLISON, ANABEL			
03:23				REBOUND (DEF) by BUCKNOR, COLLEEN
03:17				MISSED JUMPER by MORALES, KALIYAH
03:12				REBOUND (OFF) by CHILES, HAILEY
03:11		12-9	H 3	GOOD! LAYUP by CHILES, HAILEY
02:54	GOOD! 3PTR by ELLISON, ANABEL	12-12	T	
02:54	ASSIST by WORTINGER, ZOE			
02:37		15-12	H 3	GOOD! 3PTR by GREEN, KYRSTIN
02:37				ASSIST by MORALES, KALIYAH
02:22				SUB OUT: MORALES, KALIYAH
02:22				SUB OUT: BUCKNOR, COLLEEN
02:22				SUB OUT: CHILES, HAILEY
02:22				SUB IN: WALLHOFF, EMMA
02:22				SUB IN: LINDSEY, KAYLA
02:22				SUB IN: PALMORE, AIJAH
02:22	SUB OUT: AYUSO, KASH			
02:22	SUB IN: ANDREWS, CARLEIGH			
02:15	MISSED LAYUP by ELLISON, ANABEL			
02:15	REBOUND (OFF) by PIERRE, KARYZMA			
02:08	GOOD! JUMPER by PIERRE, KARYZMA [PNT]	15-14	H 1	
02:02				TURNOVER (BADPASS) by GREEN, KYRSTIN
02:02	STEAL by ELLISON, ANABEL			
02:02				FOUL (PERSONAL) by WALLHOFF, EMMA
02:02				SUB OUT: WALLHOFF, EMMA
02:02				SUB IN: MORALES, KALIYAH
01:44	MISSED JUMPER by ANDREWS, CARLEIGH			
01:42				REBOUND (DEF) by LINDSEY, KAYLA
01:38				TURNOVER (BADPASS) by GREEN, KYRSTIN
01:38	STEAL by ELLISON, ANABEL			
01:32	GOOD! LAYUP by WORTINGER, ZOE [FB/PNT]	15-16	V 1	
01:32	ASSIST by ELLISON, ANABEL			
00:58	FOUL (PERSONAL) by WHITLEY, DARRIA			
00:58				SUB OUT: GREEN, KYRSTIN
00:58				SUB IN: ADAMS, ZOE
00:58	SUB OUT: WHITLEY, DARRIA			
00:58	SUB IN: HAGY, KATELYNN			
00:58				MISSED FT by PALMORE, AIJAH
00:58				REBOUND (OFF) by TEAM
00:58		16-16	T	GOOD! FT by PALMORE, AIJAH
00:40	GOOD! LAYUP by PIERRE, KARYZMA	16-18	V 2	
00:29				MISSED 3PTR by ADAMS, ZOE
00:27	REBOUND (DEF) by TEAM			
00:27				SUB OUT: JENNINGS, AUDREY
00:27				SUB OUT: PALMORE, AIJAH
00:27				SUB IN: KAILAHI-FULU, ZAALIYAH
00:27				SUB IN: BUCKNOR, COLLEEN
00:01	MISSED LAYUP by ANDREWS, CARLEIGH			
00:01	REBOUND (OFF) by ANDREWS, CARLEIGH			
00:01				BLOCK by ADAMS, ZOE
00:00				FOUL (PERSONAL) by KAILAHI-FULU, ZAALIYAH

Palm Beach Atl. 18, Barry 16

Points (This Period)	PBA	BAR
In the Paint	8	6
Off Turns	9	0
2nd Chance	6	7
Fast Break	2	0
Bench	2	7
Per Poss	1.059 8/17	0.941 7/17



Palm Beach Atl. vs Barry Second Quarter Statistics Only January 29, 2025 at Health Sports Center Cesar Odio Court - Miami Shores, FL

#.0. Pa	lm Beacl	h Atl	l. 15
---------	----------	-------	-------

No.	Player	S	Pts	FG	3FG	FT	OR	DR	TR	PF	Α	TO	Blk	Stl	Min	+/-
02	WHITLEY, DARRIA	G	0	0-0	0-0	0-0	0	0	0	1	0	0	0	0	3	1
05	AYUSO, KASH	G	1	0-0	0-0	1-2	0	0	0	0	0	0	0	0	2	-4
13	ELLISON, ANABEL	G	4	1-1	0-0	2-2	0	0	0	3	1	1	0	2	7	1
21	HAGY, KATELYNN	F	5	2-3	1-2	0-0	0	1	1	0	0	0	0	0	10	-4
24	PIERRE, KARYZMA	G	5	1-3	0-0	3-4	1	2	3	2	1	1	0	2	10	-4
01	ANDREWS, CARLEIGH	G	0	0-0	0-0	0-0	0	0	0	0	1	1	0	0	8	-1
03	WORTINGER, ZOE	G	0	0-2	0-1	0-0	0	0	0	1	0	0	0	0	9	-8
15	ALLEN, NATALIE	G	0	0-0	0-0	0-0	0	0	0	0	0	0	0	0	1	-1
	TEAM						0	1	1	0		1				
	TOTALS		15	4-9	1-3	6-8	1	4	5	7	3	4	0	4	50	

Shooting By Period						
Period	FG	FG%	3FG	3FG%	FT	FT%
3rd Qtr	5-18	28%	2-7	29%	2-2	100%
4th Qtr	3-9	33%	0-1	00%	14-20	70%
2nd Half	4-9	44%	1-3	33%	6-8	75%
2nd Half	8-27	30%	2-8	25%	16-22	73%
Game	19-54	35.2%	5-16	31 3%	24-32	75.0%

Deadball Rebounds: 7,1

#.0. Barry 19

No.	Player	S	Pts	FG	3FG	FT	OR	DR	TR	PF	Α	TO	Blk	Stl	Min	+/-
01	WALLHOFF, EMMA	G	0	0-1	0-1	0-0	0	0	0	0	0	0	0	0	3	2
05	MORALES, KALIYAH	G	3	1-2	1-1	0-0	0	1	1	2	1	0	1	0	9	4
10	LINDSEY, KAYLA	G	4	1-2	1-1	1-6	2	1	3	1	1	0	0	0	9	5
11	JENNINGS, AUDREY	G	4	1-1	0-0	2-2	0	1	1	0	0	1	0	0	7	0
34	PALMORE, AIJAH	F	0	0-0	0-0	0-0	0	0	0	0	0	0	0	0	6	0
15	KAILAHI-FULU, ZAALIYAH	F	2	1-2	0-0	0-0	1	0	1	1	0	0	0	0	0	2
21	BUCKNOR, COLLEEN	F	2	1-2	0-0	0-0	0	1	1	1	0	0	0	0	8	1
24	ADAMS, ZOE	G	0	0-0	0-0	0-0	0	0	0	0	0	0	0	0	1	1
32	GREEN, KYRSTIN	G	0	0-3	0-1	0-0	2	0	2	1	1	2	0	1	4	3
33	CHILES, HAILEY	С	4	1-1	0-0	2-2	1	0	1	0	0	1	0	0	3	2
	TEAM						1	0	1	0		0				
	TOTALS		19	6-14	2-4	5-10	7	4	11	6	3	4	1	1	50	

Shooting By Period						
Period	FG	FG%	3FG	3FG%	FT	FT%
3rd Qtr	2-17	12%	1-6	17%	5-6	83%
4th Qtr	2-13	15%	0-3	00%	9-14	64%
2nd Half	6-14	43%	2-4	50%	5-10	50%
2nd Half	4-30	13%	1-9	11%	14-20	70%
Game	16-60	26.7%	6-18	33.3%	20-32	62.5%

Deadball Rebounds: 6,0

<u>Game Notes:</u>
Officials: Shem Rivera, Jasmyne Fox, Horatio Major

	Score	1st	2nd	3rd	4th	TOT
	PBA	18	15	14	20	67
Ī	BΔR	16	10	10	13	50

Points (This Period)	PBA	BAR
In the Paint	4	6
Off Turns	2	4
2nd Chance	1	10
Fast Break	2	0
Bench	0	8
Per Poss	1.000 7/15	1.267 9/15

Official Play-By-Play

Palm Beach Atl. vs Barry Second Quarter January 29, 2025 at Health Sports Center Cesar Odio Court - Miami Shores, FL



Period 2 Starters:

Palm Beach Atl.: 2 WHITLEY, DARRIA (G); 5 AYUSO, KASH (G); 13 ELLISON, ANABEL (G); 21 HAGY, KATELYNN (F); 24 PIERRE, KARYZMA (G); Barry: 1 WALLHOFF, EMMA (G); 5 MORALES, KALIYAH (G); 10 LINDSEY, KAYLA (G); 11 JENNINGS, AUDREY (G); 34 PALMORE, AIJAH (F);

Time	VISITORS: Palm Beach Atl.	Score	Margin	HOME: Barry
10:00	SUB OUT: ELLISON, ANABEL			
10:00	SUB IN: AYUSO, KASH			
09:48				MISSED LAYUP by KAILAHI-FULU, ZAALIYAH
09:44				REBOUND (OFF) by KAILAHI-FULU, ZAALIYAH
09:43		18-18	Т	GOOD! LAYUP by KAILAHI-FULU, ZAALIYAH
09:33				FOUL (PERSONAL) by KAILAHI-FULU, ZAALIYAH
09:33				SUB OUT: KAILAHI-FULU, ZAALIYAH
09:33				SUB IN: PALMORE, AIJAH
09:33	MISSED FT by AYUSO, KASH			
09:33	REBOUND (OFF) by TEAM			
09:33	GOOD! FT by AYUSO, KASH	18-19	V 1	
09:12				MISSED LAYUP by LINDSEY, KAYLA
09:11				REBOUND (OFF) by TEAM
09:11				SUB OUT: ADAMS, ZOE
09:11				SUB IN: JENNINGS, AUDREY
09:08		21-19	H 2	GOOD! 3PTR by MORALES, KALIYAH
09:08				ASSIST by LINDSEY, KAYLA
08:49				FOUL (PERSONAL) by BUCKNOR, COLLEEN
08:41	MISSED JUMPER by WORTINGER, ZOE			
08:41				REBOUND (DEF) by MORALES, KALIYAH
08:41				BLOCK by MORALES, KALIYAH
08:20				MISSED JUMPER by BUCKNOR, COLLEEN
08:17				REBOUND (OFF) by LINDSEY, KAYLA
08:03				MISSED JUMPER by MORALES, KALIYAH
08:00	REBOUND (DEF) by TEAM			
08:00	SUB OUT: WORTINGER, ZOE			
08:00	SUB OUT: AYUSO, KASH			
08:00	SUB IN: WHITLEY, DARRIA			
08:00	SUB IN: ELLISON, ANABEL			
07:31	GOOD! LAYUP by ELLISON, ANABEL	21-21	Т	
07:17				TURNOVER (BADPASS) by JENNINGS, AUDREY
07:17	STEAL by ELLISON, ANABEL			
07:13				FOUL (PERSONAL) by LINDSEY, KAYLA
07:13	GOOD! FT by ELLISON, ANABEL [FB]	21-22	V 1	
07:13	GOOD! FT by ELLISON, ANABEL [FB]	21-23	V 2	
07:02	FOUL (PERSONAL) by WHITLEY, DARRIA			
07:02	SUB OUT: WHITLEY, DARRIA			
07:02	SUB IN: WORTINGER, ZOE			
06:53		23-23	Т	GOOD! JUMPER by BUCKNOR, COLLEEN
06:21	GOOD! LAYUP by HAGY, KATELYNN	23-25	V 2	
06:21	ASSIST by PIERRE, KARYZMA			
06:12	FOUL (PERSONAL) by WORTINGER, ZOE			
06:12				SUB OUT: PALMORE, AIJAH
06:12				SUB IN: CHILES, HAILEY
06:12		24-25	V 1	GOOD! FT by LINDSEY, KAYLA
06:12				MISSED FT by LINDSEY, KAYLA
06:09	REBOUND (DEF) by PIERRE, KARYZMA			
05:42	TURNOVER (SHOTCLOCK) by TEAM			
05:42				SUB OUT: LINDSEY, KAYLA
05:42				SUB IN: GREEN, KYRSTIN
05:21				TURNOVER (BADPASS) by CHILES, HAILEY
05:21	STEAL by ELLISON, ANABEL			, , , ,
05:20				FOUL (PERSONAL) by GREEN, KYRSTIN
05:05	MISSED 3PTR by WORTINGER, ZOE			
05:00				REBOUND (DEF) by JENNINGS, AUDREY
04:54				MISSED 3PTR by GREEN, KYRSTIN
04:51				REBOUND (OFF) by CHILES, HAILEY
04:51	FOUL (PERSONAL) by PIERRE, KARYZMA			2 (2) 2, 2
04:51	(,,,,,,,,,			
04:51				SUB OUT: JENNINGS, AUDREY
				,,,,,,,,,,,,,,,,,,,,,,,,,,,,,,,,,,

Time	VISITORS: Palm Beach Atl.	Score	Margin	HOME: Barry
04:51 04:51				SUB IN: WALLHOFF, EMMA SUB IN: LINDSEY, KAYLA
04:51	SUB OUT: ANDREWS, CARLEIGH			SUB IN: LINUSET, KATLA
04:51	SUB IN: WHITLEY, DARRIA			
04:51		25-25	Т	GOOD! FT by CHILES, HAILEY
04:51		26-25	H 1	GOOD! FT by CHILES, HAILEY
04:51				SUB OUT: CHILES, HAILEY
04:51 04:33				SUB IN: PALMORE, AIJAH FOUL (PERSONAL) by MORALES, KALIYAH
04:33	GOOD! FT by PIERRE, KARYZMA	26-26	T	FOOL (PERSONAL) BY MORALES, KALITAN
04:33	GOOD! FT by PIERRE, KARYZMA	26-27	V 1	
04:21				MISSED LAYUP by GREEN, KYRSTIN
04:17				REBOUND (OFF) by LINDSEY, KAYLA
04:15		29-27	H 2	GOOD! 3PTR by LINDSEY, KAYLA
04:15				ASSIST by MORALES, KALIYAH
03:38	TURNOVER (BADPASS) by PIERRE, KARYZMA			
03:23	FOUL (PERSONAL) by ELLISON, ANABEL			MISSED FT by LINDSEY, KAYLA
03:23				REBOUND (OFF) by TEAM
03:23				MISSED FT by LINDSEY, KAYLA
03:20				REBOUND (OFF) by GREEN, KYRSTIN
03:19				TURNOVER (BADPASS) by GREEN, KYRSTIN
03:19	STEAL by PIERRE, KARYZMA			
02:50	MISSED 3PTR by HAGY, KATELYNN			
02:47				REBOUND (DEF) by LINDSEY, KAYLA
02:41				MISSED 3PTR by WALLHOFF, EMMA REBOUND (OFF) by GREEN, KYRSTIN
02:35				TURNOVER (BADPASS) by GREEN, KYRSTIN
02:35	STEAL by PIERRE, KARYZMA			TORNOVER (BADEAGO) by GREEN, RTROTIN
02:35				SUB OUT: WALLHOFF, EMMA
02:35				SUB OUT: GREEN, KYRSTIN
02:35				SUB IN: JENNINGS, AUDREY
02:35				SUB IN: BUCKNOR, COLLEEN
02:35	SUB OUT: WHITLEY, DARRIA			
02:35 02:35	SUB IN: ANDREWS, CARLEIGH			CUR OUT DALMORE ALIALI
02:35				SUB OUT: PALMORE, AIJAH SUB IN: CHILES, HAILEY
02:33	MISSED LAYUP by PIERRE, KARYZMA			300 IN. CHIELS, HAILE I
02:17				REBOUND (DEF) by BUCKNOR, COLLEEN
02:04		31-27	H 4	GOOD! LAYUP by CHILES, HAILEY [PNT]
01:45	GOOD! JUMPER by PIERRE, KARYZMA	31-29	H 2	
01:45	ASSIST by ELLISON, ANABEL			
01:33	FOUL (PERSONAL) by ELLISON, ANABEL			AUGOED ET LANGOEVANA
01:33 01:33				MISSED FT by LINDSEY, KAYLA
01:33				REBOUND (OFF) by TEAM MISSED FT by LINDSEY, KAYLA
01:33	REBOUND (DEF) by PIERRE, KARYZMA			MIGGED 1 1 by EINDGE 1, TO THE Y
01:18	MISSED JUMPER by PIERRE, KARYZMA			
01:16	REBOUND (OFF) by PIERRE, KARYZMA			
01:16				FOUL (PERSONAL) by MORALES, KALIYAH
01:16				SUB OUT: MORALES, KALIYAH
01:16				SUB OUT: LINDSEY, KAYLA
01:16 01:16				SUB IN: WALLHOFF, EMMA SUB IN: GREEN, KYRSTIN
01:16	MISSED FT by PIERRE, KARYZMA			SOD IIV. GREEN, KTRSTIN
01:16	REBOUND (OFF) by TEAM			
01:16	GOOD! FT by PIERRE, KARYZMA	31-30	H1	
01:05				MISSED JUMPER by GREEN, KYRSTIN
01:01	REBOUND (DEF) by HAGY, KATELYNN			
00:53	FOUL (OFF) by ELLISON, ANABEL			
00:53	TURNOVER (OFFENSIVE) by ELLISON, ANABEL			
00:53 00:53	SUB OUT: ELLISON, ANABEL SUB IN: ALLEN, NATALIE			
00:43	FOUL (PERSONAL) by PIERRE, KARYZMA			
00:43				SUB OUT: WALLHOFF, EMMA
00:43				SUB OUT: CHILES, HAILEY
00:43				SUB IN: LINDSEY, KAYLA
00:43				SUB IN: PALMORE, AIJAH
00:43		32-30	H 2	GOOD! FT by JENNINGS, AUDREY
00:43		33-30	H 3	GOOD! FT by JENNINGS, AUDREY
00:22	TURNOVER (LOSTBALL) by ANDREWS, CARLEIGH			

Time	VISITORS: Palm Beach Atl.	Score	Margin	HOME: Barry
00:18		35-30	H 5	GOOD! LAYUP by JENNINGS, AUDREY
00:18				ASSIST by GREEN, KYRSTIN
00:00	GOOD! 3PTR by HAGY, KATELYNN	35-33	H 2	
00:00	ASSIST by ANDREWS, CARLEIGH			

Palm Beach Atl. 33, Barry 35

Points (This Period)	PBA	BAR
In the Paint	4	6
Off Turns	2	4
2nd Chance	1	10
Fast Break	2	0
Bench	0	8
Per Poss	1.000 7/15	1.267 9/15

Official Box Score Palm Beach Atl. vs Barry

Second Half Statistics Only

January 29, 2025 at Health Sports Center Cesar Odió Court - Miami Shores, FL



#.0. Palm Beach Atl. 34

No.	Player	S	Pts	FG	3FG	FT	OR	DR	TR	PF	Α	TO	Blk	Stl	Min	+/-
01	ANDREWS, CARLEIGH	G	0	0-1	0-1	0-0	0	1	1	0	0	0	0	0	7	6
02	WHITLEY, DARRIA	G	3	1-4	0-1	1-2	0	1	1	2	0	2	0	0	13	7
03	WORTINGER, ZOE	G	2	0-1	0-1	2-2	1	0	1	0	0	0	0	0	8	3
05	AYUSO, KASH	G	11	4-8	1-1	2-3	0	1	1	5	0	3	0	2	19	9
13	ELLISON, ANABEL	G	9	1-7	0-3	7-10	1	1	2	0	0	2	0	1	15	10
15	ALLEN, NATALIE	G	0	0-0	0-0	0-0	0	0	0	0	0	0	0	0	0	0
21	HAGY, KATELYNN	F	3	1-1	1-1	0-0	0	2	2	3	0	0	1	3	17	9
24	PIERRE, KARYZMA	G	6	1-5	0-0	4-5	0	5	5	2	2	1	1	1	19	11
	TEAM		0	0-0	0-0	0-0	2	2	4	0	0	0	0	0	0	
	TOTALS		34	8-27	2-8	16-22	4	13	17	12	2	8	2	7	100	

Shooting By Period **Period** FG FG% 3FG 3FG% FT FT% 3rd Qtr 5-18 28% 2-7 29% 2-2 100% 4th Qtr 3-9 33% 00% 14-20 0-1 70% 2nd Half 30% 2-8 16-22 73% 8-27 25% Game 19-54 35.2% 5-16 31.3% 24-32 75.0%

Deadball Rebounds: 7,1 Last FG Half: PBA 4th-06:42

#.0. Barry 23

No.	Player	S	Pts	FG	3FG	FT	OR	DR	TR	PF	Α	TO	Blk	Stl	Min	+/-
01	WALLHOFF, EMMA	G	3	1-5	1-5	0-0	0	1	1	1	0	1	0	2	16	-8
05	MORALES, KALIYAH	G	2	0-4	0-2	2-2	1	2	3	3	3	3	0	3	13	6
10	LINDSEY, KAYLA	G	0	0-4	0-0	0-0	4	1	5	3	0	3	0	1	13	-4
11	JENNINGS, AUDREY	G	6	0-3	0-1	6-8	1	5	6	2	0	2	0	0	18	-10
15	KAILAHI-FULU, ZAALIYAH	F	0	0-0	0-0	0-0	0	0	0	0	0	0	0	0	0	0
21	BUCKNOR, COLLEEN	F	0	0-1	0-0	0-2	0	1	1	3	0	2	0	0	8	-12
24	ADAMS, ZOE	G	0	0-1	0-0	0-0	2	0	2	0	0	2	0	0	4	0
32	GREEN, KYRSTIN	G	2	0-4	0-1	2-2	0	1	1	3	0	1	0	0	8	-16
33	CHILES, HAILEY	С	6	2-5	0-0	2-4	2	1	3	0	0	0	0	0	7	-1
34	PALMORE, AIJAH	F	4	1-3	0-0	2-2	3	3	6	2	0	0	0	0	13	-10
	TEAM		0	0-0	0-0	0-0	2	1	3	0	0	1	0	0	0	
	TOTALS		23	4-30	1-9	14-20	15	16	31	17	3	15	0	6	100	

Shooting By Period Period	FG	FG%	3FG	3FG%	FT	FT%
3rd Qtr	2-17	12%	1-6	17%	5-6	83%
4th Qtr	2-13	15%	0-3	00%	9-14	64%
2nd Half	4-30	13%	1-9	11%	14-20	70%
Game	16-60	26.7%	6-18	33.3%	20-32	62.5%

Deadball Rebounds: 6,0 Last FG Half: BAR 4th-04:19

<u>Game Notes:</u>
Officials: **Shem Rivera, Jasmyne Fox, Horatio Major**

Score	1st	2nd	3rd	4th	TOT
PBA	18	15	14	20	67
BAR	16	19	10	13	58

Points from (This Period)	PBA	BAR
In the Paint	12	6
Off Turns	18	6
2nd Chance	4	6
Fast Break	7	10
Bench	2	8



Palm Beach Atl. vs Barry Third Quarter Statistics Only January 29, 2025 at Health Sports Center Cesar Odio Court - Miami Shores, FL

#.0.	Pal	lm	Bea	ach	∟Atl	. 34	
<i>,,</i>	·		-	avii	<i>/</i> \L		•

No.	Player	S	Pts	FG	3FG	FT	OR	DR	TR	PF	Α	TO	Blk	Stl	Min	+/-
02	WHITLEY, DARRIA	G	2	1-3	0-1	0-0	0	1	1	1	0	0	0	0	4	2
05	AYUSO, KASH	G	5	2-4	1-1	0-0	0	0	0	1	0	1	0	0	10	4
13	ELLISON, ANABEL	G	2	1-5	0-2	0-0	0	1	1	0	0	0	0	0	5	3
21	HAGY, KATELYNN	F	3	1-1	1-1	0-0	0	1	1	2	0	0	0	2	10	4
24	PIERRE, KARYZMA	G	0	0-3	0-0	0-0	0	1	1	0	1	1	1	1	9	4
01	ANDREWS, CARLEIGH	G	0	0-1	0-1	0-0	0	1	1	0	0	0	0	0	6	2
03	WORTINGER, ZOE	G	2	0-1	0-1	2-2	1	0	1	0	0	0	0	0	5	1
15	ALLEN, NATALIE	G	0	0-0	0-0	0-0	0	0	0	0	0	0	0	0	0	0
	TEAM						2	1	3	0		0				
	TOTALS		14	5-18	2-7	2-2	3	6	9	4	1	2	1	3	50	

Shooting By Period **Period** FG% FT% FG 3FG 3FG% FΤ 0% 0% 2nd Half 0-0 0% 0-0 0-0 Game 19-54 35.2% 5-16 31.3% 24-32 75.0%

Deadball Rebounds: 7,1

#.0. Barry 23

	i Dairy Lo															
No.	Player	S	Pts	FG	3FG	FT	OR	DR	TR	PF	Α	TO	Blk	Stl	Min	+/-
01	WALLHOFF, EMMA	G	3	1-3	1-3	0-0	0	0	0	0	0	1	0	0	8	-2
05	MORALES, KALIYAH	G	0	0-4	0-2	0-0	0	1	1	0	2	0	0	1	6	1
10	LINDSEY, KAYLA	G	0	0-2	0-0	0-0	2	1	3	1	0	2	0	1	8	-1
11	JENNINGS, AUDREY	G	2	0-1	0-0	2-2	1	4	5	0	0	0	0	0	10	-4
34	PALMORE, AIJAH	F	2	1-3	0-0	0-0	2	2	4	1	0	0	0	0	7	-3
15	KAILAHI-FULU, ZAALIYAH	F	0	0-0	0-0	0-0	0	0	0	0	0	0	0	0	0	0
21	BUCKNOR, COLLEEN	F	0	0-1	0-0	0-0	0	0	0	1	0	1	0	0	4	-5
24	ADAMS, ZOE	G	0	0-0	0-0	0-0	0	0	0	0	0	0	0	0	0	0
32	GREEN, KYRSTIN	G	2	0-2	0-1	2-2	0	1	1	1	0	1	0	0	4	-5
33	CHILES, HAILEY	С	1	0-1	0-0	1-2	1	0	1	0	0	0	0	0	3	-1
	TEAM						2	1	3	0		1				
	TOTALS		10	2-17	1-6	5-6	8	10	18	4	2	6	0	2	50	

Shooting By Period Period	FG	FG%	3FG	3FG%	FT	FT%
2nd Half	0-0	0%	0-0	0%	0-0	0%
Game	16-60	26.7%	6-18	33.3%	20-32	62.5%

Deadball Rebounds: 6,0

<u>Game Notes:</u>
Officials: **Shem Rivera, Jasmyne Fox, Horatio Major**

Score	1st	2nd	3rd	4th	TOT
PBA	18	15	14	20	67
BAR	16	19	10	13	58

Points (This Period)	PBA	BAR
In the Paint	6	2
Off Turns	7	0
2nd Chance	2	3
Fast Break	2	5
Bench	2	3
Per Poss	0.778 6/18	0.588 5/17

Official Play-By-Play Palm Beach Atl. vs Barry Third Quarter

January 29, 2025 at Health Sports Center Cesar Odio Court - Miami Shores, FL



Period 3 Starters:

Palm Beach Atl.: 2 WHITLEY, DARRIA (G); 5 AYUSO, KASH (G); 13 ELLISON, ANABEL (G); 21 HAGY, KATELYNN (F); 24 PIERRE, KARYZMA (G); Barry: 1 WALLHOFF, EMMA (G); 5 MORALES, KALIYAH (G); 10 LINDSEY, KAYLA (G); 11 JENNINGS, AUDREY (G); 34 PALMORE, AIJAH (F);

Time	VISITORS: Palm Beach Atl.	Score	Margin	HOME: Barry
10:00				SUB OUT: BUCKNOR, COLLEEN
10:00				SUB OUT: GREEN, KYRSTIN
10:00				SUB IN: WALLHOFF, EMMA
10:00				SUB IN: MORALES, KALIYAH
10:00	SUB OUT: ANDREWS, CARLEIGH			
10:00	SUB OUT: ALLEN, NATALIE			
10:00	SUB IN: WHITLEY, DARRIA			
10:00	SUB IN: AYUSO, KASH			
09:46		37-33	H 4	GOOD! LAYUP by PALMORE, AIJAH
09:46				ASSIST by MORALES, KALIYAH
09:25	MISSED JUMPER by WHITLEY, DARRIA			
09:23				REBOUND (DEF) by TEAM
08:51				TURNOVER (SHOTCLOCK) by TEAM
08:32	GOOD! JUMPER by WHITLEY, DARRIA [PNT]	37-35	H 2	
08:18				MISSED JUMPER by JENNINGS, AUDREY
08:14	REBOUND (DEF) by PIERRE, KARYZMA			
08:01	MISSED JUMPER by AYUSO, KASH			
07:58				REBOUND (DEF) by JENNINGS, AUDREY
07:50				MISSED LAYUP by LINDSEY, KAYLA
07:47	REBOUND (DEF) by HAGY, KATELYNN			
07:41	MISSED JUMPER by PIERRE, KARYZMA			
07:37				REBOUND (DEF) by PALMORE, AIJAH
07:30				MISSED JUMPER by MORALES, KALIYAH
07:27				REBOUND (OFF) by TEAM
07:27				SUB OUT: WALLHOFF, EMMA
07:27				SUB IN: BUCKNOR, COLLEEN
07:23				MISSED 3PTR by MORALES, KALIYAH
07:21	REBOUND (DEF) by TEAM			
07:03	MISSED JUMPER by PIERRE, KARYZMA			
07:01	REBOUND (OFF) by TEAM			
06:59	TURNOVER (BADPASS) by AYUSO, KASH			
06:59				STEAL by MORALES, KALIYAH
06:55				MISSED LAYUP by LINDSEY, KAYLA
06:55	BLOCK by PIERRE, KARYZMA			
06:55				REBOUND (OFF) by TEAM
06:55				SUB OUT: MORALES, KALIYAH
06:55				SUB OUT: PALMORE, AIJAH
06:55				SUB IN: GREEN, KYRSTIN
06:55				SUB IN: CHILES, HAILEY
06:53				TURNOVER (BADPASS) by GREEN, KYRSTIN
06:53	STEAL by PIERRE, KARYZMA			
06:49	MISSED LAYUP by PIERRE, KARYZMA			
06:45				REBOUND (DEF) by LINDSEY, KAYLA
06:38				MISSED 3PTR by GREEN, KYRSTIN
06:35				REBOUND (OFF) by LINDSEY, KAYLA
06:32				TURNOVER (BADPASS) by LINDSEY, KAYLA
06:32	STEAL by HAGY, KATELYNN			
06:27	MISSED 3PTR by WHITLEY, DARRIA			
06:20	REBOUND (OFF) by WORTINGER, ZOE			
06:08				FOUL (PERSONAL) by BUCKNOR, COLLEEN
06:08	SUB OUT: PIERRE, KARYZMA			
06:08	SUB IN: ANDREWS, CARLEIGH			
06:08	GOOD! FT by WORTINGER, ZOE	37-36	H 1	
06:08	GOOD! FT by WORTINGER, ZOE	37-37	Т	
05:54				MISSED JUMPER by CHILES, HAILEY
05:50	REBOUND (DEF) by WHITLEY, DARRIA			
05:46	MISSED 3PTR by WORTINGER, ZOE			
05:41				REBOUND (DEF) by JENNINGS, AUDREY
05:35				MISSED LAYUP by BUCKNOR, COLLEEN
05:33				REBOUND (OFF) by CHILES, HAILEY
05:33	FOUL (PERSONAL) by WHITLEY, DARRIA			(, - ,) 10 122

Time	VISITORS: Palm Beach Atl.	Score	Margin	HOME: Barry
05:33				SUB OUT: BUCKNOR, COLLEEN
05:33				SUB OUT: GREEN, KYRSTIN
05:33				SUB IN: WALLHOFF, EMMA
05:33	CLID OLIT: WILLITLEY DADDIA			SUB IN: MORALES, KALIYAH
05:33 05:33	SUB OUT: WHITLEY, DARRIA SUB IN: PIERRE, KARYZMA			
05:33	SUB IIV. FIERRE, RARTZIVIA			MISSED FT by CHILES, HAILEY
05:33				REBOUND (OFF) by TEAM
05:33		38-37	H 1	GOOD! FT by CHILES, HAILEY
05:11	MISSED JUMPER by AYUSO, KASH			
05:06				REBOUND (DEF) by MORALES, KALIYAH
04:59				MISSED 3PTR by WALLHOFF, EMMA
04:55				REBOUND (OFF) by JENNINGS, AUDREY
04:54	FOUL (PERSONAL) by HAGY, KATELYNN			
04:54				
04:54				SUB OUT: CHILES, HAILEY
04:54 04:54	SUB OUT: HAGY, KATELYNN			SUB IN: PALMORE, AIJAH
04:54	SUB IN: ELLISON, ANABEL			
04:54	SUB OUT: WORTINGER, ZOE			
04:54	SUB IN: HAGY, KATELYNN			
04:54		39-37	H 2	GOOD! FT by JENNINGS, AUDREY
04:54		40-37	H 3	GOOD! FT by JENNINGS, AUDREY
04:38	MISSED 3PTR by ELLISON, ANABEL			,
04:35				REBOUND (DEF) by JENNINGS, AUDREY
04:30		43-37	H 6	GOOD! 3PTR by WALLHOFF, EMMA [FB]
04:30				ASSIST by MORALES, KALIYAH
04:11				FOUL (PERSONAL) by PALMORE, AIJAH
03:56	GOOD! JUMPER by AYUSO, KASH	43-39	H 4	
03:36				MISSED 3PTR by MORALES, KALIYAH
03:32				REBOUND (OFF) by LINDSEY, KAYLA MISSED LAYUP by MORALES, KALIYAH
03:24				REBOUND (OFF) by PALMORE, AIJAH
03:24	FOUL (PERSONAL) by AYUSO, KASH			REBOOND (OFF) BY PALMONE, ADAIT
03:24	1 COL (I LINCOID L) BY TH COO, IN COIL			SUB OUT: PALMORE, AIJAH
03:24				SUB IN: CHILES, HAILEY
03:10				MISSED 3PTR by WALLHOFF, EMMA
03:09	REBOUND (DEF) by TEAM			<u> </u>
03:09				FOUL (PERSONAL) by LINDSEY, KAYLA
02:56	TURNOVER (BADPASS) by PIERRE, KARYZMA			
02:56				STEAL by LINDSEY, KAYLA
02:51				TURNOVER (LOSTBALL) by LINDSEY, KAYLA
02:51				SUB OUT: MORALES, KALIYAH
02:51 02:51				SUB OUT: LINDSEY, KAYLA SUB OUT: CHILES, HAILEY
02:51				SUB IN: BUCKNOR, COLLEEN
02:51				SUB IN: GREEN, KYRSTIN
02:51				SUB IN: PALMORE, AIJAH
02:36				FOUL (PERSONAL) by GREEN, KYRSTIN
02:26	MISSED LAYUP by ELLISON, ANABEL			
02:26	REBOUND (OFF) by TEAM			
02:14	MISSED 3PTR by ELLISON, ANABEL			
02:09	FOUR (PERCONNAL			REBOUND (DEF) by GREEN, KYRSTIN
02:07	FOUL (PERSONAL) by HAGY, KATELYNN		115	000DLET by 000EDL 10/00ETW 15-1
02:07 02:07		44-39	H 5	GOOD! FT by GREEN, KYRSTIN [FB]
02:07	GOOD! 3PTR by HAGY, KATELYNN	45-39 45-42	H 3	GOOD! FT by GREEN, KYRSTIN [FB]
01:41	ASSIST by PIERRE, KARYZMA	40-42	113	
01:30				TURNOVER (BADPASS) by WALLHOFF, EMMA
01:30	STEAL by HAGY, KATELYNN			
01:24	MISSED LAYUP by ELLISON, ANABEL			
01:20				REBOUND (DEF) by PALMORE, AIJAH
01:17				MISSED JUMPER by GREEN, KYRSTIN
01:12	REBOUND (DEF) by ELLISON, ANABEL			
01:06	MISSED 3PTR by ANDREWS, CARLEIGH			
01:02				REBOUND (DEF) by JENNINGS, AUDREY
00:41				MISSED LAYUP by PALMORE, AIJAH
	I .			REBOUND (OFF) by PALMORE, AIJAH
00:38				
00:37	DEBOUND (DEE) by ANDREWS CASE 5:30			MISSED LAYUP by PALMORE, AIJAH
	REBOUND (DEF) by ANDREWS, CARLEIGH GOOD! LAYUP by ELLISON, ANABEL [FB]	45-44	H 1	MISSED LAYUP by PALMORE, AIJAH

Time	VISITORS: Palm Beach Atl.	Score	Margin	HOME: Barry
00:26				SUB OUT: BUCKNOR, COLLEEN
00:26				SUB OUT: GREEN, KYRSTIN
00:26				SUB IN: MORALES, KALIYAH
00:26				SUB IN: LINDSEY, KAYLA
00:05	GOOD! 3PTR by AYUSO, KASH	45-47	V 2	

Palm Beach Atl. 47, Barry 45

Points (This Period)	PBA	BAR
In the Paint	6	2
Off Turns	7	0
2nd Chance	2	3
Fast Break	2	5
Bench	2	3
Per Poss	0.778 6/18	0.588 5/17



Palm Beach Atl. vs Barry
Fourth Quarter Statistics Only
January 29, 2025 at Health Sports Center Cesar Odio Court - Miami Shores, FL

#.0. Pal	lm Bea	ch At	l. 20
----------	--------	-------	-------

No.	Player	S	Pts	FG	3FG	FT	OR	DR	TR	PF	Α	TO	Blk	Stl	Min	+/-
02	WHITLEY, DARRIA	G	1	0-1	0-0	1-2	0	0	0	1	0	2	0	0	9	5
05	AYUSO, KASH	G	6	2-4	0-0	2-3	0	1	1	4	0	2	0	2	9	5
13	ELLISON, ANABEL	G	7	0-2	0-1	7-10	1	0	1	0	0	2	0	1	10	7
21	HAGY, KATELYNN	F	0	0-0	0-0	0-0	0	1	1	1	0	0	1	1	7	5
24	PIERRE, KARYZMA	G	6	1-2	0-0	4-5	0	4	4	2	1	0	0	0	10	7
01	ANDREWS, CARLEIGH	G	0	0-0	0-0	0-0	0	0	0	0	0	0	0	0	1	4
03	WORTINGER, ZOE	G	0	0-0	0-0	0-0	0	0	0	0	0	0	0	0	3	2
15	ALLEN, NATALIE	G	0	0-0	0-0	0-0	0	0	0	0	0	0	0	0	0	0
	TEAM						0	1	1	0		0				
	TOTALS		20	3-9	0-1	14-20	1	7	8	8	1	6	1	4	50	

Shooting By Period **Period** FG FG% 3FG 3FG% FT% Game 19-54 35.2% 5-16 31.3% 24-32 75.0%

Deadball Rebounds: 7,1

#.0. Barry 13

No.	Player	S	Pts	FG	3FG	FT	OR	DR	TR	PF	Α	TO	Blk	Stl	Min	+/-
01	WALLHOFF, EMMA	G	0	0-2	0-2	0-0	0	1	1	1	0	0	0	2	8	-6
05	MORALES, KALIYAH	G	2	0-0	0-0	2-2	1	1	2	3	1	3	0	2	7	5
10	LINDSEY, KAYLA	G	0	0-2	0-0	0-0	2	0	2	2	0	1	0	0	5	-3
11	JENNINGS, AUDREY	G	4	0-2	0-1	4-6	0	1	1	2	0	2	0	0	8	-6
34	PALMORE, AIJAH	F	2	0-0	0-0	2-2	1	1	2	1	0	0	0	0	6	-7
15	KAILAHI-FULU, ZAALIYAH	F	0	0-0	0-0	0-0	0	0	0	0	0	0	0	0	0	0
21	BUCKNOR, COLLEEN	F	0	0-0	0-0	0-2	0	1	1	2	0	1	0	0	4	-7
24	ADAMS, ZOE	G	0	0-1	0-0	0-0	2	0	2	0	0	2	0	0	4	0
32	GREEN, KYRSTIN	G	0	0-2	0-0	0-0	0	0	0	2	0	0	0	0	4	-11
33	CHILES, HAILEY	С	5	2-4	0-0	1-2	1	1	2	0	0	0	0	0	4	0
	TEAM						0	0	0	0		0				
	TOTALS		13	2-13	0-3	9-14	7	6	13	13	1	9	0	4	50	

Shooting By Pe Period	eriod FG	FG%	3FG	3FG%	FT	FT%
Game	16-60	26.7%	6-18	33.3%	20-32	62 5%

Deadball Rebounds: 6,0

<u>Game Notes:</u>
Officials: **Shem Rivera, Jasmyne Fox, Horatio Major**

Score	1st	2nd	3rd	4th	TOT
PBA	18	15	14	20	67
BAR	16	19	10	13	58

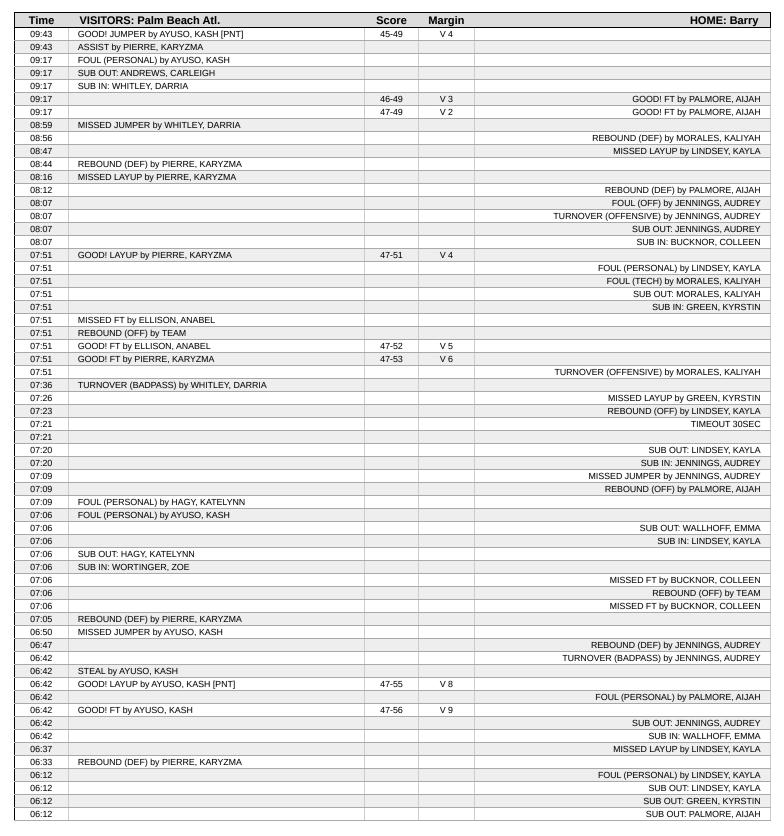
Points (This Period)	PBA	BAR
In the Paint	6	4
Off Turns	11	6
2nd Chance	2	3
Fast Break	5	5
Bench	0	5
Per Poss	0.909	0.619 7/21
	10/22	1121

Official Play-By-Play Palm Beach Atl. vs Barry Fourth Quarter

January 29, 2025 at Health Sports Center Cesar Odio Court - Miami Shores, FL









Time	VISITORS: Palm Beach Atl.	Score	Margin	HOME: Barry
06:12				SUB IN: MORALES, KALIYAH
06:12 06:12				SUB IN: ADAMS, ZOE SUB IN: CHILES, HAILEY
06:12	MISSED FT by WHITLEY, DARRIA			308 IN. CHILES, HAILE I
06:12	REBOUND (OFF) by TEAM			
06:12	GOOD! FT by WHITLEY, DARRIA	47-57	V 10	
06:02		49-57	V 8	GOOD! LAYUP by CHILES, HAILEY [PNT]
06:02	MICOSED CREEK STATES AND STATES			ASSIST by MORALES, KALIYAH
05:39 05:35	MISSED 3PTR by ELLISON, ANABEL			REBOUND (DEF) by WALLHOFF, EMMA
05:35				FOUL (OFF) by BUCKNOR, COLLEEN
05:14				TURNOVER (OFFENSIVE) by BUCKNOR, COLLEEN
05:13				SUB OUT: BUCKNOR, COLLEEN
05:13				SUB IN: JENNINGS, AUDREY
05:00	TURNOVER (LOSTBALL) by WHITLEY, DARRIA			
05:00				STEAL by MORALES, KALIYAH
04:55				MISSED 3PTR by WALLHOFF, EMMA
04:51 04:51				REBOUND (OFF) by ADAMS, ZOE TURNOVER (TRAVEL) by ADAMS, ZOE
04:51				TORNOVER (TRAVEL) BY ADAMS, 20E
04:35	TIMEOUT 30SEC			
04:35				SUB OUT: WALLHOFF, EMMA
04:35				SUB OUT: ADAMS, ZOE
04:35				SUB OUT: CHILES, HAILEY
04:35				SUB IN: LINDSEY, KAYLA
04:35				SUB IN: GREEN, KYRSTIN
04:35 04:32	TUDNOVED (TDAVEL) by ELLICON ANADEL			SUB IN: PALMORE, AIJAH
04:32	TURNOVER (TRAVEL) by ELLISON, ANABEL			SUB OUT: LINDSEY, KAYLA
04:32				SUB OUT: GREEN, KYRSTIN
04:32				SUB OUT: PALMORE, AIJAH
04:32				SUB IN: WALLHOFF, EMMA
04:32				SUB IN: ADAMS, ZOE
04:32				SUB IN: CHILES, HAILEY
04:19		51-57	V 6	GOOD! LAYUP by CHILES, HAILEY
04:03 04:03	TURNOVER (LOSTBALL) by AYUSO, KASH			STEAL by WALLHOFF, EMMA
04:03	SUB OUT: WORTINGER, ZOE			STEAL BY WALLHOFF, EINIMA
04:03	SUB IN: HAGY, KATELYNN			
03:39	·			TURNOVER (LOSTBALL) by MORALES, KALIYAH
03:39	STEAL by AYUSO, KASH			
03:10	MISSED JUMPER by AYUSO, KASH			
03:07				REBOUND (DEF) by CHILES, HAILEY
02:59 02:57				MISSED LAYUP by ADAMS, ZOE
02:57	FOUL (PERSONAL) by WHITLEY, DARRIA			REBOUND (OFF) by CHILES, HAILEY
02:57	r coe (i Eixeoit E) by Willee I, Brack			SUB OUT: WALLHOFF, EMMA
02:57				SUB OUT: MORALES, KALIYAH
02:57				SUB IN: LINDSEY, KAYLA
02:57				SUB IN: GREEN, KYRSTIN
02:57				SUB OUT: ADAMS, ZOE
02:57				SUB IN: MORALES, KALIYAH
02:57 02:57				MISSED FT by CHILES, HAILEY REBOUND (OFF) by TEAM
02:57		52-57	V 5	GOOD! FT by CHILES, HAILEY
02:57				SUB OUT: CHILES, HAILEY
02:57				SUB IN: PALMORE, AIJAH
02:32				FOUL (PERSONAL) by MORALES, KALIYAH
02:32				SUB OUT: MORALES, KALIYAH
02:32				SUB OUT: LINDSEY, KAYLA
02:32				SUB OUT: PALMORE, AIJAH
02:32				SUB IN: WALLHOFF, EMMA SUB IN: ADAMS, ZOE
02:32				SUB IN: CHILES, HAILEY
02:32	MISSED FT by AYUSO, KASH			220 0220, 1221
02:32	REBOUND (OFF) by TEAM			
02:32	GOOD! FT by AYUSO, KASH	52-58	V 6	
02:24				MISSED LAYUP by CHILES, HAILEY
02:22				REBOUND (OFF) by ADAMS, ZOE
02:22 02:22	STEAL by HACV KATELVAIN			TURNOVER (LOSTBALL) by ADAMS, ZOE
02.22	STEAL by HAGY, KATELYNN			SUB OUT: WALLHOFF, EMMA

Time	VISITORS: Palm Beach Atl.	Score	Margin	HOME: Barry
02:22				SUB OUT: CHILES, HAILEY
02:22 02:22				SUB IN: LINDSEY, KAYLA SUB IN: PALMORE, AIJAH
01:51	MISSED JUMPER by ELLISON, ANABEL			SUB IIV. PALINUILE, AIDAIT
01:47	REBOUND (OFF) by ELLISON, ANABEL			
01:39				FOUL (PERSONAL) by GREEN, KYRSTIN
01:39				SUB OUT: LINDSEY, KAYLA
01:39				SUB OUT: GREEN, KYRSTIN
01:39				SUB IN: WALLHOFF, EMMA
01:39 01:39	COOD ET by ELLICON ANADEL	52-59	V 7	SUB IN: MORALES, KALIYAH
01:39	GOOD! FT by ELLISON, ANABEL GOOD! FT by ELLISON, ANABEL	52-60	V 7	
01:26	GOOD: 1 1 By ELLISON, ANABEL	32 00	V 0	TIMEOUT TEAM
01:20	FOUL (PERSONAL) by PIERRE, KARYZMA			
01:20				SUB OUT: ADAMS, ZOE
01:20				SUB IN: BUCKNOR, COLLEEN
01:20		53-60	V 7	GOOD! FT by JENNINGS, AUDREY
01:20				MISSED FT by JENNINGS, AUDREY
01:20	REBOUND (DEF) by AYUSO, KASH			
01:09 01:09	TURNOVER (LOSTBALL) by AYUSO, KASH			CTEAL by MODALES IVALIVAL
01:09	FOUL (PERSONAL) by AYUSO, KASH			STEAL by MORALES, KALIYAH
01:06	TOOL (FERSONAL) BY ATOSO, RASIT	54-60	V 6	GOOD! FT by JENNINGS, AUDREY [FB]
01:06		55-60	V 5	GOOD! FT by JENNINGS, AUDREY [FB]
00:55				FOUL (PERSONAL) by BUCKNOR, COLLEEN
00:55	SUB OUT: HAGY, KATELYNN			
00:55	SUB IN: WORTINGER, ZOE			
00:55	GOOD! FT by PIERRE, KARYZMA	55-61	V 6	
00:55	GOOD! FT by PIERRE, KARYZMA	55-62	V 7	
00:43				TURNOVER (BADPASS) by MORALES, KALIYAH
00:43	STEAL by ELLISON, ANABEL			
00:39	TURNOVER (LOSTBALL) by ELLISON, ANABEL			STEAL by WALLHOFF, EMMA
00:33				MISSED 3PTR by JENNINGS, AUDREY
00:33				REBOUND (OFF) by MORALES, KALIYAH
00:33	FOUL (PERSONAL) by AYUSO, KASH			
00:33	SUB OUT: AYUSO, KASH			
00:33	SUB IN: ANDREWS, CARLEIGH			
00:33				SUB OUT: JENNINGS, AUDREY
00:33				SUB IN: LINDSEY, KAYLA
00:33		56-62	V 6	GOOD! FT by MORALES, KALIYAH [FB]
00:33	TIMEOUT 20050	57-62	V 5	GOOD! FT by MORALES, KALIYAH [FB]
00:33	TIMEOUT 30SEC			FOUL (PERSONAL) by MORALES, KALIYAH
00:31				SUB OUT: MORALES, KALIYAH
00:31				SUB OUT: LINDSEY, KAYLA
00:31				SUB IN: JENNINGS, AUDREY
00:31				SUB IN: GREEN, KYRSTIN
00:31	GOOD! FT by ELLISON, ANABEL [FB]	57-63	V 6	
00:31	GOOD! FT by ELLISON, ANABEL [FB]	57-64	V 7	
00:31				TIMEOUT 30SEC
00:31				SUB OUT: PALMORE, AIJAH
00:31	SUB OUT: WORTINGER, ZOE			SUB IN: CHILES, HAILEY
00:31	SUB IN: HAGY, KATELYNN			
00:31	FOUL (PERSONAL) by PIERRE, KARYZMA			
00:31	1 OOE (1 ENGOLWIE) BY FIELUNE, TO WATERING			SUB OUT: WALLHOFF, EMMA
00:31				SUB OUT: CHILES, HAILEY
00:31				SUB IN: LINDSEY, KAYLA
00:31				SUB IN: PALMORE, AIJAH
00:31		58-64	V 6	GOOD! FT by JENNINGS, AUDREY [FB]
00:31				MISSED FT by JENNINGS, AUDREY
00:30				REBOUND (OFF) by LINDSEY, KAYLA
00:29	TIMEOUT 200F0			TURNOVER (TRAVEL) by LINDSEY, KAYLA
00:29	TIMEOUT 30SEC			EQUIL (DEDCOMAL) by OBEEN 1/2/DOTAL
00:24				FOUL (PERSONAL) by GREEN, KYRSTIN SUB OUT: LINDSEY, KAYLA
00:24				SUB OUT: LINDSEY, KAYLA SUB OUT: PALMORE, AIJAH
00:24				SUB IN: WALLHOFF, EMMA
00:24				SUB IN: CHILES, HAILEY
00:24	GOOD! FT by ELLISON, ANABEL [FB]	58-65	V 7	
	GOOD! FT by ELLISON, ANABEL [FB]	58-66	V 8	

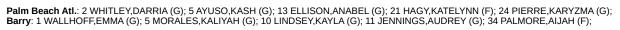
Time	VISITORS: Palm Beach Atl.	Score	Margin	HOME: Barry
00:17				MISSED LAYUP by GREEN, KYRSTIN
00:14	REBOUND (DEF) by PIERRE, KARYZMA			
00:14				FOUL (PERSONAL) by JENNINGS, AUDREY
00:14	MISSED FT by PIERRE, KARYZMA			
00:14	REBOUND (OFF) by TEAM			
00:14	GOOD! FT by PIERRE, KARYZMA [FB]	58-67	V 9	
00:14				TIMEOUT 30SEC
00:11				MISSED JUMPER by CHILES, HAILEY
00:11	REBOUND (DEF) by HAGY, KATELYNN			
00:11	BLOCK by HAGY, KATELYNN			
00:05				FOUL (PERSONAL) by WALLHOFF, EMMA
00:05	MISSED FT by ELLISON, ANABEL			
00:05	REBOUND (OFF) by TEAM			
00:05	MISSED FT by ELLISON, ANABEL			
00:03				REBOUND (DEF) by BUCKNOR, COLLEEN
00:02				MISSED 3PTR by WALLHOFF, EMMA
00:00	REBOUND (DEF) by TEAM			

Palm Beach Atl. 67, Barry 58

Points (This Period)	PBA	BAR
In the Paint	6	4
Off Turns	11	6
2nd Chance	2	3
Fast Break	5	5
Bench	0	5
Per Poss	0.909 10/22	0.619 7/21

January 29, 2025 at Health Sports Center Cesar Odio Court - Miami Shores, FL





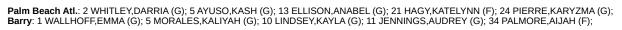


Time	VISITORS: Palm Beach Atl.	Score	Margin	HOME: Barry
08:40		3-0	H 3	GOOD! 3PTR by WALLHOFF, EMMA
07:35		6-0	H 6	GOOD! 3PTR by MORALES, KALIYAH
07:10	GOOD! JUMPER by PIERRE, KARYZMA	6-2	H 4	
06:32		8-2	H 6	GOOD! LAYUP by LINDSEY, KAYLA
05:45	GOOD! LAYUP by AYUSO, KASH	8-4	H 4	
05:25	GOOD! FT by ELLISON, ANABEL	8-5	H 3	
05:25	GOOD! FT by ELLISON, ANABEL	8-6	H 2	
05:07	GOOD! 3PTR by ELLISON, ANABEL	8-9	V 1	
04:40		10-9	H 1	GOOD! JUMPER by CHILES, HAILEY [PNT]
03:11		12-9	H 3	GOOD! LAYUP by CHILES, HAILEY
02:54	GOOD! 3PTR by ELLISON, ANABEL	12-12	Т	
02:37		15-12	H 3	GOOD! 3PTR by GREEN, KYRSTIN
02:08	GOOD! JUMPER by PIERRE, KARYZMA [PNT]	15-14	H 1	
01:32	GOOD! LAYUP by WORTINGER, ZOE [FB/PNT]	15-16	V 1	
00:58		16-16	Т	GOOD! FT by PALMORE, AIJAH
00:40	GOOD! LAYUP by PIERRE, KARYZMA	16-18	V 2	

Palm Beach Atl. 18, Barry 16

January 29, 2025 at Health Sports Center Cesar Odio Court - Miami Shores, FL







Time	VISITORS: Palm Beach Atl.	Score	Margin	HOME: Barry
09:43		18-18	Т	GOOD! LAYUP by KAILAHI-FULU, ZAALIYAH
09:33	GOOD! FT by AYUSO, KASH	18-19	V 1	
09:08		21-19	H 2	GOOD! 3PTR by MORALES, KALIYAH
07:31	GOOD! LAYUP by ELLISON, ANABEL	21-21	Т	
07:13	GOOD! FT by ELLISON, ANABEL [FB]	21-22	V 1	
07:13	GOOD! FT by ELLISON, ANABEL [FB]	21-23	V 2	
06:53		23-23	Т	GOOD! JUMPER by BUCKNOR, COLLEEN
06:21	GOOD! LAYUP by HAGY, KATELYNN	23-25	V 2	
06:12		24-25	V 1	GOOD! FT by LINDSEY, KAYLA
04:51		25-25	Т	GOOD! FT by CHILES, HAILEY
04:51		26-25	H 1	GOOD! FT by CHILES, HAILEY
04:33	GOOD! FT by PIERRE, KARYZMA	26-26	Т	
04:33	GOOD! FT by PIERRE, KARYZMA	26-27	V 1	
04:15		29-27	H 2	GOOD! 3PTR by LINDSEY, KAYLA
02:04		31-27	H 4	GOOD! LAYUP by CHILES, HAILEY [PNT]
01:45	GOOD! JUMPER by PIERRE, KARYZMA	31-29	H 2	
01:16	GOOD! FT by PIERRE, KARYZMA	31-30	H 1	
00:43		32-30	H 2	GOOD! FT by JENNINGS, AUDREY
00:43		33-30	H 3	GOOD! FT by JENNINGS, AUDREY
00:18		35-30	H 5	GOOD! LAYUP by JENNINGS, AUDREY
00:00	GOOD! 3PTR by HAGY, KATELYNN	35-33	H 2	

Palm Beach Atl. 33, Barry 35

January 29, 2025 at Health Sports Center Cesar Odio Court - Miami Shores, FL





Palm Beach Atl.: 2 WHITLEY, DARRIA (G); 5 AYUSO, KASH (G); 13 ELLISON, ANABEL (G); 21 HAGY, KATELYNN (F); 24 PIERRE, KARYZMA (G); Barry: 1 WALLHOFF, EMMA (G); 5 MORALES, KALIYAH (G); 10 LINDSEY, KAYLA (G); 11 JENNINGS, AUDREY (G); 34 PALMORE, AIJAH (F);

Time	VISITORS: Palm Beach Atl.	Score	Margin	HOME: Barry
09:46		37-33	H 4	GOOD! LAYUP by PALMORE, AIJAH
08:32	GOOD! JUMPER by WHITLEY, DARRIA [PNT]	37-35	H 2	
06:08	GOOD! FT by WORTINGER, ZOE	37-36	H 1	
06:08	GOOD! FT by WORTINGER, ZOE	37-37	Т	
05:33		38-37	H 1	GOOD! FT by CHILES, HAILEY
04:54		39-37	H 2	GOOD! FT by JENNINGS, AUDREY
04:54		40-37	H 3	GOOD! FT by JENNINGS, AUDREY
04:30		43-37	H 6	GOOD! 3PTR by WALLHOFF, EMMA [FB]
03:56	GOOD! JUMPER by AYUSO, KASH	43-39	H 4	
02:07		44-39	H 5	GOOD! FT by GREEN, KYRSTIN [FB]
02:07		45-39	H 6	GOOD! FT by GREEN, KYRSTIN [FB]
01:41	GOOD! 3PTR by HAGY, KATELYNN	45-42	H 3	
00:30	GOOD! LAYUP by ELLISON, ANABEL [FB]	45-44	H 1	
00:05	GOOD! 3PTR by AYUSO, KASH	45-47	V 2	

Palm Beach Atl. 47, Barry 45

January 29, 2025 at Health Sports Center Cesar Odio Court - Miami Shores, FL



Barrisy

Palm Beach Atl.: 2 WHITLEY, DARRIA (G); 5 AYUSO, KASH (G); 13 ELLISON, ANABEL (G); 21 HAGY, KATELYNN (F); 24 PIERRE, KARYZMA (G); Barry: 1 WALLHOFF, EMMA (G); 5 MORALES, KALIYAH (G); 10 LINDSEY, KAYLA (G); 11 JENNINGS, AUDREY (G); 34 PALMORE, AIJAH (F);

Time	VISITORS: Palm Beach Atl.	Score	Margin	HOME: Barry
09:43	GOOD! JUMPER by AYUSO, KASH [PNT]	45-49	V 4	
09:17		46-49	V 3	GOOD! FT by PALMORE, AIJAH
09:17		47-49	V 2	GOOD! FT by PALMORE, AIJAH
07:51	GOOD! LAYUP by PIERRE, KARYZMA	47-51	V 4	
07:51	GOOD! FT by ELLISON, ANABEL	47-52	V 5	
07:51	GOOD! FT by PIERRE, KARYZMA	47-53	V 6	
06:42	GOOD! LAYUP by AYUSO, KASH [PNT]	47-55	V 8	
06:42	GOOD! FT by AYUSO, KASH	47-56	V 9	
06:12	GOOD! FT by WHITLEY, DARRIA	47-57	V 10	
06:02		49-57	V 8	GOOD! LAYUP by CHILES, HAILEY [PNT]
04:19		51-57	V 6	GOOD! LAYUP by CHILES, HAILEY
02:57		52-57	V 5	GOOD! FT by CHILES, HAILEY
02:32	GOOD! FT by AYUSO, KASH	52-58	V 6	
01:39	GOOD! FT by ELLISON, ANABEL	52-59	V 7	
01:39	GOOD! FT by ELLISON, ANABEL	52-60	V 8	
01:20		53-60	V 7	GOOD! FT by JENNINGS, AUDREY
01:06		54-60	V 6	GOOD! FT by JENNINGS, AUDREY [FB]
01:06		55-60	V 5	GOOD! FT by JENNINGS, AUDREY [FB]
00:55	GOOD! FT by PIERRE, KARYZMA	55-61	V 6	
00:55	GOOD! FT by PIERRE, KARYZMA	55-62	V 7	
00:33		56-62	V 6	GOOD! FT by MORALES, KALIYAH [FB]
00:33		57-62	V 5	GOOD! FT by MORALES, KALIYAH [FB]
00:31	GOOD! FT by ELLISON, ANABEL [FB]	57-63	V 6	
00:31	GOOD! FT by ELLISON, ANABEL [FB]	57-64	V 7	
00:31		58-64	V 6	GOOD! FT by JENNINGS, AUDREY [FB]
00:24	GOOD! FT by ELLISON, ANABEL [FB]	58-65	V 7	
00:24	GOOD! FT by ELLISON, ANABEL [FB]	58-66	V 8	
00:14	GOOD! FT by PIERRE, KARYZMA [FB]	58-67	V 9	

Palm Beach Atl. 67, Barry 58

Official Substitutions Log Palm Beach Atl. vs Barry Period 1 January 29, 2025 at Health Sports Center Cesar Odio Court - Miami Shores, FL



VISITORS: Palm Beach Atl.	Time	Score	HOME: Barry
2 WHITLEY,DARRIA			1 WALLHOFF,EMMA
5 AYUSO,KASH			5 MORALES,KALIYAH
13 ELLISON,ANABEL			10 LINDSEY,KAYLA
21 HAGY,KATELYNN			11 JENNINGS,AUDREY
24 PIERRE,KARYZMA			34 PALMORE,AIJAH
SUB OUT: 24 PIERRE,KARYZMA	06:11	2-8	
SUB IN: 3 WORTINGER,ZOE	06:11		
	05:38	4-8	SUB OUT: MORALES,KALIYAH
	05:38		SUB OUT: PALMORE,AIJAH
	05:38		SUB IN: GREEN,KYRSTIN
	05:38		SUB IN: CHILES, HAILEY
	05:25	4-8	SUB OUT: LINDSEY,KAYLA
	05:25		SUB IN: BUCKNOR,COLLEEN
	04:28	9-10	SUB OUT: WALLHOFF,EMMA
	04:28		SUB IN: MORALES,KALIYAH
SUB OUT: 21 HAGY,KATELYNN	04:28		
SUB IN: 24 PIERRE,KARYZMA	04:28		
	02:22	12-15	SUB OUT: MORALES,KALIYAH
	02:22		SUB OUT: BUCKNOR,COLLEEN
	02:22		SUB OUT: CHILES, HAILEY
	02:22		SUB IN: WALLHOFF,EMMA
	02:22		SUB IN: LINDSEY,KAYLA
	02:22		SUB IN: PALMORE,AIJAH
SUB OUT: 5 AYUSO,KASH	02:22		
SUB IN: 1 ANDREWS, CARLEIGH	02:22		
	02:02	14-15	SUB OUT: WALLHOFF,EMMA
	02:02		SUB IN: MORALES,KALIYAH
	00:58	16-15	SUB OUT: GREEN,KYRSTIN
	00:58		SUB IN: ADAMS,ZOE
SUB OUT: 2 WHITLEY,DARRIA	00:58		
SUB IN: 21 HAGY,KATELYNN	00:58		
	00:27	18-16	SUB OUT: JENNINGS,AUDREY
	00:27		SUB OUT: PALMORE,AIJAH
	00:27		SUB IN: KAILAHI-FULU,ZAALIYAH
	00:27		SUB IN: BUCKNOR,COLLEEN

Palm Beach Atl. 18, Barry 16

Official Substitutions Log Palm Beach Atl. vs Barry Period 2 January 29, 2025 at Health Sports Center Cesar Odio Court - Miami Shores, FL



VISITORS: Palm Beach Atl.	Time	Score	HOME: Barry
2 WHITLEY,DARRIA			1 WALLHOFF,EMMA
5 AYUSO,KASH			5 MORALES,KALIYAH
13 ELLISON,ANABEL			10 LINDSEY,KAYLA
21 HAGY,KATELYNN			11 JENNINGS,AUDREY
24 PIERRE,KARYZMA			34 PALMORE,AIJAH
SUB OUT: 13 ELLISON,ANABEL	10:00	-	
SUB IN: 5 AYUSO,KASH	10:00		
	09:33	18-18	SUB OUT: KAILAHI-FULU,ZAALIYAH
	09:33		SUB IN: PALMORE,AIJAH
	09:11	19-18	SUB OUT: ADAMS,ZOE
	09:11		SUB IN: JENNINGS, AUDREY
SUB OUT: 3 WORTINGER,ZOE	08:00	19-21	
SUB OUT: 5 AYUSO,KASH	08:00		
SUB IN: 2 WHITLEY, DARRIA	08:00		
SUB IN: 13 ELLISON, ANABEL	08:00		
SUB OUT: 2 WHITLEY, DARRIA	07:02	23-21	
SUB IN: 3 WORTINGER, ZOE	07:02		
·	06:12	25-23	SUB OUT: PALMORE,AIJAH
	06:12		SUB IN: CHILES, HAILEY
	05:42	25-24	SUB OUT: LINDSEY,KAYLA
	05:42		SUB IN: GREEN,KYRSTIN
	04:51	25-24	SUB OUT: JENNINGS,AUDREY
	04:51		SUB OUT: BUCKNOR, COLLEEN
	04:51		SUB IN: WALLHOFF,EMMA
	04:51		SUB IN: LINDSEY,KAYLA
SUB OUT: 1 ANDREWS, CARLEIGH	04:51		
SUB IN: 2 WHITLEY,DARRIA	04:51		
,	04:51		SUB OUT: CHILES, HAILEY
	04:51		SUB IN: PALMORE,AIJAH
	02:35	27-29	SUB OUT: WALLHOFF,EMMA
	02:35		SUB OUT: GREEN,KYRSTIN
	02:35		SUB IN: JENNINGS,AUDREY
	02:35		SUB IN: BUCKNOR, COLLEEN
SUB OUT: 2 WHITLEY,DARRIA	02:35		
SUB IN: 1 ANDREWS, CARLEIGH	02:35		
	02:35		SUB OUT: PALMORE,AIJAH
	02:35		SUB IN: CHILES,HAILEY
	01:16	29-31	SUB OUT: MORALES,KALIYAH
	01:16	20 02	SUB OUT: LINDSEY,KAYLA
	01:16		SUB IN: WALLHOFF,EMMA
	01:16		SUB IN: GREEN,KYRSTIN
SUB OUT: 13 ELLISON,ANABEL	00:53	30-31	JOD IIV. OILLIA,ICITOTIIV
SUB IN: 15 ALLEN,NATALIE	00:53	30.01	
OOD III. IOAEEEN,IVAIAEE	00:33	30-31	SUB OUT: WALLHOFF,EMMA
	00:43	30 31	SUB OUT: CHILES,HAILEY
	00:43		SUB IN: LINDSEY,KAYLA
			·
	00:43		SUB IN: PALMORE,AIJAH

Palm Beach Atl. 33, Barry 35

Official Substitutions Log Palm Beach Atl. vs Barry Period 3 January 29, 2025 at Health Sports Center Cesar Odio Court - Miami Shores, FL



VISITORS: Palm Beach Atl.	Time	Score	HOME: Barry
2 WHITLEY,DARRIA			1 WALLHOFF,EMMA
5 AYUSO,KASH			5 MORALES,KALIYAH
13 ELLISON,ANABEL			10 LINDSEY,KAYLA
21 HAGY,KATELYNN			11 JENNINGS, AUDREY
24 PIERRE,KARYZMA			34 PALMORE,AIJAH
	10:00	-	SUB OUT: BUCKNOR,COLLEEN
	10:00		SUB OUT: GREEN,KYRSTIN
	10:00		SUB IN: WALLHOFF,EMMA
	10:00		SUB IN: MORALES,KALIYAH
SUB OUT: 1 ANDREWS,CARLEIGH	10:00		555512
SUB OUT: 15 ALLEN, NATALIE	10:00		
SUB IN: 2 WHITLEY, DARRIA	10:00		
SUB IN: 5 AYUSO,KASH	10:00		
30b IIV. 3 AT 030;ICA311	07:27	35-37	SUB OUT: WALLHOFF,EMMA
	07:27	33-31	SUB IN: BUCKNOR, COLLEEN
	06:55	35-37	SUB OUT: MORALES,KALIYAH
		35-37	·
	06:55		SUB OUT: PALMORE,AIJAH
	06:55		SUB IN: GREEN,KYRSTIN
OUR OUT AA RIERRE MARVEMA	06:55	05.07	SUB IN: CHILES,HAILEY
SUB OUT: 24 PIERRE,KARYZMA	06:08	35-37	
SUB IN: 1 ANDREWS, CARLEIGH	06:08		
	05:33	37-37	SUB OUT: BUCKNOR,COLLEEN
	05:33		SUB OUT: GREEN,KYRSTIN
	05:33		SUB IN: WALLHOFF,EMMA
	05:33		SUB IN: MORALES,KALIYAH
SUB OUT: 2 WHITLEY,DARRIA	05:33		
SUB IN: 24 PIERRE,KARYZMA	05:33		
	04:54	37-38	SUB OUT: CHILES, HAILEY
	04:54		SUB IN: PALMORE,AIJAH
SUB OUT: 21 HAGY,KATELYNN	04:54		
SUB IN: 13 ELLISON,ANABEL	04:54		
SUB OUT: 3 WORTINGER,ZOE	04:54		
SUB IN: 21 HAGY,KATELYNN	04:54		
	03:24	39-43	SUB OUT: PALMORE,AIJAH
	03:24		SUB IN: CHILES, HAILEY
	02:51	39-43	SUB OUT: MORALES,KALIYAH
	02:51		SUB OUT: LINDSEY,KAYLA
	02:51		SUB OUT: CHILES, HAILEY
	02:51		SUB IN: BUCKNOR, COLLEEN
	02:51		SUB IN: GREEN,KYRSTIN
	02:51		SUB IN: PALMORE,AIJAH
	00:26	44-45	SUB OUT: BUCKNOR,COLLEEN
	00:26		SUB OUT: GREEN,KYRSTIN
	00:26		SUB IN: MORALES,KALIYAH
	00.20		SOD III. MOTALLO, IALITATI

Palm Beach Atl. 47, Barry 45

Official Substitutions Log Palm Beach Atl. vs Barry Period 4 January 29, 2025 at Health Sports Center Cesar Odio Court - Miami Shores, FL



VISITORS: Palm Beach Atl.	Time	Score	HOME: Barry
2 WHITLEY,DARRIA			1 WALLHOFF,EMMA
5 AYUSO,KASH			5 MORALES,KALIYAH
13 ELLISON,ANABEL			10 LINDSEY,KAYLA
21 HAGY,KATELYNN			11 JENNINGS,AUDREY
24 PIERRE,KARYZMA			34 PALMORE,AIJAH
SUB OUT: 1 ANDREWS, CARLEIGH	09:17	49-45	
SUB IN: 2 WHITLEY,DARRIA	09:17		
	08:07	49-47	SUB OUT: JENNINGS, AUDREY
	08:07		SUB IN: BUCKNOR,COLLEEN
	07:51	51-47	SUB OUT: MORALES,KALIYAH
	07:51		SUB IN: GREEN,KYRSTIN
	07:20	53-47	SUB OUT: LINDSEY,KAYLA
	07:20		SUB IN: JENNINGS, AUDREY
	07:06	53-47	SUB OUT: WALLHOFF,EMMA
	07:06		SUB IN: LINDSEY,KAYLA
SUB OUT: 21 HAGY,KATELYNN	07:06		
SUB IN: 3 WORTINGER,ZOE	07:06		
	06:42	56-47	SUB OUT: JENNINGS,AUDREY
	06:42		SUB IN: WALLHOFF,EMMA
	06:12	56-47	SUB OUT: LINDSEY,KAYLA
	06:12		SUB OUT: GREEN,KYRSTIN
	06:12		SUB OUT: PALMORE,AIJAH
	06:12		SUB IN: MORALES,KALIYAH
	06:12		SUB IN: ADAMS,ZOE
	06:12		SUB IN: CHILES, HAILEY
	05:13	57-49	SUB OUT: BUCKNOR,COLLEEN
	05:13	0, 10	SUB IN: JENNINGS, AUDREY
	04:35	57-49	SUB OUT: WALLHOFF,EMMA
	04:35	0, 10	SUB OUT: ADAMS,ZOE
	04:35		SUB OUT: CHILES,HAILEY
	04:35		SUB IN: LINDSEY,KAYLA
	04:35		SUB IN: GREEN,KYRSTIN
	04:35		SUB IN: PALMORE, AIJAH
	04:32	57-49	SUB OUT: LINDSEY,KAYLA
	04:32	37 43	SUB OUT: GREEN,KYRSTIN
	04:32		SUB OUT: PALMORE, AIJAH
	04:32		SUB IN: WALLHOFF,EMMA
	04:32		SUB IN: ADAMS,ZOE
	04:32		SUB IN: CHILES,HAILEY
SUB OUT: 3 WORTINGER,ZOE		57-51	30B IN. CHILES, HAILE I
· · · · · · · · · · · · · · · · · · ·	04:03	57-51	
SUB IN: 21 HAGY,KATELYNN	04:03	F7 F1	CUR OUT WALL LIGHT FAMA
	02:57	57-51	SUB OUT: WALLHOFF,EMMA
	02:57		SUB OUT: MORALES,KALIYAH
	02:57		SUB IN: LINDSEY,KAYLA
	02:57		SUB IN: GREEN,KYRSTIN
	02:57		SUB OUT: ADAMS,ZOE
	02:57		SUB IN: MORALES,KALIYAH
	02:57		SUB OUT: CHILES,HAILEY
	02:57		SUB IN: PALMORE,AIJAH
	02:32	57-52	SUB OUT: MORALES,KALIYAH
	02:32		SUB OUT: LINDSEY,KAYLA
	02:32		SUB OUT: PALMORE,AIJAH
	02:32		SUB IN: WALLHOFF,EMMA
	02:32		SUB IN: ADAMS,ZOE
	02:32		SUB IN: CHILES,HAILEY
	02:22	58-52	SUB OUT: WALLHOFF,EMMA
	02:22		SUB OUT: CHILES,HAILEY
	02:22		SUB IN: LINDSEY,KAYLA
	02:22		SUB IN: PALMORE,AIJAH
	01:39	58-52	SUB OUT: LINDSEY,KAYLA
	01:39		SUB OUT: GREEN,KYRSTIN
	01:39		SUB IN: WALLHOFF,EMMA
	01:39		SUB IN: MORALES,KALIYAH

VISITORS: Palm Beach Atl.	Time	Score	HOME: Barry
	01:20		SUB IN: BUCKNOR,COLLEEN
SUB OUT: 21 HAGY,KATELYNN	00:55	60-55	
SUB IN: 3 WORTINGER,ZOE	00:55		
SUB OUT: 5 AYUSO,KASH	00:33	62-55	
SUB IN: 1 ANDREWS, CARLEIGH	00:33		
	00:33		SUB OUT: JENNINGS,AUDREY
	00:33		SUB IN: LINDSEY,KAYLA
	00:31	62-57	SUB OUT: MORALES,KALIYAH
	00:31		SUB OUT: LINDSEY,KAYLA
	00:31		SUB IN: JENNINGS, AUDREY
	00:31		SUB IN: GREEN,KYRSTIN
	00:31		SUB OUT: PALMORE,AIJAH
	00:31		SUB IN: CHILES,HAILEY
SUB OUT: 3 WORTINGER,ZOE	00:31		
SUB IN: 21 HAGY,KATELYNN	00:31		
	00:31		SUB OUT: WALLHOFF,EMMA
	00:31		SUB OUT: CHILES,HAILEY
	00:31		SUB IN: LINDSEY,KAYLA
	00:31		SUB IN: PALMORE,AIJAH
	00:24	64-58	SUB OUT: LINDSEY,KAYLA
	00:24		SUB OUT: PALMORE,AIJAH
	00:24		SUB IN: WALLHOFF,EMMA
	00:24		SUB IN: CHILES,HAILEY

Palm Beach Atl. 67, Barry 58