(3) Saint Peter's (1) Marist (2) 69

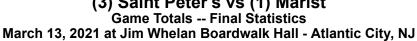
MAAC Basketball Championships

March 13, 2021 • Jim Whelan Boardwalk Hall - Atlantic City, NJ



FINAL STATISTICS

Official Box Score (3) Saint Peter's vs (1) Marist





(3) Saint Peter's 30

| No. | Player | S | Pts | FG | 3FG | FT | OR | DR | TR | PF | Α | TO | Blk | Stl | Min | +/- |
|-----|--------------------|---|-----|-------|------|-----|----|----|----|----|---|----|-----|-----|-----|-----|
| 00 | SALAWU, BINTA | G | 6 | 2-7 | 2-3 | 0-0 | 1 | 1 | 2 | 0 | 2 | 1 | 0 | 2 | 29 | -27 |
| 01 | THORNTON, TAIAH | G | 4 | 1-9 | 0-2 | 2-2 | 3 | 1 | 4 | 5 | 1 | 5 | 0 | 1 | 22 | -25 |
| 12 | JAMES, AJIA | F | 6 | 2-5 | 0-0 | 2-2 | 1 | 3 | 4 | 3 | 1 | 1 | 0 | 0 | 19 | -21 |
| 15 | CASTRO, SKY | F | 3 | 1-2 | 0-0 | 1-2 | 1 | 6 | 7 | 2 | 0 | 2 | 1 | 1 | 29 | -25 |
| 23 | WILLIAMS, KENDREA | G | 0 | 0-5 | 0-2 | 0-0 | 0 | 1 | 1 | 1 | 1 | 1 | 0 | 0 | 25 | -32 |
| 02 | MCQUEEN, TYARA | G | 3 | 1-4 | 1-4 | 0-0 | 0 | 1 | 1 | 2 | 0 | 2 | 0 | 0 | 22 | -12 |
| 03 | O'NEIL, NICKELLE | G | 0 | 0-0 | 0-0 | 0-0 | 1 | 1 | 2 | 1 | 0 | 0 | 0 | 0 | 5 | -5 |
| 11 | KUHL, RACHEL | G | 0 | 0-6 | 0-3 | 0-0 | 2 | 1 | 3 | 0 | 2 | 1 | 0 | 0 | 11 | -10 |
| 14 | ABRAHAM, TAYLOR | F | 4 | 2-7 | 0-1 | 0-0 | 2 | 0 | 2 | 0 | 1 | 1 | 0 | 0 | 19 | -18 |
| 20 | IKENASIO, VICTORIA | F | 4 | 2-5 | 0-1 | 0-2 | 1 | 0 | 1 | 2 | 0 | 1 | 0 | 0 | 6 | -6 |
| 24 | CLARK, JENNA | F | 0 | 0-1 | 0-0 | 0-0 | 0 | 2 | 2 | 0 | 0 | 0 | 0 | 0 | 5 | -6 |
| 33 | MOORE, GIAH | F | 0 | 0-2 | 0-1 | 0-0 | 0 | 0 | 0 | 0 | 0 | 0 | 0 | 0 | 7 | -8 |
| | TEAM | | | | | | 2 | 1 | 3 | 0 | | 1 | | | | |
| | TOTALS | | 30 | 11-53 | 3-17 | 5-8 | 14 | 18 | 32 | 16 | 8 | 16 | 1 | 4 | 200 | |

Shooting By Period

| Chocking by I c | 1100 | | | | | |
|-----------------|-------|-------|------|-------|-----|-------|
| Period | FG | FG% | 3FG | 3FG% | FT | FT% |
| 1st Qtr | 1-10 | 10% | 1-4 | 25% | 2-2 | 100% |
| 2nd Qtr | 6-16 | 38% | 2-5 | 40% | 0-0 | 0% |
| 3rd Qtr | 1-8 | 13% | 0-2 | 00% | 3-4 | 75% |
| 4th Qtr | 3-19 | 16% | 0-6 | 00% | 0-2 | 00% |
| 1st Half | 7-26 | 27% | 3-9 | 33% | 2-2 | 100% |
| 2nd Half | 4-27 | 15% | 0-8 | 00% | 3-6 | 50% |
| Game | 11-53 | 20.8% | 3-17 | 17.6% | 5-8 | 62.5% |

Deadball Rebounds: 1,0 Last FG: 4th-02:44 Biggest Run: 10-0 Largest lead: By 0 at -Technical Fouls: None.

(1) Marist 69

| \ · / | | | | | | | | | | | | | | | | |
|-------|------------------------|---|-----|-------|------|------|----|----|----|----|----|----|-----|-----|-----|-----|
| No. | Player | S | Pts | FG | 3FG | FT | OR | DR | TR | PF | Α | TO | Blk | Stl | Min | +/- |
| 02 | BEST, ALLIE | G | 6 | 2-5 | 2-4 | 0-0 | 0 | 0 | 0 | 0 | 8 | 2 | 0 | 1 | 32 | 35 |
| 05 | KENNEDY, TRINASIA | G | 5 | 2-8 | 1-3 | 0-0 | 1 | 1 | 2 | 1 | 1 | 4 | 0 | 1 | 33 | 30 |
| 10 | WEIMAR, CAITLIN | F | 12 | 6-11 | 0-0 | 0-0 | 2 | 7 | 9 | 1 | 2 | 0 | 6 | 1 | 30 | 27 |
| 21 | DUFFELL, WILLOW | F | 20 | 9-14 | 0-0 | 2-3 | 5 | 8 | 13 | 1 | 4 | 2 | 0 | 2 | 30 | 41 |
| 24 | BARCELLO, SARAH | G | 9 | 4-8 | 0-3 | 1-1 | 0 | 3 | 3 | 1 | 3 | 0 | 0 | 4 | 23 | 26 |
| 04 | WAX, EMMA | G | 5 | 2-3 | 1-1 | 0-0 | 0 | 0 | 0 | 1 | 0 | 0 | 0 | 1 | 6 | 6 |
| 13 | BONILLA, JULIANNA | G | 1 | 0-0 | 0-0 | 1-2 | 0 | 1 | 1 | 0 | 2 | 2 | 0 | 0 | 5 | 5 |
| 14 | FOX, ERIN | F | 0 | 0-0 | 0-0 | 0-0 | 0 | 1 | 1 | 0 | 0 | 0 | 0 | 0 | 5 | 5 |
| 20 | DEMEMBER-SHAZER, ZARIA | F | 0 | 0-1 | 0-1 | 0-0 | 0 | 1 | 1 | 1 | 0 | 0 | 1 | 0 | 9 | -1 |
| 22 | ELLISON, ANABEL | G | 4 | 1-2 | 0-0 | 2-3 | 0 | 1 | 1 | 0 | 0 | 0 | 0 | 0 | 8 | 4 |
| 32 | BAILEY, SAMANTHA | F | 0 | 0-1 | 0-1 | 0-0 | 1 | 0 | 1 | 1 | 0 | 0 | 0 | 0 | 5 | 6 |
| 33 | KRICK, KENDALL | G | 7 | 2-4 | 1-1 | 2-2 | 2 | 3 | 5 | 1 | 0 | 1 | 0 | 0 | 14 | 11 |
| | TEAM | | | | | | 0 | 4 | 4 | 0 | | 1 | | | | |
| | TOTALS | | 69 | 28-57 | 5-14 | 8-11 | 11 | 30 | 41 | 8 | 20 | 12 | 7 | 10 | 200 | |

Shooting By Period

| Game | 28-57 | 49 1% | 5-14 | 35 7% | 8-11 | 72 7% |
|-----------------|-------|-------|------|-------|------|-------|
| 2nd Half | 13-25 | 52% | 4-6 | 67% | 7-10 | 70% |
| 1st Half | 15-32 | 47% | 1-8 | 13% | 1-1 | 100% |
| 4th Qtr | 6-11 | 55% | 2-3 | 67% | 4-7 | 57% |
| 3rd Qtr | 7-14 | 50% | 2-3 | 67% | 3-3 | 100% |
| 2nd Qtr | 6-12 | 50% | 0-1 | 00% | 0-0 | 0% |
| 1st Qtr | 9-20 | 45% | 1-7 | 14% | 1-1 | 100% |
| Period | FG | FG% | 3FG | 3FG% | FT | FT% |
| Shouling by Fen | 100 | | | | | |

Deadball Rebounds: 3,0 Last FG: 4th-01:17 Biggest Run: 14-0 Largest lead: By 39 at 4th-00:23 Technical Fouls: None.

<u>Game Notes:</u>
Officials: **Geraldine Smith, Pastor Torres, Ashlee** Goode

Start Time: 11:03 AM ET End Time: 12:53 PM ET Game Duration: 1:50 Neutral Court;

Marist is the No. 1 seed and Saint Peter's is the No. 3 seed

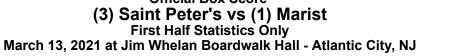
| Score | 1st | 2nd | 3rd | 4th | TOT |
|-------|-----|-----|-----|-----|-----|
| STP | 5 | 14 | 5 | 6 | 30 |
| MAR | 20 | 12 | 19 | 18 | 60 |

STP led for 0:00. MAR led for 39:27.

| Game was | s tied | for | 0:33. | | |
|------------|--------|-----|-------|----------|---|
| Times tied | l: 0 | | Lead | Changes: | 0 |

| Points | STP | MAR |
|--------------|----------------|-------|
| In the Paint | 10 | 42 |
| Off Turns | 11 | 25 |
| 2nd Chance | 13 | 7 |
| Fast Break | 2 | 4 |
| Bench | 11 | 17 |
| Per Poss | 0.517 14/58 | 1.150 |

Official Box Score





Saint Peter's 19

| No. | Player | S | Pts | FG | 3FG | FT | OR | DR | TR | PF | Α | TO | Blk | Stl | Min | +/- |
|-----|--------------------|---|-----|------|-----|-----|----|----|----|----|---|----|-----|-----|-----|-----|
| 00 | SALAWU, BINTA | G | 6 | 2-7 | 2-3 | 0-0 | 1 | 0 | 1 | 0 | 2 | 0 | 0 | 2 | 20 | -13 |
| 01 | THORNTON, TAIAH | G | 4 | 1-5 | 0-1 | 2-2 | 2 | 1 | 3 | 2 | 0 | 4 | 0 | 1 | 13 | -7 |
| 02 | MCQUEEN, TYARA | G | 3 | 1-3 | 1-3 | 0-0 | 0 | 0 | 0 | 0 | 0 | 0 | 0 | 0 | 10 | 0 |
| 03 | O'NEIL, NICKELLE | G | 0 | 0-0 | 0-0 | 0-0 | 0 | 0 | 0 | 0 | 0 | 0 | 0 | 0 | 0 | 0 |
| 11 | KUHL, RACHEL | G | 0 | 0-0 | 0-0 | 0-0 | 0 | 0 | 0 | 0 | 0 | 0 | 0 | 0 | 0 | 0 |
| 12 | JAMES, AJIA | F | 2 | 1-4 | 0-0 | 0-0 | 0 | 3 | 3 | 2 | 1 | 1 | 0 | 0 | 14 | -15 |
| 14 | ABRAHAM, TAYLOR | F | 4 | 2-5 | 0-1 | 0-0 | 2 | 0 | 2 | 0 | 0 | 1 | 0 | 0 | 10 | -4 |
| 15 | CASTRO, SKY | F | 0 | 0-0 | 0-0 | 0-0 | 1 | 2 | 3 | 1 | 0 | 1 | 1 | 0 | 15 | -5 |
| 20 | IKENASIO, VICTORIA | F | 0 | 0-0 | 0-0 | 0-0 | 0 | 0 | 0 | 0 | 0 | 0 | 0 | 0 | 0 | 0 |
| 23 | WILLIAMS, KENDREA | G | 0 | 0-2 | 0-1 | 0-0 | 0 | 1 | 1 | 0 | 1 | 1 | 0 | 0 | 17 | -19 |
| 24 | CLARK, JENNA | F | 0 | 0-0 | 0-0 | 0-0 | 0 | 0 | 0 | 0 | 0 | 0 | 0 | 0 | 0 | 0 |
| 33 | MOORE, GIAH | F | 0 | 0-0 | 0-0 | 0-0 | 0 | 0 | 0 | 0 | 0 | 0 | 0 | 0 | 1 | -2 |
| | TEAM | | 0 | 0-0 | 0-0 | 0-0 | 0 | 1 | 1 | 0 | 0 | 1 | 0 | 0 | 0 | |
| | TOTALS | | 19 | 7-26 | 3-9 | 2-2 | 6 | 8 | 14 | 5 | 4 | 9 | 1 | 3 | 100 | |

| Shooting By Period Period | FG | FG% | 3FG | 3FG% | FT | FT% |
|---------------------------|-------|-------|------|-------|-----|-------|
| 1st Qtr | 1-10 | 10% | 1-4 | 25% | 2-2 | 100% |
| 2nd Qtr | 6-16 | 38% | 2-5 | 40% | 0-0 | 0% |
| 1st Half | 7-26 | 27% | 3-9 | 33% | 2-2 | 100% |
| Game | 11-53 | 20.8% | 3-17 | 17.6% | 5-8 | 62 5% |

Deadball Rebounds: 1,0 Last FG Half: STP 2nd-04:20

Marist 32

| No. | Player | S | Pts | FG | 3FG | FT | OR | DR | TR | PF | Α | TO | Blk | Stl | Min | +/- |
|-----|------------------------|---|-----|-------|-----|-----|----|----|----|----|----|----|-----|-----|-----|-----|
| 02 | BEST, ALLIE | G | 0 | 0-3 | 0-2 | 0-0 | 0 | 0 | 0 | 0 | 6 | 1 | 0 | 0 | 19 | 15 |
| 04 | WAX, EMMA | G | 0 | 0-0 | 0-0 | 0-0 | 0 | 0 | 0 | 0 | 0 | 0 | 0 | 0 | 0 | 0 |
| 05 | KENNEDY, TRINASIA | G | 5 | 2-5 | 1-2 | 0-0 | 1 | 0 | 1 | 0 | 0 | 3 | 0 | 0 | 18 | 9 |
| 10 | WEIMAR, CAITLIN | F | 10 | 5-9 | 0-0 | 0-0 | 2 | 5 | 7 | 0 | 1 | 0 | 3 | 0 | 18 | 9 |
| 13 | BONILLA, JULIANNA | G | 0 | 0-0 | 0-0 | 0-0 | 0 | 0 | 0 | 0 | 0 | 0 | 0 | 0 | 0 | 0 |
| 14 | FOX, ERIN | F | 0 | 0-0 | 0-0 | 0-0 | 0 | 0 | 0 | 0 | 0 | 0 | 0 | 0 | 0 | 0 |
| 20 | DEMEMBER-SHAZER, ZARIA | F | 0 | 0-1 | 0-1 | 0-0 | 0 | 0 | 0 | 0 | 0 | 0 | 0 | 0 | 4 | -2 |
| 21 | DUFFELL, WILLOW | F | 11 | 5-8 | 0-0 | 1-1 | 3 | 4 | 7 | 0 | 2 | 1 | 0 | 0 | 18 | 19 |
| 22 | ELLISON, ANABEL | G | 0 | 0-0 | 0-0 | 0-0 | 0 | 0 | 0 | 0 | 0 | 0 | 0 | 0 | 1 | -2 |
| 24 | BARCELLO, SARAH | G | 4 | 2-5 | 0-3 | 0-0 | 0 | 3 | 3 | 1 | 2 | 0 | 0 | 4 | 15 | 14 |
| 32 | BAILEY, SAMANTHA | F | 0 | 0-0 | 0-0 | 0-0 | 0 | 0 | 0 | 0 | 0 | 0 | 0 | 0 | 0 | 0 |
| 33 | KRICK, KENDALL | G | 2 | 1-1 | 0-0 | 0-0 | 2 | 0 | 2 | 1 | 0 | 1 | 0 | 0 | 6 | 3 |
| | TEAM | | 0 | 0-0 | 0-0 | 0-0 | 0 | 1 | 1 | 0 | 0 | 0 | 0 | 0 | 0 | |
| | TOTALS | | 32 | 15-32 | 1-8 | 1-1 | 8 | 13 | 21 | 2 | 11 | 6 | 3 | 4 | 100 | |

| Shooting By Period Period | FG | FG% | 3FG | 3FG% | FT | FT% |
|-------------------------------------|-------|-------|------|-------|------|-------|
| 1st Qtr | 9-20 | 45% | 1-7 | 14% | 1-1 | 100% |
| 2nd Qtr | 6-12 | 50% | 0-1 | 00% | 0-0 | 0% |
| 1st Half | 15-32 | 47% | 1-8 | 13% | 1-1 | 100% |
| Game | 28-57 | 49.1% | 5-14 | 35.7% | 8-11 | 72.7% |

Deadball Rebounds: 3,0 Last FG Half: MAR 2nd-00:34

<u>Game Notes:</u>
Officials: **Geraldine Smith, Pastor Torres, Ashlee**

| Start Time: 11:03 AM ET |
|-------------------------|
| End Time: 12:53 PM ET |
| Game Duration: 1:50 |
| Neutral Court; |

| Neutral Court, | | | |
|---------------------|----------------|------------|-----------|
| Marist is the No. 1 | seed and Saint | Peter's is | the No. 3 |
| seed | | | |

| Score | 1st | 2nd | 3rd | 4th | TOT |
|-------|-----|-----|-----|-----|-----|
| STP | 5 | 14 | 5 | 6 | 30 |
| MAR | 20 | 12 | 19 | 18 | 69 |

| Points from (This Period) | STP | MAR |
|---------------------------|-----|-----|
| In the Paint | 4 | 24 |
| Off Turns | 9 | 13 |
| 2nd Chance | 7 | 7 |
| Fast Break | 0 | 0 |
| Bench | 7 | 2 |

Official Box Score (3) Saint Peter's vs (1) Marist

First Quarter Statistics Only



March 13, 2021 at Jim Whelan Boardwalk Hall - Atlantic City, NJ

Saint Peter's 5

| No. | Player | S | Pts | FG | 3FG | FT | OR | DR | TR | PF | Α | TO | Blk | Stl | Min | +/- |
|-----|--------------------|---|-----|------|-----|-----|----|----|----|----|---|----|-----|-----|-----|-----|
| 00 | SALAWU, BINTA | G | 3 | 1-4 | 1-2 | 0-0 | 0 | 0 | 0 | 0 | 0 | 0 | 0 | 0 | 10 | -15 |
| 01 | THORNTON, TAIAH | G | 2 | 0-3 | 0-1 | 2-2 | 0 | 1 | 1 | 1 | 0 | 3 | 0 | 0 | 10 | -15 |
| 12 | JAMES, AJIA | F | 0 | 0-1 | 0-0 | 0-0 | 0 | 1 | 1 | 1 | 0 | 0 | 0 | 0 | 6 | -11 |
| 15 | CASTRO, SKY | F | 0 | 0-0 | 0-0 | 0-0 | 1 | 2 | 3 | 0 | 0 | 0 | 0 | 0 | 10 | -15 |
| 23 | WILLIAMS, KENDREA | G | 0 | 0-1 | 0-0 | 0-0 | 0 | 0 | 0 | 0 | 1 | 1 | 0 | 0 | 9 | -15 |
| 02 | MCQUEEN, TYARA | G | 0 | 0-1 | 0-1 | 0-0 | 0 | 0 | 0 | 0 | 0 | 0 | 0 | 0 | 1 | 0 |
| 03 | O'NEIL, NICKELLE | G | 0 | 0-0 | 0-0 | 0-0 | 0 | 0 | 0 | 0 | 0 | 0 | 0 | 0 | 0 | 0 |
| 11 | KUHL, RACHEL | G | 0 | 0-0 | 0-0 | 0-0 | 0 | 0 | 0 | 0 | 0 | 0 | 0 | 0 | 0 | 0 |
| 14 | ABRAHAM, TAYLOR | F | 0 | 0-0 | 0-0 | 0-0 | 0 | 0 | 0 | 0 | 0 | 0 | 0 | 0 | 3 | -2 |
| 20 | IKENASIO, VICTORIA | F | 0 | 0-0 | 0-0 | 0-0 | 0 | 0 | 0 | 0 | 0 | 0 | 0 | 0 | 0 | 0 |
| 24 | CLARK, JENNA | F | 0 | 0-0 | 0-0 | 0-0 | 0 | 0 | 0 | 0 | 0 | 0 | 0 | 0 | 0 | 0 |
| 33 | MOORE, GIAH | F | 0 | 0-0 | 0-0 | 0-0 | 0 | 0 | 0 | 0 | 0 | 0 | 0 | 0 | 1 | -2 |
| | TEAM | | | | | | 0 | 1 | 1 | 0 | | 1 | | | | |
| | TOTALS | | 5 | 1-10 | 1-4 | 2-2 | 1 | 5 | 6 | 2 | 1 | 5 | 0 | 0 | 50 | |

Shooting By Period Period FG% 3FG% FT% FG 3FG FT 1st Qtr 10% 2-2 1-10 1-4 25% 100% 38% 2-5 40% 0% 2nd Qtr 6-16 0-0 1st Half 1-10 10% 1-4 25% 2-2 100% 27% 3-9 33% 2-2 100% 1st Half 7-26 Game 11-53 20.8% 3-17 17.6% 5-8 62.5%

Deadball Rebounds: 1,0

Marist 20

| KRICK, KENDALL TEAM | G | 2 | 1-1 | 0-0 | 0-0 | 1 0 | 0 | 1 0 | 0 0 | 0 | 0 | 0 | 0 | 4 | 9 |
|------------------------|---|---|--|---|---|---|--|--|--|--|--|--|--|---|---|
| KRICK, KENDALL | G | 2 | 1-1 | 0-0 | 0-0 | 1 | U | 1 | U | U | U | U | U | 4 | 9 |
| | _ | _ | | | ^ ^ | 4 | ^ | 4 | ^ | ^ | ^ | ^ | ^ | 4 | 0 |
| BAILEY, SAMANTHA | F | 0 | 0-0 | 0-0 | 0-0 | 0 | 0 | 0 | 0 | 0 | 0 | 0 | 0 | 0 | 0 |
| ELLISON, ANABEL | G | 0 | 0-0 | 0-0 | 0-0 | 0 | 0 | 0 | 0 | 0 | 0 | 0 | 0 | 0 | 0 |
| DEMEMBER-SHAZER, ZARIA | F | 0 | 0-0 | 0-0 | 0-0 | 0 | 0 | 0 | 0 | 0 | 0 | 0 | 0 | 2 | 4 |
| FOX, ERIN | F | 0 | 0-0 | 0-0 | 0-0 | 0 | 0 | 0 | 0 | 0 | 0 | 0 | 0 | 0 | 0 |
| BONILLA, JULIANNA | G | 0 | 0-0 | 0-0 | 0-0 | 0 | 0 | 0 | 0 | 0 | 0 | 0 | 0 | 0 | 0 |
| WAX, EMMA | G | 0 | 0-0 | 0-0 | 0-0 | 0 | 0 | 0 | 0 | 0 | 0 | 0 | 0 | 0 | 0 |
| BARCELLO, SARAH | G | 2 | 1-4 | 0-3 | 0-0 | 0 | 3 | 3 | 1 | 1 | 0 | 0 | 3 | 7 | 10 |
| DUFFELL, WILLOW | F | 5 | 2-3 | 0-0 | 1-1 | 2 | 2 | 4 | 0 | 0 | 0 | 0 | 0 | 10 | 15 |
| WEIMAR, CAITLIN | F | 6 | 3-6 | 0-0 | 0-0 | 2 | 3 | 5 | 0 | 0 | 0 | 2 | 0 | 8 | 11 |
| KENNEDY, TRINASIA | G | 5 | 2-4 | 1-2 | 0-0 | 1 | 0 | 1 | 0 | 0 | 1 | 0 | 0 | 8 | 11 |
| BEST, ALLIE | G | 0 | 0-2 | 0-2 | 0-0 | 0 | 0 | 0 | 0 | 4 | 0 | 0 | 0 | 10 | 15 |
| Player | S | Pts | FG | 3FG | FT | OR | DR | TR | PF | Α | TO | Blk | Stl | Min | +/- |
| | BEST, ALLIE KENNEDY, TRINASIA WEIMAR, CAITLIN DUFFELL, WILLOW BARCELLO, SARAH WAX, EMMA BONILLA, JULIANNA FOX, ERIN DEMEMBER-SHAZER, ZARIA BAILEY, SAMANTHA | BEST, ALLIE GENNEDY, TRINASIA GENNEDY, TRINASIA GENEMAR, CAITLIN FUFFELL, WILLOW FENDEMAR BARCELLO, SARAH GENEMA GENEMA GENEMA FOX, ERIN FENDEMEMBER-SHAZER, ZARIA FELLISON, ANABEL GENEMAR FELLISON, SAMANTHA FENDEMEMBER-SHAZER | BEST, ALLIE G KENNEDY, TRINASIA G COUFFELL, WILLOW G BARCELLO, SARAH G C KAX, EMMA G C C C C C C C C C C C C C C C C C C | BEST, ALLIE G 0 0-2 KENNEDY, TRINASIA G 5 2-4 WEIMAR, CAITLIN F 6 3-6 DUFFELL, WILLOW F 5 2-3 BARCELLO, SARAH G 2 1-4 WAX, EMMA G 0 0-0 BONILLA, JULIANNA G 0 0-0 FOX, ERIN F 0 0-0 DEMEMBER-SHAZER, ZARIA F 0 0-0 BAILEY, SAMANTHA F 0 0-0 | BEST, ALLIE G 0 0-2 0-2 KENNEDY, TRINASIA G 5 2-4 1-2 WEIMAR, CAITLIN F 6 3-6 0-0 DUFFELL, WILLOW BARCELLO, SARAH G 2 1-4 0-3 WAX, EMMA G 0 0-0 0-0 BONILLA, JULIANNA G 0 0-0 0-0 FOX, ERIN F 0 0-0 0-0 DEMEMBER-SHAZER, ZARIA F 0 0-0 0-0 BAILEY, SAMANTHA F 0 0-0 0-0 | BEST, ALLIE G 0 0-2 0-2 0-0 KENNEDY, TRINASIA G 5 2-4 1-2 0-0 WEIMAR, CAITLIN F 6 3-6 0-0 0-0 DUFFELL, WILLOW F 5 2-3 0-0 1-1 BARCELLO, SARAH G 2 1-4 0-3 0-0 WAX, EMMA G 0 0-0 0-0 0-0 BONILLA, JULIANNA G 0 0-0 0-0 0-0 DEMEMBER-SHAZER, ZARIA F 0 0-0 0-0 BAILEY, SAMANTHA F 0 0-0 0-0 | BEST, ALLIE G 0 0-2 0-2 0-0 0 KENNEDY, TRINASIA G 5 2-4 1-2 0-0 1 WEIMAR, CAITLIN F 6 3-6 0-0 0-0 2 DUFFELL, WILLOW F 5 2-3 0-0 1-1 2 BARCELLO, SARAH G 2 1-4 0-3 0-0 0 WAX, EMMA G 0 0-0 0-0 0-0 0 BONILLA, JULIANNA G 0 0-0 0-0 0-0 0 DEMEMBER-SHAZER, ZARIA F 0 0-0 0-0 0-0 BAILEY, SAMANTHA F 0 0-0 0-0 0-0 0 BAILEY, SAMANTHA F 0 0-0 0-0 0-0 | BEST, ALLIE G 0 0-2 0-2 0-0 0 0 KENNEDY, TRINASIA G 5 2-4 1-2 0-0 1 0 WEIMAR, CAITLIN F 6 3-6 0-0 0-0 2 3 DUFFELL, WILLOW F 5 2-3 0-0 1-1 2 2 BARCELLO, SARAH G 2 1-4 0-3 0-0 0 3 WAX, EMMA G 0 0-0 0-0 0-0 0 0 BONILLA, JULIANNA G 0 0-0 0-0 0-0 0 0 EDEMEMBER-SHAZER, ZARIA F 0 0-0 0-0 0-0 0 BAILEY, SAMANTHA F 0 0-0 0-0 0-0 0 O 0 O 0 O 0 O 0 O | BEST, ALLIE G 0 0-2 0-2 0-0 0 0 0 KENNEDY, TRINASIA G 5 2-4 1-2 0-0 1 0 1 WEIMAR, CAITLIN F 6 3-6 0-0 0-0 2 3 5 DUFFELL, WILLOW F 5 2-3 0-0 1-1 2 2 4 BARCELLO, SARAH G 2 1-4 0-3 0-0 0 3 3 WAX, EMMA G 0 0-0 0-0 0-0 0 0 0 0 BONILLA, JULIANNA G 0 0-0 0-0 0-0 0-0 0 0 0 DEMEMBER-SHAZER, ZARIA F 0 0-0 0-0 0-0 0 0 0 BAILEY, SAMANTHA F 0 0-0 0-0 0-0 0 0 0 | BEST, ALLIE G 0 0-2 0-2 0-0 0 0 0 0 KENNEDY, TRINASIA G 5 2-4 1-2 0-0 1 0 1 0 WEIMAR, CAITLIN F 6 3-6 0-0 0-0 2 3 5 0 DUFFELL, WILLOW F 5 2-3 0-0 1-1 2 2 4 0 BARCELLO, SARAH G 2 1-4 0-3 0-0 0 3 3 1 WAX, EMMA G 0 0-0 0-0 0-0 0 0 0 0 0 BONILLA, JULIANNA G 0 0-0 0-0 0-0 0-0 0 0 0 DEMEMBER-SHAZER, ZARIA F 0 0-0 0-0 0-0 0 0 0 0 BAILEY, SAMANTHA F 0 0-0 0-0 0-0 0-0 0 0 | BEST, ALLIE G 0 0-2 0-2 0-0 0 0 0 0 4 KENNEDY, TRINASIA G 5 2-4 1-2 0-0 1 0 1 0 0 WEIMAR, CAITLIN F 6 3-6 0-0 0-0 2 3 5 0 0 DUFFELL, WILLOW F 5 2-3 0-0 1-1 2 2 4 0 0 BARCELLO, SARAH G 2 1-4 0-3 0-0 0 3 3 1 1 WAX, EMMA G 0 0-0 0-0 0-0 0 0 0 0 0 0 0 BONILLA, JULIANNA G 0 0-0 0-0 0-0 0 0 0 0 0 0 DEMEMBER-SHAZER, ZARIA F 0 0-0 0-0 0-0 0 0 0 0 0 BAILEY, SAMANTHA F 0 0-0 0-0 0-0 0 0 0 0 0 | BEST, ALLIE G 0 0-2 0-2 0-0 0 0 0 0 4 0 KENNEDY, TRINASIA G 5 2-4 1-2 0-0 1 0 1 0 0 1 WEIMAR, CAITLIN F 6 3-6 0-0 0-0 2 3 5 0 0 0 DUFFELL, WILLOW F 5 2-3 0-0 1-1 2 2 4 0 0 0 BARCELLO, SARAH G 2 1-4 0-3 0-0 0 3 3 1 1 0 WAX, EMMA G 0 0-0 0-0 0-0 0 0 0 0 0 0 0 0 BONILLA, JULIANNA G 0 0-0 0-0 0-0 0 0 0 0 0 0 0 DEMEMBER-SHAZER, ZARIA F 0 0-0 0-0 0-0 0 0 0 0 0 0 0 BAILEY, SAMANTHA F 0 0-0 0-0 0-0 0 0 0 0 0 0 0 | BEST, ALLIE G 0 0-2 0-2 0-0 0 0 0 0 4 0 0 KENNEDY, TRINASIA G 5 2-4 1-2 0-0 1 0 1 0 0 1 0 WEIMAR, CAITLIN F 6 3-6 0-0 0-0 2 3 5 0 0 0 2 DUFFELL, WILLOW F 5 2-3 0-0 1-1 2 2 4 0 0 0 0 BARCELLO, SARAH G 2 1-4 0-3 0-0 0 3 3 1 1 0 0 WAX, EMMA G 0 0-0 0-0 0-0 0 0 0 0 0 0 0 0 BONILLA, JULIANNA G 0 0-0 0-0 0-0 0 0 0 0 0 0 0 0 DEMEMBER-SHAZER, ZARIA F 0 0-0 0-0 0-0 0 0 0 0 0 0 0 0 BAILEY, SAMANTHA F 0 0-0 0-0 0-0 0 0 0 0 0 0 0 0 | BEST, ALLIE G 0 0-2 0-2 0-0 0 0 0 0 4 0 0 0 0 0 0 0 0 0 0 0 0 0 | BEST, ALLIE G 0 0-2 0-2 0-0 0 0 0 0 4 0 0 0 10 KENNEDY, TRINASIA G 5 2-4 1-2 0-0 1 0 1 0 0 1 0 0 8 WEIMAR, CAITLIN F 6 3-6 0-0 0-0 2 3 5 0 0 0 2 0 8 DUFFELL, WILLOW F 5 2-3 0-0 1-1 2 2 4 0 0 0 0 0 10 BARCELLO, SARAH G 2 1-4 0-3 0-0 0 3 3 1 1 0 0 3 7 WAX, EMMA G 0 0-0 0-0 0-0 0 0 0 0 0 0 0 0 0 0 0 BONILLA, JULIANNA G 0 0-0 0-0 0-0 0 0 0 0 0 0 0 0 0 0 DEMEMBER-SHAZER, ZARIA F 0 0-0 0-0 0-0 0 0 0 0 0 0 0 0 0 0 BAILEY, SAMANTHA F 0 0-0 0-0 0-0 0 0 0 0 0 0 0 0 0 0 0 BAILEY, SAMANTHA F 0 0-0 0-0 0-0 0 0 0 0 0 0 0 0 0 0 0 |

| Shooting By Period | 50 | 50 % | 050 | 050% | | ET 0/ |
|--------------------|-----------|-------------|------|-------|------|--------------|
| Period | FG | FG% | 3FG | 3FG% | FT | FT% |
| 1st Qtr | 9-20 | 45% | 1-7 | 14% | 1-1 | 100% |
| 2nd Qtr | 6-12 | 50% | 0-1 | 00% | 0-0 | 0% |
| 1st Half | 9-20 | 45% | 1-7 | 14% | 1-1 | 100% |
| 1st Half | 15-32 | 47% | 1-8 | 13% | 1-1 | 100% |
| Game | 28-57 | 49.1% | 5-14 | 35.7% | 8-11 | 72.7% |

Deadball Rebounds: 3,0

 $\frac{Game\ Notes:}{Officials:\ Geraldine\ Smith,\ Pastor\ Torres,\ Ashlee}$ Goode

Start Time: 11:03 AM ET End Time: 12:53 PM ET Game Duration: 1:50 Neutral Court; Marist is the No. 1 seed and Saint Peter's is the No. 3 seed

| | Score | 1st | 2nd | 3rd | 4th | TOT |
|---|-------|-----|-----|-----|-----|-----|
| | STP | 5 | 14 | 5 | 6 | 30 |
| ĺ | MAR | 20 | 12 | 19 | 18 | 69 |

| Points (This Period) | STP | MAR |
|----------------------|-------|-------|
| In the Paint | 0 | 12 |
| Off Turns | 2 | 9 |
| 2nd Chance | 0 | 7 |
| Fast Break | 0 | 0 |
| Bench | 0 | 2 |
| Per Poss | 0.333 | 1.333 |

Official Play-By-Play (3) Saint Peter's vs (1) Marist First Quarter March 13, 2021 at Jim Whelan Boardwalk Hall - Atlantic City, NJ



Period 1 Starters:

Saint Peter's: 0 SALAWU,BINTA (G); 1 THORNTON,TAIAH (G); 12 JAMES,AJIA (F); 15 CASTRO,SKY (F); 23 WILLIAMS,KENDREA (G); Marist: 2 BEST,ALLIE (G); 5 KENNEDY,TRINASIA (G); 10 WEIMAR,CAITLIN (F); 21 DUFFELL,WILLOW (F); 24 BARCELLO,SARAH (G);

| Time | VISITORS: Saint Peter's | Score | Margin | HOME: Marist |
|----------------|---|-------|--------|---|
| 09:46 | MISSED LAYUP by THORNTON, TAIAH | | | DI COM IN MEIMAD, CAITLIN |
| 09:46 | | | | BLOCK by WEIMAR, CAITLIN |
| 09:42 09:27 | | 2-0 | H 2 | REBOUND (DEF) by BARCELLO, SARAH |
| 09:27 | | 2-0 | п2 | GOOD! JUMPER by WEIMAR, CAITLIN ASSIST by BARCELLO, SARAH |
| 09:13 | MISSED 3PTR by THORNTON, TAIAH | | | ASSIST BY BARCELLO, SARAIT |
| 09:10 | WIGGED OF TR BY THORITON, TAIAT | | | REBOUND (DEF) by WEIMAR, CAITLIN |
| 09:02 | | 4-0 | H 4 | GOOD! LAYUP by DUFFELL, WILLOW |
| 09:02 | | 4-0 | 114 | ASSIST by BEST, ALLIE |
| 08:41 | MISSED JUMPER by JAMES, AJIA | | | ACCION BY BECK, MELLE |
| 08:37 | imoses com entry cranes, rest | | | REBOUND (DEF) by BARCELLO, SARAH |
| 08:21 | | | | MISSED JUMPER by WEIMAR, CAITLIN |
| 08:18 | | | | REBOUND (OFF) by DUFFELL, WILLOW |
| 08:15 | | | | MISSED 3PTR by BARCELLO, SARAH |
| 08:13 | REBOUND (DEF) by TEAM | | | • |
| 08:13 | , , , | | | SUB OUT: BARCELLO, SARAH |
| 08:13 | | | | SUB IN: KRICK, KENDALL |
| 08:01 | MISSED LAYUP by THORNTON, TAIAH | | | |
| 07:59 | | | | REBOUND (DEF) by WEIMAR, CAITLIN |
| 07:46 | | | | MISSED 3PTR by KENNEDY, TRINASIA |
| 07:42 | REBOUND (DEF) by JAMES, AJIA | | | |
| 07:20 | MISSED JUMPER by SALAWU, BINTA | | | |
| 07:16 | | | | REBOUND (DEF) by DUFFELL, WILLOW |
| 07:03 | | | | MISSED JUMPER by WEIMAR, CAITLIN |
| 07:00 | | | | REBOUND (OFF) by KENNEDY, TRINASIA |
| 07:00 | FOUL (PERSONAL) by THORNTON, TAIAH | | | |
| 06:58 | | 7-0 | H 7 | GOOD! 3PTR by KENNEDY, TRINASIA |
| 06:58 | | | | ASSIST by BEST, ALLIE |
| 06:40 | MISSED LAYUP by SALAWU, BINTA | | | |
| 06:40 | | | | BLOCK by WEIMAR, CAITLIN |
| 06:39 | | | | REBOUND (DEF) by DUFFELL, WILLOW |
| 06:20 | | | | MISSED JUMPER by KENNEDY, TRINASIA |
| 06:17 | REBOUND (DEF) by CASTRO, SKY | | | |
| 06:04 | MISSED LAYUP by WILLIAMS, KENDREA | | | |
| 06:01 | | | | REBOUND (DEF) by WEIMAR, CAITLIN |
| 05:42 | | 9-0 | H 9 | GOOD! LAYUP by WEIMAR, CAITLIN |
| 05:41 | TIMEOUT 30SEC | | | |
| 05:41 | | | | |
| 05:41 | | | | SUB OUT: KRICK, KENDALL |
| 05:41 | TURNOVER (LOOTRALL) L. TURRATON TAIALL | | | SUB IN: BARCELLO, SARAH |
| 05:28 | TURNOVER (LOSTBALL) by THORNTON, TAIAH | | | OTEN L BAROELLO GARALL |
| 05:28 | | 44.0 | 11.44 | STEAL by BARCELLO, SARAH |
| 05:20 | FOLIL (DEDOONAL) by JAMEO A HA | 11-0 | H 11 | GOOD! LAYUP by DUFFELL, WILLOW |
| 05:20 | FOUL (PERSONAL) by JAMES, AJIA | 12.0 | 11.40 | COORIET his DIJECT L. WILLIAM |
| 05:20 | COODI 2DTD by CALAWILL DINTA | 12-0 | H 12 | GOOD! FT by DUFFELL, WILLOW |
| 04:59 04:59 | GOOD! 3PTR by SALAWU, BINTA ASSIST by WILLIAMS, KENDREA | 12-3 | пэ | |
| 04:31 | ASSIST BY WILLIAMS, KENDREA | | | MISSED 3PTR by BEST, ALLIE |
| 04:31 | | | | REBOUND (OFF) by WEIMAR, CAITLIN |
| 04:25 | | | | MISSED JUMPER by WEIMAR, CAITLIN |
| 04:25 | | | | REBOUND (OFF) by DUFFELL, WILLOW |
| 04:21 | | | | MISSED 3PTR by BEST, ALLIE |
| 04:14 | | | | REBOUND (OFF) by WEIMAR, CAITLIN |
| 04:11 | | 14-3 | H 11 | GOOD! LAYUP by WEIMAR, CAITLIN |
| 03:41 | TURNOVER (SHOTCLOCK) by TEAM | 14-3 | | SOOD: ENTOL BY WEINING, ONITEIN |
| 03:41 | SUB OUT: JAMES, AJIA | | | |
| 03:41 | SUB IN: MOORE, GIAH | | | |
| 03:24 | SSS MOORE, OR WI | 16-3 | H 13 | GOOD! LAYUP by KENNEDY, TRINASIA |
| 03:24 | MISSED 3PTR by SALAWU, BINTA | 10-0 | 0 | COOD. ENTOT BY NEITHER I, INITADIA |
| 03:03 | | | | REBOUND (DEF) by BARCELLO, SARAH |
| 02:50 | | | | TURNOVER (TRAVEL) by KENNEDY, TRINASIA |
| | OUR OUT MOORE CIALL | | | |
| | SUB OUT: MOURE, GIAH | | | |
| 02:50 | SUB OUT: MOORE, GIAH SUB IN: ABRAHAM, TAYLOR | | | |
| | SUB IN: ABRAHAM, TAYLOR | | | FOUL (PERSONAL) by BARCELLO, SARAH |

| Time | VISITORS: Saint Peter's | Score | Margin | HOME: Marist |
|-------|---|-------|--------|---------------------------------|
| 02:32 | GOOD! FT by THORNTON, TAIAH | 16-5 | H 11 | |
| 02:14 | | | | MISSED LAYUP by DUFFELL, WILLOW |
| 02:11 | REBOUND (DEF) by THORNTON, TAIAH | | | |
| 01:57 | TURNOVER (BADPASS) by WILLIAMS, KENDREA | | | |
| 01:57 | | | | STEAL by BARCELLO, SARAH |
| 01:42 | | | | SUB OUT: KENNEDY, TRINASIA |
| 01:42 | | | | SUB OUT: WEIMAR, CAITLIN |
| 01:42 | | | | SUB IN: DEMEMBER-SHAZER, ZARIA |
| 01:42 | | | | SUB IN: KRICK, KENDALL |
| 01:40 | | 18-5 | H 13 | GOOD! JUMPER by BARCELLO, SARAH |
| 01:40 | | | | ASSIST by BEST, ALLIE |
| 01:19 | TURNOVER (BADPASS) by THORNTON, TAIAH | | | |
| 01:19 | | | | STEAL by BARCELLO, SARAH |
| 01:19 | | | | MISSED 3PTR by BARCELLO, SARAH |
| 01:19 | | | | REBOUND (OFF) by KRICK, KENDALL |
| 01:19 | | 20-5 | H 15 | GOOD! JUMPER by KRICK, KENDALL |
| 01:19 | | | | ASSIST by BEST, ALLIE |
| 01:18 | TURNOVER (BADPASS) by THORNTON, TAIAH | | | |
| 01:14 | SUB OUT: WILLIAMS, KENDREA | | | |
| 01:14 | SUB IN: MCQUEEN, TYARA | | | |
| 00:23 | | | | MISSED 3PTR by BARCELLO, SARAH |
| 00:20 | REBOUND (DEF) by CASTRO, SKY | | | |
| 00:03 | MISSED 3PTR by MCQUEEN, TYARA | | | |
| 00:00 | REBOUND (OFF) by CASTRO, SKY | | | |

Saint Peter's 5, Marist 20

| Points (This Period) | STP | MAR |
|----------------------|---------------|----------------|
| In the Paint | 0 | 12 |
| Off Turns | 2 | 9 |
| 2nd Chance | 0 | 7 |
| Fast Break | 0 | 0 |
| Bench | 0 | 2 |
| Per Poss | 0.333 2/15 | 1.333 10/15 |

Official Box Score (3) Saint Peter's vs (1) Marist

Second Quarter Statistics Only March 13, 2021 at Jim Whelan Boardwalk Hall - Atlantic City, NJ



Saint Peter's 14

| No. | Player | S | Pts | FG | 3FG | FT | OR | DR | TR | PF | Α | TO | Blk | Stl | Min | +/- |
|-----|--------------------|---|-----|------|-----|-----|----|----|----|----|---|----|-----|-----|-----|-----|
| 00 | SALAWU, BINTA | G | 3 | 1-3 | 1-1 | 0-0 | 1 | 0 | 1 | 0 | 2 | 0 | 0 | 2 | 10 | 2 |
| 01 | THORNTON, TAIAH | G | 2 | 1-2 | 0-0 | 0-0 | 2 | 0 | 2 | 1 | 0 | 1 | 0 | 1 | 3 | 8 |
| 12 | JAMES, AJIA | F | 2 | 1-3 | 0-0 | 0-0 | 0 | 2 | 2 | 1 | 1 | 1 | 0 | 0 | 8 | -4 |
| 15 | CASTRO, SKY | F | 0 | 0-0 | 0-0 | 0-0 | 0 | 0 | 0 | 1 | 0 | 1 | 1 | 0 | 5 | 10 |
| 23 | WILLIAMS, KENDREA | G | 0 | 0-1 | 0-1 | 0-0 | 0 | 1 | 1 | 0 | 0 | 0 | 0 | 0 | 8 | -4 |
| 02 | MCQUEEN, TYARA | G | 3 | 1-2 | 1-2 | 0-0 | 0 | 0 | 0 | 0 | 0 | 0 | 0 | 0 | 9 | 0 |
| 03 | O'NEIL, NICKELLE | G | 0 | 0-0 | 0-0 | 0-0 | 0 | 0 | 0 | 0 | 0 | 0 | 0 | 0 | 0 | 0 |
| 11 | KUHL, RACHEL | G | 0 | 0-0 | 0-0 | 0-0 | 0 | 0 | 0 | 0 | 0 | 0 | 0 | 0 | 0 | 0 |
| 14 | ABRAHAM, TAYLOR | F | 4 | 2-5 | 0-1 | 0-0 | 2 | 0 | 2 | 0 | 0 | 1 | 0 | 0 | 7 | -2 |
| 20 | IKENASIO, VICTORIA | F | 0 | 0-0 | 0-0 | 0-0 | 0 | 0 | 0 | 0 | 0 | 0 | 0 | 0 | 0 | 0 |
| 24 | CLARK, JENNA | F | 0 | 0-0 | 0-0 | 0-0 | 0 | 0 | 0 | 0 | 0 | 0 | 0 | 0 | 0 | 0 |
| 33 | MOORE, GIAH | F | 0 | 0-0 | 0-0 | 0-0 | 0 | 0 | 0 | 0 | 0 | 0 | 0 | 0 | 0 | 0 |
| | TEAM | | | | | | 0 | 0 | 0 | 0 | | 0 | | | | |
| | TOTALS | | 14 | 6-16 | 2-5 | 0-0 | 5 | 3 | 8 | 3 | 3 | 4 | 1 | 3 | 50 | |

Shooting By Period Period FG% 3FG 3FG% FT% FG FT 3rd Qtr 0-2 75% 1-8 13% 00% 3-4 4th Qtr 00% 00% 3-19 16% 0-6 0-2 2nd Half 6-16 38% 2-5 40% 0-0 0% 0-8 2nd Half 00% 50% 4-27 15% 3-6 Game 11-53 20.8% 3-17 17.6% 5-8 62.5%

Deadball Rebounds: 1,0

Marist 12

| | TOTALS | | 12 | 6-12 | 0-1 | 0-0 | 2 | 5 | 7 | 1 | 6 | 5 | 1 | 1 | 50 | |
|-----|------------------------|---|-----|------|-----|-----|----|----|----|----|---|----|-----|-----|-----|-----|
| | TEAM | | | | | | 0 | 1 | 1 | 0 | | 0 | | | | |
| 33 | KRICK, KENDALL | G | 0 | 0-0 | 0-0 | 0-0 | 1 | 0 | 1 | 1 | 0 | 1 | 0 | 0 | 2 | -6 |
| 32 | BAILEY, SAMANTHA | F | 0 | 0-0 | 0-0 | 0-0 | 0 | 0 | 0 | 0 | 0 | 0 | 0 | 0 | 0 | 0 |
| 22 | ELLISON, ANABEL | G | 0 | 0-0 | 0-0 | 0-0 | 0 | 0 | 0 | 0 | 0 | 0 | 0 | 0 | 1 | -2 |
| 20 | DEMEMBER-SHAZER, ZARIA | F | 0 | 0-1 | 0-1 | 0-0 | 0 | 0 | 0 | 0 | 0 | 0 | 0 | 0 | 2 | -6 |
| 14 | FOX, ERIN | F | 0 | 0-0 | 0-0 | 0-0 | 0 | 0 | 0 | 0 | 0 | 0 | 0 | 0 | 0 | 0 |
| 13 | BONILLA, JULIANNA | G | 0 | 0-0 | 0-0 | 0-0 | 0 | 0 | 0 | 0 | 0 | 0 | 0 | 0 | 0 | 0 |
| 04 | WAX, EMMA | G | 0 | 0-0 | 0-0 | 0-0 | 0 | 0 | 0 | 0 | 0 | 0 | 0 | 0 | 0 | 0 |
| 24 | BARCELLO, SARAH | G | 2 | 1-1 | 0-0 | 0-0 | 0 | 0 | 0 | 0 | 1 | 0 | 0 | 1 | 8 | 4 |
| 21 | DUFFELL, WILLOW | F | 6 | 3-5 | 0-0 | 0-0 | 1 | 2 | 3 | 0 | 2 | 1 | 0 | 0 | 8 | 4 |
| 10 | WEIMAR, CAITLIN | F | 4 | 2-3 | 0-0 | 0-0 | 0 | 2 | 2 | 0 | 1 | 0 | 1 | 0 | 10 | -2 |
| 05 | KENNEDY, TRINASIA | G | 0 | 0-1 | 0-0 | 0-0 | 0 | 0 | 0 | 0 | 0 | 2 | 0 | 0 | 10 | -2 |
| 02 | BEST, ALLIE | G | 0 | 0-1 | 0-0 | 0-0 | 0 | 0 | 0 | 0 | 2 | 1 | 0 | 0 | 9 | 0 |
| No. | Player | S | Pts | FG | 3FG | FT | OR | DR | TR | PF | Α | TO | Blk | Stl | Min | +/- |
| No | Player | S | Pte | FG | 3FG | FT | ΩR | DR | TR | PF | Δ | TΩ | Rlk | Stl | Min | |

| Shooting By Period | | | | | | |
|--------------------|-------|-------|------|-------|------|-------|
| Period | FG | FG% | 3FG | 3FG% | FT | FT% |
| 3rd Qtr | 7-14 | 50% | 2-3 | 67% | 3-3 | 100% |
| 4th Qtr | 6-11 | 55% | 2-3 | 67% | 4-7 | 57% |
| 2nd Half | 6-12 | 50% | 0-1 | 00% | 0-0 | 0% |
| 2nd Half | 13-25 | 52% | 4-6 | 67% | 7-10 | 70% |
| Game | 28-57 | 49.1% | 5-14 | 35.7% | 8-11 | 72.7% |

Deadball Rebounds: 3,0

 $\frac{Game\ Notes:}{Officials:\ Geraldine\ Smith,\ Pastor\ Torres,\ Ashlee}$ Goode

Start Time: 11:03 AM ET End Time: 12:53 PM ET Game Duration: 1:50 Neutral Court; Marist is the No. 1 seed and Saint Peter's is the No. 3 seed

| Score | 1st | 2nd | 3rd | 4th | TOT |
|-------|-----|-----|-----|-----|-----|
| STP | 5 | 14 | 5 | 6 | 30 |
| MAR | 20 | 12 | 19 | 18 | 69 |

| Points (This Period) | STP | MAR |
|----------------------|-------|-------|
| In the Paint | 4 | 12 |
| Off Turns | 7 | 4 |
| 2nd Chance | 7 | 0 |
| Fast Break | 0 | 0 |
| Bench | 7 | 0 |
| Per Poss | 0.933 | 0.800 |

Official Play-By-Play (3) Saint Peter's vs (1) Marist Second Quarter

Second Quarter March 13, 2021 at Jim Whelan Boardwalk Hall - Atlantic City, NJ



Period 2

Starters:

Saint Peter's: 0 SALAWU,BINTA (G); 1 THORNTON,TAIAH (G); 12 JAMES,AJIA (F); 15 CASTRO,SKY (F); 23 WILLIAMS,KENDREA (G); Marist: 2 BEST,ALLIE (G); 5 KENNEDY,TRINASIA (G); 10 WEIMAR,CAITLIN (F); 21 DUFFELL,WILLOW (F); 24 BARCELLO,SARAH (G);

| Time | VISITORS: Saint Peter's | Score | Margin | HOME: Marist |
|-------|--|-------|--------|--|
| 10:00 | | | | SUB OUT: DUFFELL, WILLOW |
| 10:00 | | | | SUB OUT: BARCELLO, SARAH |
| 10:00 | | | | SUB IN: KENNEDY, TRINASIA |
| 10:00 | | | | SUB IN: WEIMAR, CAITLIN |
| 09:43 | GOOD! 3PTR by MCQUEEN, TYARA | 20-8 | H 12 | |
| 09:43 | ASSIST by SALAWU, BINTA | | | |
| 09:14 | FOUL (PERSONAL) by THORNTON, TAIAH | | | |
| 09:02 | FOUL (PERSONAL) by CASTRO, SKY | | | |
| 09:01 | | | | TURNOVER (BADPASS) by BEST, ALLIE |
| 08:46 | MISSED LAYUP by ABRAHAM, TAYLOR | | | |
| 08:43 | | | | REBOUND (DEF) by WEIMAR, CAITLIN |
| 08:34 | | | | MISSED 3PTR by DEMEMBER-SHAZER, ZARIA |
| 08:27 | | | | REBOUND (OFF) by KRICK, KENDALL |
| 08:25 | | | | TURNOVER (BADPASS) by KRICK, KENDALL |
| 08:25 | STEAL by THORNTON, TAIAH | | | |
| 08:19 | MISSED LAYUP by THORNTON, TAIAH | | | |
| 08:17 | REBOUND (OFF) by THORNTON, TAIAH | | | |
| 08:14 | GOOD! 3PTR by SALAWU, BINTA | 20-11 | H 9 | |
| 08:09 | COOD: SI TIY BY GALAWO, BINTA | 20-11 | 113 | TURNOVER (LOSTBALL) by KENNEDY, TRINASIA |
| 08:09 | STEAL by SALAWILL DINTA | | | TORNOVER (LOSTBALL) BY REININEDT, TRINASIA |
| | STEAL by SALAWU, BINTA | | | FOUR (PERCONAL) to KRIOK KENDALI |
| 80:80 | | | | FOUL (PERSONAL) by KRICK, KENDALL |
| 08:08 | | | | SUB OUT: BEST, ALLIE |
| 08:08 | | | | SUB OUT: DEMEMBER-SHAZER, ZARIA |
| 80:80 | | | | SUB OUT: KRICK, KENDALL |
| 08:08 | | | | SUB IN: DUFFELL, WILLOW |
| 08:08 | | | | SUB IN: ELLISON, ANABEL |
| 80:80 | | | | SUB IN: BARCELLO, SARAH |
| 80:80 | SUB OUT: MCQUEEN, TYARA | | | |
| 80:80 | SUB IN: WILLIAMS, KENDREA | | | |
| 07:58 | SUB OUT: ABRAHAM, TAYLOR | | | |
| 07:58 | SUB IN: JAMES, AJIA | | | |
| 07:55 | MISSED JUMPER by JAMES, AJIA | | | |
| 07:55 | , | | | BLOCK by WEIMAR, CAITLIN |
| 07:51 | REBOUND (OFF) by THORNTON, TAIAH | | | 2200(ta) 112 |
| 07:49 | GOOD! JUMPER by THORNTON, TAIAH [PNT] | 20-13 | H 7 | |
| 07:20 | COOD. SOME EIR BY THORATTON, THE ATTEMPT | 20 10 | 117 | MISSED JUMPER by WEIMAR, CAITLIN |
| 07:17 | | | | REBOUND (OFF) by DUFFELL, WILLOW |
| 07:16 | | | | MISSED LAYUP by DUFFELL, WILLOW |
| 07:16 | BLOCK by CASTRO, SKY | | | MISSED LATOR BY DOFFELL, WILLOW |
| | REBOUND (DEF) by WILLIAMS, KENDREA | | | |
| 07:12 | , , , | | | |
| 07:05 | TURNOVER (OUTOFBOUNDS) by JAMES, AJIA | | | OUR OUT FLUCON ANAPEL |
| 07:05 | | | | SUB OUT: ELLISON, ANABEL |
| 07:05 | | | | SUB IN: BEST, ALLIE |
| 07:05 | SUB OUT: THORNTON, TAIAH | | | |
| 07:05 | SUB IN: MCQUEEN, TYARA | | | |
| 06:47 | FOUL (PERSONAL) by JAMES, AJIA | | | |
| 06:36 | | | | TURNOVER (LOSTBALL) by DUFFELL, WILLOW |
| 06:36 | STEAL by SALAWU, BINTA | | | |
| 06:26 | GOOD! JUMPER by JAMES, AJIA | 20-15 | H 5 | |
| 06:26 | ASSIST by SALAWU, BINTA | | | |
| 06:00 | | | | MISSED LAYUP by KENNEDY, TRINASIA |
| 05:58 | REBOUND (DEF) by JAMES, AJIA | | | |
| 05:54 | TURNOVER (TRAVEL) by CASTRO, SKY | | | |
| 05:54 | SUB OUT: CASTRO, SKY | | | |
| 05:54 | SUB IN: ABRAHAM, TAYLOR | | | |
| | OOD IN. ADIAHAN, TATLON | 22.45 | LI 7 | COOD! AVUD by MEIMAD CAITUR |
| 05:41 | | 22-15 | H 7 | GOOD! LAYUP by WEIMAR, CAITLIN |
| 05:41 | MICOED HIMPED by JAMES A WA | | | ASSIST by BEST, ALLIE |
| 05:09 | MISSED JUMPER by JAMES, AJIA | | | |
| 05:05 | REBOUND (OFF) by SALAWU, BINTA | | | |
| 05:00 | MISSED LAYUP by SALAWU, BINTA | | | |
| 04:57 | REBOUND (OFF) by ABRAHAM, TAYLOR | | | |
| 04:56 | GOOD! LAYUP by ABRAHAM, TAYLOR | 22-17 | H 5 | |
| 04:39 | | 24-17 | H 7 | GOOD! LAYUP by DUFFELL, WILLOW |
| 04:39 | | | | ASSIST by BARCELLO, SARAH |
| 04.00 | | | | |

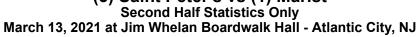
| Time | VISITORS: Saint Peter's | Score | Margin | HOME: Marist |
|-------|--|-------|--------|---|
| 04:20 | ASSIST by JAMES, AJIA | | | |
| 04:06 | | | | TURNOVER (BADPASS) by KENNEDY, TRINASIA |
| 04:05 | | | | |
| 03:54 | MISSED 3PTR by WILLIAMS, KENDREA | | | |
| 03:51 | | | | REBOUND (DEF) by TEAM |
| 03:28 | | 26-19 | H 7 | GOOD! LAYUP by BARCELLO, SARAH |
| 03:28 | | | | ASSIST by DUFFELL, WILLOW |
| 03:02 | TURNOVER (BADPASS) by ABRAHAM, TAYLOR | | | · |
| 03:02 | | | | STEAL by BARCELLO, SARAH |
| 02:37 | | 28-19 | H 9 | GOOD! LAYUP by DUFFELL, WILLOW |
| 02:37 | | | | ASSIST by WEIMAR, CAITLIN |
| 02:16 | MISSED LAYUP by SALAWU, BINTA | | | |
| 02:13 | REBOUND (OFF) by ABRAHAM, TAYLOR | | | |
| 02:08 | MISSED 3PTR by MCQUEEN, TYARA | | | |
| 02:05 | | | | REBOUND (DEF) by DUFFELL, WILLOW |
| 01:48 | | 30-19 | H 11 | GOOD! JUMPER by WEIMAR, CAITLIN |
| 01:48 | | | | ASSIST by DUFFELL, WILLOW |
| 01:23 | MISSED LAYUP by ABRAHAM, TAYLOR | | | |
| 01:20 | | | | REBOUND (DEF) by WEIMAR, CAITLIN |
| 01:05 | | | | MISSED JUMPER by DUFFELL, WILLOW |
| 01:02 | REBOUND (DEF) by JAMES, AJIA | | | |
| 00:52 | MISSED 3PTR by ABRAHAM, TAYLOR | | | |
| 00:49 | | | | REBOUND (DEF) by DUFFELL, WILLOW |
| 00:34 | | 32-19 | H 13 | GOOD! LAYUP by DUFFELL, WILLOW |
| 00:34 | | | | ASSIST by BEST, ALLIE |
| 00:33 | TIMEOUT 30SEC | | | |
| 00:33 | SUB OUT: SALAWU, BINTA | | | |
| 00:33 | SUB OUT: ABRAHAM, TAYLOR | | | |
| 00:33 | SUB IN: THORNTON, TAIAH | | | |
| 00:33 | SUB IN: CASTRO, SKY | | | |
| 00:08 | TURNOVER (LOSTBALL) by THORNTON, TAIAH | | | |
| 00:08 | SUB OUT: THORNTON, TAIAH | | | |
| 00:08 | SUB IN: SALAWU, BINTA | | | |
| 00:00 | | | | MISSED JUMPER by BEST, ALLIE |
| 00:00 | | | | REBOUND (OFF) by TEAM |

Saint Peter's 19, Marist 32

| Points (This Period) | STP | MAR |
|----------------------|---------------|---------------|
| In the Paint | 4 | 12 |
| Off Turns | 7 | 4 |
| 2nd Chance | 7 | 0 |
| Fast Break | 0 | 0 |
| Bench | 7 | 0 |
| Per Poss | 0.933 6/15 | 0.800 6/15 |

Official Box Score (3) Saint Peter's vs (1) Ma

(3) Saint Peter's vs (1) Marist





Saint Peter's 11

| No. | Player | S | Pts | FG | 3FG | FT | OR | DR | TR | PF | Α | TO | Blk | Stl | Min | +/- |
|-----|--------------------|---|-----|------|-----|-----|----|----|----|----|---|----|-----|-----|-----|-----|
| 00 | SALAWU, BINTA | G | 0 | 0-0 | 0-0 | 0-0 | 0 | 1 | 1 | 0 | 0 | 1 | 0 | 0 | 10 | -14 |
| 01 | THORNTON, TAIAH | G | 0 | 0-4 | 0-1 | 0-0 | 1 | 0 | 1 | 3 | 1 | 1 | 0 | 0 | 9 | -18 |
| 02 | MCQUEEN, TYARA | G | 0 | 0-1 | 0-1 | 0-0 | 0 | 1 | 1 | 2 | 0 | 2 | 0 | 0 | 11 | -12 |
| 03 | O'NEIL, NICKELLE | G | 0 | 0-0 | 0-0 | 0-0 | 1 | 1 | 2 | 1 | 0 | 0 | 0 | 0 | 5 | -5 |
| 11 | KUHL, RACHEL | G | 0 | 0-6 | 0-3 | 0-0 | 2 | 1 | 3 | 0 | 2 | 1 | 0 | 0 | 11 | -10 |
| 12 | JAMES, AJIA | F | 4 | 1-1 | 0-0 | 2-2 | 1 | 0 | 1 | 1 | 0 | 0 | 0 | 0 | 5 | -6 |
| 14 | ABRAHAM, TAYLOR | F | 0 | 0-2 | 0-0 | 0-0 | 0 | 0 | 0 | 0 | 1 | 0 | 0 | 0 | 9 | -14 |
| 15 | CASTRO, SKY | F | 3 | 1-2 | 0-0 | 1-2 | 0 | 4 | 4 | 1 | 0 | 1 | 0 | 1 | 14 | -20 |
| 20 | IKENASIO, VICTORIA | F | 4 | 2-5 | 0-1 | 0-2 | 1 | 0 | 1 | 2 | 0 | 1 | 0 | 0 | 6 | -6 |
| 23 | WILLIAMS, KENDREA | G | 0 | 0-3 | 0-1 | 0-0 | 0 | 0 | 0 | 1 | 0 | 0 | 0 | 0 | 9 | -13 |
| 24 | CLARK, JENNA | F | 0 | 0-1 | 0-0 | 0-0 | 0 | 2 | 2 | 0 | 0 | 0 | 0 | 0 | 5 | -6 |
| 33 | MOORE, GIAH | F | 0 | 0-2 | 0-1 | 0-0 | 0 | 0 | 0 | 0 | 0 | 0 | 0 | 0 | 6 | -6 |
| | TEAM | | 0 | 0-0 | 0-0 | 0-0 | 2 | 0 | 2 | 0 | 0 | 0 | 0 | 0 | 0 | |
| | TOTALS | | 11 | 4-27 | 0-8 | 3-6 | 8 | 10 | 18 | 11 | 4 | 7 | 0 | 1 | 100 | |

| Shooting By Period Period | FG | FG% | 3FG | 3FG% | FT | FT% |
|---------------------------|-------|-------|------|-------|-----|-------|
| 3rd Qtr | 1-8 | 13% | 0-2 | 00% | 3-4 | 75% |
| 4th Qtr | 3-19 | 16% | 0-6 | 00% | 0-2 | 00% |
| 2nd Half | 4-27 | 15% | 0-8 | 00% | 3-6 | 50% |
| Game | 11-53 | 20.8% | 3-17 | 17.6% | 5-8 | 62 5% |

Deadball Rebounds: 1,0 Last FG Half: STP 4th-02:44

Marist 37

| No. | Player | S | Pts | FG | 3FG | FT | OR | DR | TR | PF | Α | TO | Blk | Stl | Min | +/- |
|-----|------------------------|---|-----|-------|-----|------|----|----|----|----|---|----|-----|-----|-----|-----|
| 02 | BEST, ALLIE | G | 6 | 2-2 | 2-2 | 0-0 | 0 | 0 | 0 | 0 | 2 | 1 | 0 | 1 | 13 | 20 |
| 04 | WAX, EMMA | G | 5 | 2-3 | 1-1 | 0-0 | 0 | 0 | 0 | 1 | 0 | 0 | 0 | 1 | 5 | 6 |
| 05 | KENNEDY, TRINASIA | G | 0 | 0-3 | 0-1 | 0-0 | 0 | 1 | 1 | 1 | 1 | 1 | 0 | 1 | 15 | 21 |
| 10 | WEIMAR, CAITLIN | F | 2 | 1-2 | 0-0 | 0-0 | 0 | 2 | 2 | 1 | 1 | 0 | 3 | 1 | 12 | 18 |
| 13 | BONILLA, JULIANNA | G | 1 | 0-0 | 0-0 | 1-2 | 0 | 1 | 1 | 0 | 2 | 2 | 0 | 0 | 5 | 5 |
| 14 | FOX, ERIN | F | 0 | 0-0 | 0-0 | 0-0 | 0 | 1 | 1 | 0 | 0 | 0 | 0 | 0 | 5 | 5 |
| 20 | DEMEMBER-SHAZER, ZARIA | F | 0 | 0-0 | 0-0 | 0-0 | 0 | 1 | 1 | 1 | 0 | 0 | 1 | 0 | 5 | 1 |
| 21 | DUFFELL, WILLOW | F | 9 | 4-6 | 0-0 | 1-2 | 2 | 4 | 6 | 1 | 2 | 1 | 0 | 2 | 12 | 22 |
| 22 | ELLISON, ANABEL | G | 4 | 1-2 | 0-0 | 2-3 | 0 | 1 | 1 | 0 | 0 | 0 | 0 | 0 | 7 | 6 |
| 24 | BARCELLO, SARAH | G | 5 | 2-3 | 0-0 | 1-1 | 0 | 0 | 0 | 0 | 1 | 0 | 0 | 0 | 7 | 12 |
| 32 | BAILEY, SAMANTHA | F | 0 | 0-1 | 0-1 | 0-0 | 1 | 0 | 1 | 1 | 0 | 0 | 0 | 0 | 5 | 6 |
| 33 | KRICK, KENDALL | G | 5 | 1-3 | 1-1 | 2-2 | 0 | 3 | 3 | 0 | 0 | 0 | 0 | 0 | 8 | 8 |
| | TEAM | | 0 | 0-0 | 0-0 | 0-0 | 0 | 3 | 3 | 0 | 0 | 1 | 0 | 0 | 0 | |
| | TOTALS | | 37 | 13-25 | 4-6 | 7-10 | 3 | 17 | 20 | 6 | 9 | 6 | 4 | 6 | 100 | |

| Shooting By Period Period | FG | FG% | 3FG | 3FG% | FT | FT% |
|---------------------------|-------|-------|------|-------|------|-------|
| 3rd Qtr | 7-14 | 50% | 2-3 | 67% | 3-3 | 100% |
| 4th Qtr | 6-11 | 55% | 2-3 | 67% | 4-7 | 57% |
| 2nd Half | 13-25 | 52% | 4-6 | 67% | 7-10 | 70% |
| Game | 28-57 | 49.1% | 5-14 | 35.7% | 8-11 | 72.7% |

Deadball Rebounds: 3,0 Last FG Half: MAR 4th-01:17

<u>Game Notes:</u>
Officials: Geraldine Smith, Pastor Torres, Ashlee Goode

| Start Time: 11:03 AM ET |
|-------------------------|
| End Time: 12:53 PM ET |
| Game Duration: 1:50 |
| Neutral Court: |

| ricultal Court, | | | |
|-------------------|---------------|-----------------|-----------|
| Marist is the No. | 1 seed and Sa | aint Peter's is | the No. 3 |
| eaad | | | |

| Score | 1st | 2nd | 3rd | 4th | TOT |
|-------|-----|-----|-----|-----|-----|
| STP | 5 | 14 | 5 | 6 | 30 |
| MAR | 20 | 12 | 19 | 18 | 69 |

| Points from (This Period) | STP | MAR |
|---------------------------|-----|-----|
| In the Paint | 6 | 18 |
| Off Turns | 2 | 12 |
| 2nd Chance | 6 | 0 |
| Fast Break | 2 | 4 |
| Bench | 4 | 15 |

Official Box Score (3) Saint Peter's vs (1) Marist

Third Quarter Statistics Only



March 13, 2021 at Jim Whelan Boardwalk Hall - Atlantic City, NJ

Saint Peter's 11

| No. Player | S | Pts | FG | 3FG | FT | OR | DR | TR | PF | Α | TO | Blk | Stl | Min | +/- |
|-----------------------|-----|-----|-----|-----|-----|----|----|----|----|---|----|-----|-----|-----|-----|
| 00 SALAWU, BINTA | G | 0 | 0-0 | 0-0 | 0-0 | 0 | 1 | 1 | 0 | 0 | 1 | 0 | 0 | 10 | -14 |
| 01 THORNTON, TAIAH | G | 0 | 0-2 | 0-1 | 0-0 | 0 | 0 | 0 | 2 | 0 | 1 | 0 | 0 | 5 | -12 |
| 12 JAMES, AJIA | F | 2 | 0-0 | 0-0 | 2-2 | 1 | 0 | 1 | 1 | 0 | 0 | 0 | 0 | 1 | 0 |
| 15 CASTRO, SKY | F | 3 | 1-1 | 0-0 | 1-2 | 0 | 3 | 3 | 1 | 0 | 1 | 0 | 1 | 10 | -14 |
| 23 WILLIAMS, KENDREA | . G | 0 | 0-1 | 0-0 | 0-0 | 0 | 0 | 0 | 0 | 0 | 0 | 0 | 0 | 4 | -7 |
| 02 MCQUEEN, TYARA | G | 0 | 0-0 | 0-0 | 0-0 | 0 | 0 | 0 | 1 | 0 | 1 | 0 | 0 | 6 | -7 |
| 03 O'NEIL, NICKELLE | G | 0 | 0-0 | 0-0 | 0-0 | 0 | 0 | 0 | 0 | 0 | 0 | 0 | 0 | 0 | 2 |
| 11 KUHL, RACHEL | G | 0 | 0-2 | 0-1 | 0-0 | 0 | 1 | 1 | 0 | 0 | 0 | 0 | 0 | 5 | -4 |
| 14 ABRAHAM, TAYLOR | F | 0 | 0-2 | 0-0 | 0-0 | 0 | 0 | 0 | 0 | 1 | 0 | 0 | 0 | 9 | -14 |
| 20 IKENASIO, VICTORIA | F | 0 | 0-0 | 0-0 | 0-0 | 0 | 0 | 0 | 0 | 0 | 0 | 0 | 0 | 0 | 0 |
| 24 CLARK, JENNA | F | 0 | 0-0 | 0-0 | 0-0 | 0 | 0 | 0 | 0 | 0 | 0 | 0 | 0 | 0 | 0 |
| 33 MOORE, GIAH | F | 0 | 0-0 | 0-0 | 0-0 | 0 | 0 | 0 | 0 | 0 | 0 | 0 | 0 | 0 | 0 |
| TEAM | | | | | | 0 | 0 | 0 | 0 | | 0 | | | | |
| TOTALS | | 5 | 1-8 | 0-2 | 3-4 | 1 | 5 | 6 | 5 | 1 | 4 | 0 | 1 | 50 | |

Shooting By Period Period FG FG% 3FG 3FG% FT% 0-0 0-0 0% 2nd Half 0-0 0% 0% Game 20.8% 3-17 17.6% 5-8 62.5% 11-53

Deadball Rebounds: 1,0

Marist 37

| No. | Player | S | Pts | FG | 3FG | FT | OR | DR | TR | PF | Α | TO | Blk | Stl | Min | +/- |
|-----|------------------------|---|-----|------|-----|-----|----|----|----|----|---|----|-----|-----|-----|-----|
| 02 | BEST, ALLIE | G | 3 | 1-1 | 1-1 | 0-0 | 0 | 0 | 0 | 0 | 2 | 1 | 0 | 1 | 9 | 14 |
| 05 | KENNEDY, TRINASIA | G | 0 | 0-3 | 0-1 | 0-0 | 0 | 0 | 0 | 0 | 1 | 0 | 0 | 1 | 10 | 14 |
| 10 | WEIMAR, CAITLIN | F | 2 | 1-1 | 0-0 | 0-0 | 0 | 1 | 1 | 1 | 1 | 0 | 1 | 0 | 7 | 12 |
| 21 | DUFFELL, WILLOW | F | 4 | 2-4 | 0-0 | 0-0 | 2 | 4 | 6 | 1 | 2 | 1 | 0 | 2 | 10 | 14 |
| 24 | BARCELLO, SARAH | G | 5 | 2-3 | 0-0 | 1-1 | 0 | 0 | 0 | 0 | 1 | 0 | 0 | 0 | 7 | 12 |
| 04 | WAX, EMMA | G | 0 | 0-0 | 0-0 | 0-0 | 0 | 0 | 0 | 0 | 0 | 0 | 0 | 0 | 0 | 0 |
| 13 | BONILLA, JULIANNA | G | 0 | 0-0 | 0-0 | 0-0 | 0 | 0 | 0 | 0 | 0 | 0 | 0 | 0 | 0 | 0 |
| 14 | FOX, ERIN | F | 0 | 0-0 | 0-0 | 0-0 | 0 | 0 | 0 | 0 | 0 | 0 | 0 | 0 | 0 | 0 |
| 20 | DEMEMBER-SHAZER, ZARIA | F | 0 | 0-0 | 0-0 | 0-0 | 0 | 0 | 0 | 1 | 0 | 0 | 1 | 0 | 3 | 2 |
| 22 | ELLISON, ANABEL | G | 0 | 0-0 | 0-0 | 0-0 | 0 | 0 | 0 | 0 | 0 | 0 | 0 | 0 | 1 | 0 |
| 32 | BAILEY, SAMANTHA | F | 0 | 0-0 | 0-0 | 0-0 | 0 | 0 | 0 | 0 | 0 | 0 | 0 | 0 | 0 | 0 |
| 33 | KRICK, KENDALL | G | 5 | 1-2 | 1-1 | 2-2 | 0 | 1 | 1 | 0 | 0 | 0 | 0 | 0 | 3 | 2 |
| | TEAM | | | | | | 0 | 1 | 1 | 0 | | 0 | | | | |
| | TOTALS | | 19 | 7-14 | 2-3 | 3-3 | 2 | 7 | 9 | 3 | 7 | 2 | 2 | 4 | 50 | |

Shooting By Period **Period** FG FG% 3FG 3FG% FT FT% 2nd Half 0-0 0% 0-0 0% 0-0 0% 28-57 49.1% 5-14 35.7% 8-11 72.7% Game

Deadball Rebounds: 3,0

Game Notes:
Officials: Geraldine Smith, Pastor Torres, Ashlee

Start Time: 11:03 AM ET
End Time: 12:53 PM ET
Game Duration: 1:50
Neutral Court;
Marist is the No. 1 seed and Saint Peter's is the No. 3
seed

| Score | 1st | 2nd | 3rd | 4th | TOT |
|-------|-----|-----|-----|-----|-----|
| STP | 5 | 14 | 5 | 6 | 30 |
| MAR | 20 | 12 | 19 | 18 | 69 |

| Politis (Tills Period) | SIF | IVIAR |
|------------------------|---------------|---------------|
| In the Paint | 2 | 10 |
| Off Turns | 2 | 4 |
| 2nd Chance | 2 | 0 |
| Fast Break | 0 | 2 |
| Bench | 0 | 5 |
| Per Poss | 0.385 3/13 | 1.267 9/15 |

Official Play-By-Play (3) Saint Peter's vs (1) Marist Third Quarter



March 13, 2021 at Jim Whelan Boardwalk Hall - Atlantic City, NJ

Period 3 Starters:

Saint Peter's: 0 SALAWU,BINTA (G); 1 THORNTON,TAIAH (G); 12 JAMES,AJIA (F); 15 CASTRO,SKY (F); 23 WILLIAMS,KENDREA (G); Marist: 2 BEST,ALLIE (G); 5 KENNEDY,TRINASIA (G); 10 WEIMAR,CAITLIN (F); 21 DUFFELL,WILLOW (F); 24 BARCELLO,SARAH (G);

| Time | VISITORS: Saint Peter's | Score | Margin | HOME: Marist |
|-------|--|-------|--------|--|
| 10:00 | SUB OUT: MCQUEEN, TYARA | | | |
| 10:00 | SUB IN: THORNTON, TAIAH | | | |
| 09:41 | FOUL (PERSONAL) by JAMES, AJIA | | | |
| 09:29 | | | | MISSED 3PTR by KENNEDY, TRINASIA |
| 09:25 | | | | REBOUND (OFF) by DUFFELL, WILLOW |
| 09:17 | | | | TURNOVER (BADPASS) by BEST, ALLIE |
| 09:17 | STEAL by CASTRO, SKY | | | |
| 09:16 | | | | FOUL (PERSONAL) by DUFFELL, WILLOW |
| 09:16 | SUB OUT: JAMES, AJIA | | | |
| 09:16 | SUB IN: ABRAHAM, TAYLOR | | | |
| 08:51 | GOOD! LAYUP by CASTRO, SKY | 32-21 | H 11 | |
| 08:51 | ASSIST by ABRAHAM, TAYLOR | | | |
| 08:37 | | 34-21 | H 13 | GOOD! LAYUP by BARCELLO, SARAH |
| 08:37 | | | | ASSIST by DUFFELL, WILLOW |
| 08:37 | FOUL (PERSONAL) by THORNTON, TAIAH | | | |
| 08:37 | | 35-21 | H 14 | GOOD! FT by BARCELLO, SARAH |
| 08:23 | TURNOVER (LOSTBALL) by CASTRO, SKY | | | • |
| 08:23 | | | | STEAL by BEST, ALLIE |
| 08:00 | | | | TURNOVER (BADPASS) by DUFFELL, WILLOW |
| 07:43 | MISSED 3PTR by THORNTON, TAIAH | | | |
| 07:39 | | | | REBOUND (DEF) by WEIMAR, CAITLIN |
| 07:25 | | 37-21 | H 16 | GOOD! LAYUP by BARCELLO, SARAH |
| 07:25 | | 01-21 | 1110 | ASSIST by WEIMAR, CAITLIN |
| 07:08 | MISSED LAYUP by WILLIAMS, KENDREA | | | AGGIGT BY WEINIAK, CAITEIN |
| 07:08 | WIGGED LATOF BY WILLIAMS, RENDREA | | | BLOCK by WEIMAR, CAITLIN |
| | | | | |
| 07:03 | | 20.24 | 11.40 | REBOUND (DEF) by DUFFELL, WILLOW |
| 06:50 | | 39-21 | H 18 | GOOD! LAYUP by DUFFELL, WILLOW |
| 06:50 | MICOED HIMDER L. THORNTON TAKEL | | | ASSIST by BARCELLO, SARAH |
| 06:24 | MISSED JUMPER by THORNTON, TAIAH | | | |
| 06:20 | | | | REBOUND (DEF) by DUFFELL, WILLOW |
| 06:11 | | 41-21 | H 20 | GOOD! LAYUP by DUFFELL, WILLOW |
| 06:11 | | | | ASSIST by BEST, ALLIE |
| 06:11 | TIMEOUT 30SEC | | | |
| 06:11 | | | | |
| 06:11 | SUB OUT: WILLIAMS, KENDREA | | | |
| 06:11 | SUB IN: MCQUEEN, TYARA | | | |
| 06:00 | FOUL (PERSONAL) by CASTRO, SKY | | | |
| 05:39 | | 44-21 | H 23 | GOOD! 3PTR by BEST, ALLIE |
| 05:39 | | | | ASSIST by DUFFELL, WILLOW |
| 05:20 | TURNOVER (LOSTBALL) by THORNTON, TAIAH | | | |
| 05:20 | | | | STEAL by KENNEDY, TRINASIA |
| 05:20 | FOUL (PERSONAL) by THORNTON, TAIAH | | | |
| 05:20 | SUB OUT: THORNTON, TAIAH | | | |
| 05:20 | SUB IN: KUHL, RACHEL | | | |
| 05:03 | | 46-21 | H 25 | GOOD! LAYUP by WEIMAR, CAITLIN |
| 05:03 | | | | ASSIST by KENNEDY, TRINASIA |
| 04:44 | MISSED JUMPER by ABRAHAM, TAYLOR | | | • |
| 04:40 | i i | | | REBOUND (DEF) by DUFFELL, WILLOW |
| 04:18 | | | | MISSED JUMPER by KENNEDY, TRINASIA |
| 04:14 | REBOUND (DEF) by KUHL, RACHEL | | | |
| 03:49 | TURNOVER (LOSTBALL) by MCQUEEN, TYARA | | | |
| 03:49 | | | | STEAL by DUFFELL, WILLOW |
| 03:34 | | | | MISSED JUMPER by BARCELLO, SARAH |
| 03:30 | REBOUND (DEF) by CASTRO, SKY | | | WILOULD GOIVIT LIX BY BANGLELO, SARATT |
| 03:05 | NEDOUND (DEI) DY CACTRO, ORT | | | FOUL (PERSONAL) by WEIMAR, CAITLIN |
| | | | | FOUL (FERSONAL) BY WEIMAR, CAITLIN |
| 03:05 | | | | OUD OUT MEMAR CALTUR |
| 03:05 | | | | SUB OUT: WEIMAR, CAITLIN |
| 03:05 | | | | SUB OUT: BARCELLO, SARAH |
| 03:05 | | | | SUB IN: DEMEMBER-SHAZER, ZARIA |
| 03:05 | | | | SUB IN: KRICK, KENDALL |
| 03:05 | GOOD! FT by CASTRO, SKY | 46-22 | H 24 | |
| 03:05 | MISSED FT by CASTRO, SKY | | | |
| 03:04 | | | | REBOUND (DEF) by DUFFELL, WILLOW |
| 02:37 | | | | MISSED JUMPER by KENNEDY, TRINASIA |
| | REBOUND (DEF) by CASTRO, SKY | | | |

| Time | VISITORS: Saint Peter's | Score | Margin | HOME: Marist |
|-------|-------------------------------------|-------|--------|---|
| 02:14 | MISSED 3PTR by KUHL, RACHEL | | | |
| 02:12 | | | | REBOUND (DEF) by TEAM |
| 01:44 | | 49-22 | H 27 | GOOD! 3PTR by KRICK, KENDALL |
| 01:44 | | | | ASSIST by BEST, ALLIE |
| 01:11 | MISSED JUMPER by ABRAHAM, TAYLOR | | | |
| 01:11 | | | | BLOCK by DEMEMBER-SHAZER, ZARIA |
| 01:06 | | | | REBOUND (DEF) by KRICK, KENDALL |
| 00:55 | | | | MISSED LAYUP by DUFFELL, WILLOW |
| 00:52 | | | | REBOUND (OFF) by DUFFELL, WILLOW |
| 00:51 | | | | SUB OUT: BEST, ALLIE |
| 00:51 | | | | SUB IN: ELLISON, ANABEL |
| 00:48 | | | | MISSED JUMPER by DUFFELL, WILLOW |
| 00:43 | REBOUND (DEF) by SALAWU, BINTA | | | |
| 00:29 | TURNOVER (BADPASS) by SALAWU, BINTA | | | |
| 00:29 | | | | STEAL by DUFFELL, WILLOW |
| 00:24 | FOUL (PERSONAL) by MCQUEEN, TYARA | | | |
| 00:24 | | | | SUB OUT: KENNEDY, TRINASIA |
| 00:24 | | | | SUB IN: WAX, EMMA |
| 00:24 | SUB OUT: SALAWU, BINTA | | | |
| 00:24 | SUB OUT: ABRAHAM, TAYLOR | | | |
| 00:24 | SUB IN: THORNTON, TAIAH | | | |
| 00:24 | SUB IN: JAMES, AJIA | | | |
| 00:24 | | 50-22 | H 28 | GOOD! FT by KRICK, KENDALL [FB] |
| 00:24 | | 51-22 | H 29 | GOOD! FT by KRICK, KENDALL [FB] |
| 00:13 | MISSED JUMPER by KUHL, RACHEL | | | |
| 00:11 | | | | FOUL (PERSONAL) by DEMEMBER-SHAZER, ZARIA |
| 00:11 | SUB OUT: THORNTON, TAIAH | | | |
| 00:11 | SUB IN: O'NEIL, NICKELLE | | | |
| 00:11 | GOOD! FT by JAMES, AJIA | 51-23 | H 28 | |
| 00:11 | GOOD! FT by JAMES, AJIA | 51-24 | H 27 | |
| 00:10 | REBOUND (OFF) by JAMES, AJIA | | | |
| 00:00 | | | | MISSED JUMPER by KRICK, KENDALL |
| 00:00 | REBOUND (DEF) by CASTRO, SKY | | | |

Saint Peter's 24, Marist 51

| Points (This Period) | STP | MAR |
|----------------------|---------------|---------------|
| In the Paint | 2 | 10 |
| Off Turns | 2 | 4 |
| 2nd Chance | 2 | 0 |
| Fast Break | 0 | 2 |
| Bench | 0 | 5 |
| Per Poss | 0.385 3/13 | 1.267 9/15 |

Official Box Score (3) Saint Peter's vs (1) Marist

Fourth Quarter Statistics Only March 13, 2021 at Jim Whelan Boardwalk Hall - Atlantic City, NJ



Saint Peter's 6

| No. | Player | S | Pts | FG | 3FG | FT | OR | DR | TR | PF | Α | TO | Blk | Stl | Min | +/- |
|-----|--------------------|---|-----|------|-----|-----|----|----|----|----|---|----|-----|-----|-----|-----|
| 00 | SALAWU, BINTA | G | 0 | 0-0 | 0-0 | 0-0 | 0 | 0 | 0 | 0 | 0 | 0 | 0 | 0 | 0 | 0 |
| 01 | THORNTON, TAIAH | G | 0 | 0-2 | 0-0 | 0-0 | 1 | 0 | 1 | 1 | 1 | 0 | 0 | 0 | 4 | -6 |
| 12 | JAMES, AJIA | F | 2 | 1-1 | 0-0 | 0-0 | 0 | 0 | 0 | 0 | 0 | 0 | 0 | 0 | 4 | -6 |
| 15 | CASTRO, SKY | F | 0 | 0-1 | 0-0 | 0-0 | 0 | 1 | 1 | 0 | 0 | 0 | 0 | 0 | 4 | -6 |
| 23 | WILLIAMS, KENDREA | G | 0 | 0-2 | 0-1 | 0-0 | 0 | 0 | 0 | 1 | 0 | 0 | 0 | 0 | 5 | -6 |
| 02 | MCQUEEN, TYARA | G | 0 | 0-1 | 0-1 | 0-0 | 0 | 1 | 1 | 1 | 0 | 1 | 0 | 0 | 5 | -5 |
| 03 | O'NEIL, NICKELLE | G | 0 | 0-0 | 0-0 | 0-0 | 1 | 1 | 2 | 1 | 0 | 0 | 0 | 0 | 5 | -7 |
| 11 | KUHL, RACHEL | G | 0 | 0-4 | 0-2 | 0-0 | 2 | 0 | 2 | 0 | 2 | 1 | 0 | 0 | 6 | -6 |
| 14 | ABRAHAM, TAYLOR | F | 0 | 0-0 | 0-0 | 0-0 | 0 | 0 | 0 | 0 | 0 | 0 | 0 | 0 | 0 | 0 |
| 20 | IKENASIO, VICTORIA | F | 4 | 2-5 | 0-1 | 0-2 | 1 | 0 | 1 | 2 | 0 | 1 | 0 | 0 | 6 | -6 |
| 24 | CLARK, JENNA | F | 0 | 0-1 | 0-0 | 0-0 | 0 | 2 | 2 | 0 | 0 | 0 | 0 | 0 | 5 | -6 |
| 33 | MOORE, GIAH | F | 0 | 0-2 | 0-1 | 0-0 | 0 | 0 | 0 | 0 | 0 | 0 | 0 | 0 | 6 | -6 |
| | TEAM | | | | | | 2 | 0 | 2 | 0 | | 0 | | | | |
| | TOTALS | | 6 | 3-19 | 0-6 | 0-2 | 7 | 5 | 12 | 6 | 3 | 3 | 0 | 0 | 50 | |

Shooting By Period **Period** FG FG% 3FG 3FG% FT% 11-53 3-17 5-8 62.5% Game 20.8% 17.6%

Deadball Rebounds: 1,0

Marist 18

| No. | Player | S | Pts | FG | 3FG | FT | OR | DR | TR | PF | Α | TO | Blk | Stl | Min | +/- |
|-----|------------------------|---|-----|------|-----|-----|----|----|----|----|---|----|-----|-----|-----|-----|
| 02 | BEST, ALLIE | G | 3 | 1-1 | 1-1 | 0-0 | 0 | 0 | 0 | 0 | 0 | 0 | 0 | 0 | 4 | 6 |
| 05 | KENNEDY, TRINASIA | G | 0 | 0-0 | 0-0 | 0-0 | 0 | 1 | 1 | 1 | 0 | 1 | 0 | 0 | 5 | 7 |
| 10 | WEIMAR, CAITLIN | F | 0 | 0-1 | 0-0 | 0-0 | 0 | 1 | 1 | 0 | 0 | 0 | 2 | 1 | 5 | 6 |
| 21 | DUFFELL, WILLOW | F | 5 | 2-2 | 0-0 | 1-2 | 0 | 0 | 0 | 0 | 0 | 0 | 0 | 0 | 2 | 8 |
| 24 | BARCELLO, SARAH | G | 0 | 0-0 | 0-0 | 0-0 | 0 | 0 | 0 | 0 | 0 | 0 | 0 | 0 | 0 | 0 |
| 04 | WAX, EMMA | G | 5 | 2-3 | 1-1 | 0-0 | 0 | 0 | 0 | 1 | 0 | 0 | 0 | 1 | 5 | 6 |
| 13 | BONILLA, JULIANNA | G | 1 | 0-0 | 0-0 | 1-2 | 0 | 1 | 1 | 0 | 2 | 2 | 0 | 0 | 5 | 5 |
| 14 | FOX, ERIN | F | 0 | 0-0 | 0-0 | 0-0 | 0 | 1 | 1 | 0 | 0 | 0 | 0 | 0 | 5 | 5 |
| 20 | DEMEMBER-SHAZER, ZARIA | F | 0 | 0-0 | 0-0 | 0-0 | 0 | 1 | 1 | 0 | 0 | 0 | 0 | 0 | 2 | -1 |
| 22 | ELLISON, ANABEL | G | 4 | 1-2 | 0-0 | 2-3 | 0 | 1 | 1 | 0 | 0 | 0 | 0 | 0 | 6 | 6 |
| 32 | BAILEY, SAMANTHA | F | 0 | 0-1 | 0-1 | 0-0 | 1 | 0 | 1 | 1 | 0 | 0 | 0 | 0 | 5 | 6 |
| 33 | KRICK, KENDALL | G | 0 | 0-1 | 0-0 | 0-0 | 0 | 2 | 2 | 0 | 0 | 0 | 0 | 0 | 5 | 6 |
| | TEAM | | | | | | 0 | 2 | 2 | 0 | | 1 | | | | |
| | TOTALS | | 18 | 6-11 | 2-3 | 4-7 | 1 | 10 | 11 | 3 | 2 | 4 | 2 | 2 | 50 | |

Shooting By Period Period FG FG% 3FG 3FG% FT FT% 28-57 72.7% Game 49.1% 35.7%

Deadball Rebounds: 3,0

<u>Game Notes:</u>
Officials: **Geraldine Smith, Pastor Torres, Ashlee** Goode

Start Time: 11:03 AM ET End Time: 12:53 PM ET Game Duration: 1:50

Neutral Court;
Marist is the No. 1 seed and Saint Peter's is the No. 3

seed

| Score | 1st | 2nd | 3rd | 4th | TOT |
|-------|-----|-----|-----|-----|-----|
| STP | 5 | 14 | 5 | 6 | 30 |
| MAR | 20 | 12 | 19 | 18 | 69 |

| Points (This Period) | STP | MAR |
|----------------------|---------------|---------------|
| In the Paint | 4 | 8 |
| Off Turns | 0 | 8 |
| 2nd Chance | 4 | 0 |
| Fast Break | 2 | 2 |
| Bench | 4 | 10 |
| Per Poss | 0.375 3/16 | 1.059 8/17 |

Official Play-By-Play (3) Saint Peter's vs (1) Marist Fourth Quarter



March 13, 2021 at Jim Whelan Boardwalk Hall - Atlantic City, NJ

Period 4

Starters:

Saint Peter's: 0 SALAWU,BINTA (G); 1 THORNTON,TAIAH (G); 12 JAMES,AJIA (F); 15 CASTRO,SKY (F); 23 WILLIAMS,KENDREA (G); Marist: 2 BEST,ALLIE (G); 5 KENNEDY,TRINASIA (G); 10 WEIMAR,CAITLIN (F); 21 DUFFELL,WILLOW (F); 24 BARCELLO,SARAH (G);

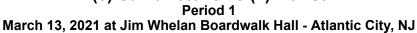
| HOME: Maris | Margin | Score | VISITORS: Saint Peter's | Time |
|--|--------|-------|---|-------|
| SUB OUT: WAX, EM | | | | 10:00 |
| SUB OUT: DUFFELL, WILLO | | | | 10:00 |
| SUB OUT: ELLISON, ANAB | | | | 10:00 |
| SUB IN: BEST, ALL | | | | 10:00 |
| SUB IN: KENNEDY, TRINAS | | | | 10:00 |
| SUB IN: WEIMAR, CAITL | | | | 10:00 |
| | | | SUB OUT: O'NEIL, NICKELLE | 10:00 |
| | | | SUB OUT: KUHL, RACHEL | 10:00 |
| | | | SUB IN: THORNTON, TAIAH | 10:00 |
| | | | SUB IN: WILLIAMS, KENDREA | 10:00 |
| | | | MISSED 3PTR by MCQUEEN, TYARA | 09:42 |
| REBOUND (DEF) by KRICK, KENDA | | | | 09:37 |
| MISSED LAYUP by WEIMAR, CAITL | | | | 09:15 |
| | | | REBOUND (DEF) by CASTRO, SKY | 09:11 |
| | | | MISSED LAYUP by THORNTON, TAIAH | 09:07 |
| | | | REBOUND (OFF) by THORNTON, TAIAH | 09:03 |
| | H 25 | 51-26 | GOOD! JUMPER by JAMES, AJIA | 08:49 |
| | | | ASSIST by THORNTON, TAIAH | 08:49 |
| SUB OUT: DEMEMBER-SHAZER, ZAF | | | | 08:25 |
| SUB IN: DUFFELL, WILLO | | | | 08:25 |
| FOUL (OFF) by KENNEDY, TRINAS | | | | 08:14 |
| TURNOVER (OFFENSIVE) by KENNEDY, TRINAS | | | | 08:14 |
| | | | MISSED LAYUP by CASTRO, SKY | 08:03 |
| BLOCK by WEIMAR, CAITL | | | | 08:03 |
| REBOUND (DEF) by KRICK, KENDA | | | | 08:00 |
| GOOD! LAYUP by DUFFELL, WILLO | H 27 | 53-26 | | 07:48 |
| | | | TURNOVER (BADPASS) by MCQUEEN, TYARA | 07:34 |
| STEAL by WEIMAR, CAITL | | | | 07:34 |
| GOOD! 3PTR by BEST, ALL | H 30 | 56-26 | | 07:09 |
| | | | MISSED JUMPER by THORNTON, TAIAH | 06:50 |
| REBOUND (DEF) by WEIMAR, CAITL | | | | 06:44 |
| GOOD! LAYUP by DUFFELL, WILLO | H 32 | 58-26 | | 06:26 |
| · | | | MISSED JUMPER by WILLIAMS, KENDREA | 06:06 |
| BLOCK by WEIMAR, CAITL | | | | 06:06 |
| REBOUND (DEF) by KENNEDY, TRINAS | | | | 06:04 |
| | | | FOUL (INTENTIONAL) by WILLIAMS, KENDREA | 06:04 |
| GOOD! FT by DUFFELL, WILLO | H 33 | 59-26 | | 06:04 |
| MISSED FT by DUFFELL, WILLO | | | | 06:04 |
| REBOUND (OFF) by TEA | | | | 06:04 |
| SUB OUT: BEST, ALL | | | | 06:04 |
| SUB OUT: DUFFELL, WILLO | | | | 06:04 |
| SUB IN: DEMEMBER-SHAZER, ZAF | | | | 06:04 |
| SUB IN: ELLISON, ANAB | | | | 06:04 |
| | | | SUB OUT: JAMES, AJIA | 06:04 |
| | | | SUB OUT: CASTRO, SKY | 06:04 |
| | | | SUB IN: IKENASIO, VICTORIA | 06:04 |
| | | | SUB IN: MOORE, GIAH | 06:04 |
| | | | FOUL (PERSONAL) by THORNTON, TAIAH | 05:56 |
| | | | SUB OUT: THORNTON, TAIAH | 05:56 |
| | | | SUB IN: KUHL, RACHEL | 05:56 |
| MISSED JUMPER by KRICK, KENDA | | | | 05:36 |
| ., ., ., ., ., ., ., ., ., ., ., ., ., . | | | REBOUND (DEF) by MCQUEEN, TYARA | 05:33 |
| | | | MISSED 3PTR by WILLIAMS, KENDREA | 05:28 |
| REBOUND (DEF) by DEMEMBER-SHAZER, ZAF | | | , ., | 05:25 |
| , , , , = | | | FOUL (PERSONAL) by MCQUEEN, TYARA | 05:22 |
| SUB OUT: WEIMAR, CAITL | | | , | 05:22 |
| SUB OUT: KRICK, KENDA | | | | 05:22 |
| SUB IN: WAX, EMI | | | | 05:22 |
| SUB IN: BAILEY, SAMANTI | | | | 05:22 |
| OOD IIV. DAILL I, OAWANTI | | | SUB OUT: WILLIAMS, KENDREA | 05:22 |
| | | | SUB IN: CLARK, JENNA | 05:22 |
| MISSED ET NV ELLISON, ANAD | | | OOD IIA. OLAIM, JUNIAA | 05:22 |
| MISSED FT by ELLISON, ANAB | | | | 05:22 |
| | | | | |
| REBOUND (OFF) by TEA GOOD! FT by ELLISON, ANABEL [F | H 34 | 60-26 | | 05:22 |

| Time | VISITORS: Saint Peter's | Score | Margin | HOME: Marist |
|-------|---|-------|--------|---|
| 05:22 | | | | SUB IN: BONILLA, JULIANNA |
| 05:16 | MISSED LAYUP by KUHL, RACHEL | | | |
| 05:13 | REBOUND (OFF) by IKENASIO, VICTORIA | | | |
| 05:13 | MISSED LAYUP by IKENASIO, VICTORIA | | | |
| 05:13 | REBOUND (OFF) by TEAM | | | |
| 05:13 | | | | SUB OUT: DEMEMBER-SHAZER, ZARIA |
| 05:13 | | | | SUB IN: FOX, ERIN |
| 05:11 | GOOD! LAYUP by IKENASIO, VICTORIA | 60-28 | H 32 | |
| 05:11 | ASSIST by KUHL, RACHEL | | | |
| 04:53 | | | | TURNOVER (TRAVEL) by BONILLA, JULIANNA |
| 04:53 | | | | |
| 04:43 | MISSED JUMPER by CLARK, JENNA | | | |
| 04:40 | | | | REBOUND (DEF) by TEAM |
| 04:40 | SUB OUT: MCQUEEN, TYARA | | | |
| 04:40 | SUB IN: O'NEIL, NICKELLE | | | |
| 04:30 | | | | MISSED LAYUP by ELLISON, ANABEL |
| 04:27 | REBOUND (DEF) by CLARK, JENNA | | | |
| 04:09 | TURNOVER (BADPASS) by KUHL, RACHEL | | | |
| 04:09 | | | | STEAL by WAX, EMMA |
| 03:55 | | 62-28 | H 34 | GOOD! LAYUP by WAX, EMMA |
| 03:55 | | | | ASSIST by BONILLA, JULIANNA |
| 03:38 | MISSED 3PTR by KUHL, RACHEL | | | |
| 03:35 | REBOUND (OFF) by KUHL, RACHEL | | | |
| 03:34 | | | | FOUL (PERSONAL) by WAX, EMMA |
| 03:17 | MISSED JUMPER by MOORE, GIAH | | | |
| 03:17 | | | | REBOUND (DEF) by TEAM |
| 02:54 | | | | MISSED 3PTR by BAILEY, SAMANTHA |
| 02:49 | REBOUND (DEF) by O'NEIL, NICKELLE | | | |
| 02:44 | GOOD! JUMPER by IKENASIO, VICTORIA [FB/PNT] | 62-30 | H 32 | |
| 02:44 | ASSIST by KUHL, RACHEL | | | |
| 02:25 | | 65-30 | H 35 | GOOD! 3PTR by WAX, EMMA |
| 02:05 | MISSED JUMPER by IKENASIO, VICTORIA | | | |
| 02:01 | | | | REBOUND (DEF) by ELLISON, ANABEL |
| 01:43 | | | | MISSED LAYUP by WAX, EMMA |
| 01:40 | REBOUND (DEF) by CLARK, JENNA | | | |
| 01:30 | FOUL (OFF) by IKENASIO, VICTORIA | | | |
| 01:30 | TURNOVER (OFFENSIVE) by IKENASIO, VICTORIA | | | |
| 01:17 | | 67-30 | H 37 | GOOD! LAYUP by ELLISON, ANABEL |
| 01:17 | | | | ASSIST by BONILLA, JULIANNA |
| 01:17 | FOUL (PERSONAL) by IKENASIO, VICTORIA | | | |
| 01:17 | | 68-30 | H 38 | GOOD! FT by ELLISON, ANABEL |
| 01:06 | MISSED 3PTR by IKENASIO, VICTORIA | | | |
| 01:01 | | | | REBOUND (DEF) by FOX, ERIN |
| 00:49 | | | | TURNOVER (BADPASS) by BONILLA, JULIANNA |
| 00:41 | MISSED JUMPER by KUHL, RACHEL | | | |
| 00:39 | REBOUND (OFF) by TEAM | | | |
| 00:38 | | | | FOUL (PERSONAL) by BAILEY, SAMANTHA |
| 00:38 | MISSED FT by IKENASIO, VICTORIA | | | |
| 00:38 | REBOUND (OFF) by TEAM | | | |
| 00:37 | MISSED FT by IKENASIO, VICTORIA | | | |
| 00:35 | REBOUND (OFF) by KUHL, RACHEL | | | |
| 00:33 | MISSED 3PTR by KUHL, RACHEL | | | |
| 00:31 | REBOUND (OFF) by O'NEIL, NICKELLE | | | |
| 00:27 | MISSED 3PTR by MOORE, GIAH | | | |
| 00:23 | FOUL (PERSONAL) by O'NEIL, NICKELLE | | | |
| 00:23 | | 69-30 | H 39 | GOOD! FT by BONILLA, JULIANNA [FB] |
| 00:22 | | | | REBOUND (DEF) by BONILLA, JULIANNA |
| 00:22 | | | | |
| 00.22 | | | | MISSED FT by BONILLA, JULIANNA |
| 00:21 | | | | MISSED FT by BONILLA, JULIANNA REBOUND (OFF) by BAILEY, SAMANTHA |

Saint Peter's 30, Marist 69

| Points (This Period) | STP | MAR |
|----------------------|---------------|---------------|
| In the Paint | 4 | 8 |
| Off Turns | 0 | 8 |
| 2nd Chance | 4 | 0 |
| Fast Break | 2 | 2 |
| Bench | 4 | 10 |
| Per Poss | 0.375 3/16 | 1.059 8/17 |

Official Scoring/Possession Reference Chart (3) Saint Peter's vs (1) Marist Period 1





Period 1 Starters:

Saint Peter's: 0 SALAWU,BINTA (G); 1 THORNTON,TAIAH (G); 12 JAMES,AJIA (F); 15 CASTRO,SKY (F); 23 WILLIAMS,KENDREA (G); Marist: 2 BEST,ALLIE (G); 5 KENNEDY,TRINASIA (G); 10 WEIMAR,CAITLIN (F); 21 DUFFELL,WILLOW (F); 24 BARCELLO,SARAH (G);

| Time | VISITORS: Saint Peter's | Score | Margin | HOME: Marist |
|-------|-----------------------------|-------|--------|----------------------------------|
| 09:27 | | 2-0 | H 2 | GOOD! JUMPER by WEIMAR, CAITLIN |
| 09:02 | | 4-0 | H 4 | GOOD! LAYUP by DUFFELL, WILLOW |
| 06:58 | | 7-0 | H 7 | GOOD! 3PTR by KENNEDY, TRINASIA |
| 05:42 | | 9-0 | H 9 | GOOD! LAYUP by WEIMAR, CAITLIN |
| 05:20 | | 11-0 | H 11 | GOOD! LAYUP by DUFFELL, WILLOW |
| 05:20 | | 12-0 | H 12 | GOOD! FT by DUFFELL, WILLOW |
| 04:59 | GOOD! 3PTR by SALAWU, BINTA | 12-3 | H 9 | |
| 04:11 | | 14-3 | H 11 | GOOD! LAYUP by WEIMAR, CAITLIN |
| 03:24 | | 16-3 | H 13 | GOOD! LAYUP by KENNEDY, TRINASIA |
| 02:32 | GOOD! FT by THORNTON, TAIAH | 16-4 | H 12 | |
| 02:32 | GOOD! FT by THORNTON, TAIAH | 16-5 | H 11 | |
| 01:40 | | 18-5 | H 13 | GOOD! JUMPER by BARCELLO, SARAH |
| 01:19 | | 20-5 | H 15 | GOOD! JUMPER by KRICK, KENDALL |

Saint Peter's 5, Marist 20

Official Scoring/Possession Reference Chart (3) Saint Peter's vs (1) Marist Period 2



March 13, 2021 at Jim Whelan Boardwalk Hall - Atlantic City, NJ

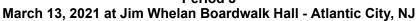
Period 2 Starters:

Saint Peter's: 0 SALAWU,BINTA (G); 1 THORNTON,TAIAH (G); 12 JAMES,AJIA (F); 15 CASTRO,SKY (F); 23 WILLIAMS,KENDREA (G); Marist: 2 BEST,ALLIE (G); 5 KENNEDY,TRINASIA (G); 10 WEIMAR,CAITLIN (F); 21 DUFFELL,WILLOW (F); 24 BARCELLO,SARAH (G);

| Time | VISITORS: Saint Peter's | Score | Margin | HOME: Marist |
|-------|---------------------------------------|-------|--------|---------------------------------|
| 09:43 | GOOD! 3PTR by MCQUEEN, TYARA | 20-8 | H 12 | |
| 08:14 | GOOD! 3PTR by SALAWU, BINTA | 20-11 | H 9 | |
| 07:49 | GOOD! JUMPER by THORNTON, TAIAH [PNT] | 20-13 | H 7 | |
| 06:26 | GOOD! JUMPER by JAMES, AJIA | 20-15 | H 5 | |
| 05:41 | | 22-15 | H 7 | GOOD! LAYUP by WEIMAR, CAITLIN |
| 04:56 | GOOD! LAYUP by ABRAHAM, TAYLOR | 22-17 | H 5 | |
| 04:39 | | 24-17 | H 7 | GOOD! LAYUP by DUFFELL, WILLOW |
| 04:20 | GOOD! JUMPER by ABRAHAM, TAYLOR | 24-19 | H 5 | |
| 03:28 | | 26-19 | H 7 | GOOD! LAYUP by BARCELLO, SARAH |
| 02:37 | | 28-19 | H 9 | GOOD! LAYUP by DUFFELL, WILLOW |
| 01:48 | | 30-19 | H 11 | GOOD! JUMPER by WEIMAR, CAITLIN |
| 00:34 | | 32-19 | H 13 | GOOD! LAYUP by DUFFELL, WILLOW |

Saint Peter's 19, Marist 32

Official Scoring/Possession Reference Chart (3) Saint Peter's vs (1) Marist Period 3





Period 3 Starters:

Saint Peter's: 0 SALAWU,BINTA (G); 1 THORNTON,TAIAH (G); 12 JAMES,AJIA (F); 15 CASTRO,SKY (F); 23 WILLIAMS,KENDREA (G); Marist: 2 BEST,ALLIE (G); 5 KENNEDY,TRINASIA (G); 10 WEIMAR,CAITLIN (F); 21 DUFFELL,WILLOW (F); 24 BARCELLO,SARAH (G);

| Time | VISITORS: Saint Peter's | Score | Margin | HOME: Marist |
|-------|----------------------------|-------|--------|---------------------------------|
| 08:51 | GOOD! LAYUP by CASTRO, SKY | 32-21 | H 11 | |
| 08:37 | | 34-21 | H 13 | GOOD! LAYUP by BARCELLO, SARAH |
| 08:37 | | 35-21 | H 14 | GOOD! FT by BARCELLO, SARAH |
| 07:25 | | 37-21 | H 16 | GOOD! LAYUP by BARCELLO, SARAH |
| 06:50 | | 39-21 | H 18 | GOOD! LAYUP by DUFFELL, WILLOW |
| 06:11 | | 41-21 | H 20 | GOOD! LAYUP by DUFFELL, WILLOW |
| 05:39 | | 44-21 | H 23 | GOOD! 3PTR by BEST, ALLIE |
| 05:03 | | 46-21 | H 25 | GOOD! LAYUP by WEIMAR, CAITLIN |
| 03:05 | GOOD! FT by CASTRO, SKY | 46-22 | H 24 | |
| 01:44 | | 49-22 | H 27 | GOOD! 3PTR by KRICK, KENDALL |
| 00:24 | | 50-22 | H 28 | GOOD! FT by KRICK, KENDALL [FB] |
| 00:24 | | 51-22 | H 29 | GOOD! FT by KRICK, KENDALL [FB] |
| 00:11 | GOOD! FT by JAMES, AJIA | 51-23 | H 28 | |
| 00:11 | GOOD! FT by JAMES, AJIA | 51-24 | H 27 | |

Saint Peter's 24, Marist 51

Official Scoring/Possession Reference Chart (3) Saint Peter's vs (1) Marist Period 4 March 13, 2021 at Jim Whelan Boardwalk Hall - Atlantic City, NJ



Period 4 Starters:

Saint Peter's: 0 SALAWU,BINTA (G); 1 THORNTON,TAIAH (G); 12 JAMES,AJIA (F); 15 CASTRO,SKY (F); 23 WILLIAMS,KENDREA (G); Marist: 2 BEST,ALLIE (G); 5 KENNEDY,TRINASIA (G); 10 WEIMAR,CAITLIN (F); 21 DUFFELL,WILLOW (F); 24 BARCELLO,SARAH (G);

| Time | VISITORS: Saint Peter's | Score | Margin | HOME: Marist |
|-------|---|-------|--------|------------------------------------|
| 08:49 | GOOD! JUMPER by JAMES, AJIA | 51-26 | H 25 | |
| 07:48 | | 53-26 | H 27 | GOOD! LAYUP by DUFFELL, WILLOW |
| 07:09 | | 56-26 | H 30 | GOOD! 3PTR by BEST, ALLIE |
| 06:26 | | 58-26 | H 32 | GOOD! LAYUP by DUFFELL, WILLOW |
| 06:04 | | 59-26 | H 33 | GOOD! FT by DUFFELL, WILLOW |
| 05:22 | | 60-26 | H 34 | GOOD! FT by ELLISON, ANABEL [FB] |
| 05:11 | GOOD! LAYUP by IKENASIO, VICTORIA | 60-28 | H 32 | |
| 03:55 | | 62-28 | H 34 | GOOD! LAYUP by WAX, EMMA |
| 02:44 | GOOD! JUMPER by IKENASIO, VICTORIA [FB/PNT] | 62-30 | H 32 | |
| 02:25 | | 65-30 | H 35 | GOOD! 3PTR by WAX, EMMA |
| 01:17 | | 67-30 | H 37 | GOOD! LAYUP by ELLISON, ANABEL |
| 01:17 | | 68-30 | H 38 | GOOD! FT by ELLISON, ANABEL |
| 00:23 | | 69-30 | H 39 | GOOD! FT by BONILLA, JULIANNA [FB] |

Saint Peter's 30, Marist 69

Official Substitutions Log (3) Saint Peter's vs (1) Marist Period 1 March 13, 2021 at Jim Whelan Boardwalk Hall - Atlantic City, NJ

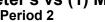




| VISITORS: Saint Peter's | Time | Score | HOME: Marist |
|------------------------------|-------|-------|-------------------------------|
| 0 SALAWU,BINTA | | | 2 BEST,ALLIE |
| 1 THORNTON,TAIAH | | | 5 KENNEDY,TRINASIA |
| 12 JAMES,AJIA | | | 10 WEIMAR, CAITLIN |
| 15 CASTRO,SKY | | | 21 DUFFELL,WILLOW |
| 23 WILLIAMS,KENDREA | | | 24 BARCELLO,SARAH |
| | 08:13 | 0-4 | SUB OUT: BARCELLO,SARAH |
| | 08:13 | | SUB IN: KRICK,KENDALL |
| | 05:41 | 0-9 | SUB OUT: KRICK,KENDALL |
| | 05:41 | | SUB IN: BARCELLO,SARAH |
| SUB OUT: 12 JAMES,AJIA | 03:41 | 3-14 | |
| SUB IN: 33 MOORE,GIAH | 03:41 | | |
| SUB OUT: 33 MOORE,GIAH | 02:50 | 3-16 | |
| SUB IN: 14 ABRAHAM,TAYLOR | 02:50 | | |
| | 01:42 | 5-16 | SUB OUT: KENNEDY,TRINASIA |
| | 01:42 | | SUB OUT: WEIMAR, CAITLIN |
| | 01:42 | | SUB IN: DEMEMBER-SHAZER,ZARIA |
| | 01:42 | | SUB IN: KRICK,KENDALL |
| SUB OUT: 23 WILLIAMS,KENDREA | 01:14 | 5-20 | |
| SUB IN: 2 MCQUEEN,TYARA | 01:14 | | |

Saint Peter's 5, Marist 20

Official Substitutions Log (3) Saint Peter's vs (1) Marist Period 2 March 13, 2021 at Jim Whelan Boardwalk Hall - Atlantic City, NJ

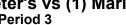




| VISITORS: Saint Peter's | Time | Score | HOME: Marist |
|-----------------------------|-------|-------|--------------------------------|
| 0 SALAWU,BINTA | | | 2 BEST,ALLIE |
| 1 THORNTON,TAIAH | | | 5 KENNEDY,TRINASIA |
| 12 JAMES,AJIA | | | 10 WEIMAR,CAITLIN |
| 15 CASTRO,SKY | | | 21 DUFFELL,WILLOW |
| 23 WILLIAMS,KENDREA | | | 24 BARCELLO,SARAH |
| | 10:00 | - | SUB OUT: DUFFELL,WILLOW |
| | 10:00 | | SUB OUT: BARCELLO,SARAH |
| | 10:00 | | SUB IN: KENNEDY,TRINASIA |
| | 10:00 | | SUB IN: WEIMAR,CAITLIN |
| | 08:08 | 11-20 | SUB OUT: BEST,ALLIE |
| | 08:08 | | SUB OUT: DEMEMBER-SHAZER,ZARIA |
| | 08:08 | | SUB OUT: KRICK,KENDALL |
| | 08:08 | | SUB IN: DUFFELL, WILLOW |
| | 08:08 | | SUB IN: ELLISON,ANABEL |
| | 08:08 | | SUB IN: BARCELLO,SARAH |
| SUB OUT: 2 MCQUEEN,TYARA | 08:08 | | |
| SUB IN: 23 WILLIAMS,KENDREA | 08:08 | | |
| SUB OUT: 14 ABRAHAM,TAYLOR | 07:58 | 11-20 | |
| SUB IN: 12 JAMES,AJIA | 07:58 | | |
| | 07:05 | 13-20 | SUB OUT: ELLISON,ANABEL |
| | 07:05 | | SUB IN: BEST,ALLIE |
| SUB OUT: 1 THORNTON,TAIAH | 07:05 | | |
| SUB IN: 2 MCQUEEN,TYARA | 07:05 | | |
| SUB OUT: 15 CASTRO,SKY | 05:54 | 15-20 | |
| SUB IN: 14 ABRAHAM,TAYLOR | 05:54 | | |
| SUB OUT: 0 SALAWU,BINTA | 00:33 | 19-32 | |
| SUB OUT: 14 ABRAHAM,TAYLOR | 00:33 | | |
| SUB IN: 1 THORNTON,TAIAH | 00:33 | | |
| SUB IN: 15 CASTRO,SKY | 00:33 | | |
| SUB OUT: 1 THORNTON,TAIAH | 00:08 | 19-32 | |
| SUB IN: 0 SALAWU,BINTA | 00:08 | | |

Saint Peter's 19, Marist 32

Official Substitutions Log (3) Saint Peter's vs (1) Marist Period 3 March 13, 2021 at Jim Whelan Boardwalk Hall - Atlantic City, NJ





| VISITORS: Saint Peter's | Time | Score | HOME: Marist |
|------------------------------|-------|-------|-------------------------------|
| 0 SALAWU,BINTA | | | 2 BEST,ALLIE |
| 1 THORNTON,TAIAH | | | 5 KENNEDY,TRINASIA |
| 12 JAMES,AJIA | | | 10 WEIMAR, CAITLIN |
| 15 CASTRO,SKY | | | 21 DUFFELL,WILLOW |
| 23 WILLIAMS,KENDREA | | | 24 BARCELLO,SARAH |
| SUB OUT: 2 MCQUEEN,TYARA | 10:00 | - | |
| SUB IN: 1 THORNTON, TAIAH | 10:00 | | |
| SUB OUT: 12 JAMES,AJIA | 09:16 | - | |
| SUB IN: 14 ABRAHAM,TAYLOR | 09:16 | | |
| SUB OUT: 23 WILLIAMS,KENDREA | 06:11 | 21-41 | |
| SUB IN: 2 MCQUEEN, TYARA | 06:11 | | |
| SUB OUT: 1 THORNTON,TAIAH | 05:20 | 21-44 | |
| SUB IN: 11 KUHL,RACHEL | 05:20 | | |
| | 03:05 | 21-46 | SUB OUT: WEIMAR, CAITLIN |
| | 03:05 | | SUB OUT: BARCELLO,SARAH |
| | 03:05 | | SUB IN: DEMEMBER-SHAZER,ZARIA |
| | 03:05 | | SUB IN: KRICK,KENDALL |
| | 00:51 | 22-49 | SUB OUT: BEST,ALLIE |
| | 00:51 | | SUB IN: ELLISON,ANABEL |
| | 00:24 | 22-49 | SUB OUT: KENNEDY,TRINASIA |
| | 00:24 | | SUB IN: WAX,EMMA |
| SUB OUT: 0 SALAWU,BINTA | 00:24 | | |
| SUB OUT: 14 ABRAHAM,TAYLOR | 00:24 | | |
| SUB IN: 1 THORNTON,TAIAH | 00:24 | | |
| SUB IN: 12 JAMES,AJIA | 00:24 | | |
| SUB OUT: 1 THORNTON,TAIAH | 00:11 | 22-51 | |
| SUB IN: 3 O'NEIL,NICKELLE | 00:11 | | |

Saint Peter's 24, Marist 51

Official Substitutions Log (3) Saint Peter's vs (1) Marist Period 4 March 13, 2021 at Jim Whelan Boardwalk Hall - Atlantic City, NJ



| VISITORS: Saint Peter's | Time | Score | HOME: Marist |
|-------------------------------|-------|-------|--------------------------------|
| 0 SALAWU,BINTA | | | 2 BEST,ALLIE |
| 1 THORNTON,TAIAH | | | 5 KENNEDY,TRINASIA |
| 12 JAMES,AJIA | | | 10 WEIMAR, CAITLIN |
| 15 CASTRO,SKY | | | 21 DUFFELL,WILLOW |
| 23 WILLIAMS,KENDREA | | | 24 BARCELLO,SARAH |
| | 10:00 | - | SUB OUT: WAX,EMMA |
| | 10:00 | | SUB OUT: DUFFELL, WILLOW |
| | 10:00 | | SUB OUT: ELLISON,ANABEL |
| | 10:00 | | SUB IN: BEST,ALLIE |
| | 10:00 | | SUB IN: KENNEDY,TRINASIA |
| | 10:00 | | SUB IN: WEIMAR, CAITLIN |
| SUB OUT: 3 O'NEIL,NICKELLE | 10:00 | | |
| SUB OUT: 11 KUHL,RACHEL | 10:00 | | |
| SUB IN: 1 THORNTON, TAIAH | 10:00 | | |
| SUB IN: 23 WILLIAMS,KENDREA | 10:00 | | |
| | 08:25 | 26-51 | SUB OUT: DEMEMBER-SHAZER,ZARIA |
| | 08:25 | | SUB IN: DUFFELL, WILLOW |
| | 06:04 | 26-59 | SUB OUT: BEST,ALLIE |
| | 06:04 | | SUB OUT: DUFFELL, WILLOW |
| | 06:04 | | SUB IN: DEMEMBER-SHAZER,ZARIA |
| | 06:04 | | SUB IN: ELLISON, ANABEL |
| SUB OUT: 12 JAMES,AJIA | 06:04 | | |
| SUB OUT: 15 CASTRO,SKY | 06:04 | | |
| SUB IN: 20 IKENASIO, VICTORIA | 06:04 | | |
| SUB IN: 33 MOORE,GIAH | 06:04 | | |
| SUB OUT: 1 THORNTON, TAIAH | 05:56 | 26-59 | |
| SUB IN: 11 KUHL,RACHEL | 05:56 | | |
| 000 1111 11 110112,10 101122 | 05:22 | 26-59 | SUB OUT: WEIMAR,CAITLIN |
| | 05:22 | | SUB OUT: KRICK,KENDALL |
| | 05:22 | | SUB IN: WAX,EMMA |
| | 05:22 | | SUB IN: BAILEY,SAMANTHA |
| SUB OUT: 23 WILLIAMS,KENDREA | 05:22 | | |
| SUB IN: 24 CLARK, JENNA | 05:22 | | |
| | 05:22 | | SUB OUT: KENNEDY,TRINASIA |
| | 05:22 | | SUB IN: BONILLA, JULIANNA |
| | 05:13 | 26-60 | SUB OUT: DEMEMBER-SHAZER,ZARIA |
| | 05:13 | 20-00 | SUB IN: FOX,ERIN |
| SUB OUT: 2 MCQUEEN,TYARA | 04:40 | 28-60 | OOD III. I OX,EIKIII |
| SUB IN: 3 O'NEIL.NICKELLE | 04:40 | 20-00 | |

Saint Peter's 30, Marist 69