UT Arlington 60 Arkansas State 40

February 26, 2021 • First National Bank Arena - Jonesboro

FINAL STATISTICS

UT Arlington vs Arkansas State

Game Totals -- Final Statistics February 26, 2021 at First National Bank Arena - Jonesboro



UT Arlington 60

No.	Player	S	Pts	FG	3FG	FT	OR	DR	TR	PF	Α	TO	Blk	Stl	Min	+/-
21	MILTON, TERRYN	G	7	3-9	1-1	0-0	1	3	4	1	4	1	0	2	28	9
23	HAWKINS, CAMRYN	G	17	5-11	5-10	2-2	1	3	4	0	0	1	1	2	33	9
31	WICKWARE, BRE	F	8	3-10	0-2	2-2	4	4	8	0	1	0	1	0	34	10
34	SMITH, SHYIA	F	11	4-10	1-2	2-2	3	1	4	4	0	5	0	0	21	10
41	FERRELL, KATIE	F	5	2-6	1-3	0-0	0	2	2	2	4	2	1	1	25	8
02	PULLEN-MONROE, MICHALA	G	0	0-0	0-0	0-0	0	0	0	1	0	1	0	0	5	2
33	BENSON, BARBARA	G	5	1-7	1-3	2-2	0	3	3	0	2	1	0	2	20	22
40	WRIGHT, MICHAELA	С	3	1-4	0-0	1-1	2	5	7	2	2	0	1	0	20	15
45	HALVERSON, EMMA	F	4	2-4	0-1	0-0	1	3	4	4	2	2	1	0	16	15
	TEAM						1	0	1	0		1				
	TOTALS		60	21-61	9-22	9-9	13	24	37	14	15	14	5	7	200	

Shooting By Period

Game	21-61	34.4%	9-22	40.9%	9-9	100.0%
2nd Half	6-26	23%	3-11	27%	8-8	100%
1st Half	15-35	43%	6-11	55%	1-1	100%
4th Qtr	3-13	23%	2-6	33%	2-2	100%
3rd Qtr	3-13	23%	1-5	20%	6-6	100%
2nd Qtr	7-15	47%	4-6	67%	1-1	100%
1st Qtr	8-20	40%	2-5	40%	0-0	0%
Period	FG	FG%	3FG	3FG%	FT	FT%
oncoming by i	J110 U					

Deadball Rebounds: 0,0 Last FG: 4th-01:20 Biggest Run: 9-0

Largest lead: By 20 at 4th-00:42 Technical Fouls: None.

Arkansas State 40

	TOTALS		40	15-50	2-13	8-12	12	27	39	13	5	24	6	5	200	
	TEAM						1	0	1	0		2				
25	WILLIAMS, KAYLA	F	0	0-1	0-1	0-0	0	0	0	0	0	0	0	0	1	-2
21	THIAM, SEYNABOU	С	0	0-1	0-0	0-0	1	1	2	1	0	0	0	0	2	-5
13	ROLDAN, TALIA	F	0	0-1	0-1	0-2	2	4	6	0	0	3	1	0	11	-3
12	HATCHER, MATTIE	G	0	0-1	0-1	0-0	0	1	1	1	0	2	0	0	5	-4
05	BROWN, JORDYN	G	0	0-1	0-1	0-0	0	0	0	2	0	1	0	0	12	-14
04	LOVE, MYA	G	2	1-2	0-0	0-0	2	0	2	3	0	4	1	2	28	-16
35	MARTIN, PEYTON	F	11	5-13	1-1	0-0	3	6	9	0	0	2	2	0	34	-16
24	SZYDLOWSKA, KAROLINA	F	0	0-2	0-2	0-0	1	6	7	2	0	5	0	0	34	-12
23	JACKSON, TRINITEE	F	10	3-6	0-0	4-5	2	3	5	3	1	2	2	1	22	-4
10	STINSON, JADA	G	13	5-17	1-5	2-2	0	5	5	1	3	1	0	1	38	-15
03	WALLACE, MORGAN	G	4	1-5	0-1	2-3	0	1	1	0	1	2	0	1	13	-9
No.	Player	S	Pts	FG	3FG	FT	OR	DR	TR	PF	Α	TO	Blk	Stl	Min	+/-
,	tailoao otato io															

	_	_	
Shooting	Rv	₽₽	rinn
Jiioouiiig	$\boldsymbol{\omega}_{\boldsymbol{y}}$, ,	1100

Gamo	15-50	30.0%	2-13	15 4%	8-12	66 7%
2nd Half	5-23	22%	1-8	13%	4-7	57%
1st Half	10-27	37%	1-5	20%	4-5	80%
4th Qtr	1-11	09%	0-6	00%	0-0	0%
3rd Qtr	4-12	33%	1-2	50%	4-7	57%
2nd Qtr	4-14	29%	0-2	00%	2-2	100%
1st Qtr	6-13	46%	1-3	33%	2-3	67%
Period	FG	FG%	3FG	3FG%	FT	FT%
Shooting by I e	nou					

Deadball Rebounds: 3,0 Last FG: 4th-06:38 Biggest Run: 5-0

Largest lead: By 8 at 1st-04:56 Technical Fouls: None.

Game Notes:
Officials: Katie Lukanish, Neonta Williams, Joshua Hall

Attendance: 342

Start Time: 07:02 PM ET End Time: 08:43 PM ET Game Duration: 1:40 Conference Game;

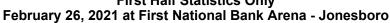
Score	1st	2nd	3rd	4th	TOT
UTA	18	19	13	10	60
ASU	15	10	13	2	40

UTA led for 30:58. ASU led for 8:40. Game was tied for 0:22. Times tied: 0 Lead Changes: 3

Points from	UIA	ASU
In the Paint	20	26
Off Turns	12	11
2nd Chance	11	5
Fast Break	2	6
Bench	12	2

Official Box Score UT Arlington vs Arkansas State

First Half Statistics Only





UT Arlington 37

No.	Player	S	Pts	FG	3FG	FT	OR	DR	TR	PF	Α	TO	Blk	Stl	Min	+/-
02	PULLEN-MONROE, MICHALA	G	0	0-0	0-0	0-0	0	0	0	1	0	1	0	0	2	-2
21	MILTON, TERRYN	G	5	2-5	1-1	0-0	1	2	3	1	4	1	0	1	15	5
23	HAWKINS, CAMRYN	G	6	2-4	2-4	0-0	1	1	2	0	0	1	0	1	15	1
31	WICKWARE, BRE	F	4	2-7	0-1	0-0	3	3	6	0	1	0	1	0	19	9
33	BENSON, BARBARA	G	3	1-3	1-1	0-0	0	3	3	0	2	1	0	0	11	17
34	SMITH, SHYIA	F	7	3-7	1-1	0-0	3	1	4	2	0	4	0	0	10	7
40	WRIGHT, MICHAELA	С	3	1-1	0-0	1-1	0	2	2	0	0	0	1	0	7	5
41	FERRELL, KATIE	F	5	2-5	1-2	0-0	0	1	1	1	3	1	0	0	12	6
45	HALVERSON, EMMA	F	4	2-3	0-1	0-0	0	1	1	1	2	0	0	0	9	12
	TEAM		0	0-0	0-0	0-0	1	0	1	0	0	0	0	0	0	
	TOTALS		37	15-35	6-11	1-1	9	14	23	6	12	9	2	2	100	

Shooting By Period Period	FG	FG%	3FG	3FG%	FT	FT%
renou	г		งคน		ГІ	
1st Qtr	8-20	40%	2-5	40%	0-0	0%
2nd Qtr	7-15	47%	4-6	67%	1-1	100%
1st Half	15-35	43%	6-11	55%	1-1	100%
Game	21-61	34.4%	9-22	40.9%	9-9	100.0%

Deadball Rebounds: 0,0 Last FG Half: UTA 2nd-03:38

Arkansas State 25

<i>_</i> ~.	Namous State 20															
No.	Player	S	Pts	FG	3FG	FT	OR	DR	TR	PF	Α	TO	Blk	Stl	Min	+/-
03	WALLACE, MORGAN	G	4	1-5	0-1	2-3	0	1	1	0	1	2	0	1	13	-9
04	LOVE, MYA	G	2	1-1	0-0	0-0	1	0	1	2	0	2	0	2	13	-12
05	BROWN, JORDYN	G	0	0-0	0-0	0-0	0	0	0	1	0	0	0	0	7	-8
10	STINSON, JADA	G	8	3-10	1-3	1-1	0	1	1	0	2	0	0	1	20	-12
12	HATCHER, MATTIE	G	0	0-0	0-0	0-0	0	0	0	0	0	0	0	0	0	0
13	ROLDAN, TALIA	F	0	0-0	0-0	0-0	1	1	2	0	0	2	0	0	4	2
21	THIAM, SEYNABOU	С	0	0-0	0-0	0-0	0	0	0	0	0	0	0	0	0	0
23	JACKSON, TRINITEE	F	5	2-3	0-0	1-1	0	0	0	1	1	0	1	0	11	-1
24	SZYDLOWSKA, KAROLINA	F	0	0-1	0-1	0-0	0	3	3	1	0	2	0	0	18	-7
25	WILLIAMS, KAYLA	F	0	0-0	0-0	0-0	0	0	0	0	0	0	0	0	0	0
35	MARTIN, PEYTON	F	6	3-7	0-0	0-0	1	5	6	0	0	0	2	0	16	-13
	TEAM		0	0-0	0-0	0-0	0	0	0	0	0	1	0	0	0	
	TOTALS		25	10-27	1-5	4-5	3	11	14	5	4	9	3	4	100	

Shooting By Peri Period	od FG	FG%	3FG	3FG%	FT	FT%
1st Qtr	6-13	46%	1-3	33%	2-3	67%
2nd Qtr	4-14	29%	0-2	00%	2-2	100%
1st Half	10-27	37%	1-5	20%	4-5	80%
Game	15-50	30.0%	2-13	15.4%	8-12	66.7%

Deadball Rebounds: 3,0 Last FG Half: ASU 2nd-00:25

<u>Game Notes:</u>
Officials: Katie Lukanish, Neonta Williams, Joshua

Attendance: 342

Start Time: 07:02 PM ET End Time: 08:43 PM ET Game Duration: 1:40 Conference Game;

I	Score	1st	2nd	3rd	4th	TOT
	UTA	18	19	13	10	60
	ASU	15	10	13	2	40

Points from (This Period)	UTA	ASU
n the Paint	14	18
Off Turns	4	8
2nd Chance	6	0
ast Break	2	4
Rench	10	

UT Arlington vs Arkansas State

First Quarter Statistics Only February 26, 2021 at First National Bank Arena - Jonesboro



UT Arlington 18

No.	Player	S	Pts	FG	3FG	FT	OR	DR	TR	PF	Α	TO	Blk	Stl	Min	+/-
21	MILTON, TERRYN	G	2	1-3	0-0	0-0	0	1	1	0	2	1	0	1	8	-2
23	HAWKINS, CAMRYN	G	0	0-1	0-1	0-0	1	0	1	0	0	0	0	1	8	-2
31	WICKWARE, BRE	F	4	2-5	0-1	0-0	2	1	3	0	1	0	0	0	10	3
34	SMITH, SHYIA	F	2	1-4	0-0	0-0	3	1	4	1	0	3	0	0	6	0
41	FERRELL, KATIE	F	5	2-5	1-2	0-0	0	0	0	1	2	1	0	0	8	-1
02	PULLEN-MONROE, MICHALA	G	0	0-0	0-0	0-0	0	0	0	0	0	0	0	0	0	0
33	BENSON, BARBARA	G	3	1-1	1-1	0-0	0	1	1	0	0	1	0	0	4	9
40	WRIGHT, MICHAELA	С	0	0-0	0-0	0-0	0	0	0	0	0	0	0	0	0	0
45	HALVERSON, EMMA	F	2	1-1	0-0	0-0	0	1	1	1	1	0	0	0	6	8
	TEAM						1	0	1	0		0				
	TOTALS		18	8-20	2-5	0-0	7	5	12	3	6	6	0	2	50	

Shooting By Period Period FG FG% 3FG 3FG% FT FT% 8-20 40% 2-5 40% 0% 1st Qtr 0-0 2nd Qtr 7-15 47% 4-6 67% 1-1 100% 1st Half 8-20 40% 2-5 40% 0-0 0% 1st Half 15-35 43% 6-11 55% 1-1 100% Game 21-61 34.4% 9-22 40.9% 9-9 100.0%

Deadball Rebounds: 0,0

Arkansas State 15

		_												~		
No.	Player	S	Pts	FG	3FG	FT	OR	DR	TR	PF	Α	TO	Blk	Stl	Min	+/-
03	WALLACE, MORGAN	G	4	1-3	0-1	2-3	0	1	1	0	1	2	0	1	10	-3
10	STINSON, JADA	G	5	2-4	1-2	0-0	0	0	0	0	1	0	0	1	10	-3
23	JACKSON, TRINITEE	F	2	1-1	0-0	0-0	0	0	0	1	1	0	1	0	5	4
24	SZYDLOWSKA, KAROLINA	F	0	0-0	0-0	0-0	0	1	1	0	0	2	0	0	8	2
35	MARTIN, PEYTON	F	2	1-4	0-0	0-0	1	3	4	0	0	0	2	0	8	-4
04	LOVE, MYA	G	2	1-1	0-0	0-0	1	0	1	0	0	1	0	2	7	-6
05	BROWN, JORDYN	G	0	0-0	0-0	0-0	0	0	0	0	0	0	0	0	2	-5
12	HATCHER, MATTIE	G	0	0-0	0-0	0-0	0	0	0	0	0	0	0	0	0	0
13	ROLDAN, TALIA	F	0	0-0	0-0	0-0	0	0	0	0	0	0	0	0	0	0
21	THIAM, SEYNABOU	С	0	0-0	0-0	0-0	0	0	0	0	0	0	0	0	0	0
25	WILLIAMS, KAYLA	F	0	0-0	0-0	0-0	0	0	0	0	0	0	0	0	0	0
	TEAM						0	0	0	0		1				
	TOTALS		15	6-13	1-3	2-3	2	5	7	1	3	6	3	4	50	

Shooting By Period Period 3FG FT% FG FG% 3FG% FT 1-3 33% 2-3 67% 6-13 46% 1st Qtr 2nd Qtr 4-14 29% 0-2 00% 2-2 100% 1st Half 46% 1-3 33% 2-3 67% 6-13 1st Half 10-27 37% 1-5 20% 4-5 80% 2-13 Game 15-50 30.0% 15.4% 8-12 66.7%

Deadball Rebounds: 3,0

<u>Game Notes:</u>
Officials: **Katie Lukanish, Neonta Williams, Joshua Hall**Attendance: **342**

Start Time: 07:02 PM ET End Time: 08:43 PM ET Game Duration: 1:40 Conference Game:

Score	1st	2nd	3rd	4th	TOT
UTA	18	19	13	10	60
ASU	15	10	13	2	40

Points from (This Period)	UTA	ASU
In the Paint	8	10
Off Turns	4	8
2nd Chance	6	0
Fast Break	2	4
Bench	5	2

Official Play-By-Play UT Arlington vs Arkansas State **First Quarter** February 26, 2021 at First National Bank Arena - Jonesboro



Period 1

Starters:
UT Arlington: 21 MILTON, TERRYN (G); 23 HAWKINS, CAMRYN (G); 31 WICKWARE, BRE (F); 34 SMITH, SHYIA (F); 41 FERRELL, KATIE (F);
Arkansas State: 3 WALLACE, MORGAN (G); 10 STINSON, JADA (G); 23 JACKSON, TRINITEE (F); 24 SZYDLOWSKA, KAROLINA (F); 35 MARTIN, PEYTON (F);

Time	VISITORS: UT Arlington	Score	Margin	HOME: Arkansas State
09:51	TURNOVER (LOSTBALL) by SMITH, SHYIA			
09:51				STEAL by STINSON, JADA
09:38		2-0	H 2	GOOD! JUMPER by JACKSON, TRINITEE [PNT]
09:22	MISSED 3PTR by HAWKINS, CAMRYN			
09:19				REBOUND (DEF) by MARTIN, PEYTON
09:16				TURNOVER (OUTOFBOUNDS) by SZYDLOWSKA, KAROLINA
08:56	MISSED JUMPER by FERRELL, KATIE			
08:51	REBOUND (OFF) by SMITH, SHYIA			
08:51	MISSED LAYUP by SMITH, SHYIA			
08:48	REBOUND (OFF) by SMITH, SHYIA			
08:48	MISSED LAYUP by SMITH, SHYIA			
08:48				BLOCK by MARTIN, PEYTON
08:46				REBOUND (DEF) by MARTIN, PEYTON
08:41		4-0	H 4	GOOD! LAYUP by MARTIN, PEYTON
08:23	COOR HIMDED by FEDDELL MATIE IDNIT	4.0	11.0	FOUL (PERSONAL) by JACKSON, TRINITEE
08:15	GOOD! JUMPER by FERRELL, KATIE [PNT]	4-2	H 2	
08:15	ASSIST by MILTON, TERRYN			TUDNOVED /TDAVEL\ b., MALLACE MODCAN
08:12 07:57	MISSED HIMDED by MISSIMADE DDE			TURNOVER (TRAVEL) by WALLACE, MORGAN
	MISSED JUMPER by WICKWARE, BRE			DLOCK by JACKSON TRINITEE
07:57 07:52				BLOCK by JACKSON, TRINITEE
07:52		7-2	H 5	REBOUND (DEF) by WALLACE, MORGAN
07:49		1-2	ПЭ	GOOD! 3PTR by STINSON, JADA [FB] ASSIST by WALLACE, MORGAN
07:34	MISSED LAYUP by SMITH, SHYIA			ASSIST BY WALLACE, WORGAN
07:34	REBOUND (OFF) by TEAM			
07:24	MISSED 3PTR by WICKWARE, BRE			
07:19	REBOUND (OFF) by SMITH, SHYIA			
07:19	GOOD! LAYUP by SMITH, SHYIA	7-4	Н3	
07:09	COOD. Litter by omitti, office	, , ,	110	TURNOVER (10SEC) by TEAM
07:09				SUB OUT: JACKSON, TRINITEE
07:09				SUB IN: LOVE, MYA
06:57	MISSED LAYUP by WICKWARE, BRE			
06:57				BLOCK by MARTIN, PEYTON
06:53				REBOUND (DEF) by MARTIN, PEYTON
06:49				MISSED LAYUP by WALLACE, MORGAN
06:46				REBOUND (OFF) by LOVE, MYA
06:36				MISSED JUMPER by MARTIN, PEYTON
06:33	REBOUND (DEF) by WICKWARE, BRE			
06:24	TURNOVER (TRAVEL) by SMITH, SHYIA			
06:04		9-4	H 5	GOOD! LAYUP by WALLACE, MORGAN
06:04				ASSIST by STINSON, JADA
06:04	FOUL (PERSONAL) by SMITH, SHYIA			
06:04				SUB OUT: MARTIN, PEYTON
06:04				SUB IN: JACKSON, TRINITEE
06:04	SUB OUT: SMITH, SHYIA			
06:04	SUB IN: HALVERSON, EMMA			
06:04		10-4	H 6	GOOD! FT by WALLACE, MORGAN
05:43	MISSED JUMPER by FERRELL, KATIE			
05:40	REBOUND (OFF) by WICKWARE, BRE			
05:33	TURNOVER (LOSTBALL) by MILTON, TERRYN			
05:33				STEAL by LOVE, MYA
05:27				TURNOVER (LOSTBALL) by WALLACE, MORGAN
05:27	STEAL by HAWKINS, CAMRYN			
05:12	FOUL (OFF) by FERRELL, KATIE			
05:12	TURNOVER (OFFENSIVE) by FERRELL, KATIE			
04:56		12-4	H 8	GOOD! JUMPER by STINSON, JADA [PNT]
04:56				ASSIST by JACKSON, TRINITEE
04:42	MISSED JUMPER by MILTON, TERRYN			
04:39				REBOUND (DEF) by SZYDLOWSKA, KAROLINA
04:33				MISSED 3PTR by WALLACE, MORGAN
	REBOUND (DEF) by MILTON, TERRYN			
04:30	MICCED ADTD by FEDDELL MATIE			
04:24	MISSED 3PTR by FERRELL, KATIE			
04:24 04:21	REBOUND (OFF) by HAWKINS, CAMRYN			
04:24	-	12-6	H 6	

Time	VISITORS: UT Arlington	Score	Margin	HOME: Arkansas State
04:10				SUB OUT: JACKSON, TRINITEE
04:10				SUB IN: MARTIN, PEYTON
04:10	SUB OUT: FERRELL, KATIE			
04:10	SUB IN: BENSON, BARBARA			
03:56				TURNOVER (BADPASS) by LOVE, MYA
03:25	MISSED JUMPER by MILTON, TERRYN			
03:23	REBOUND (OFF) by WICKWARE, BRE			
03:12	GOOD! JUMPER by MILTON, TERRYN	12-8	H 4	
02:51				TURNOVER (LOSTBALL) by SZYDLOWSKA, KAROLINA
02:51	STEAL by MILTON, TERRYN			
02:45	GOOD! JUMPER by WICKWARE, BRE [FB]	12-10	H 2	
02:45	ASSIST by MILTON, TERRYN			
02:32				MISSED LAYUP by STINSON, JADA
02:29	REBOUND (DEF) by HALVERSON, EMMA			
02:13				SUB OUT: SZYDLOWSKA, KAROLINA
02:13				SUB IN: BROWN, JORDYN
02:13	SUB OUT: MILTON, TERRYN			
02:13	SUB OUT: HAWKINS, CAMRYN			
02:13	SUB IN: SMITH, SHYIA			
02:13	SUB IN: FERRELL, KATIE			
02:07	TURNOVER (BADPASS) by SMITH, SHYIA			
02:07				STEAL by LOVE, MYA
01:52				MISSED 3PTR by STINSON, JADA
01:48	REBOUND (DEF) by SMITH, SHYIA			
01:34	GOOD! 3PTR by FERRELL, KATIE	12-13	V 1	
01:34	ASSIST by HALVERSON, EMMA			
01:19		14-13	H 1	GOOD! LAYUP by LOVE, MYA [PNT]
00:59	TURNOVER (LOSTBALL) by BENSON, BARBARA			,
00:59				STEAL by WALLACE, MORGAN
00:53	FOUL (PERSONAL) by HALVERSON, EMMA			•
00:53				MISSED FT by WALLACE, MORGAN
00:53				REBOUND (OFF) by TEAM
00:53		15-13	H 2	GOOD! FT by WALLACE, MORGAN [FB]
00:43	GOOD! 3PTR by BENSON, BARBARA	15-16	V 1	
00:43	ASSIST by FERRELL, KATIE			
00:29				MISSED LAYUP by MARTIN, PEYTON
00:25				REBOUND (OFF) by MARTIN, PEYTON
00:25				MISSED LAYUP by MARTIN, PEYTON
00:24	REBOUND (DEF) by BENSON, BARBARA			,
00:07	GOOD! LAYUP by HALVERSON, EMMA	15-18	V 3	
00:07	ASSIST by WICKWARE, BRE			

UT Arlington 18, Arkansas State 15

Points from (This Period)	UTA	ASU
In the Paint	8	10
Off Turns	4	8
2nd Chance	6	0
Fast Break	2	4
Bench	5	2

UT Arlington vs Arkansas State

Second Quarter Statistics Only February 26, 2021 at First National Bank Arena - Jonesboro



UT Arlington 19

No.	Player	S	Pts	FG	3FG	FT	OR	DR	TR	PF	Α	TO	Blk	Stl	Min	+/-
21	MILTON, TERRYN	G	3	1-2	1-1	0-0	1	1	2	1	2	0	0	0	7	7
23	HAWKINS, CAMRYN	G	6	2-3	2-3	0-0	0	1	1	0	0	1	0	0	7	3
31	WICKWARE, BRE	F	0	0-2	0-0	0-0	1	2	3	0	0	0	1	0	9	6
34	SMITH, SHYIA	F	5	2-3	1-1	0-0	0	0	0	1	0	1	0	0	4	7
41	FERRELL, KATIE	F	0	0-0	0-0	0-0	0	1	1	0	1	0	0	0	4	7
02	PULLEN-MONROE, MICHALA	G	0	0-0	0-0	0-0	0	0	0	1	0	1	0	0	2	-2
33	BENSON, BARBARA	G	0	0-2	0-0	0-0	0	2	2	0	2	0	0	0	7	8
40	WRIGHT, MICHAELA	С	3	1-1	0-0	1-1	0	2	2	0	0	0	1	0	7	5
45	HALVERSON, EMMA	F	2	1-2	0-1	0-0	0	0	0	0	1	0	0	0	3	4
	TEAM						0	0	0	0		0				
	TOTALS		19	7-15	4-6	1-1	2	9	11	3	6	3	2	0	50	

Shooting By Period Period FG FG% 3FG 3FG% FT FT% 23% 1-5 20% 100% 3rd Qtr 3-13 6-6 4th Qtr 3-13 23% 2-6 33% 2-2 100% 2nd Half 7-15 47% 4-6 67% 1-1 100% 2nd Half 6-26 23% 3-11 27% 8-8 100% Game 21-61 34.4% 9-22 40.9% 9-9 100.0%

Deadball Rebounds: 0,0

Arkansas State 10

ATCHER, MATTIE OLDAN, TALIA HIAM, SEYNABOU VILLIAMS, KAYLA EAM	G F C F	0 0 0 0	0-0 0-0 0-0 0-0	0-0 0-0 0-0 0-0	0-0 0-0 0-0 0-0	0 1 0 0	0 1 0 0	0 2 0 0	0 0 0 0	0 0 0 0	0 2 0 0	0 0 0 0	0 0 0 0	0 4 0 0	0 2 0 0
OLDAN, TALIA HIAM, SEYNABOU	F C	0	0-0 0-0	0-0 0-0	0-0 0-0	1 0	1 0	2	0	0	2	0	0	4	2
OLDAN, TALIA	F	0	0-0	0-0	0-0	1	1	2	0	0	2	0	0	4	2
·	_	_				•		_	_	_	-		•	_	_
ATCHER, MATTIE	G	0	0-0	0-0	0-0	0	0	0	0	0	0	0	0	0	0
ROWN, JORDYN	G	0	0-0	0-0	0-0	0	0	0	1	0	0	0	0	5	-3
OVE, MYA	G	0	0-0	0-0	0-0	0	0	0	2	0	1	0	0	6	-6
IARTIN, PEYTON	F	4	2-3	0-0	0-0	0	2	2	0	0	0	0	0	8	-9
ZYDLOWSKA, KAROLINA	F	0	0-1	0-1	0-0	0	2	2	1	0	0	0	0	10	-9
ACKSON, TRINITEE	F	3	1-2	0-0	1-1	0	0	0	0	0	0	0	0	6	-5
TINSON, JADA	G	3	1-6	0-1	1-1	0	1	1	0	1	0	0	0	10	-9
/ALLACE, MORGAN	G	0	0-2	0-0	0-0	0	0	0	0	0	0	0	0	3	-6
layer	S	Pts	FG	3FG	FT	OR	DR	TR	PF	Α	TO	Blk	Stl	Min	+/-
1	ayer VALLACE, MORGAN TINSON, JADA ACKSON, TRINITEE ZYDLOWSKA, KAROLINA ARTIN, PEYTON OVE, MYA	ayer S VALLACE, MORGAN G TINSON, JADA G ACKSON, TRINITEE F ZYDLOWSKA, KAROLINA F ARTIN, PEYTON F OVE, MYA G	ayer S Pts VALLACE, MORGAN G 0 TINSON, JADA G 3 ACKSON, TRINITEE F 3 ZYDLOWSKA, KAROLINA F 0 ARTIN, PEYTON F 4 OVE, MYA G 0	VALLACE, MORGAN G 0 0-2 TINSON, JADA G 3 1-6 ACKSON, TRINITEE F 3 1-2 ZYDLOWSKA, KAROLINA F 0 0-1 ARTIN, PEYTON F 4 2-3 OVE, MYA G 0 0-0	ayer S Pts FG 3FG /ALLACE, MORGAN G 0 0-2 0-0 /TINSON, JADA G 3 1-6 0-1 ACKSON, TRINITEE F 3 1-2 0-0 ZYDLOWSKA, KAROLINA F 0 0-1 0-1 ARTIN, PEYTON F 4 2-3 0-0 OVE, MYA G 0 0-0 0-0	ayer S Pts FG 3FG FT /ALLACE, MORGAN G 0 0-2 0-0 0-0 TINSON, JADA G 3 1-6 0-1 1-1 ACKSON, TRINITEE F 3 1-2 0-0 1-1 ZYDLOWSKA, KAROLINA F 0 0-1 0-1 0-0 ARTIN, PEYTON F 4 2-3 0-0 0-0 OVE, MYA G 0 0-0 0-0 0-0	ayer S Pts FG 3FG FT OR /ALLACE, MORGAN G 0 0-2 0-0 0-0 0 TINSON, JADA G 3 1-6 0-1 1-1 0 ACKSON, TRINITEE F 3 1-2 0-0 1-1 0 ZYDLOWSKA, KAROLINA F 0 0-1 0-1 0-0 0 ARTIN, PEYTON F 4 2-3 0-0 0-0 0 OVE, MYA G 0 0-0 0-0 0-0 0	ayer S Pts FG 3FG FT OR DR VALLACE, MORGAN G 0 0-2 0-0 0-0 0 0 TINSON, JADA G 3 1-6 0-1 1-1 0 1 ACKSON, TRINITEE F 3 1-2 0-0 1-1 0 0 ZYDLOWSKA, KAROLINA F 0 0-1 0-1 0-0 0 2 ARTIN, PEYTON F 4 2-3 0-0 0-0 0 0 OVE, MYA G 0 0-0 0-0 0 0 0	sayer S Pts FG 3FG FT OR DR TR VALLACE, MORGAN G 0 0-2 0-0 0-0 0 0 0 TINSON, JADA G 3 1-6 0-1 1-1 0 1 1 ACKSON, TRINITEE F 3 1-2 0-0 1-1 0 0 0 ZYDLOWSKA, KAROLINA F 0 0-1 0-1 0-0 0 2 2 ARTIN, PEYTON F 4 2-3 0-0 0-0 0 0 0 DVE, MYA G 0 0-0 0-0 0 0 0 0	syer S Pts FG 3FG FT OR DR TR PF VALLACE, MORGAN G 0 0-2 0-0 0-0 0	ayer S Pts FG 3FG FT OR DR TR PF A VALLACE, MORGAN G 0 0-2 0-0 0-0 0	ayer S Pts FG 3FG FT OR DR TR PF A TO /ALLACE, MORGAN G 0 0-2 0-0 0-0 0	ayer S Pts FG 3FG FT OR DR TR PF A TO Blk /ALLACE, MORGAN G 0 0-2 0-0 0-0 0	ayer S Pts FG 3FG FT OR DR TR PF A TO Blk StI /ALLACE, MORGAN G 0 0-2 0-0 0-0 0	ayer S Pts FG 3FG FT OR DR TR PF A TO Blk Stl Min VALLACE, MORGAN G 0 0-2 0-0 0-0 0

Shooting By Period Period 3FG FT% FG FG% 3FG% FT 3rd Qtr 1-2 50% 4-7 57% 4-12 33% 4th Qtr 1-11 09% 0-6 00% 0-0 0% 2nd Half 4-14 29% 0-2 00% 2-2 100% 2nd Half 5-23 22% 1-8 13% 4-7 57% Game 2-13 15-50 30.0% 15.4% 8-12 66.7%

Deadball Rebounds: 3,0

<u>Game Notes:</u>
Officials: **Katie Lukanish, Neonta Williams, Joshua Hall**Attendance: **342**


Start Time: 07:02 PM ET End Time: 08:43 PM ET Game Duration: 1:40

Conference Game:

Score	1st	2nd	3rd	4th	TOT
UTA	18	19	13	10	60
ASU	15	10	13	2	40

Points from (This Period)	UTA	ASU
In the Paint	6	8
Off Turns	0	0
2nd Chance	0	0
Fast Break	0	0
Bench	5	0

Official Play-By-Play UT Arlington vs Arkansas State Second Quarter





Period 2

Starters:
UT Arlington: 21 MILTON, TERRYN (G); 23 HAWKINS, CAMRYN (G); 31 WICKWARE, BRE (F); 34 SMITH, SHYIA (F); 41 FERRELL, KATIE (F);
Arkansas State: 3 WALLACE, MORGAN (G); 10 STINSON, JADA (G); 23 JACKSON, TRINITEE (F); 24 SZYDLOWSKA, KAROLINA (F); 35 MARTIN, PEYTON (F);

Time	VISITORS: UT Arlington	Score	Margin	HOME: Arkansas State
10:00	SUB OUT: WICKWARE, BRE			
10:00	SUB OUT: HALVERSON, EMMA			
10:00	SUB IN: MILTON, TERRYN			
10:00	SUB IN: WRIGHT, MICHAELA			
09:52				FOUL (OFF) by LOVE, MYA
09:52				TURNOVER (OFFENSIVE) by LOVE, MYA
09:41	TURNOVER (TRAVEL) by SMITH, SHYIA			
09:41				SUB OUT: BROWN, JORDYN
09:41				SUB IN: SZYDLOWSKA, KAROLINA
09:11				MISSED LAYUP by WALLACE, MORGAN
09:02	REBOUND (DEF) by BENSON, BARBARA			•
08:46	GOOD! LAYUP by WRIGHT, MICHAELA	15-20	V 5	
08:46	ASSIST by MILTON, TERRYN			
08:46				FOUL (PERSONAL) by SZYDLOWSKA, KAROLINA
08:46	GOOD! FT by WRIGHT, MICHAELA	15-21	V 6	1 002 (1 2.1001012) 2) 02.1220110.01, 10 0102.01
08:46	SUB OUT: FERRELL, KATIE	10 21		
08:46	SUB IN: WICKWARE, BRE			
08:31	GOD IIV. WICKWARL, BILL	17-21	V 4	COOD! IIIMPER by MARTIN REVTON IRNIT
	COODI 2DTD by CMITH CHVIA		V 7	GOOD! JUMPER by MARTIN, PEYTON [PNT]
08:12	GOOD! 3PTR by SMITH, SHYIA	17-24	V /	
08:12	ASSIST by MILTON, TERRYN			MICCED HIMDED LANGUAGE MOSSON
07:57	PLOOK IN WICKWASS SSS			MISSED JUMPER by WALLACE, MORGAN
07:57	BLOCK by WICKWARE, BRE			
07:50	REBOUND (DEF) by WRIGHT, MICHAELA			
07:40	GOOD! LAYUP by SMITH, SHYIA	17-26	V 9	
07:40	ASSIST by BENSON, BARBARA			
07:29				MISSED LAYUP by STINSON, JADA
07:26	REBOUND (DEF) by WICKWARE, BRE			
07:15	MISSED LAYUP by WICKWARE, BRE			
07:10	REBOUND (OFF) by MILTON, TERRYN			
07:09				SUB OUT: WALLACE, MORGAN
07:09				SUB IN: JACKSON, TRINITEE
07:09	SUB OUT: BENSON, BARBARA			
07:09	SUB IN: HAWKINS, CAMRYN			
06:52	MISSED JUMPER by SMITH, SHYIA			
06:49	·			REBOUND (DEF) by SZYDLOWSKA, KAROLINA
06:35				MISSED LAYUP by STINSON, JADA
06:30	REBOUND (DEF) by MILTON, TERRYN			•
06:11	GOOD! 3PTR by MILTON, TERRYN	17-29	V 12	
05:46	, ,	19-29	V 10	GOOD! LAYUP by STINSON, JADA [PNT]
05:46	FOUL (PERSONAL) by SMITH, SHYIA			
05:46	SUB OUT: SMITH, SHYIA			
05:46	SUB OUT: WRIGHT, MICHAELA			
05:46	SUB IN: FERRELL, KATIE			
05:46	SUB IN: HALVERSON, EMMA			
05:46	ODB IIV. FIALVEROOIV, EIVIIVIA	20-29	V 9	GOOD! FT by STINSON, JADA
05:40	MISSED 3PTR by HALVERSON, EMMA	20-29	V 3	GOOD: 11 by STINGON, SADA
05:15	WIGGED ST TIX BY TIALVEIXGOIN, EIWIWA			REBOUND (DEF) by MARTIN, PEYTON
05:02				
	DEDOUND (DEE) by FEDDELL KATIF			MISSED JUMPER by JACKSON, TRINITEE
04:59	REBOUND (DEF) by FERRELL, KATIE	00.00	V/40	
04:45	GOOD! 3PTR by HAWKINS, CAMRYN	20-32	V 12	
04:45	ASSIST by FERRELL, KATIE		11.12	
04:25		22-32	V 10	GOOD! JUMPER by JACKSON, TRINITEE [PNT]
04:25	FOUL (PERSONAL) by MILTON, TERRYN			
04:25				
04:25	SUB OUT: MILTON, TERRYN			
04:25	SUB IN: BENSON, BARBARA			
04:25		23-32	V 9	GOOD! FT by JACKSON, TRINITEE
04:19				FOUL (PERSONAL) by LOVE, MYA
04:19				SUB OUT: LOVE, MYA
04:19				SUB IN: BROWN, JORDYN
04:11	GOOD! LAYUP by HALVERSON, EMMA	23-34	V 11	
04:11	ASSIST by BENSON, BARBARA			
03:53				MISSED 3PTR by SZYDLOWSKA, KAROLINA
03:50	REBOUND (DEF) by WICKWARE, BRE			, , , , , , , , , , , , , , , , , , , ,
	GOOD! 3PTR by HAWKINS, CAMRYN	23-37	V 14	
03:38		20-01	V 1-7	

Time	VISITORS: UT Arlington	Score	Margin	HOME: Arkansas State
03:37				TIMEOUT 30SEC
03:37				SUB OUT: MARTIN, PEYTON
03:37				SUB IN: ROLDAN, TALIA
03:18				MISSED 3PTR by STINSON, JADA
03:16	REBOUND (DEF) by HAWKINS, CAMRYN			
03:02	TURNOVER (LOSTBALL) by HAWKINS, CAMRYN			
02:45				MISSED LAYUP by STINSON, JADA
02:40				REBOUND (OFF) by ROLDAN, TALIA
02:40				TURNOVER (OUTOFBOUNDS) by ROLDAN, TALIA
02:40	SUB OUT: FERRELL, KATIE			
02:40	SUB IN: MILTON, TERRYN			
02:40	SUB OUT: HALVERSON, EMMA			
02:40	SUB IN: WRIGHT, MICHAELA			
02:33				FOUL (PERSONAL) by BROWN, JORDYN
02:19	MISSED JUMPER by BENSON, BARBARA			, ,
02:15				REBOUND (DEF) by SZYDLOWSKA, KAROLINA
02:11				TURNOVER (LOSTBALL) by ROLDAN, TALIA
01:48	MISSED LAYUP by MILTON, TERRYN			(, , , , , , , , , , , , , , , , , , ,
01:45	,			REBOUND (DEF) by ROLDAN, TALIA
01:40				MISSED JUMPER by STINSON, JADA
01:37	REBOUND (DEF) by WRIGHT, MICHAELA			
01:37	TIMEOUT 30SEC			
01:37	SUB OUT: MILTON, TERRYN			
01:37	SUB IN: PULLEN-MONROE, MICHALA			
01:35				SUB OUT: JACKSON, TRINITEE
01:35				SUB IN: MARTIN, PEYTON
01:19	MISSED JUMPER by WICKWARE, BRE			202,. 27
01:16	REBOUND (OFF) by WICKWARE, BRE			
01:08	MISSED JUMPER by BENSON, BARBARA			
01:04				REBOUND (DEF) by MARTIN, PEYTON
00:51				MISSED LAYUP by MARTIN, PEYTON
00:51	BLOCK by WRIGHT, MICHAELA			
00:47	REBOUND (DEF) by BENSON, BARBARA			
00:36	MISSED 3PTR by HAWKINS, CAMRYN			
00:33				REBOUND (DEF) by STINSON, JADA
00:29	FOUL (PERSONAL) by PULLEN-MONROE, MICHALA			: :::: (52.) 5
00:25		25-37	V 12	GOOD! LAYUP by MARTIN, PEYTON
00:25		20 07		ASSIST by STINSON, JADA
00:02	TURNOVER (TRAVEL) by PULLEN-MONROE, MICHALA			Accier by Chineson, UADA

UT Arlington 37, Arkansas State 25

Points from (This Period)	UTA	ASU
In the Paint	6	8
Off Turns	0	0
2nd Chance	0	0
Fast Break	0	0
Bench	5	0

UT Arlington vs Arkansas State

Second Half Statistics Only February 26, 2021 at First National Bank Arena - Jonesboro



UT Arlington 23

No.	Player	S	Pts	FG	3FG	FT	OR	DR	TR	PF	Α	TO	Blk	Stl	Min	+/-
02	PULLEN-MONROE, MICHALA	G	0	0-0	0-0	0-0	0	0	0	0	0	0	0	0	3	4
21	MILTON, TERRYN	G	2	1-4	0-0	0-0	0	1	1	0	0	0	0	1	13	4
23	HAWKINS, CAMRYN	G	11	3-7	3-6	2-2	0	2	2	0	0	0	1	1	18	8
31	WICKWARE, BRE	F	4	1-3	0-1	2-2	1	1	2	0	0	0	0	0	15	1
33	BENSON, BARBARA	G	2	0-4	0-2	2-2	0	0	0	0	0	0	0	2	8	5
34	SMITH, SHYIA	F	4	1-3	0-1	2-2	0	0	0	2	0	1	0	0	10	3
40	WRIGHT, MICHAELA	С	0	0-3	0-0	0-0	2	3	5	2	2	0	0	0	13	10
41	FERRELL, KATIE	F	0	0-1	0-1	0-0	0	1	1	1	1	1	1	1	12	2
45	HALVERSON, EMMA	F	0	0-1	0-0	0-0	1	2	3	3	0	2	1	0	7	3
	TEAM		0	0-0	0-0	0-0	0	0	0	0	0	1	0	0	0	
	TOTALS		23	6-26	3-11	8-8	4	10	14	8	3	5	3	5	100	

Shooting By Period Period	FG	FG%	3FG	3FG%	FT	FT%
3rd Qtr	3-13	23%	1-5	20%	6-6	100%
4th Qtr	3-13	23%	2-6	33%	2-2	100%
2nd Half	6-26	23%	3-11	27%	8-8	100%
Game	21-61	34.4%	9-22	40.9%	9-9	100.0%

Deadball Rebounds: 0,0 Last FG Half: UTA 4th-01:20

Arkansas State 15

<i>_</i> \	tarious otato is															
No.	Player	S	Pts	FG	3FG	FT	OR	DR	TR	PF	Α	TO	Blk	Stl	Min	+/-
03	WALLACE, MORGAN	G	0	0-0	0-0	0-0	0	0	0	0	0	0	0	0	0	0
04	LOVE, MYA	G	0	0-1	0-0	0-0	1	0	1	1	0	2	1	0	15	-4
05	BROWN, JORDYN	G	0	0-1	0-1	0-0	0	0	0	1	0	1	0	0	5	-6
10	STINSON, JADA	G	5	2-7	0-2	1-1	0	4	4	1	1	1	0	0	18	-3
12	HATCHER, MATTIE	G	0	0-1	0-1	0-0	0	1	1	1	0	2	0	0	5	-4
13	ROLDAN, TALIA	F	0	0-1	0-1	0-2	1	3	4	0	0	1	1	0	8	-5
21	THIAM, SEYNABOU	С	0	0-1	0-0	0-0	1	1	2	1	0	0	0	0	2	-5
23	JACKSON, TRINITEE	F	5	1-3	0-0	3-4	2	3	5	2	0	2	1	1	12	-3
24	SZYDLOWSKA, KAROLINA	F	0	0-1	0-1	0-0	1	3	4	1	0	3	0	0	16	-5
25	WILLIAMS, KAYLA	F	0	0-1	0-1	0-0	0	0	0	0	0	0	0	0	1	-2
35	MARTIN, PEYTON	F	5	2-6	1-1	0-0	2	1	3	0	0	2	0	0	18	-3
	TEAM		0	0-0	0-0	0-0	1	0	1	0	0	1	0	0	0	
	TOTALS		15	5-23	1-8	4-7	9	16	25	8	1	15	3	1	100	

Shooting By Period Period	FG	FG%	3FG	3FG%	FT	FT%
3rd Qtr	4-12	33%	1-2	50%	4-7	57%
4th Qtr	1-11	09%	0-6	00%	0-0	0%
2nd Half	5-23	22%	1-8	13%	4-7	57%
Game	15-50	30.0%	2-13	15.4%	8-12	66.7%

Deadball Rebounds: 3,0 Last FG Half: ASU 4th-06:38

<u>Game Notes:</u>
Officials: Katie Lukanish, Neonta Williams, Joshua Hall

Attendance: 342

Start Time: 07:02 PM ET End Time: 08:43 PM ET Game Duration: 1:40 Conference Game;

Score	1st	2nd	3rd	4th	TOT
UTA	18	19	13	10	60
ASU	15	10	13	2	40

Points from (This Period)	UTA	ASU
In the Paint	6	8
Off Turns	8	3
2nd Chance	5	5
Fast Break	0	2
Ronch	2	$\overline{}$

UT Arlington vs Arkansas State

Third Quarter Statistics Only February 26, 2021 at First National Bank Arena - Jonesboro



UT Arlington 23

No.	Player	S	Pts	FG	3FG	FT	OR	DR	TR	PF	Α	TO	Blk	Stl	Min	+/-
21	MILTON, TERRYN	G	2	1-3	0-0	0-0	0	1	1	0	0	0	0	0	8	1
23	HAWKINS, CAMRYN	G	5	1-3	1-2	2-2	0	0	0	0	0	0	0	0	10	0
31	WICKWARE, BRE	F	4	1-2	0-1	2-2	0	0	0	0	0	0	0	0	10	0
34	SMITH, SHYIA	F	2	0-1	0-0	2-2	0	0	0	2	0	1	0	0	2	0
41	FERRELL, KATIE	F	0	0-1	0-1	0-0	0	0	0	1	1	0	1	1	7	0
02	PULLEN-MONROE, MICHALA	G	0	0-0	0-0	0-0	0	0	0	0	0	0	0	0	1	-1
33	BENSON, BARBARA	G	0	0-2	0-1	0-0	0	0	0	0	0	0	0	1	3	0
40	WRIGHT, MICHAELA	С	0	0-1	0-0	0-0	2	1	3	1	1	0	0	0	6	2
45	HALVERSON, EMMA	F	0	0-0	0-0	0-0	1	1	2	3	0	2	0	0	2	-2
	TEAM						0	0	0	0		1				
	TOTALS		13	3-13	1-5	6-6	3	3	6	7	2	4	1	2	50	

Shooting By Period Period FG FG% 3FG 3FG% FT FT% 2nd Half 0-0 0% 0-0 0% 0-0 0% Game 21-61 34.4% 9-22 40.9% 9-9 100.0%

Deadball Rebounds: 0,0

Arkansas State 15

No.	Player	S	Pts	FG	3FG	FT	OR	DR	TR	PF	Α	TO	Blk	Stl	Min	+/-
03	WALLACE, MORGAN	G	0	0-0	0-0	0-0	0	0	0	0	0	0	0	0	0	0
10	STINSON, JADA	G	3	1-5	0-1	1-1	0	2	2	0	1	0	0	0	10	0
23	JACKSON, TRINITEE	F	5	1-2	0-0	3-4	1	1	2	2	0	2	1	0	7	2
24	SZYDLOWSKA, KAROLINA	F	0	0-0	0-0	0-0	1	3	4	1	0	1	0	0	10	0
35	MARTIN, PEYTON	F	5	2-5	1-1	0-0	2	0	2	0	0	1	0	0	10	0
04	LOVE, MYA	G	0	0-0	0-0	0-0	0	0	0	0	0	1	0	0	7	-1
05	BROWN, JORDYN	G	0	0-0	0-0	0-0	0	0	0	0	0	0	0	0	0	0
12	HATCHER, MATTIE	G	0	0-0	0-0	0-0	0	1	1	1	0	2	0	0	3	1
13	ROLDAN, TALIA	F	0	0-0	0-0	0-2	1	0	1	0	0	1	0	0	3	-2
21	THIAM, SEYNABOU	С	0	0-0	0-0	0-0	0	0	0	0	0	0	0	0	0	0
25	WILLIAMS, KAYLA	F	0	0-0	0-0	0-0	0	0	0	0	0	0	0	0	0	0
	TEAM						1	0	1	0		0				
	TOTALS		13	4-12	1-2	4-7	6	7	13	4	1	8	1	0	50	

Shooting By Period Period 3FG 3FG% FG FG% FT FT% 2nd Half 0% 0% 0% 0-0 0-0 0-0 30.0% 66.7% Game 15-50 2-13 15.4% 8-12

Deadball Rebounds: 3,0

<u>Game Notes:</u>
Officials: Katie Lukanish, Neonta Williams, Joshua Hall

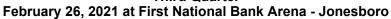
Attendance: 342

Start Time: 07:02 PM ET End Time: 08:43 PM ET Game Duration: 1:40 Conference Game;

Score	1st	2nd	3rd	4th	TOT
UTA	18	19	13	10	60
ASU	15	10	13	2	40

Points from (This Period)	UIA	ASU
In the Paint	4	6
Off Turns	8	3
2nd Chance	5	5
Fast Break	0	0
Bench	0	0

Official Play-By-Play UT Arlington vs Arkansas State Third Quarter





Period 3

Starters:
UT Arlington: 21 MILTON, TERRYN (G); 23 HAWKINS, CAMRYN (G); 31 WICKWARE, BRE (F); 34 SMITH, SHYIA (F); 41 FERRELL, KATIE (F);
Arkansas State: 3 WALLACE, MORGAN (G); 10 STINSON, JADA (G); 23 JACKSON, TRINITEE (F); 24 SZYDLOWSKA, KAROLINA (F); 35 MARTIN, PEYTON (F);

Time	VISITORS: UT Arlington	Score	Margin	HOME: Arkansas State
10:00				SUB OUT: BROWN, JORDYN
10:00				SUB OUT: ROLDAN, TALIA
10:00				SUB IN: LOVE, MYA
10:00				SUB IN: JACKSON, TRINITEE
10:00	SUB OUT: PULLEN-MONROE, MICHALA			
10:00	SUB OUT: BENSON, BARBARA			
10:00	SUB OUT: WRIGHT, MICHAELA			
10:00	SUB IN: MILTON, TERRYN			
10:00	SUB IN: SMITH, SHYIA			
10:00	SUB IN: FERRELL, KATIE			
09:45	MISSED JUMPER by HAWKINS, CAMRYN			
09:41				REBOUND (DEF) by STINSON, JADA
09:32	FOUL (PERSONAL) by SMITH, SHYIA			
09:32		26-37	V 11	GOOD! FT by JACKSON, TRINITEE
09:32		27-37	V 10	GOOD! FT by JACKSON, TRINITEE
09:12	MISSED JUMPER by SMITH, SHYIA			
09:12				BLOCK by JACKSON, TRINITEE
09:12				REBOUND (DEF) by JACKSON, TRINITEE
09:12				TURNOVER (TRAVEL) by JACKSON, TRINITEE
09:09				FOUL (PERSONAL) by JACKSON, TRINITEE
09:09	GOOD! FT by SMITH, SHYIA	27-38	V 11	
09:09	GOOD! FT by SMITH, SHYIA	27-39	V 12	
09:00				TURNOVER (BADPASS) by MARTIN, PEYTON
08:50	GOOD! JUMPER by MILTON, TERRYN [PNT]	27-41	V 14	
08:35				MISSED LAYUP by JACKSON, TRINITEE
08:33				REBOUND (OFF) by JACKSON, TRINITEE
08:33	FOUL (PERSONAL) by FERRELL, KATIE			
08:30				MISSED JUMPER by MARTIN, PEYTON
08:26				REBOUND (OFF) by MARTIN, PEYTON
08:26				MISSED LAYUP by MARTIN, PEYTON
08:24				REBOUND (OFF) by MARTIN, PEYTON
08:24		29-41	V 12	GOOD! LAYUP by MARTIN, PEYTON
08:10	MISSED JUMPER by MILTON, TERRYN			
08:07				REBOUND (DEF) by STINSON, JADA
08:03				TURNOVER (LOSTBALL) by SZYDLOWSKA, KAROLINA
07:45	TURNOVER (OTHER) by TEAM			,,,,
07:45	SUB OUT: SMITH, SHYIA			
07:45	SUB IN: HALVERSON, EMMA			
07:30	FOUL (PERSONAL) by HALVERSON, EMMA			
07:30				MISSED FT by JACKSON, TRINITEE
07:30				REBOUND (OFF) by TEAM
07:30		30-41	V 11	GOOD! FT by JACKSON, TRINITEE
07:16	TURNOVER (TRAVEL) by HALVERSON, EMMA	00 11	V	COOD. 11 by thorocold, Indianae
07:16	TIMEOUT 30SEC			
07:16	TIMEGOT SOCEO			
06:53				MISSED JUMPER by MARTIN, PEYTON
06:53	BLOCK by FERRELL, KATIE			WHOOLD SOWN EIR BY WINKTHN, I ET FOR
06:53	BEOOK BY LEKKELE, KATIL			REBOUND (OFF) by TEAM
06:47				MISSED JUMPER by STINSON, JADA
06:47	PEROLIND (DEE) by HALL/EDSON, FAMA			WIGGED JUWPER by STINSON, JADA
	REBOUND (DEF) by HALVERSON, EMMA			
06:35	FOUL (OFF) by HALVERSON, EMMA TURNOVER (OFFENSIVE) by HALVERSON, EMMA			
06:35	TORNOVER (OFFENSIVE) BY HALVERSON, EMINA			CHE OUT, MOKEON TENTE
06:35				SUB OUT: JACKSON, TRINITEE
06:35	CUR OUT HALVEDOON EMPA			SUB IN: ROLDAN, TALIA
06:35	SUB OUT: HALVERSON, EMMA			
06:35	SUB IN: WRIGHT, MICHAELA			TUDNOVED (DADDAGG) L. L. C. T. L. C.
06:10	OCCUPIL AVAID L. MACCAMARE REF. TO TO	02.12)/ 12	TURNOVER (BADPASS) by LOVE, MYA
05:47	GOOD! LAYUP by WICKWARE, BRE [PNT]	30-43	V 13	
05:47	ASSIST by FERRELL, KATIE			
05:26				MISSED JUMPER by STINSON, JADA
05:22	REBOUND (DEF) by MILTON, TERRYN			
05:11	MISSED 3PTR by FERRELL, KATIE			
05:09				REBOUND (DEF) by SZYDLOWSKA, KAROLINA
04:49	FOUL (PERSONAL) by WRIGHT, MICHAELA			
04:49				
04:49				

Time	VISITORS: UT Arlington	Score	Margin	HOME: Arkansas State
04:49	SUB IN: BENSON, BARBARA			
04:49				MISSED FT by ROLDAN, TALIA
04:49				REBOUND (OFF) by TEAM
04:49				MISSED FT by ROLDAN, TALIA
04:47	REBOUND (DEF) by WRIGHT, MICHAELA			
04:36	MISSED 3PTR by BENSON, BARBARA			
04:31				REBOUND (DEF) by SZYDLOWSKA, KAROLINA
04:12				MISSED LAYUP by STINSON, JADA
04:10				REBOUND (OFF) by ROLDAN, TALIA
04:10				TURNOVER (TRAVEL) by ROLDAN, TALIA
04:10	SUB OUT: BENSON, BARBARA			
04:10	SUB IN: SMITH, SHYIA			
03:56	FOUL (OFF) by SMITH, SHYIA			
03:56	TURNOVER (OFFENSIVE) by SMITH, SHYIA			
03:56				SUB OUT: ROLDAN, TALIA
03:56				SUB IN: JACKSON, TRINITEE
03:56	SUB OUT: SMITH, SHYIA			
03:56	SUB IN: BENSON, BARBARA			
03:39		32-43	V 11	GOOD! LAYUP by JACKSON, TRINITEE
03:20				FOUL (PERSONAL) by JACKSON, TRINITEE
03:20	GOOD! FT by HAWKINS, CAMRYN	32-44	V 12	
03:20	GOOD! FT by HAWKINS, CAMRYN	32-45	V 13	
03:20				SUB OUT: LOVE, MYA
03:20				SUB IN: HATCHER, MATTIE
02:58				MISSED 3PTR by STINSON, JADA
02:54				REBOUND (OFF) by SZYDLOWSKA, KAROLINA
02:45		35-45	V 10	GOOD! 3PTR by MARTIN, PEYTON
02:45				ASSIST by STINSON, JADA
02:08	MISSED JUMPER by MILTON, TERRYN			·
02:05	REBOUND (OFF) by WRIGHT, MICHAELA			
02:03	GOOD! 3PTR by HAWKINS, CAMRYN	35-48	V 13	
02:03	ASSIST by WRIGHT, MICHAELA			
01:40				TURNOVER (TRAVEL) by HATCHER, MATTIE
01:40	SUB OUT: MILTON, TERRYN			, , , , , ,
01:40	SUB IN: FERRELL, KATIE			
01:28	MISSED LAYUP by BENSON, BARBARA			
01:25				REBOUND (DEF) by HATCHER, MATTIE
01:21				TURNOVER (BADPASS) by HATCHER, MATTIE
01:21	STEAL by BENSON, BARBARA			
01:16	SUB OUT: BENSON, BARBARA			
01:16	SUB IN: PULLEN-MONROE, MICHALA			
00:56	MISSED LAYUP by WRIGHT, MICHAELA			
00:53				REBOUND (DEF) by SZYDLOWSKA, KAROLINA
00:45				TURNOVER (LOSTBALL) by JACKSON, TRINITEE
00:45	STEAL by FERRELL, KATIE			, , , , ,
00:31	MISSED 3PTR by WICKWARE, BRE			
00:30	REBOUND (OFF) by WRIGHT, MICHAELA			
00:30				FOUL (PERSONAL) by SZYDLOWSKA, KAROLINA
00:30	SUB OUT: WRIGHT, MICHAELA			, , , , , , , , , , , , , , , , , , , ,
00:30	SUB IN: HALVERSON, EMMA			
00:24	,			FOUL (PERSONAL) by HATCHER, MATTIE
00:24	GOOD! FT by WICKWARE, BRE	35-49	V 14	, , , , , , , , , , , , , , , , , , , ,
00:24	GOOD! FT by WICKWARE, BRE	35-50	V 15	
00:05	,	37-50	V 13	GOOD! LAYUP by STINSON, JADA [PNT]
00:05	FOUL (PERSONAL) by HALVERSON, EMMA	3. 03		2022.20. 3, 333, 337.[[111]
00:05	(= 1.2.1.1.1) - 1.1.1.1.1.1.1.1.1.1.1.1.1.1.1.1.1.1.1	38-50	V 12	GOOD! FT by STINSON, JADA
00:00	MISSED 3PTR by HAWKINS, CAMRYN	33 33		35553, 55511, 6/15/1
00:00	REBOUND (OFF) by HALVERSON, EMMA			

UT Arlington 50, Arkansas State 38

Points from (This Period)	UTA	ASU
In the Paint	4	6
Off Turns	8	3
2nd Chance	5	5
Fast Break	0	0
Bench	0	0

UT Arlington vs Arkansas State

Fourth Quarter Statistics Only February 26, 2021 at First National Bank Arena - Jonesboro



UT Arlington 10

No.	Player	S	Pts	FG	3FG	FT	OR	DR	TR	PF	Α	TO	Blk	Stl	Min	+/-
21	MILTON, TERRYN	G	0	0-1	0-0	0-0	0	0	0	0	0	0	0	1	5	3
23	HAWKINS, CAMRYN	G	6	2-4	2-4	0-0	0	2	2	0	0	0	1	1	8	8
31	WICKWARE, BRE	F	0	0-1	0-0	0-0	1	1	2	0	0	0	0	0	5	1
34	SMITH, SHYIA	F	2	1-2	0-1	0-0	0	0	0	0	0	0	0	0	8	3
41	FERRELL, KATIE	F	0	0-0	0-0	0-0	0	1	1	0	0	1	0	0	5	2
02	PULLEN-MONROE, MICHALA	G	0	0-0	0-0	0-0	0	0	0	0	0	0	0	0	2	5
33	BENSON, BARBARA	G	2	0-2	0-1	2-2	0	0	0	0	0	0	0	1	5	5
40	WRIGHT, MICHAELA	С	0	0-2	0-0	0-0	0	2	2	1	1	0	0	0	7	8
45	HALVERSON, EMMA	F	0	0-1	0-0	0-0	0	1	1	0	0	0	1	0	5	5
	TEAM						0	0	0	0		0				
	TOTALS		10	3-13	2-6	2-2	1	7	8	1	1	1	2	3	50	

 Shooting By Period Period
 FG
 FG%
 3FG
 3FG%
 FT
 FT%

 Game
 21-61
 34.4%
 9-22
 40.9%
 9-9
 100.0%

Deadball Rebounds: 0,0

Arkansas State 2

No.	Player	S	Pts	FG	3FG	FT	OR	DR	TR	PF	Α	TO	Blk	Stl	Min	+/-
03	WALLACE, MORGAN	G	0	0-0	0-0	0-0	0	0	0	0	0	0	0	0	0	0
10	STINSON, JADA	G	2	1-2	0-1	0-0	0	2	2	1	0	1	0	0	8	-3
23	JACKSON, TRINITEE	F	0	0-1	0-0	0-0	1	2	3	0	0	0	0	1	5	-5
24	SZYDLOWSKA, KAROLINA	F	0	0-1	0-1	0-0	0	0	0	0	0	2	0	0	6	-5
35	MARTIN, PEYTON	F	0	0-1	0-0	0-0	0	1	1	0	0	1	0	0	8	-3
04	LOVE, MYA	G	0	0-1	0-0	0-0	1	0	1	1	0	1	1	0	8	-3
05	BROWN, JORDYN	G	0	0-1	0-1	0-0	0	0	0	1	0	1	0	0	5	-6
12	HATCHER, MATTIE	G	0	0-1	0-1	0-0	0	0	0	0	0	0	0	0	2	-5
13	ROLDAN, TALIA	F	0	0-1	0-1	0-0	0	3	3	0	0	0	1	0	5	-3
21	THIAM, SEYNABOU	С	0	0-1	0-0	0-0	1	1	2	1	0	0	0	0	2	-5
25	WILLIAMS, KAYLA	F	0	0-1	0-1	0-0	0	0	0	0	0	0	0	0	1	-2
	TEAM						0	0	0	0		1				
	TOTALS		2	1-11	0-6	0-0	3	9	12	4	0	7	2	1	50	

 Shooting By Period
 FG
 FG%
 3FG
 3FG%
 FT
 FT%

 Game
 15-50
 30.0%
 2-13
 15.4%
 8-12
 66.7%

Deadball Rebounds: 3,0

Game Notes: Officials: Katie Lukanish, Neonta Williams, Joshua Hall

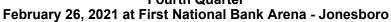
Attendance: 342

Start Time: 07:02 PM ET End Time: 08:43 PM ET Game Duration: 1:40 Conference Game;

Score	1st	2nd	3rd	4th	TOT
UTA	18	19	13	10	60
ASU	15	10	13	2	40

Points from (This Period)	UTA	ASU
In the Paint	2	2
Off Turns	0	0
2nd Chance	0	0
Fast Break	0	2
Bench	2	0

Official Play-By-Play UT Arlington vs Arkansas State **Fourth Quarter**





Period 4

Starters:
UT Arlington: 21 MILTON, TERRYN (G); 23 HAWKINS, CAMRYN (G); 31 WICKWARE, BRE (F); 34 SMITH, SHYIA (F); 41 FERRELL, KATIE (F);
Arkansas State: 3 WALLACE, MORGAN (G); 10 STINSON, JADA (G); 23 JACKSON, TRINITEE (F); 24 SZYDLOWSKA, KAROLINA (F); 35 MARTIN, PEYTON (F);

VISITORS: UT Arlington	Score	Margin	HOME: Arkansas State
			SUB OUT: HATCHER, MATTIE
			SUB IN: LOVE, MYA
SUB OUT: PULLEN-MONROE, MICHALA			
·			
SUB IN: MILTON, TERRYN			
SUB IN: SMITH, SHYIA			
SUB IN: WRIGHT, MICHAELA			
			TURNOVER (BADPASS) by SZYDLOWSKA, KAROLINA
STEAL by MILTON, TERRYN			
MISSED 3PTR by HAWKINS, CAMRYN			
			REBOUND (DEF) by JACKSON, TRINITEE
			MISSED LAYUP by MARTIN, PEYTON
			REBOUND (OFF) by JACKSON, TRINITEE
			MISSED 3PTR by SZYDLOWSKA, KAROLINA
REBOUND (DEF) by FERRELL, KATIE			
GOOD! LAYUP by SMITH, SHYIA [PNT]	38-52	V 14	
			MISSED LAYUP by JACKSON, TRINITEE
REBOUND (DEF) by WRIGHT, MICHAELA			
			SUB OUT: SZYDLOWSKA, KAROLINA
			SUB IN: BROWN, JORDYN
SUB OUT: FERRELL, KATIE			
	38-55	V 17	
	00 00	V 17	
Accier by Wittern, MICHALLA			TIMEOUT 30SEC
			1 IIVIE 00 1 000E0
			SUB OUT: JACKSON, TRINITEE
			SUB IN: ROLDAN, TALIA
FOUL (DEDSONAL) by WDICHT MICHAELA			30B III. ROLDAIN, TALIA
FOOL (PERSONAL) by WRIGHT, MICHAELA			FOUL (OFF) by CTINCON, IADA
			FOUL (OFF) by STINSON, JADA
MICOED LAYIUD IN MICHAELA			TURNOVER (OFFENSIVE) by STINSON, JADA
MISSED LAYUP by WRIGHT, MICHAELA			DEDOUND (DEE) L. DOLDAN TALLA
			REBOUND (DEF) by ROLDAN, TALIA
			MISSED 3PTR by ROLDAN, TALIA
MISSED LAYUP by WRIGHT, MICHAELA			
			BLOCK by ROLDAN, TALIA
			REBOUND (DEF) by STINSON, JADA
	40-55	V 15	GOOD! LAYUP by STINSON, JADA [FB]
MISSED JUMPER by MILTON, TERRYN			
			REBOUND (DEF) by MARTIN, PEYTON
			MISSED 3PTR by BROWN, JORDYN
			REBOUND (OFF) by LOVE, MYA
			MISSED LAYUP by LOVE, MYA
BLOCK by HAWKINS, CAMRYN			
REBOUND (DEF) by WICKWARE, BRE			
MISSED 3PTR by HAWKINS, CAMRYN			
			REBOUND (DEF) by ROLDAN, TALIA
			FOUL (OFF) by BROWN, JORDYN
			TURNOVER (OFFENSIVE) by BROWN, JORDYN
			SUB OUT: BROWN, JORDYN
			SUB IN: SZYDLOWSKA, KAROLINA
SUB OUT: MILTON, TERRYN			
SUB OUT: HAWKINS, CAMRYN			
SUB OUT: WRIGHT, MICHAELA			
·			
WHOOLD OF TIX DY CIVILITY, STITIA			PEROLIND (DEE) by DOLDAN, TALLA
			REBOUND (DEF) by ROLDAN, TALIA
			SUB OUT: ROLDAN, TALIA
			SUB IN: JACKSON, TRINITEE
OTEM IN DENION BARRARA			TURNOVER (BADPASS) by LOVE, MYA
MISSED LAYUP by WICKWARE, BRE			
	SUB OUT: PULLEN-MONROE, MICHALA SUB OUT: WICKWARE, BRE SUB OUT: HALVERSON, EMMA SUB IN: MILTON, TERRYN SUB IN: SMITH, SHYIA SUB IN: WRIGHT, MICHAELA STEAL by MILTON, TERRYN MISSED 3PTR by HAWKINS, CAMRYN REBOUND (DEF) by FERRELL, KATIE GOOD! LAYUP by SMITH, SHYIA [PNT] REBOUND (DEF) by WRIGHT, MICHAELA SUB OUT: FERRELL, KATIE SUB IN: WICKWARE, BRE GOOD! 3PTR by HAWKINS, CAMRYN ASSIST by WRIGHT, MICHAELA MISSED LAYUP by WRIGHT, MICHAELA REBOUND (DEF) by HAWKINS, CAMRYN MISSED LAYUP by WRIGHT, MICHAELA MISSED LAYUP by WRIGHT, MICHAELA MISSED LAYUP by WRIGHT, MICHAELA MISSED JUMPER by MILTON, TERRYN BLOCK by HAWKINS, CAMRYN REBOUND (DEF) by WICKWARE, BRE MISSED 3PTR by HAWKINS, CAMRYN SUB OUT: MILTON, TERRYN SUB OUT: MILTON, TERRYN SUB OUT: MILTON, TERRYN SUB OUT: HAWKINS, CAMRYN	SUB OUT: PULLEN-MONROE, MICHALA SUB OUT: WICKWARE, BRE SUB OUT: HALVERSON, EMMA SUB IN: MILTON, TERRYN SUB IN: SMITH, SHYIA SUB IN: SMITH, SHYIA SUB IN: WRIGHT, MICHAELA STEAL by MILTON, TERRYN MISSED 3PTR by HAWKINS, CAMRYN REBOUND (DEF) by FERRELL, KATIE GOOD! LAYUP by SMITH, SHYIA [PNT] 38-52 REBOUND (DEF) by WRIGHT, MICHAELA SUB OUT: FERRELL, KATIE SUB IN: WICKWARE, BRE GOOD! 3PTR by HAWKINS, CAMRYN ASSIST by WRIGHT, MICHAELA MISSED LAYUP by WRIGHT, MICHAELA FOUL (PERSONAL) by WRIGHT, MICHAELA REBOUND (DEF) by HAWKINS, CAMRYN MISSED LAYUP by WRIGHT, MICHAELA MISSED LAYUP by WRIGHT, MICHAELA BLOCK by HAWKINS, CAMRYN MISSED JUMPER by MILTON, TERRYN BLOCK by HAWKINS, CAMRYN REBOUND (DEF) by HAWKINS, CAMRYN MISSED 3PTR by HAWKINS, CAMRYN SUB OUT: WRIGHT, MICHAELA SUB IN: FERRELL, KATIE SUB OUT: MILTON, TERRYN SUB OUT: WRIGHT, MICHAELA SUB IN: FERRELL, KATIE SUB OUT: HAWKINS, CAMRYN MISSED 3PTR by SMITH, SHYIA MISSED 3PTR by SMITH, SHYIA	SUB OUT: PULLEN-MONROE, MICHALA SUB OUT: MICKWARE, BRE SUB OUT: HALVERSON, EMMA SUB IN: MILTON, TERRYN SUB IN: MILTON, TERRYN SUB IN: MILTON, TERRYN SUB IN: MILTON, TERRYN MISSED JPTR by HAWKINS, CAMRYN REBOUND (DEF) by FERRELL, KATIE GOODI LAYUP by SMITH, SHYIA (PNT) ASSIST by WRIGHT, MICHAELA SUB OUT: FERRELL, KATIE SUB IN: WICKWARE, BRE GOODI STR by HAWKINS, CAMRYN ASSIST by WRIGHT, MICHAELA MISSED LAYUP by WRIGHT, MICHAELA MISSED LAYUP by WRIGHT, MICHAELA BLOCK by HAWKINS, CAMRYN MISSED LAYUP BY WRIGHT, MICHAELA MISSED JUMPER by MILTON, TERRYN BLOCK by HAWKINS, CAMRYN MISSED JUMPER by MILTON, TERRYN BLOCK by HAWKINS, CAMRYN MISSED JUMPER by MILTON, TERRYN SUB OUT: MILTON, TERRYN SUB OUT: WIGHT, MICHAELA BLOCK BY HAWKINS, CAMRYN SUB OUT: WIGHT, MICHAELA SUB OUT: WIGHT, MICHAELA BLOCK BY HAWKINS, CAMRYN MISSED JUMPER BY MILTON, TERRYN SUB OUT: WIGHT, MICHAELA SUB IN: BERSON, BARBARA SUB IN: BERSON, BARBARA SUB IN: MERSON, BARBARA SUB IN: MERSON, BARBARA SUB IN: HERRELL, KATIE SUB IN: HALVERSON, EMMA MISSED JPTR BY SMITH, SHYIA STEAL BY BENSON, BARBARA SUB IN: HERRELL, KATIE SUB IN: HALVERSON, EMMA MISSED JPTR BY SMITH, SHYIA

Time	VISITORS: UT Arlington	Score	Margin	HOME: Arkansas State
04:25				BLOCK by LOVE, MYA
04:20	REBOUND (OFF) by WICKWARE, BRE			
04:01				FOUL (PERSONAL) by LOVE, MYA
04:01				TIMEOUT 30SEC
03:52	MISSED JUMPER by BENSON, BARBARA			
03:49				REBOUND (DEF) by JACKSON, TRINITEE
03:21				TURNOVER (SHOTCLOCK) by TEAM
03:21	SUB OUT: WICKWARE, BRE			
03:21	SUB IN: HAWKINS, CAMRYN			
02:57	TURNOVER (BADPASS) by FERRELL, KATIE			
02:57				STEAL by JACKSON, TRINITEE
02:44	OTEN L HANNIGNE CAMPION			TURNOVER (BADPASS) by MARTIN, PEYTON
02:44	STEAL by HAWKINS, CAMRYN			
02:29	MISSED JUMPER by HALVERSON, EMMA			DEDOLIND (DEE) by OTINOON, IADA
02:24				REBOUND (DEF) by STINSON, JADA
02:20				TURNOVER (TRAVEL) by SZYDLOWSKA, KAROLINA
02:20				SUB OUT: JACKSON, TRINITEE SUB IN: THIAM, SEYNABOU
02:20	SUB OUT: SMITH, SHYIA			SUB III. I HIAIVI, SETINABOU
02:20	SUB IN: WRIGHT, MICHAELA			
01:54	MISSED 3PTR by BENSON, BARBARA			
01:51	WIGOED ST TIX BY BENGON, BANDAIGA			REBOUND (DEF) by THIAM, SEYNABOU
01:47				MISSED 3PTR by STINSON, JADA
01:44	REBOUND (DEF) by HAWKINS, CAMRYN			inicologic integration in the second of the
01:42	TIMEOUT 30SEC			
01:42				SUB OUT: LOVE, MYA
01:42				SUB OUT: STINSON, JADA
01:42				SUB OUT: MARTIN, PEYTON
01:42				SUB IN: BROWN, JORDYN
01:42				SUB IN: HATCHER, MATTIE
01:42				SUB IN: ROLDAN, TALIA
01:42	SUB OUT: FERRELL, KATIE			
01:42	SUB IN: PULLEN-MONROE, MICHALA			
01:20	GOOD! 3PTR by HAWKINS, CAMRYN	40-58	V 18	
01:04				MISSED 3PTR by HATCHER, MATTIE
01:01	REBOUND (DEF) by HALVERSON, EMMA			
00:42				FOUL (PERSONAL) by THIAM, SEYNABOU
00:42				SUB OUT: SZYDLOWSKA, KAROLINA
00:42				SUB IN: WILLIAMS, KAYLA
00:42	GOOD! FT by BENSON, BARBARA	40-59	V 19	
00:42	GOOD! FT by BENSON, BARBARA	40-60	V 20	
00:29				MISSED 3PTR by WILLIAMS, KAYLA
00:26				REBOUND (OFF) by THIAM, SEYNABOU
00:23				MISSED LAYUP by THIAM, SEYNABOU
00:23	BLOCK by HALVERSON, EMMA			
00:19	REBOUND (DEF) by WRIGHT, MICHAELA			

UT Arlington 60, Arkansas State 40

Points from (This Period)	UTA	ASU
In the Paint	2	2
Off Turns	0	0
2nd Chance	0	0
Fast Break	0	2
Bench	2	0

Official Scoring/Possession Reference Chart UT Arlington vs Arkansas State Period 1





Period 1

Starters:
UT Arlington: 21 MILTON, TERRYN (G); 23 HAWKINS, CAMRYN (G); 31 WICKWARE, BRE (F); 34 SMITH, SHYIA (F); 41 FERRELL, KATIE (F);
Arkansas State: 3 WALLACE, MORGAN (G); 10 STINSON, JADA (G); 23 JACKSON, TRINITEE (F); 24 SZYDLOWSKA, KAROLINA (F); 35 MARTIN, PEYTON (F);

Time	VISITORS: UT Arlington	Score	Margin	HOME: Arkansas State
09:38		2-0	H 2	GOOD! JUMPER by JACKSON, TRINITEE [PNT]
08:41		4-0	H 4	GOOD! LAYUP by MARTIN, PEYTON
08:15	GOOD! JUMPER by FERRELL, KATIE [PNT]	4-2	H 2	
07:49		7-2	H 5	GOOD! 3PTR by STINSON, JADA [FB]
07:19	GOOD! LAYUP by SMITH, SHYIA	7-4	H 3	
06:04		9-4	H 5	GOOD! LAYUP by WALLACE, MORGAN
06:04		10-4	H 6	GOOD! FT by WALLACE, MORGAN
04:56		12-4	H 8	GOOD! JUMPER by STINSON, JADA [PNT]
04:17	GOOD! LAYUP by WICKWARE, BRE	12-6	H 6	
03:12	GOOD! JUMPER by MILTON, TERRYN	12-8	H 4	
02:45	GOOD! JUMPER by WICKWARE, BRE [FB]	12-10	H 2	
01:34	GOOD! 3PTR by FERRELL, KATIE	12-13	V 1	
01:19		14-13	H 1	GOOD! LAYUP by LOVE, MYA [PNT]
00:53		15-13	H 2	GOOD! FT by WALLACE, MORGAN [FB]
00:43	GOOD! 3PTR by BENSON, BARBARA	15-16	V 1	
00:07	GOOD! LAYUP by HALVERSON, EMMA	15-18	V 3	

UT Arlington 18, Arkansas State 15

Official Scoring/Possession Reference Chart UT Arlington vs Arkansas State Period 2





Period 2

Starters:
UT Arlington: 21 MILTON, TERRYN (G); 23 HAWKINS, CAMRYN (G); 31 WICKWARE, BRE (F); 34 SMITH, SHYIA (F); 41 FERRELL, KATIE (F);
Arkansas State: 3 WALLACE, MORGAN (G); 10 STINSON, JADA (G); 23 JACKSON, TRINITEE (F); 24 SZYDLOWSKA, KAROLINA (F); 35 MARTIN, PEYTON (F);

Time	VISITORS: UT Arlington	Score	Margin	HOME: Arkansas State
08:46	GOOD! LAYUP by WRIGHT, MICHAELA	15-20	V 5	
08:46	GOOD! FT by WRIGHT, MICHAELA	15-21	V 6	
08:31		17-21	V 4	GOOD! JUMPER by MARTIN, PEYTON [PNT]
08:12	GOOD! 3PTR by SMITH, SHYIA	17-24	V 7	
07:40	GOOD! LAYUP by SMITH, SHYIA	17-26	V 9	
06:11	GOOD! 3PTR by MILTON, TERRYN	17-29	V 12	
05:46		19-29	V 10	GOOD! LAYUP by STINSON, JADA [PNT]
05:46		20-29	V 9	GOOD! FT by STINSON, JADA
04:45	GOOD! 3PTR by HAWKINS, CAMRYN	20-32	V 12	
04:25		22-32	V 10	GOOD! JUMPER by JACKSON, TRINITEE [PNT]
04:25		23-32	V 9	GOOD! FT by JACKSON, TRINITEE
04:11	GOOD! LAYUP by HALVERSON, EMMA	23-34	V 11	
03:38	GOOD! 3PTR by HAWKINS, CAMRYN	23-37	V 14	
00:25		25-37	V 12	GOOD! LAYUP by MARTIN, PEYTON

UT Arlington 37, Arkansas State 25

Official Scoring/Possession Reference Chart **UT Arlington vs Arkansas State** Period 3





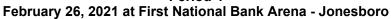
Period 3

Starters:
UT Arlington: 21 MILTON, TERRYN (G); 23 HAWKINS, CAMRYN (G); 31 WICKWARE, BRE (F); 34 SMITH, SHYIA (F); 41 FERRELL, KATIE (F);
Arkansas State: 3 WALLACE, MORGAN (G); 10 STINSON, JADA (G); 23 JACKSON, TRINITEE (F); 24 SZYDLOWSKA, KAROLINA (F); 35 MARTIN, PEYTON (F);

Time	VISITORS: UT Arlington	Score	Margin	HOME: Arkansas State
09:32		26-37	V 11	GOOD! FT by JACKSON, TRINITEE
09:32		27-37	V 10	GOOD! FT by JACKSON, TRINITEE
09:09	GOOD! FT by SMITH, SHYIA	27-38	V 11	
09:09	GOOD! FT by SMITH, SHYIA	27-39	V 12	
08:50	GOOD! JUMPER by MILTON, TERRYN [PNT]	27-41	V 14	
08:24		29-41	V 12	GOOD! LAYUP by MARTIN, PEYTON
07:30		30-41	V 11	GOOD! FT by JACKSON, TRINITEE
05:47	GOOD! LAYUP by WICKWARE, BRE [PNT]	30-43	V 13	
03:39		32-43	V 11	GOOD! LAYUP by JACKSON, TRINITEE
03:20	GOOD! FT by HAWKINS, CAMRYN	32-44	V 12	
03:20	GOOD! FT by HAWKINS, CAMRYN	32-45	V 13	
02:45		35-45	V 10	GOOD! 3PTR by MARTIN, PEYTON
02:03	GOOD! 3PTR by HAWKINS, CAMRYN	35-48	V 13	
00:24	GOOD! FT by WICKWARE, BRE	35-49	V 14	
00:24	GOOD! FT by WICKWARE, BRE	35-50	V 15	
00:05		37-50	V 13	GOOD! LAYUP by STINSON, JADA [PNT]
00:05		38-50	V 12	GOOD! FT by STINSON, JADA

UT Arlington 50, Arkansas State 38

Official Scoring/Possession Reference Chart UT Arlington vs Arkansas State Period 4





Period 4

Starters:
UT Arlington: 21 MILTON, TERRYN (G); 23 HAWKINS, CAMRYN (G); 31 WICKWARE, BRE (F); 34 SMITH, SHYIA (F); 41 FERRELL, KATIE (F);
Arkansas State: 3 WALLACE, MORGAN (G); 10 STINSON, JADA (G); 23 JACKSON, TRINITEE (F); 24 SZYDLOWSKA, KAROLINA (F); 35 MARTIN, PEYTON (F);

Time	VISITORS: UT Arlington	Score	Margin	HOME: Arkansas State
08:34	GOOD! LAYUP by SMITH, SHYIA [PNT]	38-52	V 14	
07:51	GOOD! 3PTR by HAWKINS, CAMRYN	38-55	V 17	
06:38		40-55	V 15	GOOD! LAYUP by STINSON, JADA [FB]
01:20	GOOD! 3PTR by HAWKINS, CAMRYN	40-58	V 18	
00:42	GOOD! FT by BENSON, BARBARA	40-59	V 19	
00:42	GOOD! FT by BENSON, BARBARA	40-60	V 20	

UT Arlington 60, Arkansas State 40

Official Substitutions Log UT Arlington vs Arkansas State Period 1 February 26, 2021 at First National Bank Arena - Jonesboro

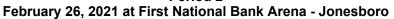




VISITORS: UT Arlington	Time	Score	HOME: Arkansas State
21 MILTON,TERRYN			3 WALLACE,MORGAN
23 HAWKINS,CAMRYN			10 STINSON,JADA
31 WICKWARE,BRE			23 JACKSON,TRINITEE
34 SMITH,SHYIA			24 SZYDLOWSKA,KAROLINA
41 FERRELL,KATIE			35 MARTIN,PEYTON
	07:09	4-7	SUB OUT: JACKSON,TRINITEE
	07:09		SUB IN: LOVE,MYA
	06:04	4-9	SUB OUT: MARTIN,PEYTON
	06:04		SUB IN: JACKSON,TRINITEE
SUB OUT: 34 SMITH,SHYIA	06:04		
SUB IN: 45 HALVERSON,EMMA	06:04		
	04:10	6-12	SUB OUT: JACKSON,TRINITEE
	04:10		SUB IN: MARTIN,PEYTON
SUB OUT: 41 FERRELL,KATIE	04:10		
SUB IN: 33 BENSON,BARBARA	04:10		
	02:13	10-12	SUB OUT: SZYDLOWSKA,KAROLINA
	02:13		SUB IN: BROWN, JORDYN
SUB OUT: 21 MILTON, TERRYN	02:13		
SUB OUT: 23 HAWKINS,CAMRYN	02:13		
SUB IN: 34 SMITH,SHYIA	02:13		
SUB IN: 41 FERRELL,KATIE	02:13		

UT Arlington 18, Arkansas State 15

Official Substitutions Log UT Arlington vs Arkansas State Period 2

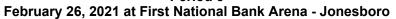




VISITORS: UT Arlington	Time	Score	HOME: Arkansas State
21 MILTON,TERRYN			3 WALLACE,MORGAN
23 HAWKINS,CAMRYN			10 STINSON,JADA
31 WICKWARE,BRE			23 JACKSON,TRINITEE
34 SMITH,SHYIA			24 SZYDLOWSKA,KAROLINA
41 FERRELL,KATIE			35 MARTIN,PEYTON
SUB OUT: 31 WICKWARE,BRE	10:00	-	
SUB OUT: 45 HALVERSON,EMMA	10:00		
SUB IN: 21 MILTON, TERRYN	10:00		
SUB IN: 40 WRIGHT, MICHAELA	10:00		
	09:41	-	SUB OUT: BROWN, JORDYN
	09:41		SUB IN: SZYDLOWSKA,KAROLINA
SUB OUT: 41 FERRELL,KATIE	08:46	21-15	
SUB IN: 31 WICKWARE,BRE	08:46		
	07:09	26-17	SUB OUT: WALLACE,MORGAN
	07:09		SUB IN: JACKSON,TRINITE
SUB OUT: 33 BENSON,BARBARA	07:09		
SUB IN: 23 HAWKINS, CAMRYN	07:09		
SUB OUT: 34 SMITH,SHYIA	05:46	29-19	
SUB OUT: 40 WRIGHT, MICHAELA	05:46		
SUB IN: 41 FERRELL,KATIE	05:46		
SUB IN: 45 HALVERSON,EMMA	05:46		
SUB OUT: 21 MILTON, TERRYN	04:25	32-22	
SUB IN: 33 BENSON,BARBARA	04:25		
	04:19	32-23	SUB OUT: LOVE,MY
	04:19		SUB IN: BROWN, JORDY
	03:37	37-23	SUB OUT: MARTIN,PEYTO
	03:37		SUB IN: ROLDAN, TALIA
SUB OUT: 41 FERRELL,KATIE	02:40	37-23	
SUB IN: 21 MILTON, TERRYN	02:40		
SUB OUT: 45 HALVERSON,EMMA	02:40		
SUB IN: 40 WRIGHT, MICHAELA	02:40		
SUB OUT: 21 MILTON, TERRYN	01:37	37-23	
SUB IN: 2 PULLEN-MONROE, MICHALA	01:37		
	01:35	37-23	SUB OUT: JACKSON,TRINITEI
	01:35		SUB IN: MARTIN, PEYTON

UT Arlington 37, Arkansas State 25

Official Substitutions Log UT Arlington vs Arkansas State Period 3

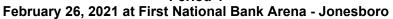




VISITORS: UT Arlington	Time	Score	HOME: Arkansas State
21 MILTON,TERRYN			3 WALLACE,MORGAN
23 HAWKINS,CAMRYN			10 STINSON,JADA
31 WICKWARE,BRE			23 JACKSON,TRINITEE
34 SMITH,SHYIA			24 SZYDLOWSKA,KAROLINA
41 FERRELL,KATIE			35 MARTIN,PEYTON
	10:00	-	SUB OUT: BROWN, JORDYN
	10:00		SUB OUT: ROLDAN,TALIA
	10:00		SUB IN: LOVE,MYA
	10:00		SUB IN: JACKSON,TRINITEE
SUB OUT: 2 PULLEN-MONROE,MICHALA	10:00		
SUB OUT: 33 BENSON,BARBARA	10:00		
SUB OUT: 40 WRIGHT,MICHAELA	10:00		
SUB IN: 21 MILTON, TERRYN	10:00		
SUB IN: 34 SMITH, SHYIA	10:00		
SUB IN: 41 FERRELL,KATIE	10:00		
SUB OUT: 34 SMITH, SHYIA	07:45	41-29	
SUB IN: 45 HALVERSON,EMMA	07:45		
	06:35	41-30	SUB OUT: JACKSON,TRINITEE
	06:35		SUB IN: ROLDAN,TALIA
SUB OUT: 45 HALVERSON,EMMA	06:35		
SUB IN: 40 WRIGHT, MICHAELA	06:35		
SUB OUT: 41 FERRELL,KATIE	04:49	43-30	
SUB IN: 33 BENSON,BARBARA	04:49		
SUB OUT: 33 BENSON,BARBARA	04:10	43-30	
SUB IN: 34 SMITH, SHYIA	04:10		
	03:56	43-30	SUB OUT: ROLDAN,TALIA
	03:56		SUB IN: JACKSON,TRINITEE
SUB OUT: 34 SMITH,SHYIA	03:56		
SUB IN: 33 BENSON,BARBARA	03:56		
	03:20	45-32	SUB OUT: LOVE,MYA
	03:20		SUB IN: HATCHER,MATTIE
SUB OUT: 21 MILTON, TERRYN	01:40	48-35	,
SUB IN: 41 FERRELL,KATIE	01:40		
SUB OUT: 33 BENSON,BARBARA	01:16	48-35	
SUB IN: 2 PULLEN-MONROE, MICHALA	01:16		
SUB OUT: 40 WRIGHT, MICHAELA	00:30	48-35	
SUB IN: 45 HALVERSON,EMMA	00:30		

UT Arlington 50, Arkansas State 38

Official Substitutions Log UT Arlington vs Arkansas State Period 4





VISITORS: UT Arlington	Time	Score	HOME: Arkansas State
21 MILTON,TERRYN			3 WALLACE,MORGAN
23 HAWKINS,CAMRYN			10 STINSON,JADA
31 WICKWARE,BRE			23 JACKSON,TRINITEE
34 SMITH,SHYIA			24 SZYDLOWSKA,KAROLINA
41 FERRELL,KATIE			35 MARTIN,PEYTON
	10:00	-	SUB OUT: HATCHER,MATTIE
	10:00		SUB IN: LOVE,MYA
SUB OUT: 2 PULLEN-MONROE,MICHALA	10:00		
SUB OUT: 31 WICKWARE,BRE	10:00		
SUB OUT: 45 HALVERSON,EMMA	10:00		
SUB IN: 21 MILTON, TERRYN	10:00		
SUB IN: 34 SMITH,SHYIA	10:00		
SUB IN: 40 WRIGHT, MICHAELA	10:00		
	08:12	52-38	SUB OUT: SZYDLOWSKA,KAROLINA
	08:12		SUB IN: BROWN, JORDYN
SUB OUT: 41 FERRELL,KATIE	08:12		22 21.7,20.12.7.
SUB IN: 31 WICKWARE,BRE	08:12		
,	07:46	55-38	SUB OUT: JACKSON,TRINITEE
	07:46		SUB IN: ROLDAN, TALIA
	05:14	55-40	SUB OUT: BROWN, JORDYN
	05:14		SUB IN: SZYDLOWSKA,KAROLINA
SUB OUT: 21 MILTON, TERRYN	05:14		000 1111 021 021 011 1,11 111 1021 1111
SUB OUT: 23 HAWKINS,CAMRYN	05:14		
SUB OUT: 40 WRIGHT, MICHAELA	05:14		
SUB IN: 33 BENSON,BARBARA	05:14		
SUB IN: 41 FERRELL,KATIE	05:14		
SUB IN: 45 HALVERSON,EMMA	05:14		
ODD III. TO THE EVER CONT, ENTITY	04:50	55-40	SUB OUT: ROLDAN.TALIA
	04:50	00 10	SUB IN: JACKSON,TRINITEE
SUB OUT: 31 WICKWARE,BRE	03:21	55-40	COD III. O TORCOTI, ITAITIEE
SUB IN: 23 HAWKINS,CAMRYN	03:21	00-40	
OOB III. 20 TIAWITINO,OAWITTI	02:20	55-40	SUB OUT: JACKSON,TRINITEE
	02:20	33-40	SUB IN: THIAM,SEYNABOU
SUB OUT: 34 SMITH,SHYIA	02:20		SOB IN. THAM,SETIADOO
SUB IN: 40 WRIGHT, MICHAELA	02:20		
30B IN. 40 WRIGHT, WICHAELA	01:42	55-40	SUB OUT: LOVE,MYA
	01:42	55-40	SUB OUT: STINSON,JADA
	01:42		SUB OUT: MARTIN,PEYTON
	01:42		SUB IN: BROWN, JORDYN
	01:42		,
			SUB IN: HATCHER, MATTIE
CUD OUT, 44 FEDDELL KATIF	01:42		SUB IN: ROLDAN,TALIA
SUB OUT: 41 FERRELL,KATIE	01:42		
SUB IN: 2 PULLEN-MONROE,MICHALA	01:42	50.40	OUR OUT OTVIN OWIGHT WATER
	00:42	58-40	SUB OUT: SZYDLOWSKA,KAROLINA
	00:42		SUB IN: WILLIAMS,KAYLA

UT Arlington 60, Arkansas State 40