FINAL SCORE



Florida State

62



Louisville

60

ACC Women's Basketball Tournament

March 07, 2020 • Greensboro Coliseum - Greensboro, NC



FINAL STATISTICS

Official Box Score Florida State vs Louisville **Game Totals -- Final Statistics** March 07, 2020 at Greensboro Coliseum - Greensboro, NC



Florida State 62

No.	Player	S	Pts	FG	3FG	FT	OR	DR	TR	PF	Α	TO	Blk	Stl	Min	+/-
12	EKHOMU, NICKI	G	14	5-16	1-5	3-4	0	1	1	1	5	0	0	2	36	2
13	WOOLFOLK, NAUSIA	G	16	6-12	2-3	2-2	2	2	4	1	4	4	0	1	34	4
15	GILLESPIE, KIAH	F	15	7-13	1-2	0-0	5	11	16	0	0	3	0	0	35	-6
24	JONES, MO.	G	4	2-5	0-0	0-0	2	4	6	2	0	2	0	0	27	7
32	MYERS, VALENCIA	F	0	0-3	0-0	0-0	0	1	1	4	2	2	0	0	16	3
01	BALDWIN, RIVER	С	3	1-2	0-0	1-1	1	0	1	0	0	0	0	0	8	4
02	PUISIS, SAMMIE	G	6	2-4	2-3	0-0	1	2	3	0	0	3	0	1	25	-9
10	WEBER, KOURTNEY	G	4	1-4	0-0	2-2	1	1	2	1	0	1	0	2	19	3
34	CLARKSON, LONDON	F	0	0-0	0-0	0-0	0	0	0	0	0	0	0	0	1	2
	TEAM						2	0	2	0		0				
	TOTALS		62	24-59	6-13	8-9	14	22	36	9	11	15	0	6	200	

Shooting By Period

Period	FG	FG%	3FG	3FG%	FT	FT%
1st Qtr	8-12	67%	2-3	67%	0-0	0%
2nd Qtr	5-16	31%	2-5	40%	0-0	0%
3rd Qtr	8-17	47%	1-2	50%	1-1	100%
4th Qtr	3-14	21%	1-3	33%	7-8	88%
1st Half	13-28	46%	4-8	50%	0-0	0%
2nd Half	11-31	35%	2-5	40%	8-9	89%
Game	24-59	40.7%	6-13	46.2%	8-9	88.9%

Deadball Rebounds: 2,1 Last FG: 4th-00:56 Biggest Run: 10-0 Largest lead: By 8 at 3rd-01:36 Technical Fouls: None.

Louisville 60

No.	Player	S	Pts	FG	3FG	FT	OR	DR	TR	PF	Α	TO	Blk	Stl	Min	+/-
01	EVANS, DANA	G	16	4-14	3-7	5-6	0	4	4	1	6	4	0	0	39	-4
04	BALOGUN, ELIZABETH	G	0	0-1	0-0	0-0	0	0	0	2	0	0	0	0	15	-6
21	SHOOK, KYLEE	F	10	4-6	2-2	0-0	1	3	4	2	1	0	0	1	20	-10
23	JONES, JAZMINE	G	15	7-17	0-1	1-1	3	7	10	4	2	4	2	0	33	-9
33	DUNHAM, BIONCA	F	6	3-10	0-0	0-0	3	1	4	1	1	2	0	2	31	0
02	DIOP, YACINE	G	10	4-8	2-2	0-0	1	2	3	3	0	1	0	2	32	11
05	ROBINSON, MYKASA	G	2	1-1	0-0	0-0	0	1	1	1	0	1	0	1	20	5
22	DIXON, ELIZABETH	F	1	0-0	0-0	1-2	2	0	2	0	0	0	1	0	10	3
	TEAM						1	2	3	0		0				
	TOTALS		60	23-57	7-12	7-9	11	20	31	14	10	12	3	6	200	

Shooting	Βv	Period

oncouning by a onco						
Period	FG	FG%	3FG	3FG%	FT	FT%
1st Qtr	4-17	24%	2-3	67%	0-0	0%
2nd Qtr	7-12	58%	4-4	100%	2-2	100%
3rd Qtr	5-14	36%	1-4	25%	2-3	67%
4th Qtr	7-14	50%	0-1	00%	3-4	75%
1st Half	11-29	38%	6-7	86%	2-2	100%
2nd Half	12-28	43%	1-5	20%	5-7	71%
Game	23-57	40.4%	7-12	58.3%	7-9	77.8%

Deadball Rebounds: 2,0 Last FG: 4th-00:09 Biggest Run: 10-0 Largest lead: By 3 at 3rd-07:57 Technical Fouls: None.

<u>Game Notes:</u>
Officials: **Denise Brooks,Bruce Morris,Billy Smith**

Start Time: 12:02 PM ET End Time: 01:55 PM ET Game Duration: 1:53 Neutral Court;

Score	1st	2nd	3rd	4th	TOT
FSU	18	12	18	14	62
UL.	10	20	13	17	60

FSU led for 28:10. UL. led for 5:15. Game was tied for 6:35. Times tied: 7 Lead Changes: 14

Points from	F50	UL.
In the Paint	26	22
Off Turns	11	20
2nd Chance	13	7
Fast Break	0	8
Bench	13	13

Official Box Score Florida State vs Louisville First Half Statistics Only March 07, 2020 at Greensboro Coliseum - Greensboro, NC



Florida State 30

No.	Player	S	Pts	FG	3FG	FT	OR	DR	TR	PF	Α	TO	Blk	Stl	Min	+/-
01	BALDWIN, RIVER	С	0	0-1	0-0	0-0	1	0	1	0	0	0	0	0	6	-2
02	PUISIS, SAMMIE	G	3	1-2	1-2	0-0	0	2	2	0	0	2	0	1	11	-6
10	WEBER, KOURTNEY	G	2	1-1	0-0	0-0	0	1	1	0	0	1	0	0	9	1
12	EKHOMU, NICKI	G	9	4-10	1-4	0-0	0	1	1	1	3	0	0	2	17	1
13	WOOLFOLK, NAUSIA	G	8	3-6	2-2	0-0	2	0	2	1	2	1	0	1	17	-2
15	GILLESPIE, KIAH	F	4	2-3	0-0	0-0	1	4	5	0	0	2	0	0	15	-5
24	JONES, MO.	G	4	2-5	0-0	0-0	1	4	5	0	0	1	0	0	13	7
32	MYERS, VALENCIA	F	0	0-0	0-0	0-0	0	1	1	1	2	2	0	0	11	4
34	CLARKSON, LONDON	F	0	0-0	0-0	0-0	0	0	0	0	0	0	0	0	1	2
	TEAM		0	0-0	0-0	0-0	2	0	2	0	0	0	0	0	0	
	TOTALS		30	13-28	4-8	0-0	7	13	20	3	7	9	0	4	100	

Shooting By Period Period	FG	FG%	3FG	3FG%	FT	FT%
1st Qtr	8-12	67%	2-3	67%	0-0	0%
2nd Qtr	5-16	31%	2-5	40%	0-0	0%
1st Half	13-28	46%	4-8	50%	0-0	0%
Game	24-59	40.7%	6-13	46.2%	8-9	88.9%

Deadball Rebounds: 2,1 Last FG Half: FSU 2nd-00:57

Louisville 30

	10111000															
No.	Player	S	Pts	FG	3FG	FT	OR	DR	TR	PF	Α	TO	Blk	Stl	Min	+/-
01	EVANS, DANA	G	13	4-8	3-4	2-2	0	3	3	0	4	2	0	0	20	0
02	DIOP, YACINE	G	5	2-4	1-1	0-0	1	1	2	0	0	0	0	1	17	7
04	BALOGUN, ELIZABETH	G	0	0-1	0-0	0-0	0	0	0	1	0	0	0	0	10	0
05	ROBINSON, MYKASA	G	0	0-0	0-0	0-0	0	0	0	0	0	0	0	1	5	1
21	SHOOK, KYLEE	F	6	2-4	2-2	0-0	1	2	3	2	0	0	0	0	12	-5
22	DIXON, ELIZABETH	F	0	0-0	0-0	0-0	1	0	1	0	0	0	1	0	8	3
23	JONES, JAZMINE	G	2	1-6	0-0	0-0	1	0	1	0	1	1	0	0	13	-7
33	DUNHAM, BIONCA	F	4	2-6	0-0	0-0	0	1	1	0	1	1	0	2	15	1
	TEAM		0	0-0	0-0	0-0	1	0	1	0	0	0	0	0	0	
	TOTALS		30	11-29	6-7	2-2	5	7	12	3	6	4	1	4	100	

Shooting By Period						
Period	FG	FG%	3FG	3FG%	FT	FT%
1st Qtr	4-17	24%	2-3	67%	0-0	0%
2nd Qtr	7-12	58%	4-4	100%	2-2	100%
1st Half	11-29	38%	6-7	86%	2-2	100%
Game	23-57	40.4%	7-12	58.3%	7-9	77.8%

Deadball Rebounds: 2,0 Last FG Half: UL. 2nd-00:00

<u>Game Notes:</u>
Officials: **Denise Brooks,Bruce Morris,Billy Smith**

Start Time: 12:02 PM ET End Time: 01:55 PM ET Game Duration: 1:53 Neutral Court;

Score	1st	2nd	3rd	4th	TOT
FSU	18	12	18	14	62
UL.	10	20	13	17	60

Points from (This Period)	FSU	UL.
In the Paint	8	8
Off Turns	2	13
2nd Chance	7	2
Fast Break	0	4
Bench	5	5

Official Box Score Florida State vs Louisville First Quarter Statistics Only March 07, 2020 at Greensboro Coliseum - Greensboro, NC



Florida State 18

No.	Player	S	Pts	FG	3FG	FT	OR	DR	TR	PF	Α	TO	Blk	Stl	Min	+/-
12	EKHOMU, NICKI	G	7	3-6	1-2	0-0	0	1	1	0	1	0	0	1	8	6
13	WOOLFOLK, NAUSIA	G	5	2-3	1-1	0-0	0	0	0	1	1	1	0	1	9	6
15	GILLESPIE, KIAH	F	4	2-2	0-0	0-0	0	3	3	0	0	1	0	0	7	4
24	JONES, MO.	G	0	0-0	0-0	0-0	0	2	2	0	0	1	0	0	6	11
32	MYERS, VALENCIA	F	0	0-0	0-0	0-0	0	1	1	1	2	0	0	0	6	11
01	BALDWIN, RIVER	С	0	0-0	0-0	0-0	0	0	0	0	0	0	0	0	4	-3
02	PUISIS, SAMMIE	G	0	0-0	0-0	0-0	0	1	1	0	0	0	0	0	2	2
10	WEBER, KOURTNEY	G	2	1-1	0-0	0-0	0	1	1	0	0	1	0	0	7	1
34	CLARKSON, LONDON	F	0	0-0	0-0	0-0	0	0	0	0	0	0	0	0	1	2
	TEAM						1	0	1	0		0				
	TOTALS		18	8-12	2-3	0-0	1	9	10	2	4	4	0	2	50	

Shooting By Period FG% 3FG% FT% Period FG 3FG FT 1st Qtr 8-12 67% 67% 0-0 0% 2-3 2nd Qtr 5-16 31% 2-5 40% 0-0 0% 1st Half 8-12 67% 2-3 67% 0-0 0% 1st Half 13-28 46% 4-8 50% 0-0 0% 24-59 40.7% 6-13 46.2% 88.9% Game 8-9

Deadball Rebounds: 2,1

Louisville 10

No.	Player	S	Pts	FG	3FG	FT	OR	DR	TR	PF	Α	TO	Blk	Stl	Min	+/-
01	EVANS, DANA	G	0	0-4	0-1	0-0	0	1	1	0	2	0	0	0	10	-8
04	BALOGUN, ELIZABETH	G	0	0-1	0-0	0-0	0	0	0	0	0	0	0	0	4	-9
21	SHOOK, KYLEE	F	6	2-4	2-2	0-0	1	2	3	1	0	0	0	0	10	-8
23	JONES, JAZMINE	G	2	1-6	0-0	0-0	1	0	1	0	0	1	0	0	9	-6
33	DUNHAM, BIONCA	F	2	1-2	0-0	0-0	0	0	0	0	1	1	0	1	7	-4
02	DIOP, YACINE	G	0	0-0	0-0	0-0	0	0	0	0	0	0	0	1	7	-1
05	ROBINSON, MYKASA	G	0	0-0	0-0	0-0	0	0	0	0	0	0	0	0	0	0
22	DIXON, ELIZABETH	F	0	0-0	0-0	0-0	1	0	1	0	0	0	0	0	3	-4
	TEAM						1	0	1	0		0				
	TOTALS		10	4-17	2-3	0-0	4	3	7	1	3	2	0	2	50	

Shooting By Period						
Period	FG	FG%	3FG	3FG%	FT	FT%
1st Qtr	4-17	24%	2-3	67%	0-0	0%
2nd Qtr	7-12	58%	4-4	100%	2-2	100%
1st Half	4-17	24%	2-3	67%	0-0	0%
1st Half	11-29	38%	6-7	86%	2-2	100%
Game	23-57	40.4%	7-12	58.3%	7-9	77.8%

Deadball Rebounds: 2,0

<u>Game Notes:</u>
Officials: **Denise Brooks,Bruce Morris,Billy Smith**

Start Time: 12:02 PM ET End Time: 01:55 PM ET Game Duration: 1:53 Neutral Court;

Score	1st	2nd	3rd	4th	TOT
FSU	18	12	18	14	62
UI	10	20	13	17	60

Points from (This Period)	FSU	UL.
In the Paint	6	4
Off Turns	2	5
2nd Chance	2	0
Fast Break	0	0
Bench	2	0

Official Play-By-Play Florida State vs Louisville First Quarter March 07, 2020 at Greensboro Coliseum - Greensboro, NC



Period 1

Starters:
Florida State: 12 EKHOMU, NICKI (G); 13 WOOLFOLK, NAUSIA (G); 15 GILLESPIE, KIAH (F); 24 JONES, MO. (G); 32 MYERS, VALENCIA (F);
Louisville: 1 EVANS, DANA (G); 4 BALOGUN, ELIZABETH (G); 21 SHOOK, KYLEE (F); 23 JONES, JAZMINE (G); 33 DUNHAM, BIONCA (F);

Time	VISITORS: Florida State	Score	Margin	HOME: Louisville
09:47				MISSED JUMPER by JONES, JAZMINE
09:43	REBOUND (DEF) by GILLESPIE, KIAH			
09:22	MISSED JUMPER by EKHOMU, NICKI			
09:21	REBOUND (OFF) by TEAM			
09:18	GOOD! JUMPER by GILLESPIE, KIAH [PNT]	0-2	V 2	
09:18	ASSIST by WOOLFOLK, NAUSIA			
08:58				MISSED 3PTR by EVANS, DANA
08:56	REBOUND (DEF) by EKHOMU, NICKI			
08:32	MISSED JUMPER by WOOLFOLK, NAUSIA			
08:27				REBOUND (DEF) by SHOOK, KYLEE
08:23				MISSED JUMPER by BALOGUN, ELIZABETH
08:19	REBOUND (DEF) by GILLESPIE, KIAH			
08:06	GOOD! 3PTR by EKHOMU, NICKI	0-5	V 5	
08:06	ASSIST by MYERS, VALENCIA			
07:46				MISSED JUMPER by DUNHAM, BIONCA
07:43				REBOUND (OFF) by SHOOK, KYLEE
07:38				MISSED LAYUP by EVANS, DANA
07:35	REBOUND (DEF) by MYERS, VALENCIA			
07:25	GOOD! JUMPER by GILLESPIE, KIAH	0-7	V 7	
07:25	ASSIST by MYERS, VALENCIA			
07:09				TURNOVER (BADPASS) by JONES, JAZMINE
07:09	STEAL by EKHOMU, NICKI			
06:41	FOUL (OFF) by WOOLFOLK, NAUSIA			
06:41	TURNOVER (OFFENSIVE) by WOOLFOLK, NAUSIA			
06:41				SUB OUT: BALOGUN, ELIZABETH
06:41				SUB IN: DIOP, YACINE
06:41	SUB OUT: JONES, MO.			OOD III. DIOI , INGINE
06:41	SUB OUT: MYERS, VALENCIA			
06:41	SUB IN: BALDWIN, RIVER			
06:41	SUB IN: WEBER, KOURTNEY			
06:24	OOD IIV. WEBEN, NOONINET	3-7	V 4	GOOD! 3PTR by SHOOK, KYLEE
06:24		3-1	V 4	•
	MICCED 2DTD by EKLIOMIL NICKI			ASSIST by EVANS, DANA
05:59	MISSED 3PTR by EKHOMU, NICKI			DEDOLIND (DEE) In OLIOOK 10/1 EE
05:57				REBOUND (DEF) by SHOOK, KYLEE
05:50	DEDOUBLE (DEE) 1 OUL FORIE (MAIL			MISSED LAYUP by EVANS, DANA
05:48	REBOUND (DEF) by GILLESPIE, KIAH			
05:43	GOOD! LAYUP by EKHOMU, NICKI [PNT]	3-9	V 6	
05:17		6-9	V 3	GOOD! 3PTR by SHOOK, KYLEE
05:17				ASSIST by DUNHAM, BIONCA
04:53	TURNOVER (BADPASS) by GILLESPIE, KIAH			
04:53				STEAL by DUNHAM, BIONCA
04:47		8-9	V 1	GOOD! LAYUP by JONES, JAZMINE [PNT]
04:28	MISSED JUMPER by EKHOMU, NICKI			
04:26				REBOUND (DEF) by EVANS, DANA
04:22				MISSED JUMPER by SHOOK, KYLEE
04:18	REBOUND (DEF) by WEBER, KOURTNEY			
04:01	GOOD! 3PTR by WOOLFOLK, NAUSIA	8-12	V 4	
04:01	ASSIST by EKHOMU, NICKI			
03:37		10-12	V 2	GOOD! LAYUP by DUNHAM, BIONCA [PNT]
03:37				ASSIST by EVANS, DANA
03:19	GOOD! JUMPER by WEBER, KOURTNEY	10-14	V 4	
02:51				TURNOVER (LOSTBALL) by DUNHAM, BIONCA
02:51	STEAL by WOOLFOLK, NAUSIA			
02:51				
02:51				SUB OUT: DUNHAM, BIONCA
02:51				SUB IN: DIXON, ELIZABETH
02:51	SUB OUT: BALDWIN, RIVER			
02:51	SUB OUT: WOOLFOLK, NAUSIA			
02:51	SUB OUT: GILLESPIE, KIAH			
02:51	SUB IN: JONES, MO.			
02:51	SUB IN: MYERS, VALENCIA			
02:51	SUB IN: CLARKSON, LONDON			
02:29	GOOD! JUMPER by EKHOMU, NICKI	10-16	V 6	
02:08			-	MISSED JUMPER by JONES, JAZMINE
02:06	REBOUND (DEF) by JONES, MO.			modes dom Erroy dones, oralline
02.00				FOUL (PERSONAL) by SHOOK, KYLEE
01.51				TOOL (I LINGUINAL) BY SHOOK, KILEE
01:51	SUB OUT: CLARKSON, LONDON			
01:51	SUB OUT: CLARKSON, LONDON SUB IN: PUISIS SAMMIE			
	SUB OUT: CLARKSON, LONDON SUB IN: PUISIS, SAMMIE TURNOVER (OTHER) by JONES, MO.			

Time	VISITORS: Florida State	Score	Margin	HOME: Louisville
01:31	SUB IN: WOOLFOLK, NAUSIA			
01:19				MISSED JUMPER by JONES, JAZMINE
01:16				REBOUND (OFF) by DIXON, ELIZABETH
01:12	FOUL (PERSONAL) by MYERS, VALENCIA			
01:06				MISSED JUMPER by JONES, JAZMINE
01:06				REBOUND (OFF) by TEAM
01:04				MISSED JUMPER by SHOOK, KYLEE
00:59				REBOUND (OFF) by JONES, JAZMINE
00:59				MISSED LAYUP by JONES, JAZMINE
00:57	REBOUND (DEF) by JONES, MO.			
00:50	TURNOVER (LOSTBALL) by WEBER, KOURTNEY			
00:50				STEAL by DIOP, YACINE
00:50				SUB OUT: JONES, JAZMINE
00:50				SUB IN: BALOGUN, ELIZABETH
00:29				MISSED JUMPER by EVANS, DANA
00:27	REBOUND (DEF) by PUISIS, SAMMIE			
00:05	GOOD! LAYUP by WOOLFOLK, NAUSIA	10-18	V 8	

Florida State 18, Louisville 10

Points from (This Period)	FSU	UL.
In the Paint	6	4
Off Turns	2	5
2nd Chance	2	0
Fast Break	0	0
Bench	2	0

Official Box Score Florida State vs Louisville Second Quarter Statistics Only March 07, 2020 at Greensboro Coliseum - Greensboro, NC



Florida State 12

No.	Player	S	Pts	FG	3FG	FT	OR	DR	TR	PF	Α	TO	Blk	Stl	Min	+/-
12	EKHOMU, NICKI	G	2	1-4	0-2	0-0	0	0	0	1	2	0	0	1	9	-5
13	WOOLFOLK, NAUSIA	G	3	1-3	1-1	0-0	2	0	2	0	1	0	0	0	8	-8
15	GILLESPIE, KIAH	F	0	0-1	0-0	0-0	1	1	2	0	0	1	0	0	8	-9
24	JONES, MO.	G	4	2-5	0-0	0-0	1	2	3	0	0	0	0	0	7	-4
32	MYERS, VALENCIA	F	0	0-0	0-0	0-0	0	0	0	0	0	2	0	0	5	-7
01	BALDWIN, RIVER	С	0	0-1	0-0	0-0	1	0	1	0	0	0	0	0	2	1
02	PUISIS, SAMMIE	G	3	1-2	1-2	0-0	0	1	1	0	0	2	0	1	9	-8
10	WEBER, KOURTNEY	G	0	0-0	0-0	0-0	0	0	0	0	0	0	0	0	2	0
34	CLARKSON, LONDON	F	0	0-0	0-0	0-0	0	0	0	0	0	0	0	0	0	0
	TEAM						1	0	1	0		0				
	TOTALS		12	5-16	2-5	0-0	6	4	10	1	3	5	0	2	50	

Shooting By Period FG FG% 3FG% FT% Period 3FG FT 3rd Qtr 8-17 47% 1-2 50% 1-1 100% 4th Qtr 3-14 21% 1-3 33% 7-8 88% 2nd Half 5-16 31% 2-5 40% 0-0 0% 2nd Half 11-31 35% 2-5 40% 8-9 89% 24-59 40.7% 6-13 46.2% 8-9 88.9% Game

Deadball Rebounds: 2,1

Louisville 20

No.	Player	S	Pts	FG	3FG	FT	OR	DR	TR	PF	Α	TO	Blk	Stl	Min	+/-
01	EVANS, DANA	G	13	4-4	3-3	2-2	0	2	2	0	2	2	0	0	10	8
04	BALOGUN, ELIZABETH	G	0	0-0	0-0	0-0	0	0	0	1	0	0	0	0	6	9
21	SHOOK, KYLEE	F	0	0-0	0-0	0-0	0	0	0	1	0	0	0	0	2	3
23	JONES, JAZMINE	G	0	0-0	0-0	0-0	0	0	0	0	1	0	0	0	4	-1
33	DUNHAM, BIONCA	F	2	1-4	0-0	0-0	0	1	1	0	0	0	0	1	8	5
02	DIOP, YACINE	G	5	2-4	1-1	0-0	1	1	2	0	0	0	0	0	10	8
05	ROBINSON, MYKASA	G	0	0-0	0-0	0-0	0	0	0	0	0	0	0	1	5	1
22	DIXON, ELIZABETH	F	0	0-0	0-0	0-0	0	0	0	0	0	0	1	0	5	7
	TEAM						0	0	0	0		0				
	TOTALS		20	7-12	4-4	2-2	1	4	5	2	3	2	1	2	50	

Shooting By Period						
Period	FG	FG%	3FG	3FG%	FT	FT%
3rd Qtr	5-14	36%	1-4	25%	2-3	67%
4th Qtr	7-14	50%	0-1	00%	3-4	75%
2nd Half	7-12	58%	4-4	100%	2-2	100%
2nd Half	12-28	43%	1-5	20%	5-7	71%
Game	23-57	40.4%	7-12	58.3%	7-9	77.8%

Deadball Rebounds: 2,0

<u>Game Notes:</u>
Officials: **Denise Brooks,Bruce Morris,Billy Smith**

Start Time: 12:02 PM ET

Score	1st	2nd	3rd	4th	TO
FSU	18	12	18	14	62
UL.	10	20	13	17	60

Points from (This Period)	FSU	UL.
In the Paint	2	4
Off Turns	0	8
2nd Chance	5	2
Fast Break	0	4
Bench	3	5

Start Time: 12:02 PM E1 End Time: 01:55 PM ET Game Duration: 1:53 Neutral Court;

Official Play-By-Play Florida State vs Louisville Second Quarter March 07, 2020 at Greensboro Coliseum - Greensboro, NC



Period 2

Starters:
Florida State: 12 EKHOMU, NICKI (G); 13 WOOLFOLK, NAUSIA (G); 15 GILLESPIE, KIAH (F); 24 JONES, MO. (G); 32 MYERS, VALENCIA (F);
Louisville: 1 EVANS, DANA (G); 4 BALOGUN, ELIZABETH (G); 21 SHOOK, KYLEE (F); 23 JONES, JAZMINE (G); 33 DUNHAM, BIONCA (F);

Time	VISITORS: Florida State	Score	Margin	HOME: Louisville
10:00	SUB OUT: WEBER, KOURTNEY			
10:00	SUB IN: GILLESPIE, KIAH			
09:44	TURNOVER (BADPASS) by MYERS, VALENCIA	40.40		COOR OF THE PLOT WASHING
09:36 09:36		13-18	V 5	GOOD! 3PTR by DIOP, YACINE
09:07	MISSED HIMPER by JONES MO			ASSIST by EVANS, DANA
09:07	MISSED JUMPER by JONES, MO. REBOUND (OFF) by TEAM			
09:07	SUB OUT: PUISIS, SAMMIE			
09:07	SUB IN: EKHOMU, NICKI			
09:00	TURNOVER (TRAVEL) by MYERS, VALENCIA			
08:41				MISSED JUMPER by DIOP, YACINE
08:39	REBOUND (DEF) by JONES, MO.			· · · · · · · · · · · · · · · · · · ·
08:28	MISSED JUMPER by JONES, MO.			
08:27	REBOUND (OFF) by JONES, MO.			
08:27	MISSED JUMPER by JONES, MO.			
08:27	REBOUND (OFF) by TEAM			
08:27				FOUL (PERSONAL) by SHOOK, KYLEE
08:27				SUB OUT: SHOOK, KYLEE
08:27				SUB IN: DUNHAM, BIONCA
08:27	SUB OUT: JONES, MO.			
08:27	SUB IN: PUISIS, SAMMIE			
08:25				FOUL (PERSONAL) by BALOGUN, ELIZABETH
08:10	GOOD! 3PTR by PUISIS, SAMMIE	13-21	V 8	
08:10	ASSIST by WOOLFOLK, NAUSIA	40.04	\/ 5	OOORI ORTEL SIANO BANA
07:50	MICOED HIMPED IN OUL FORIE KIALL	16-21	V 5	GOOD! 3PTR by EVANS, DANA
07:24	MISSED JUMPER by GILLESPIE, KIAH			DLOCK IN DIVON ELIZADETI
07:24 07:23				BLOCK by DIXON, ELIZABETH REBOUND (DEF) by EVANS, DANA
07:23	FOUL (PERSONAL) by EKHOMU, NICKI			REBOUND (DEF) by EVANS, DANA
07:19	FOOL (FERSONAL) BY EXHOMO, NICKI	17-21	V 4	GOOD! FT by EVANS, DANA [FB]
07:19		18-21	V 3	GOOD! FT by EVANS, DANA [FB]
07:03	TURNOVER (TRAVEL) by PUISIS, SAMMIE	1021	• •	000B. 11 By EVALO, BART [1 B]
06:50	POPULOVERY (TIVEVEE) BY POPULO, OF WHATE	21-21	Т	GOOD! 3PTR by EVANS, DANA
06:25	MISSED JUMPER by WOOLFOLK, NAUSIA			
06:22	, , , , , , , , , , , , , , , , , , , ,			REBOUND (DEF) by DIOP, YACINE
06:04				MISSED JUMPER by DUNHAM, BIONCA
06:01				REBOUND (OFF) by DIOP, YACINE
05:52		23-21	H 2	GOOD! JUMPER by DIOP, YACINE
05:41	GOOD! 3PTR by WOOLFOLK, NAUSIA	23-24	V 1	
05:41	ASSIST by EKHOMU, NICKI			
05:17				TURNOVER (BADPASS) by EVANS, DANA
05:17	STEAL by EKHOMU, NICKI			
05:17				SUB OUT: DIXON, ELIZABETH
05:17				SUB IN: ROBINSON, MYKASA
05:17	SUB OUT: MYERS, VALENCIA			
05:17	SUB IN: JONES, MO.			
04:51	MISSED LAYUP by WOOLFOLK, NAUSIA			DEDOUND (DEE) I DUNILLAND DIONOA
04:48				REBOUND (DEF) by DUNHAM, BIONCA MISSED JUMPER by DIOP, YACINE
04:41	REBOUND (DEF) by PUISIS, SAMMIE			MISSED JUMPER BY DIOP, YACINE
04:30	TURNOVER (BADPASS) by PUISIS, SAMMIE			
04:30	TOTALOVEIT (DADI AGO) BY TOTOTO, GAIVIIVIIE			STEAL by DUNHAM, BIONCA
04:23		25-24	H 1	GOOD! LAYUP by DUNHAM, BIONCA [PNT]
04:23		2027		ASSIST by EVANS, DANA
04:08	MISSED 3PTR by EKHOMU, NICKI			
04:04	REBOUND (OFF) by WOOLFOLK, NAUSIA			
04:04				
04:04				SUB OUT: BALOGUN, ELIZABETH
04:04				SUB IN: JONES, JAZMINE
04:04	SUB OUT: GILLESPIE, KIAH			
04:04	SUB IN: BALDWIN, RIVER			
03:43	MISSED JUMPER by BALDWIN, RIVER			
03:41	REBOUND (OFF) by WOOLFOLK, NAUSIA			
03:29	GOOD! LAYUP by JONES, MO.	25-26	V 1	
03:29	ASSIST by EKHOMU, NICKI			
		28-26	H 2	GOOD! 3PTR by EVANS, DANA
03:10				
03:10				ASSIST by JONES, JAZMINE
	GOOD! JUMPER by JONES, MO.	28-28	Т	ASSIST by JONES, JAZMINE TURNOVER (BADPASS) by EVANS, DANA

Time	VISITORS: Florida State	Score	Margin	HOME: Louisville
02:05	MISSED 3PTR by EKHOMU, NICKI			
02:05	REBOUND (OFF) by BALDWIN, RIVER			
02:05	SUB OUT: BALDWIN, RIVER			
02:05	SUB IN: GILLESPIE, KIAH			
02:05	SUB OUT: WOOLFOLK, NAUSIA			
02:05	SUB IN: WEBER, KOURTNEY			
01:55	MISSED JUMPER by EKHOMU, NICKI			
01:47	TURNOVER (LOSTBALL) by GILLESPIE, KIAH			
01:47				STEAL by ROBINSON, MYKASA
01:25				MISSED LAYUP by DUNHAM, BIONCA
01:21	REBOUND (DEF) by GILLESPIE, KIAH			
01:05	REBOUND (OFF) by GILLESPIE, KIAH			
00:57	GOOD! JUMPER by EKHOMU, NICKI	28-30	V 2	
00:35				MISSED JUMPER by DUNHAM, BIONCA
00:32	REBOUND (DEF) by JONES, MO.			
00:04	MISSED 3PTR by PUISIS, SAMMIE			
00:01				REBOUND (DEF) by EVANS, DANA
00:00		30-30	Т	GOOD! LAYUP by EVANS, DANA [FB/PNT]

Florida State 30, Louisville 30

Points from (This Period)	FSU	UL.
In the Paint	2	4
Off Turns	0	8
2nd Chance	5	2
Fast Break	0	4
Bench	3	5

Official Box Score Florida State vs Louisville Second Half Statistics Only March 07, 2020 at Greensboro Coliseum - Greensboro, NC



Florida State 32

No.	Player	S	Pts	FG	3FG	FT	OR	DR	TR	PF	Α	TO	Blk	Stl	Min	+/-
01	BALDWIN, RIVER	С	3	1-1	0-0	1-1	0	0	0	0	0	0	0	0	2	6
02	PUISIS, SAMMIE	G	3	1-2	1-1	0-0	1	0	1	0	0	1	0	0	14	-3
10	WEBER, KOURTNEY	G	2	0-3	0-0	2-2	1	0	1	1	0	0	0	2	10	2
12	EKHOMU, NICKI	G	5	1-6	0-1	3-4	0	0	0	0	2	0	0	0	18	1
13	WOOLFOLK, NAUSIA	G	8	3-6	0-1	2-2	0	2	2	0	2	3	0	0	18	6
15	GILLESPIE, KIAH	F	11	5-10	1-2	0-0	4	7	11	0	0	1	0	0	20	-1
24	JONES, MO.	G	0	0-0	0-0	0-0	1	0	1	2	0	1	0	0	14	0
32	MYERS, VALENCIA	F	0	0-3	0-0	0-0	0	0	0	3	0	0	0	0	4	-1
34	CLARKSON, LONDON	F	0	0-0	0-0	0-0	0	0	0	0	0	0	0	0	0	0
	TEAM		0	0-0	0-0	0-0	0	0	0	0	0	0	0	0	0	
	TOTALS		32	11-31	2-5	8-9	7	9	16	6	4	6	0	2	100	

Shooting By Period FG FG% 3FG 3FG% FT% Period 3rd Qtr 8-17 47% 1-2 50% 1-1 100% 21% 4th Qtr 3-14 1-3 33% 7-8 88% 2nd Half 11-31 35% 2-5 40% 8-9 89% 24-59 40.7% 6-13 46.2% 88.9% Game 8-9

Deadball Rebounds: 2,1 Last FG Half: FSU 4th-00:56

Louisville 30

		_														
No.	Player	S	Pts	FG	3FG	FT	OR	DR	TR	PF	Α	TO	Blk	Stl	Min	+/-
01	EVANS, DANA	G	3	0-6	0-3	3-4	0	1	1	1	2	2	0	0	19	-4
02	DIOP, YACINE	G	5	2-4	1-1	0-0	0	1	1	3	0	1	0	1	15	4
04	BALOGUN, ELIZABETH	G	0	0-0	0-0	0-0	0	0	0	1	0	0	0	0	5	-6
05	ROBINSON, MYKASA	G	2	1-1	0-0	0-0	0	1	1	1	0	1	0	0	15	4
21	SHOOK, KYLEE	F	4	2-2	0-0	0-0	0	1	1	0	1	0	0	1	8	-5
22	DIXON, ELIZABETH	F	1	0-0	0-0	1-2	1	0	1	0	0	0	0	0	3	0
23	JONES, JAZMINE	G	13	6-11	0-1	1-1	2	7	9	4	1	3	2	0	20	-2
33	DUNHAM, BIONCA	F	2	1-4	0-0	0-0	3	0	3	1	0	1	0	0	15	-1
	TEAM		0	0-0	0-0	0-0	0	2	2	0	0	0	0	0	0	
	TOTALS		30	12-28	1-5	5-7	6	13	19	11	4	8	2	2	100	

Shooting By Period Period	FG	FG%	3FG	3FG%	FT	FT%
3rd Qtr	5-14	36%	1-4	25%	2-3	67%
4th Qtr	7-14	50%	0-1	00%	3-4	75%
2nd Half	12-28	43%	1-5	20%	5-7	71%
Game	23-57	40.4%	7-12	58.3%	7-9	77.8%

Deadball Rebounds: 2,0 Last FG Half: UL. 4th-00:09

<u>Game Notes:</u>
Officials: **Denise Brooks,Bruce Morris,Billy Smith**

Start Time: 12:02 PM ET End Time: 01:55 PM ET Game Duration: 1:53 Neutral Court;

Score	1st	2nd	3rd	4th	TOT
FSU	18	12	18	14	62
UL.	10	20	13	17	60

Points from (This Period)	FSU	UL.
In the Paint	18	14
Off Turns	9	7
2nd Chance	6	5
Fast Break	0	4
Bench	- 8	8

Official Box Score Florida State vs Louisville Third Quarter Statistics Only March 07, 2020 at Greensboro Coliseum - Greensboro, NC



Florida State 32

No.	Player	S	Pts	FG	3FG	FT	OR	DR	TR	PF	Α	TO	Blk	Stl	Min	+/-
12	EKHOMU, NICKI	G	2	1-3	0-1	0-0	0	0	0	0	1	0	0	0	8	4
13	WOOLFOLK, NAUSIA	G	4	2-2	0-0	0-0	0	1	1	0	2	2	0	0	9	6
15	GILLESPIE, KIAH	F	9	4-6	1-1	0-0	3	5	8	0	0	1	0	0	10	5
24	JONES, MO.	G	0	0-0	0-0	0-0	0	0	0	0	0	0	0	0	6	1
32	MYERS, VALENCIA	F	0	0-2	0-0	0-0	0	0	0	2	0	0	0	0	4	-1
01	BALDWIN, RIVER	С	3	1-1	0-0	1-1	0	0	0	0	0	0	0	0	2	6
02	PUISIS, SAMMIE	G	0	0-0	0-0	0-0	0	0	0	0	0	0	0	0	4	0
10	WEBER, KOURTNEY	G	0	0-3	0-0	0-0	1	0	1	0	0	0	0	0	7	4
34	CLARKSON, LONDON	F	0	0-0	0-0	0-0	0	0	0	0	0	0	0	0	0	0
	TEAM						0	0	0	0		0				
	TOTALS		18	8-17	1-2	1-1	4	6	10	2	3	3	0	0	50	

Shooting By Period FG% 3FG 3FG% Period FG FT% 0-0 0% 0-0 0-0 0% 2nd Half 0% 24-59 40.7% 6-13 46.2% 8-9 88.9% Game

Deadball Rebounds: 2,1

Louisville 30

No.	Player	S	Pts	FG	3FG	FT	OR	DR	TR	PF	Α	TO	Blk	Stl	Min	+/-
01	EVANS, DANA	G	0	0-4	0-2	0-0	0	0	0	0	1	1	0	0	9	-7
04	BALOGUN, ELIZABETH	G	0	0-0	0-0	0-0	0	0	0	1	0	0	0	0	5	-6
21	SHOOK, KYLEE	F	2	1-1	0-0	0-0	0	1	1	0	0	0	0	1	6	-4
23	JONES, JAZMINE	G	5	2-5	0-1	1-1	0	2	2	1	1	2	1	0	10	-5
33	DUNHAM, BIONCA	F	0	0-2	0-0	0-0	2	0	2	0	0	0	0	0	7	-5
02	DIOP, YACINE	G	3	1-1	1-1	0-0	0	0	0	1	0	0	0	0	5	1
05	ROBINSON, MYKASA	G	2	1-1	0-0	0-0	0	0	0	0	0	0	0	0	5	1
22	DIXON, ELIZABETH	F	1	0-0	0-0	1-2	1	0	1	0	0	0	0	0	3	0
	TEAM						0	2	2	0		0				
	TOTALS		13	5-14	1-4	2-3	3	5	8	3	2	3	1	1	50	

Shooting By Period Period FG FG% 3FG 3FG% FT FT% 2nd Half 0-0 0% 0-0 0% 0-0 0% Game 23-57 40.4% 7-12 58.3% 77.8%

Deadball Rebounds: 2,0

<u>Game Notes:</u>
Officials: **Denise Brooks,Bruce Morris,Billy Smith**

Start Time: 12:02 PM ET End Time: 01:55 PM ET Game Duration: 1:53 Neutral Court;

Score	1st	2nd	3rd	4th	TOT
FSU	18	12	18	14	62
UL.	10	20	13	17	60

Points from (This Period)	FSU	UL.
In the Paint	14	8
Off Turns	7	5
2nd Chance	4	3
Fast Break	0	2
Bench	3	6

Official Play-By-Play Florida State vs Louisville Third Quarter March 07, 2020 at Greensboro Coliseum - Greensboro, NC



Period 3

Starters:
Florida State: 12 EKHOMU, NICKI (G); 13 WOOLFOLK, NAUSIA (G); 15 GILLESPIE, KIAH (F); 24 JONES, MO. (G); 32 MYERS, VALENCIA (F);
Louisville: 1 EVANS, DANA (G); 4 BALOGUN, ELIZABETH (G); 21 SHOOK, KYLEE (F); 23 JONES, JAZMINE (G); 33 DUNHAM, BIONCA (F);

HOME: Louisville	Margin	Score	VISITORS: Florida State	Time
SUB OUT: DIOP, YACINE				10:00
SUB OUT: ROBINSON, MYKASA				10:00
SUB IN: BALOGUN, ELIZABETH				10:00
SUB IN: SHOOK, KYLEE			CLID OLIT: DUILCIC CAMMAIC	10:00
			SUB OUT: PUISIS, SAMMIE SUB OUT: WEBER, KOURTNEY	10:00
			SUB IN: WOOLFOLK, NAUSIA	10:00
			SUB IN: MYERS, VALENCIA	10:00
			TURNOVER (BADPASS) by GILLESPIE, KIAH	09:39
MISSED JUMPER by JONES, JAZMINE				09:26
REBOUND (OFF) by DUNHAM, BIONCA				09:23
MISSED LAYUP by DUNHAM, BIONCA				09:23
REBOUND (OFF) by DUNHAM, BIONCA				09:22
GOOD! JUMPER by SHOOK, KYLEE [PNT]	H 2	32-30		09:08
	Т	32-32	GOOD! LAYUP by WOOLFOLK, NAUSIA [PNT]	08:41
MISSED JUMPER by EVANS, DANA				08:21
			REBOUND (DEF) by WOOLFOLK, NAUSIA	08:17
OTEN L OLIOOK 104 EE			TURNOVER (BADPASS) by WOOLFOLK, NAUSIA	08:03
STEAL by SHOOK, KYLEE	H 2	34-32		08:03 07:57
GOOD! LAYUP by JONES, JAZMINE [PNT]	п2	34-32	FOLIL (DEDCOMAL) by MIVEDS VALENCIA	07:57
GOOD! FT by JONES, JAZMINE	H 3	35-32	FOUL (PERSONAL) by MYERS, VALENCIA	07:57
GOOD: FI DY JOINES, JAZMINE	110	30-32	MISSED JUMPER by MYERS, VALENCIA	07:34
			REBOUND (OFF) by GILLESPIE, KIAH	07:32
	H 1	35-34	GOOD! LAYUP by GILLESPIE, KIAH	07:32
FOUL (OFF) by JONES, JAZMINE			,	07:28
TURNOVER (OFFENSIVE) by JONES, JAZMINE				07:28
	V 1	35-36	GOOD! JUMPER by EKHOMU, NICKI [PNT]	07:12
MISSED 3PTR by EVANS, DANA				07:00
			REBOUND (DEF) by GILLESPIE, KIAH	06:58
			SUB OUT: JONES, MO.	06:51
			SUB OUT: MYERS, VALENCIA	06:51
			SUB IN: BALDWIN, RIVER	06:51
			SUB IN: WEBER, KOURTNEY	06:51
TIPHOVER (PARRAGO) I EVANO DAVIA			TURNOVER (BADPASS) by WOOLFOLK, NAUSIA	06:36
TURNOVER (BADPASS) by EVANS, DANA	V/ 4	25.20	COODI 2DTD by OULESDIE MALL	06:22
	V 4	35-39	GOOD! 3PTR by GILLESPIE, KIAH ASSIST by WOOLFOLK, NAUSIA	06:11 06:11
MISSED LAYUP by EVANS, DANA			ASSIST BY WOOLI OLK, NAOSIA	05:48
WIGOLD EATOR BY EVAING, DANA			REBOUND (DEF) by GILLESPIE, KIAH	05:46
			MISSED LAYUP by EKHOMU, NICKI	05:30
REBOUND (DEF) by JONES, JAZMINE				05:26
MISSED 3PTR by EVANS, DANA				05:25
			REBOUND (DEF) by GILLESPIE, KIAH	05:20
	V 6	35-41	GOOD! LAYUP by BALDWIN, RIVER [PNT]	04:57
			ASSIST by EKHOMU, NICKI	04:57
FOUL (PERSONAL) by BALOGUN, ELIZABETH				04:57
				04:57
SUB OUT: EVANS, DANA				04:57
SUB OUT: BALOGUN, ELIZABETH				04:57
SUB OUT: DUNHAM, BIONCA				04:57
SUB IN: DIOP, YACINE				04:57
SUB IN: ROBINSON, MYKASA				04:57 04:57
SUB IN: DIXON, ELIZABETH			SUB OUT: WOOLFOLK, NAUSIA	04:57
			SUB IN: JONES, MO.	04:57
	V 7	35-42	GOOD! FT by BALDWIN, RIVER	04:57
		55 .2	SUB OUT: BALDWIN, RIVER	04:57
			SUB IN: MYERS, VALENCIA	04:57
MISSED 3PTR by JONES, JAZMINE				04:43
			REBOUND (DEF) by GILLESPIE, KIAH	04:39
			MISSED JUMPER by WEBER, KOURTNEY	04:30
REBOUND (DEF) by JONES, JAZMINE				04:28
GOOD! LAYUP by ROBINSON, MYKASA [FB]	V 5	37-42		04:25
ASSIST by JONES, JAZMINE				04:25
			MISSED JUMPER by MYERS, VALENCIA	03:59
REBOUND (DEF) by SHOOK, KYLEE				03:57
			SUB OUT: EKHOMU, NICKI	03:57
			SUB IN: WOOLFOLK, NAUSIA	03:57

HOME: Louisville	Margin	Score	VISITORS: Florida State	Time
REBOUND (OFF) by DIXON, ELIZABETH				03:43
			FOUL (PERSONAL) by MYERS, VALENCIA	03:43
			SUB OUT: MYERS, VALENCIA	03:43
			SUB IN: PUISIS, SAMMIE	03:43
GOOD! FT by DIXON, ELIZABETH	V 4	38-42		03:43
MISSED FT by DIXON, ELIZABETH				03:42
			REBOUND (DEF) by TEAM	03:42
FOUL (PERSONAL) by DIOP, YACINE				03:42
SUB OUT: SHOOK, KYLEE				03:42
SUB IN: EVANS, DANA				03:42
	V 6	38-44	GOOD! LAYUP by GILLESPIE, KIAH [PNT]	03:21
			ASSIST by WOOLFOLK, NAUSIA	03:21
TURNOVER (DRIBBLING) by JONES, JAZMINE				03:03
	V 8	38-46	GOOD! LAYUP by WOOLFOLK, NAUSIA	02:48
GOOD! LAYUP by JONES, JAZMINE [PNT]	V 6	40-46		02:24
TIMEOUT 30SEC				02:24
				02:24
			SUB OUT: JONES, MO.	02:23
			SUB IN: EKHOMU, NICKI	02:23
SUB OUT: DIXON, ELIZABETH				02:13
SUB IN: DUNHAM, BIONCA				02:13
·			MISSED JUMPER by WEBER, KOURTNEY	01:55
			REBOUND (OFF) by WEBER, KOURTNEY	01:51
			MISSED LAYUP by WEBER, KOURTNEY	01:51
			REBOUND (OFF) by GILLESPIE, KIAH	01:47
			MISSED LAYUP by GILLESPIE, KIAH	01:47
BLOCK by JONES, JAZMINE				01:47
·			REBOUND (OFF) by GILLESPIE, KIAH	01:36
	V 8	40-48	GOOD! LAYUP by GILLESPIE, KIAH	01:36
MISSED JUMPER by DUNHAM, BIONCA				01:21
			REBOUND (DEF) by GILLESPIE, KIAH	01:19
			MISSED JUMPER by GILLESPIE, KIAH	01:00
REBOUND (DEF) by TEAM				00:58
GOOD! 3PTR by DIOP, YACINE	V 5	43-48		00:48
ASSIST by EVANS, DANA				00:48
			MISSED 3PTR by EKHOMU, NICKI	00:10
REBOUND (DEF) by TEAM				00:10

Florida State 48, Louisville 43

Points from (This Period)	FSU	UL.
In the Paint	14	8
Off Turns	7	5
2nd Chance	4	3
Fast Break	0	2
Bench	3	6

Official Box Score Florida State vs Louisville Fourth Quarter Statistics Only March 07, 2020 at Greensboro Coliseum - Greensboro, NC



Florida State 14

No.	Player	S	Pts	FG	3FG	FT	OR	DR	TR	PF	Α	TO	Blk	Stl	Min	+/-
12	EKHOMU, NICKI	G	3	0-3	0-0	3-4	0	0	0	0	1	0	0	0	10	-3
13	WOOLFOLK, NAUSIA	G	4	1-4	0-1	2-2	0	1	1	0	0	1	0	0	9	0
15	GILLESPIE, KIAH	F	2	1-4	0-1	0-0	1	2	3	0	0	0	0	0	10	-6
24	JONES, MO.	G	0	0-0	0-0	0-0	1	0	1	2	0	1	0	0	8	-1
32	MYERS, VALENCIA	F	0	0-1	0-0	0-0	0	0	0	1	0	0	0	0	0	0
01	BALDWIN, RIVER	С	0	0-0	0-0	0-0	0	0	0	0	0	0	0	0	0	0
02	PUISIS, SAMMIE	G	3	1-2	1-1	0-0	1	0	1	0	0	1	0	0	10	-3
10	WEBER, KOURTNEY	G	2	0-0	0-0	2-2	0	0	0	1	0	0	0	2	3	-2
34	CLARKSON, LONDON	F	0	0-0	0-0	0-0	0	0	0	0	0	0	0	0	0	0
	TEAM						0	0	0	0		0				
	TOTALS		14	3-14	1-3	7-8	3	3	6	4	1	3	0	2	50	

 Shooting By Period
 FG
 FG%
 3FG
 3FG%
 FT
 FT%

 Game
 24-59
 40.7%
 6-13
 46.2%
 8-9
 88.9%

Deadball Rebounds: 2,1

Louisville 17

	1.0 11.10															
No.	Player	S	Pts	FG	3FG	FT	OR	DR	TR	PF	Α	TO	Blk	Stl	Min	+/-
01	EVANS, DANA	G	3	0-2	0-1	3-4	0	1	1	1	1	1	0	0	10	3
04	BALOGUN, ELIZABETH	G	0	0-0	0-0	0-0	0	0	0	0	0	0	0	0	0	0
21	SHOOK, KYLEE	F	2	1-1	0-0	0-0	0	0	0	0	1	0	0	0	2	-1
23	JONES, JAZMINE	G	8	4-6	0-0	0-0	2	5	7	3	0	1	1	0	10	3
33	DUNHAM, BIONCA	F	2	1-2	0-0	0-0	1	0	1	1	0	1	0	0	8	4
02	DIOP, YACINE	G	2	1-3	0-0	0-0	0	1	1	2	0	1	0	1	10	3
05	ROBINSON, MYKASA	G	0	0-0	0-0	0-0	0	1	1	1	0	1	0	0	10	3
22	DIXON, ELIZABETH	F	0	0-0	0-0	0-0	0	0	0	0	0	0	0	0	0	0
	TEAM						0	0	0	0		0				
	TOTALS		17	7-14	0-1	3-4	3	8	11	8	2	5	1	1	50	

 Shooting By Period
 FG
 FG%
 3FG
 3FG%
 FT
 FT%

 Game
 23-57
 40.4%
 7-12
 58.3%
 7-9
 77.8%

Deadball Rebounds: 2,0

<u>Game Notes:</u>
Officials: **Denise Brooks,Bruce Morris,Billy Smit**

Neutral Court;

Officials: Denise Brooks, Bruce Morris, Billy Smith
Start Time: 12:02 PM ET
End Time: 01:55 PM ET
Game Duration: 1:53

Score	1st	2nd	3rd	4th	TOT
FSU	18	12	18	14	62
UL.	10	20	13	17	60

Points from (This Period)	FSU	UL.
In the Paint	4	6
Off Turns	2	2
2nd Chance	2	2
Fast Break	0	2
Bench	5	2

Official Play-By-Play Florida State vs Louisville Fourth Quarter March 07, 2020 at Greensboro Coliseum - Greensboro, NC



Period 4

Starters:
Florida State: 12 EKHOMU, NICKI (G); 13 WOOLFOLK, NAUSIA (G); 15 GILLESPIE, KIAH (F); 24 JONES, MO. (G); 32 MYERS, VALENCIA (F);
Louisville: 1 EVANS, DANA (G); 4 BALOGUN, ELIZABETH (G); 21 SHOOK, KYLEE (F); 23 JONES, JAZMINE (G); 33 DUNHAM, BIONCA (F);

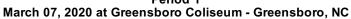
HOME: Louisville	Margin	Score	VISITORS: Florida State	Time
SUB OUT: DUNHAM, BIONCA				10:00
SUB IN: LOCKHART, MOLLY				10:00
SUB OUT: LOCKHART, MOLLY				10:00
SUB IN: DUNHAM, BIONCA				10:00 09:45
MISSED JUMPER by DIOP, YACINE REBOUND (OFF) by DUNHAM, BIONCA				09:45
TURNOVER (LOSTBALL) by DUNHAM, BIONCA				09:42
TORNOVER (EOSTBALE) by DOMINAW, BIONCA			STEAL by WEBER, KOURTNEY	09:41
			MISSED JUMPER by GILLESPIE, KIAH	09:15
REBOUND (DEF) by ROBINSON, MYKASA			micelly community creation in the second sec	09:12
GOOD! JUMPER by DUNHAM, BIONCA	V 3	45-48		09:01
			MISSED JUMPER by WOOLFOLK, NAUSIA	08:34
REBOUND (DEF) by JONES, JAZMINE				08:31
FOUL (OFF) by EVANS, DANA				08:26
TURNOVER (OFFENSIVE) by EVANS, DANA				08:26
			SUB OUT: WEBER, KOURTNEY	08:26
			SUB IN: JONES, MO.	08:26
			MISSED JUMPER by EKHOMU, NICKI	07:58
			REBOUND (OFF) by TEAM	07:58
FOUL (PERSONAL) by JONES, JAZMINE				07:58
			MISSED 3PTR by GILLESPIE, KIAH	07:39
			REBOUND (OFF) by PUISIS, SAMMIE	07:37
OTEN 1 - BIOD 111 - BIOD			TURNOVER (LOSTBALL) by PUISIS, SAMMIE	07:33
STEAL by DIOP, YACINE				07:33
TURNOVER (BADPASS) by JONES, JAZMINE			MICCED HIMDED by MOOLEOUX MALICIA	07:28
			MISSED JUMPER by WOOLFOLK, NAUSIA	07:04
FOUL (PERSONAL) by DUNHAM, BIONCA			REBOUND (OFF) by JONES, MO.	07:02 07:01
FOUL (PERSONAL) BY DONNAM, BIONCA			SUB OUT: WOOLFOLK, NAUSIA	07:01
			SUB IN: WEBER, KOURTNEY	07:01
			TURNOVER (OFFENSIVE) by JONES, MO.	06:47
			FOUL (OFF) by JONES, MO.	06:47
GOOD! LAYUP by JONES, JAZMINE [PNT]	V 1	47-48	TOOL (OTT) by SOIVES, INO.	06:36
0000. E (10. b) 00. E0, 07. Emilie [111]			MISSED JUMPER by EKHOMU, NICKI	06:18
REBOUND (DEF) by JONES, JAZMINE				06:14
(22.7 b) 00.120, 07.2111112			FOUL (PERSONAL) by WEBER, KOURTNEY	05:49
MISSED FT by EVANS, DANA				05:49
REBOUND (OFF) by TEAM				05:49
GOOD! FT by EVANS, DANA	T	48-48		05:49
			SUB OUT: WEBER, KOURTNEY	05:49
			SUB IN: WOOLFOLK, NAUSIA	05:49
			SUB OUT: PUISIS, SAMMIE	05:34
			SUB IN: MYERS, VALENCIA	05:34
			MISSED LAYUP by MYERS, VALENCIA	05:19
BLOCK by JONES, JAZMINE				05:19
REBOUND (DEF) by EVANS, DANA				05:16
			FOUL (PERSONAL) by MYERS, VALENCIA	05:16
			SUB OUT: MYERS, VALENCIA	05:16
			SUB IN: PUISIS, SAMMIE	05:16
MISSED JUMPER by DUNHAM, BIONCA				04:48
REBOUND (OFF) by JONES, JAZMINE				04:46
GOOD! LAYUP by JONES, JAZMINE	H 2	50-48		04:45
FOUL (PERSONAL) by ROBINSON, MYKASA				04:43
			MISSED 2DTB by MOOLEOLK, MALISIA	04:43
REBOUND (DEF) by JONES, JAZMINE			MISSED 3PTR by WOOLFOLK, NAUSIA	04:27 04:23
MISSED LAYUP by JONES, JAZMINE				04:23
IVII 33ED LATUP DY JUNES, JAZMINE			REBOUND (DEF) by GILLESPIE, KIAH	04:06
			MISSED JUMPER by EKHOMU, NICKI	03:53
			REBOUND (OFF) by GILLESPIE, KIAH	03:49
	Т	50-50	GOOD! LAYUP by GILLESPIE, KIAH	03:49
GOOD! JUMPER by DIOP, YACINE	H2	52-50	222. 200. 27 STEEDITE, 100.01	03:49
2305. VOIM ENDY BIOT, TAOME	V 1	52-53	GOOD! 3PTR by PUISIS, SAMMIE	02:57
	• •	02 00	ASSIST by EKHOMU, NICKI	02:57
MISSED 3PTR by EVANS, DANA				02:31
			REBOUND (DEF) by GILLESPIE, KIAH	02:28
			TIMEOUT 30SEC	02:24
SUB OUT: DUNHAM, BIONCA				02:24
SUB IN: SHOOK, KYLEE				02:24
·			MISSED JUMPER by GILLESPIE, KIAH	02:08

Time	VISITORS: Florida State	Score	Margin	HOME: Louisville
02:06				REBOUND (DEF) by JONES, JAZMINE
01:55		54-53	H 1	GOOD! LAYUP by JONES, JAZMINE [PNT]
01:55				ASSIST by SHOOK, KYLEE
01:31	MISSED JUMPER by PUISIS, SAMMIE			
01:31				TURNOVER (TRAVEL) by DIOP, YACINE
01:30				REBOUND (DEF) by DIOP, YACINE
01:20	TURNOVER (BADPASS) by WOOLFOLK, NAUSIA			
01:08				MISSED JUMPER by DIOP, YACINE
01:04	REBOUND (DEF) by WOOLFOLK, NAUSIA			
00:56	GOOD! LAYUP by WOOLFOLK, NAUSIA [PNT]	54-55	V 1	
00:39		56-55	H 1	GOOD! JUMPER by SHOOK, KYLEE
00:39				ASSIST by EVANS, DANA
00:38	TIMEOUT 30SEC			<u> </u>
00:26				FOUL (PERSONAL) by DIOP, YACINE
00:26	SUB OUT: GILLESPIE, KIAH			
00:26	SUB IN: WEBER, KOURTNEY			
00:26	GOOD! FT by WEBER, KOURTNEY	56-56	Т	
00:26	GOOD! FT by WEBER, KOURTNEY	56-57	V 1	
00:26				TIMEOUT 30SEC
00:25				TURNOVER (BADPASS) by ROBINSON, MYKASA
00:25	STEAL by WEBER, KOURTNEY			· · · · · · · · · · · · · · · · · · ·
00:25				FOUL (PERSONAL) by JONES, JAZMINE
00:25	GOOD! FT by EKHOMU, NICKI	56-58	V 2	· , , , , , , , , , , , , , , , , , , ,
00:25	GOOD! FT by EKHOMU, NICKI	56-59	V 3	
00:20	FOUL (PERSONAL) by JONES, MO.			
00:20		57-59	V 2	GOOD! FT by EVANS, DANA [FB]
00:20		58-59	V 1	GOOD! FT by EVANS, DANA [FB]
00:20	TIMEOUT 30SEC			, , ,
00:17				FOUL (PERSONAL) by JONES, JAZMINE
00:17	GOOD! FT by WOOLFOLK, NAUSIA	58-60	V 2	· · · · · · · · · · · · · · · · · · ·
00:17	GOOD! FT by WOOLFOLK, NAUSIA	58-61	V 3	
00:17				TIMEOUT TEAM
00:09		60-61	V 1	GOOD! JUMPER by JONES, JAZMINE
00:09	TIMEOUT TEAM			•
00:07				FOUL (PERSONAL) by DIOP, YACINE
00:07	GOOD! FT by EKHOMU, NICKI	60-62	V 2	
00:06	MISSED FT by EKHOMU, NICKI			
00:06				REBOUND (DEF) by JONES, JAZMINE
00:06				TIMEOUT 30SEC
00:03				MISSED JUMPER by EVANS, DANA
00:03				REBOUND (OFF) by JONES, JAZMINE
00:01				MISSED JUMPER by JONES, JAZMINE
00:01				REBOUND (OFF) by TEAM

Florida State 62, Louisville 60

Points from (This Period)	FSU	UL.
In the Paint	4	6
Off Turns	2	2
2nd Chance	2	2
Fast Break	0	2
Bench	5	2

Official Scoring/Possession Reference Chart Florida State vs Louisville Period 1





Period 1 Starters:

Florida State: 12 EKHOMU, NICKI (G); 13 WOOLFOLK, NAUSIA (G); 15 GILLESPIE, KIAH (F); 24 JONES, MO. (G); 32 MYERS, VALENCIA (F); Louisville: 1 EVANS, DANA (G); 4 BALOGUN, ELIZABETH (G); 21 SHOOK, KYLEE (F); 23 JONES, JAZMINE (G); 33 DUNHAM, BIONCA (F);

Time	VISITORS: Florida State	Score	Margin	HOME: Louisville
09:18	GOOD! JUMPER by GILLESPIE, KIAH [PNT]	0-2	V 2	
08:06	GOOD! 3PTR by EKHOMU, NICKI	0-5	V 5	
07:25	GOOD! JUMPER by GILLESPIE, KIAH	0-7	V 7	
06:24		3-7	V 4	GOOD! 3PTR by SHOOK, KYLEE
05:43	GOOD! LAYUP by EKHOMU, NICKI [PNT]	3-9	V 6	
05:17		6-9	V 3	GOOD! 3PTR by SHOOK, KYLEE
04:47		8-9	V 1	GOOD! LAYUP by JONES, JAZMINE [PNT]
04:01	GOOD! 3PTR by WOOLFOLK, NAUSIA	8-12	V 4	
03:37		10-12	V 2	GOOD! LAYUP by DUNHAM, BIONCA [PNT]
03:19	GOOD! JUMPER by WEBER, KOURTNEY	10-14	V 4	
02:29	GOOD! JUMPER by EKHOMU, NICKI	10-16	V 6	
00:05	GOOD! LAYUP by WOOLFOLK, NAUSIA	10-18	V 8	

Florida State 18, Louisville 10

Official Scoring/Possession Reference Chart Florida State vs Louisville Period 2 March 07, 2020 at Greensboro Coliseum - Greensboro, NC



Period 2 Starters:

Florida State: 12 EKHOMU, NICKI (G); 13 WOOLFOLK, NAUSIA (G); 15 GILLESPIE, KIAH (F); 24 JONES, MO. (G); 32 MYERS, VALENCIA (F); Louisville: 1 EVANS, DANA (G); 4 BALOGUN, ELIZABETH (G); 21 SHOOK, KYLEE (F); 23 JONES, JAZMINE (G); 33 DUNHAM, BIONCA (F);

Time	VISITORS: Florida State	Score	Margin	HOME: Louisville
09:36		13-18	V 5	GOOD! 3PTR by DIOP, YACINE
08:10	GOOD! 3PTR by PUISIS, SAMMIE	13-21	V 8	
07:50		16-21	V 5	GOOD! 3PTR by EVANS, DANA
07:19		17-21	V 4	GOOD! FT by EVANS, DANA [FB]
07:19		18-21	V 3	GOOD! FT by EVANS, DANA [FB]
06:50		21-21	Т	GOOD! 3PTR by EVANS, DANA
05:52		23-21	H 2	GOOD! JUMPER by DIOP, YACINE
05:41	GOOD! 3PTR by WOOLFOLK, NAUSIA	23-24	V 1	
04:23		25-24	H 1	GOOD! LAYUP by DUNHAM, BIONCA [PNT]
03:29	GOOD! LAYUP by JONES, MO.	25-26	V 1	
03:10		28-26	H 2	GOOD! 3PTR by EVANS, DANA
02:40	GOOD! JUMPER by JONES, MO.	28-28	Т	
00:57	GOOD! JUMPER by EKHOMU, NICKI	28-30	V 2	
00:00		30-30	Т	GOOD! LAYUP by EVANS, DANA [FB/PNT]

Florida State 30, Louisville 30

Official Scoring/Possession Reference Chart Florida State vs Louisville Period 3 March 07, 2020 at Greensboro Coliseum - Greensboro, NC



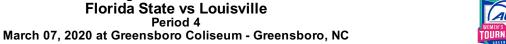
Period 3 Starters:

Florida State: 12 EKHOMU, NICKI (G); 13 WOOLFOLK, NAUSIA (G); 15 GILLESPIE, KIAH (F); 24 JONES, MO. (G); 32 MYERS, VALENCIA (F); Louisville: 1 EVANS, DANA (G); 4 BALOGUN, ELIZABETH (G); 21 SHOOK, KYLEE (F); 23 JONES, JAZMINE (G); 33 DUNHAM, BIONCA (F);

Time	VISITORS: Florida State	Score	Margin	HOME: Louisville
09:08		32-30	H 2	GOOD! JUMPER by SHOOK, KYLEE [PNT]
08:41	GOOD! LAYUP by WOOLFOLK, NAUSIA [PNT]	32-32	Т	
07:57		34-32	H 2	GOOD! LAYUP by JONES, JAZMINE [PNT]
07:57		35-32	H 3	GOOD! FT by JONES, JAZMINE
07:32	GOOD! LAYUP by GILLESPIE, KIAH	35-34	H 1	
07:12	GOOD! JUMPER by EKHOMU, NICKI [PNT]	35-36	V 1	
06:11	GOOD! 3PTR by GILLESPIE, KIAH	35-39	V 4	
04:57	GOOD! LAYUP by BALDWIN, RIVER [PNT]	35-41	V 6	
04:57	GOOD! FT by BALDWIN, RIVER	35-42	V 7	
04:25		37-42	V 5	GOOD! LAYUP by ROBINSON, MYKASA [FB]
03:43		38-42	V 4	GOOD! FT by DIXON, ELIZABETH
03:21	GOOD! LAYUP by GILLESPIE, KIAH [PNT]	38-44	V 6	
02:48	GOOD! LAYUP by WOOLFOLK, NAUSIA	38-46	V 8	
02:24		40-46	V 6	GOOD! LAYUP by JONES, JAZMINE [PNT]
01:36	GOOD! LAYUP by GILLESPIE, KIAH	40-48	V 8	
00:48		43-48	V 5	GOOD! 3PTR by DIOP, YACINE

Florida State 48, Louisville 43

Official Scoring/Possession Reference Chart Florida State vs Louisville Period 4



Period 4 Starters:

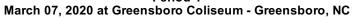
Florida State: 12 EKHOMU, NICKI (G); 13 WOOLFOLK, NAUSIA (G); 15 GILLESPIE, KIAH (F); 24 JONES, MO. (G); 32 MYERS, VALENCIA (F); Louisville: 1 EVANS, DANA (G); 4 BALOGUN, ELIZABETH (G); 21 SHOOK, KYLEE (F); 23 JONES, JAZMINE (G); 33 DUNHAM, BIONCA (F);

Time	VISITORS: Florida State	Score	Margin	HOME: Louisville
09:01		45-48	V 3	GOOD! JUMPER by DUNHAM, BIONCA
06:36		47-48	V 1	GOOD! LAYUP by JONES, JAZMINE [PNT]
05:49		48-48	Т	GOOD! FT by EVANS, DANA
04:45		50-48	H 2	GOOD! LAYUP by JONES, JAZMINE
03:49	GOOD! LAYUP by GILLESPIE, KIAH	50-50	Т	
03:17		52-50	H 2	GOOD! JUMPER by DIOP, YACINE
02:57	GOOD! 3PTR by PUISIS, SAMMIE	52-53	V 1	
01:55		54-53	H 1	GOOD! LAYUP by JONES, JAZMINE [PNT]
00:56	GOOD! LAYUP by WOOLFOLK, NAUSIA [PNT]	54-55	V 1	
00:39		56-55	H 1	GOOD! JUMPER by SHOOK, KYLEE
00:26	GOOD! FT by WEBER, KOURTNEY	56-56	Т	
00:26	GOOD! FT by WEBER, KOURTNEY	56-57	V 1	
00:25	GOOD! FT by EKHOMU, NICKI	56-58	V 2	
00:25	GOOD! FT by EKHOMU, NICKI	56-59	V 3	
00:20		57-59	V 2	GOOD! FT by EVANS, DANA [FB]
00:20		58-59	V 1	GOOD! FT by EVANS, DANA [FB]
00:17	GOOD! FT by WOOLFOLK, NAUSIA	58-60	V 2	
00:17	GOOD! FT by WOOLFOLK, NAUSIA	58-61	V 3	
00:09		60-61	V 1	GOOD! JUMPER by JONES, JAZMINE
00:07	GOOD! FT by EKHOMU, NICKI	60-62	V 2	

Florida State 62, Louisville 60



Official Substitutions Log Florida State vs Louisville Period 1



(ACC)
TOURNAMENT
2020

VISITORS: Florida State	Time	Score	HOME: Louisville
12 EKHOMU, NICKI			1 EVANS,DANA
13 WOOLFOLK,NAUSIA			4 BALOGUN,ELIZABETH
15 GILLESPIE,KIAH			21 SHOOK,KYLEE
24 JONES,MO.			23 JONES, JAZMINE
32 MYERS, VALENCIA			33 DUNHAM, BIONCA
	06:41	7-0	SUB OUT: BALOGUN,ELIZABETH
	06:41		SUB IN: DIOP, YACINE
SUB OUT: 24 JONES,MO.	06:41		
SUB OUT: 32 MYERS, VALENCIA	06:41		
SUB IN: 1 BALDWIN, RIVER	06:41		
SUB IN: 10 WEBER, KOURTNEY	06:41		
	02:51	14-10	SUB OUT: DUNHAM, BIONCA
	02:51		SUB IN: DIXON,ELIZABETH
SUB OUT: 1 BALDWIN,RIVER	02:51		
SUB OUT: 13 WOOLFOLK,NAUSIA	02:51		
SUB OUT: 15 GILLESPIE,KIAH	02:51		
SUB IN: 24 JONES,MO.	02:51		
SUB IN: 32 MYERS, VALENCIA	02:51		
SUB IN: 34 CLARKSON,LONDON	02:51		
SUB OUT: 34 CLARKSON,LONDON	01:51	16-10	
SUB IN: 2 PUISIS,SAMMIE	01:51		
SUB OUT: 12 EKHOMU,NICKI	01:31	16-10	
SUB IN: 13 WOOLFOLK,NAUSIA	01:31		
	00:50	16-10	SUB OUT: JONES, JAZMINE
	00:50		SUB IN: BALOGUN,ELIZABETH

Florida State 18, Louisville 10

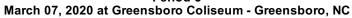
Official Substitutions Log Florida State vs Louisville Period 2 March 07, 2020 at Greensboro Coliseum - Greensboro, NC

TOURNAMENT	(ACC)
	TOURNAMENT

VISITORS: Florida State	Time	Score	HOME: Louisville
12 EKHOMU,NICKI			1 EVANS,DANA
13 WOOLFOLK,NAUSIA			4 BALOGUN,ELIZABETH
15 GILLESPIE,KIAH			21 SHOOK,KYLEE
24 JONES,MO.			23 JONES, JAZMINE
32 MYERS, VALENCIA			33 DUNHAM, BIONCA
SUB OUT: 10 WEBER, KOURTNEY	10:00	-	
SUB IN: 15 GILLESPIE,KIAH	10:00		
SUB OUT: 2 PUISIS,SAMMIE	09:07	18-13	
SUB IN: 12 EKHOMU, NICKI	09:07		
	08:27	18-13	SUB OUT: SHOOK,KYLEE
	08:27		SUB IN: DUNHAM, BIONCA
SUB OUT: 24 JONES,MO.	08:27		
SUB IN: 2 PUISIS, SAMMIE	08:27		
	05:17	24-23	SUB OUT: DIXON,ELIZABETH
	05:17		SUB IN: ROBINSON, MYKASA
SUB OUT: 32 MYERS, VALENCIA	05:17		
SUB IN: 24 JONES,MO.	05:17		
	04:04	24-25	SUB OUT: BALOGUN,ELIZABETH
	04:04		SUB IN: JONES, JAZMINE
SUB OUT: 15 GILLESPIE,KIAH	04:04		
SUB IN: 1 BALDWIN, RIVER	04:04		
SUB OUT: 1 BALDWIN, RIVER	02:05	28-28	
SUB IN: 15 GILLESPIE,KIAH	02:05		
SUB OUT: 13 WOOLFOLK,NAUSIA	02:05		
SUB IN: 10 WEBER, KOURTNEY	02:05		

Florida State 30, Louisville 30

Official Substitutions Log Florida State vs Louisville Period 3



(ACC) WOMEN'S
TOURNAMENT

VISITORS: Florida State	Time	Score	HOME: Louisville
12 EKHOMU, NICKI			1 EVANS, DANA
13 WOOLFOLK,NAUSIA			4 BALOGUN,ELIZABETH
15 GILLESPIE,KIAH			21 SHOOK,KYLEE
24 JONES,MO.			23 JONES, JAZMINE
32 MYERS, VALENCIA			33 DUNHAM, BIONCA
	10:00	-	SUB OUT: DIOP, YACINE
	10:00		SUB OUT: ROBINSON, MYKASA
	10:00		SUB IN: BALOGUN,ELIZABETH
	10:00		SUB IN: SHOOK,KYLEE
SUB OUT: 2 PUISIS, SAMMIE	10:00		
SUB OUT: 10 WEBER, KOURTNEY	10:00		
SUB IN: 13 WOOLFOLK,NAUSIA	10:00		
SUB IN: 32 MYERS, VALENCIA	10:00		
SUB OUT: 24 JONES,MO.	06:51	36-35	
SUB OUT: 32 MYERS, VALENCIA	06:51		
SUB IN: 1 BALDWIN,RIVER	06:51		
SUB IN: 10 WEBER,KOURTNEY	06:51		
	04:57	41-35	SUB OUT: EVANS,DANA
	04:57		SUB OUT: BALOGUN,ELIZABETH
	04:57		SUB OUT: DUNHAM, BIONCA
	04:57		SUB IN: DIOP, YACINE
	04:57		SUB IN: ROBINSON, MYKASA
	04:57		SUB IN: DIXON,ELIZABETH
SUB OUT: 13 WOOLFOLK, NAUSIA	04:57		
SUB IN: 24 JONES,MO.	04:57		
SUB OUT: 1 BALDWIN,RIVER	04:57		
SUB IN: 32 MYERS, VALENCIA	04:57		
SUB OUT: 12 EKHOMU, NICKI	03:57	42-37	
SUB IN: 13 WOOLFOLK,NAUSIA	03:57		
SUB OUT: 32 MYERS, VALENCIA	03:43	42-37	
SUB IN: 2 PUISIS, SAMMIE	03:43		
	03:42	42-38	SUB OUT: SHOOK,KYLEE
	03:42		SUB IN: EVANS,DANA
SUB OUT: 24 JONES,MO.	02:23	46-40	
SUB IN: 12 EKHOMU, NICKI	02:23		
·	02:13	46-40	SUB OUT: DIXON,ELIZABETH
	02:13		SUB IN: DUNHAM,BIONCA

Florida State 48, Louisville 43

Official Substitutions Log Florida State vs Louisville Period 4 March 07, 2020 at Greensboro Coliseum - Greensboro, NC

VISITORS: Florida State	Time	Score	HOME: Louisville
12 EKHOMU, NICKI			1 EVANS, DANA
13 WOOLFOLK,NAUSIA			4 BALOGUN,ELIZABETH
15 GILLESPIE,KIAH			21 SHOOK,KYLEE
24 JONES,MO.			23 JONES, JAZMINE
32 MYERS, VALENCIA			33 DUNHAM,BIONCA
	10:00	-	SUB OUT: DUNHAM, BIONCA
	10:00		SUB IN: LOCKHART, MOLLY
	10:00		SUB OUT: LOCKHART, MOLLY
	10:00		SUB IN: DUNHAM, BIONCA
SUB OUT: 10 WEBER,KOURTNEY	08:26	48-45	
SUB IN: 24 JONES,MO.	08:26		
SUB OUT: 13 WOOLFOLK,NAUSIA	07:01	48-45	
SUB IN: 10 WEBER,KOURTNEY	07:01		
SUB OUT: 10 WEBER, KOURTNEY	05:49	48-48	
SUB IN: 13 WOOLFOLK,NAUSIA	05:49		
SUB OUT: 2 PUISIS, SAMMIE	05:34	48-48	
SUB IN: 32 MYERS, VALENCIA	05:34		
SUB OUT: 32 MYERS, VALENCIA	05:16	48-48	
SUB IN: 2 PUISIS,SAMMIE	05:16		
	02:24	53-52	SUB OUT: DUNHAM,BIONCA
	02:24		SUB IN: SHOOK,KYLEE
SUB OUT: 15 GILLESPIE,KIAH	00:26	55-56	
SUB IN: 10 WEBER,KOURTNEY	00:26		

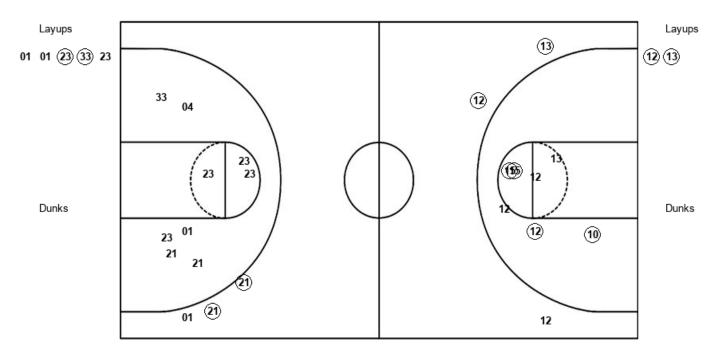
Florida State 62, Louisville 60

Official Shot Chart Florida State vs Louisville PERIOD 1 Shots

March 07, 2020 at Greensboro Coliseum - Greensboro, NC



Louisville



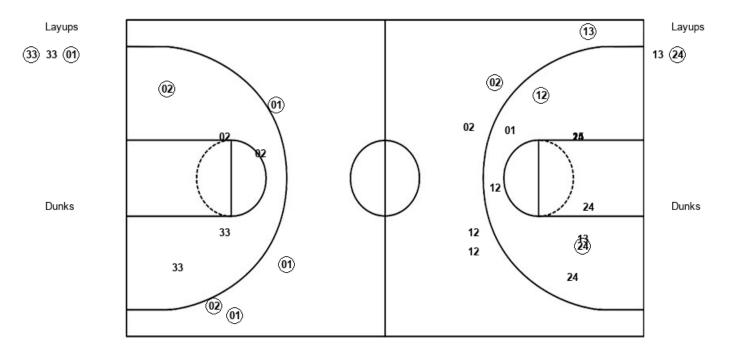
UL. : Period 1	Made	Att	Pct
Layups	2	5	40.0
Dunks	0	0	0
2PT Field Goals	2	14	14.3
3PT Field Goals	2	3	66.7
Total Field Goals	4	17	23.5

FSU : Period 1	Made	Att	Pct
Layups	2	2	100.0
Dunks	0	0	0
2PT Field Goals	6	9	66.7
3PT Field Goals	2	3	66.7
Total Field Goals	8	12	66.7

Official Shot Chart Florida State vs Louisville PERIOD 2 Shots March 07, 2020 at Greensboro Coliseum - Greensboro, NC



Louisville



UL. : Period 2	Made	Att	Pct
Layups	2	3	66.7
Dunks	0	0	0
2PT Field Goals	3	8	37.5
3PT Field Goals	4	4	100.0
Total Field Goals	7	12	58.3

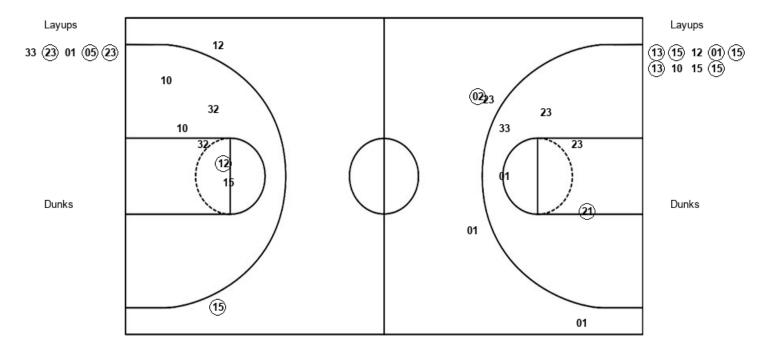
FSU : Period 2	Made	Att	Pct
Layups	1	2	50.0
Dunks	0	0	0
2PT Field Goals	3	11	27.3
3PT Field Goals	2	5	40.0
Total Field Goals	5	16	31.3

Official Shot Chart Florida State vs Louisville PERIOD 3 Shots

March 07, 2020 at Greensboro Coliseum - Greensboro, NC



Louisville



UL. : Period 3	Made	Att	Pct
Layups	3	5	60.0
Dunks	0	0	0
2PT Field Goals	4	10	40.0
3PT Field Goals	1	4	25.0
Total Field Goals	5	14	35.7

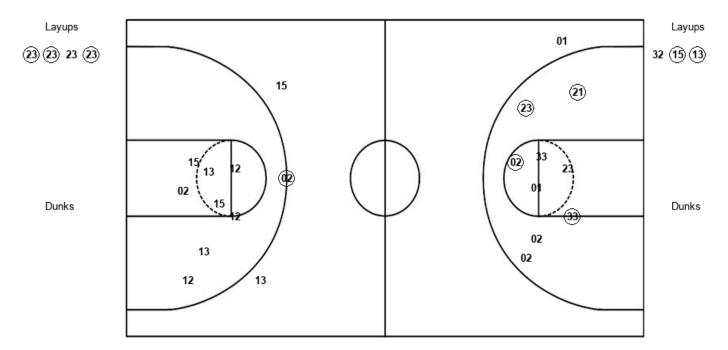
FSU : Period 3	Made	Att	Pct
Layups	6	9	66.7
Dunks	0	0	0
2PT Field Goals	7	15	46.7
3PT Field Goals	1	2	50.0
Total Field Goals	8	17	47.1

Official Shot Chart Florida State vs Louisville PERIOD 4 Shots

March 07, 2020 at Greensboro Coliseum - Greensboro, NC



Louisville



UL. : Period 4	Made	Att	Pct
Layups	3	4	75.0
Dunks	0	0	0
2PT Field Goals	7	13	53.8
3PT Field Goals	0	1	0.00
Total Field Goals	7	14	50.0

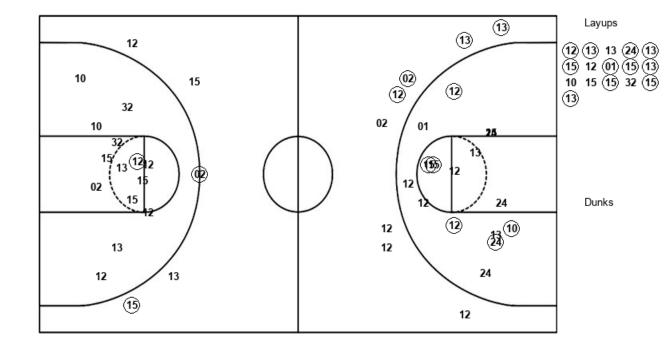
FSU : Period 4	Made	Att	Pct
Layups	2	3	66.7
Dunks	0	0	0
2PT Field Goals	2	11	18.2
3PT Field Goals	1	3	33.3
Total Field Goals	3	14	21.4

Official Shot Chart Florida State vs Louisville Florida State Team Shots March 07, 2020 at Greensboro Coliseum - Greensboro, NC





Dunks



FSU : Period 1	Made	Att	Pct
Layups	2	2	100.0
Dunks	0	0	0
2PT Field Goals	6	9	66.7
3PT Field Goals	2	3	66.7
Total Field Goals	8	12	66.7

FSU : Period 3	Made	Att	Pct
Layups	6	9	66.7
Dunks	0	0	0
2PT Field Goals	7	15	46.7
3PT Field Goals	1	2	50.0
Total Field Goals	8	17	47 1

FSU : Period 2	Made	Att	Pct
Layups	1	2	50.0
Dunks	0	0	0
2PT Field Goals	3	11	27.3
3PT Field Goals	2	5	40.0
Total Field Goals	5	16	31.3

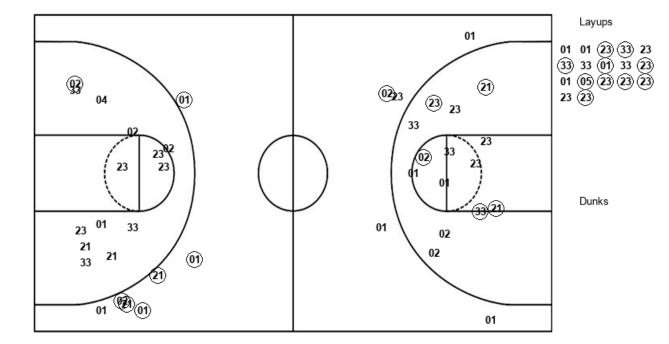
FSU : Period 4	Made	Att	Pct
Layups	2	3	66.7
Dunks	0	0	0
2PT Field Goals	2	11	18.2
3PT Field Goals	1	3	33.3
Total Field Goals	3	14	21.4

Official Shot Chart Florida State vs Louisville Louisville Team Shots March 07, 2020 at Greensboro Coliseum - Greensboro, NC





Dunks



UL. : Period 1	Made	Att	Pct
Layups	2	5	40.0
Dunks	0	0	0
2PT Field Goals	2	14	14.3
3PT Field Goals	2	3	66.7
Total Field Goals	4	17	23.5

UL. : Period 3	Made	Att	Pct
Layups	3	5	60.0
Dunks	0	0	0
2PT Field Goals	4	10	40.0
3PT Field Goals	1	4	25.0
Total Field Goals	5	14	35.7

UL. : Period 2	Made	Att	Pct
Layups	2	3	66.7
Dunks	0	0	0
2PT Field Goals	3	8	37.5
3PT Field Goals	4	4	100.0
Total Field Goals	7	12	58.3

UL. : Period 4	Made	Att	Pct
Layups	3	4	75.0
Dunks	0	0	0
2PT Field Goals	7	13	53.8
3PT Field Goals	0	1	0.00
Total Field Goals	7	14	50.0