FINAL SCORE



Purdue Fort Wayne

43



South Dakota St.

89

February 15, 2020 • Frost Arena - Brookings, S.D.

FINAL STATISTICS

Official Box Score Purdue Fort Wayne vs South Dakota St. Game Totals -- Final Statistics February 15, 2020 at Frost Arena - Brookings, S.D.



Purdue Fort Wayne 43

No.	Player	S	Pts	FG	3FG	FT	OR	DR	TR	PF	Α	TO	Blk	Stl	Min	+/-
01	SELLERS, SHAYLA	G	3	1-5	1-5	0-0	1	2	3	2	0	1	0	0	26	-34
02	OTT, RILEY	G	6	2-7	2-4	0-0	1	0	1	0	0	2	0	1	22	-39
10	ALBRECHT, HANNAH	G	10	5-13	0-3	0-0	1	0	1	3	6	4	0	1	40	-46
12	LAPPENKÜPER, ANNA	G	5	2-8	1-5	0-0	4	1	5	1	3	3	0	0	34	-31
13	DYKSTRA, ELLIE	F	2	1-3	0-1	0-0	0	3	3	3	1	3	1	1	19	-14
05	HESS, HANNAH	G	12	4-9	4-9	0-0	1	4	5	1	2	3	0	0	32	-31
32	HUGHES, JAZZY	F	0	8-0	0-4	0-0	2	3	5	2	0	2	1	0	15	-23
34	NICHOLLS, MICHELLE	G	5	2-5	1-2	0-0	0	3	3	3	1	1	0	0	13	-12
	TEAM						4	1	5	0		0				
	TOTALS		43	17-58	9-33	0-0	14	17	31	15	13	19	2	3	200	

Shooting By Period

1st Half 2nd Half	8-30 9-28	27% 32%	4-15 5-18	27% 28%	0-0 0-0	0% 0%
4th Qtr	2-11	18%	1-8	13%	0-0	0%
3rd Qtr	7-17	41%	4-10	40%	0-0	0%
2nd Qtr	5-16	31%	2-9	22%	0-0	0%
1st Qtr	3-14	21%	2-6	33%	0-0	0%
Period	FG	FG%	3FG	3FG%	FT	FT%

Deadball Rebounds: 0,0 Last FG: 4th-04:57 Biggest Run: 7-0 Largest lead: By 0 at -Technical Fouls: None.

South Dakota St. 89

	TOTALS		89	37-66	4-11	11-11	12	27	39	4	29	8	3	11	200	
	TEAM						0	1	1	0		0				
52	HIRSCHMAN, ADDISON	С	0	0-1	0-0	0-0	0	0	0	0	0	0	0	0	3	8
50	BULTSMA, MEGAN	С	11	5-13	0-0	1-1	3	5	8	0	1	4	0	0	18	3
35	STAPLETON, SYDNEY	G	4	0-7	0-5	4-4	0	1	1	1	4	0	0	1	17	6
30	FERRAND, JORDAN	F	4	2-2	0-0	0-0	0	0	0	0	0	0	0	1	3	8
10	RONGISCH, LAUREN	G	0	0-0	0-0	0-0	0	0	0	0	1	0	0	0	3	8
03	THEUNINCK, LINDSEY	G	5	2-3	1-1	0-0	2	4	6	0	0	0	0	2	23	8
33	BURCKHARD, PAITON	F	23	11-14	0-0	1-1	1	2	3	2	1	0	0	0	22	29
24	LARSON, TAGYN	F	8	4-7	0-0	0-0	3	4	7	0	8	0	0	1	29	47
21	IRWIN, TYLEE	G	16	7-11	2-3	0-0	2	4	6	0	6	1	2	4	30	41
20	NELSON, TORI	F	11	5-7	0-1	1-1	1	3	4	0	2	1	1	1	24	35
02	CASCIO JENSEN, RYLIE	G	7	1-1	1-1	4-4	0	3	3	1	6	2	0	1	28	37
No.	Player	S	Pts	FG	3FG	FT	OR	DR	TR	PF	Α	TO	Blk	Stl	Min	+/-

Shooting By Period

Period	FG	FG%	3FG	3FG%	FT	FT%
1st Qtr	12-25	48%	1-4	25%	1-1	100%
2nd Qtr	9-16	56%	1-4	25%	0-0	0%
3rd Qtr	8-14	57%	0-0	0%	3-3	100%
4th Qtr	8-11	73%	2-3	67%	7-7	100%
1st Half	21-41	51%	2-8	25%	1-1	100%
2nd Half	16-25	64%	2-3	67%	10-10	100%
Game	37-66	56.1%	4-11	36.4%	11-11	100.0%

Deadball Rebounds: 0,0 Last FG: 4th-01:16 Biggest Run: 15-0 Largest lead: By 46 at 4th-00:03 Technical Fouls: None.

<u>Game Notes:</u>
Officials: Jon Garrow, Chuck Morning, Erica Parker
Attendance: 1627

Start Time: 02:05 PM ET End Time: 03:42 PM ET Game Duration: 1:36 Conference Game;

Score	1st	2nd	3rd	4th	TOT
PFW	8	12	18	5	43
SDS	26	19	19	25	89

PFW led for 0:00. SDS led for 39:38.

Game was tied for 0:22.

Times tied: 0 Lead Changes: 0

POINTS HOIN	FFVV	อบอ
In the Paint	2	62
Off Turns	5	27
2nd Chance	3	13
Fast Break	0	17
Bench	17	24

Official Box Score Purdue Fort Wayne vs South Dakota St. First Half Statistics Only February 15, 2020 at Frost Arena - Brookings, S.D.



Purdue Fort Wayne 20

No.	Player	S	Pts	FG	3FG	FT	OR	DR	TR	PF	Α	TO	Blk	Stl	Min	+/-
01	SELLERS, SHAYLA	G	0	0-1	0-1	0-0	1	2	3	1	0	1	0	0	13	-20
02	OTT, RILEY	G	3	1-3	1-2	0-0	1	0	1	0	0	1	0	0	11	-20
05	HESS, HANNAH	G	6	2-4	2-4	0-0	1	3	4	1	0	2	0	0	15	-12
10	ALBRECHT, HANNAH	G	4	2-6	0-2	0-0	0	0	0	0	3	1	0	1	20	-25
12	LAPPENKÜPER, ANNA	G	2	1-4	0-1	0-0	1	0	1	0	1	0	0	0	17	-19
13	DYKSTRA, ELLIE	F	0	0-2	0-1	0-0	0	0	0	1	0	2	0	1	7	-12
32	HUGHES, JAZZY	F	0	0-6	0-3	0-0	2	2	4	0	0	2	1	0	10	-15
34	NICHOLLS, MICHELLE	G	5	2-4	1-1	0-0	0	1	1	2	1	1	0	0	8	-2
	TEAM		0	0-0	0-0	0-0	0	0	0	0	0	0	0	0	0	
	TOTALS		20	8-30	4-15	0-0	6	8	14	5	5	10	1	2	100	

Shooting By Period **Period** FG FG% 3FG 3FG% FT FT% 1st Qtr 3-14 21% 2-6 33% 0-0 0% 2nd Qtr 5-16 31% 2-9 22% 0-0 0% 8-30 27% 4-15 27% 0% 1st Half 0-0 Game 17-58 29.3% 9-33 27.3% 0-0 0%

Deadball Rebounds: 0,0 Last FG Half: PFW 2nd-01:04

South Dakota St. 45

No.	Player	S	Pts	FG	3FG	FT	OR	DR	TR	PF	Α	TO	Blk	Stl	Min	+/-
02	CASCIO JENSEN, RYLIE	G	0	0-0	0-0	0-0	0	2	2	0	3	1	0	1	13	24
03	THEUNINCK, LINDSEY	G	5	2-2	1-1	0-0	2	3	5	0	0	0	0	1	12	6
10	RONGISCH, LAUREN	G	0	0-0	0-0	0-0	0	0	0	0	0	0	0	0	0	0
20	NELSON, TORI	F	4	2-4	0-1	0-0	1	2	3	0	1	1	0	0	13	16
21	IRWIN, TYLEE	G	11	5-8	1-2	0-0	2	2	4	0	2	0	1	4	16	22
24	LARSON, TAGYN	F	6	3-5	0-0	0-0	3	2	5	0	6	0	0	1	16	28
30	FERRAND, JORDAN	F	0	0-0	0-0	0-0	0	0	0	0	0	0	0	0	0	0
33	BURCKHARD, PAITON	F	10	5-8	0-0	0-0	1	0	1	2	0	0	0	0	7	15
35	STAPLETON, SYDNEY	G	0	0-5	0-4	0-0	0	0	0	1	1	0	0	0	11	4
50	BULTSMA, MEGAN	С	9	4-9	0-0	1-1	3	4	7	0	1	4	0	0	13	10
52	HIRSCHMAN, ADDISON	С	0	0-0	0-0	0-0	0	0	0	0	0	0	0	0	0	0
	TEAM		0	0-0	0-0	0-0	0	1	1	0	0	0	0	0	0	
	TOTALS		45	21-41	2-8	1-1	12	16	28	3	14	6	1	7	100	

Shooting By Perio	od					
Period	FG	FG%	3FG	3FG%	FT	FT%
1st Qtr	12-25	48%	1-4	25%	1-1	100%
2nd Qtr	9-16	56%	1-4	25%	0-0	0%
1st Half	21-41	51%	2-8	25%	1-1	100%
Game	37-66	56.1%	4-11	36.4%	11-11	100.0%

Deadball Rebounds: 0,0 Last FG Half: SDS 2nd-00:03

<u>Game Notes:</u>
Officials: Jon Garrow, Chuck Morning, Erica Parker
Attendance: 1627

Score	1st	2nd	3rd	4th	TOT
PFW	8	12	18	5	43
SDS	26	19	19	25	89

Points from (This Period)	PFW	SDS
In the Paint	2	38
Off Turns	5	15
2nd Chance	0	13
Fast Break	0	8
Bench	11	14

Start Time: 02:05 PM ET End Time: 03:42 PM ET Game Duration: 1:36 Conference Game;

Official Box Score Purdue Fort Wayne vs South Dakota St. First Quarter Statistics Only February 15, 2020 at Frost Arena - Brookings, S.D.



Purdue Fort Wayne 8

No.	Player	S	Pts	FG	3FG	FT	OR	DR	TR	PF	Α	TO	Blk	Stl	Min	+/-
01	SELLERS, SHAYLA	G	0	0-0	0-0	0-0	0	1	1	1	0	1	0	0	5	-13
02	OTT, RILEY	G	0	0-1	0-0	0-0	0	0	0	0	0	0	0	0	8	-14
10	ALBRECHT, HANNAH	G	2	1-2	0-0	0-0	0	0	0	0	0	0	0	0	10	-18
12	LAPPENKÜPER, ANNA	G	0	0-2	0-0	0-0	0	0	0	0	1	0	0	0	10	-18
13	DYKSTRA, ELLIE	F	0	0-0	0-0	0-0	0	0	0	1	0	2	0	0	2	-6
05	HESS, HANNAH	G	6	2-3	2-3	0-0	0	2	2	0	0	1	0	0	7	-9
32	HUGHES, JAZZY	F	0	0-6	0-3	0-0	1	1	2	0	0	0	0	0	7	-11
34	NICHOLLS, MICHELLE	G	0	0-0	0-0	0-0	0	0	0	1	1	0	0	0	1	-1
	TEAM						0	0	0	0		0				
	TOTALS		8	3-14	2-6	0-0	1	4	5	3	2	4	0	0	50	

Shooting By Period **Period** FG FG% 3FG 3FG% FT FT% 1st Qtr 3-14 21% 2-6 33% 0-0 0% 2nd Qtr 5-16 31% 2-9 22% 0-0 0% 3-14 21% 2-6 33% 0-0 0% 1st Half 1st Half 8-30 27% 4-15 27% 0-0 0% Game 17-58 29.3% 9-33 27.3% 0-0 0%

Deadball Rebounds: 0,0

South Dakota St. 26

No.	Player	S	Pts	FG	3FG	FT	OR	DR	TR	PF	Α	TO	Blk	StI	Min	+/-
02	CASCIO JENSEN, RYLIE	G	0	0-0	0-0	0-0	0	1	1	0	1	0	0	1	10	18
20	NELSON, TORI	F	0	0-2	0-1	0-0	1	1	2	0	0	1	0	0	6	15
21	IRWIN, TYLEE	G	7	3-4	1-1	0-0	1	1	2	0	1	0	1	1	6	15
24	LARSON, TAGYN	F	6	3-5	0-0	0-0	3	2	5	0	3	0	0	0	10	18
33	BURCKHARD, PAITON	F	4	2-5	0-0	0-0	1	0	1	2	0	0	0	0	4	9
03	THEUNINCK, LINDSEY	G	2	1-1	0-0	0-0	1	1	2	0	0	0	0	0	4	3
10	RONGISCH, LAUREN	G	0	0-0	0-0	0-0	0	0	0	0	0	0	0	0	0	0
30	FERRAND, JORDAN	F	0	0-0	0-0	0-0	0	0	0	0	0	0	0	0	0	0
35	STAPLETON, SYDNEY	G	0	0-2	0-2	0-0	0	0	0	0	1	0	0	0	4	3
50	BULTSMA, MEGAN	С	7	3-6	0-0	1-1	2	3	5	0	0	1	0	0	6	9
52	HIRSCHMAN, ADDISON	С	0	0-0	0-0	0-0	0	0	0	0	0	0	0	0	0	0
	TEAM						0	1	1	0		0				
	TOTALS		26	12-25	1-4	1-1	9	10	19	2	6	2	1	2	50	

Shooting By Perio	od					
Period	FG	FG%	3FG	3FG%	FT	FT%
1st Qtr	12-25	48%	1-4	25%	1-1	100%
2nd Qtr	9-16	56%	1-4	25%	0-0	0%
1st Half	12-25	48%	1-4	25%	1-1	100%
1st Half	21-41	51%	2-8	25%	1-1	100%
Game	37-66	56.1%	4-11	36.4%	11-11	100.0%

Deadball Rebounds: 0,0

<u>Game Notes:</u>
Officials: Jon Garrow, Chuck Morning, Erica Parker
Attendance: 1627

Score	1st	2nd	3rd	4th	TOT
PFW	8	12	18	5	43
SDS	26	19	19	25	89

Points from (This Period)	PFW	SDS
In the Paint	0	22
Off Turns	0	7
2nd Chance	0	11
Fast Break	0	4
Bench	6	9

Start Time: 02:05 PM ET End Time: 03:42 PM ET Game Duration: 1:36 Conference Game;

Official Play-By-Play Purdue Fort Wayne vs South Dakota St. First Quarter February 15, 2020 at Frost Arena - Brookings, S.D.



Period 1 Starters:

Purdue Fort Wayne: 1 SELLERS, SHAYLA (G); 2 OTT, RILEY (G); 10 ALBRECHT, HANNAH (G); 12 LAPPENKÜPER, ANNA (G); 13 DYKSTRA, ELLIE (F); South Dakota St.: 2 CASCIO JENSEN, RYLIE (G); 20 NELSON, TORI (F); 21 IRWIN, TYLEE (G); 24 LARSON, TAGYN (F); 33 BURCKHARD, PAITON (F);

Time	VISITORS: Purdue Fort Wayne	Score	Margin	HOME: South Dakota St.
09:42				MISSED LAYUP by BURCKHARD, PAITON
09:39				REBOUND (OFF) by IRWIN, TYLEE
09:38	TURNOVER # COTRALLY OF LEEP OUR # 4	2-0	H 2	GOOD! LAYUP by IRWIN, TYLEE
09:10 09:10	TURNOVER (LOSTBALL) by SELLERS, SHAYLA			CTEAL by IDMIN TVI EE
09:10		4-0	H 4	STEAL by IRWIN, TYLEE GOOD! LAYUP by BURCKHARD, PAITON
09:00		4-0	П4	ASSIST by LARSON, TAGYN
08:44				FOUL (PERSONAL) by BURCKHARD, PAITON
08:41	TURNOVER (LOSTBALL) by DYKSTRA, ELLIE			100E (I ENGONAL) by BONONIAND, I ATTON
08:41	Totale vertical entropy and the state of the			STEAL by CASCIO JENSEN, RYLIE
08:15		6-0	H 6	GOOD! LAYUP by BURCKHARD, PAITON
08:15				ASSIST by LARSON, TAGYN
08:06	FOUL (OFF) by DYKSTRA, ELLIE			
08:06	TURNOVER (OFFENSIVE) by DYKSTRA, ELLIE			
08:06	SUB OUT: DYKSTRA, ELLIE			
08:06	SUB IN: HUGHES, JAZZY			
07:36		9-0	H 9	GOOD! 3PTR by IRWIN, TYLEE
07:36				ASSIST by LARSON, TAGYN
07:17	MISSED JUMPER by LAPPENKÜPER, ANNA			
07:14				REBOUND (DEF) by CASCIO JENSEN, RYLIE
07:10				MISSED LAYUP by IRWIN, TYLEE
07:06 07:06				REBOUND (OFF) by NELSON, TORI
07:06				MISSED LAYUP by NELSON, TORI REBOUND (OFF) by BURCKHARD, PAITON
07:06	FOUL (PERSONAL) by SELLERS, SHAYLA			REBOUND (OFF) BY BURCKHARD, FAITON
07:06	SUB OUT: OTT, RILEY			
07:06	SUB IN: HESS, HANNAH			
07:02	COD III. TEGO, TRIBUTA			MISSED LAYUP by BURCKHARD, PAITON
06:59	REBOUND (DEF) by SELLERS, SHAYLA			
06:46	TURNOVER (LOSTBALL) by HESS, HANNAH			
06:39				TURNOVER (BADPASS) by NELSON, TORI
06:26	MISSED 3PTR by HUGHES, JAZZY			
06:26				REBOUND (DEF) by TEAM
06:06				MISSED LAYUP by BURCKHARD, PAITON
06:06	REBOUND (DEF) by HUGHES, JAZZY			
06:06				FOUL (PERSONAL) by BURCKHARD, PAITON
06:06				SUB OUT: BURCKHARD, PAITON
06:06				SUB IN: BULTSMA, MEGAN
05:50	MISSED JUMPER by HUGHES, JAZZY			
05:47				REBOUND (DEF) by NELSON, TORI
05:33				MISSED JUMPER by BULTSMA, MEGAN
05:29 05:29		11-0	H 11	REBOUND (OFF) by LARSON, TAGYN GOOD! LAYUP by LARSON, TAGYN
05:14	MISSED LAYUP by HUGHES, JAZZY	11-0	1111	GOOD: EATOR BY LARGON, TAGTIN
05:14	WHOOLD EATOR BY FIGORIEG, GAZZT			REBOUND (DEF) by LARSON, TAGYN
05:07		13-0	H 13	GOOD! LAYUP by IRWIN, TYLEE [FB/PNT]
05:07				ASSIST by CASCIO JENSEN, RYLIE
05:06	TIMEOUT 30SEC			, , , , , , , , , , , , , , , , , , , ,
05:06				
05:06	SUB OUT: SELLERS, SHAYLA			
05:06	SUB IN: OTT, RILEY			
04:53	MISSED 3PTR by HESS, HANNAH			
04:49				REBOUND (DEF) by BULTSMA, MEGAN
04:40		15-0	H 15	GOOD! LAYUP by LARSON, TAGYN [PNT]
04:26	MISSED 3PTR by HUGHES, JAZZY			
04:23	REBOUND (OFF) by HUGHES, JAZZY			
04:22	MISSED LAYUP by HUGHES, JAZZY			
04:22				BLOCK by IRWIN, TYLEE
04:18				REBOUND (DEF) by IRWIN, TYLEE
04:16	DEDOLIND (DEE) by DECC HANKALI			MISSED 3PTR by NELSON, TORI
04:11	REBOUND (DEF) by HESS, HANNAH	45.0	⊔ 12	
04:01	GOOD! JUMPER by ALBRECHT, HANNAH	15-2 17-2	H 13 H 15	GOOD! LAYUP by BULTSMA, MEGAN [FB/PNT]
03:50		17-2	11.19	ASSIST by IRWIN, TYLEE
03:36	MISSED LAYUP by LAPPENKÜPER, ANNA			AGGIGT BY HAVIN, TILEE
03:34				REBOUND (DEF) by BULTSMA, MEGAN
03:34				TURNOVER (BADPASS) by BULTSMA, MEGAN
03:34				SUB OUT: NELSON, TORI
03:34				SUB OUT: IRWIN, TYLEE

Time	VISITORS: Purdue Fort Wayne	Score	Margin	HOME: South Dakota St.
03:34				SUB IN: STAPLETON, SYDNEY
03:34	SUB OUT: HUGHES, JAZZY			
03:34	SUB IN: NICHOLLS, MICHELLE			
03:27	MISSED JUMPER by OTT, RILEY			
03:24				REBOUND (DEF) by BULTSMA, MEGAN
02:58		19-2	H 17	GOOD! LAYUP by BULTSMA, MEGAN
02:58				ASSIST by STAPLETON, SYDNEY
02:33	GOOD! 3PTR by HESS, HANNAH	19-5	H 14	
02:33	ASSIST by NICHOLLS, MICHELLE			
02:16				MISSED LAYUP by BULTSMA, MEGAN
02:15				REBOUND (OFF) by BULTSMA, MEGAN
02:15		21-5	H 16	GOOD! LAYUP by BULTSMA, MEGAN
02:15	FOUL (PERSONAL) by NICHOLLS, MICHELLE			
02:15	SUB OUT: NICHOLLS, MICHELLE			
02:15	SUB IN: HUGHES, JAZZY			
02:15		22-5	H 17	GOOD! FT by BULTSMA, MEGAN
01:55	GOOD! 3PTR by HESS, HANNAH	22-8	H 14	
01:55	ASSIST by LAPPENKÜPER, ANNA			
01:27				MISSED JUMPER by BULTSMA, MEGAN
01:24				REBOUND (OFF) by LARSON, TAGYN
01:21				MISSED 3PTR by STAPLETON, SYDNEY
01:18				REBOUND (OFF) by BULTSMA, MEGAN
01:14				MISSED LAYUP by LARSON, TAGYN
01:11				REBOUND (OFF) by THEUNINCK, LINDSEY
01:10		24-8	H 16	GOOD! LAYUP by THEUNINCK, LINDSEY
00:59	MISSED 3PTR by HUGHES, JAZZY			
00:55				REBOUND (DEF) by THEUNINCK, LINDSEY
00:50				MISSED 3PTR by STAPLETON, SYDNEY
00:47				REBOUND (OFF) by LARSON, TAGYN
00:46		26-8	H 18	GOOD! LAYUP by LARSON, TAGYN
00:30	MISSED JUMPER by ALBRECHT, HANNAH			
00:27				REBOUND (DEF) by LARSON, TAGYN
00:02				MISSED LAYUP by LARSON, TAGYN
00:00	REBOUND (DEF) by HESS, HANNAH			

Purdue Fort Wayne 8, South Dakota St. 26

Points from (This Period)	PFW	SDS
In the Paint	0	22
Off Turns	0	7
2nd Chance	0	11
Fast Break	0	4
Bench	6	9

Official Box Score Purdue Fort Wayne vs South Dakota St. Second Quarter Statistics Only February 15, 2020 at Frost Arena - Brookings, S.D.



Purdue Fort Wayne 12

No.	Player	S	Pts	FG	3FG	FT	OR	DR	TR	PF	Α	TO	Blk	Stl	Min	+/-
01	SELLERS, SHAYLA	G	0	0-1	0-1	0-0	1	1	2	0	0	0	0	0	8	-7
02	OTT, RILEY	G	3	1-2	1-2	0-0	1	0	1	0	0	1	0	0	3	-6
10	ALBRECHT, HANNAH	G	2	1-4	0-2	0-0	0	0	0	0	3	1	0	1	10	-7
12	LAPPENKÜPER, ANNA	G	2	1-2	0-1	0-0	1	0	1	0	0	0	0	0	7	-1
13	DYKSTRA, ELLIE	F	0	0-2	0-1	0-0	0	0	0	0	0	0	0	1	5	-6
05	HESS, HANNAH	G	0	0-1	0-1	0-0	1	1	2	1	0	1	0	0	8	-3
32	HUGHES, JAZZY	F	0	0-0	0-0	0-0	1	1	2	0	0	2	1	0	3	-4
34	NICHOLLS, MICHELLE	G	5	2-4	1-1	0-0	0	1	1	1	0	1	0	0	7	-1
	TEAM						0	0	0	0		0				
-	TOTALS		12	5-16	2-9	0-0	5	4	9	2	3	6	1	2	50	

Shooting By Period **Period** FG FG% 3FG 3FG% FT FT% 3rd Qtr 7-17 41% 4-10 40% 0-0 0% 4th Qtr 2-11 18% 1-8 13% 0-0 0% 31% 2nd Half 5-16 2-9 22% 0-0 0% 2nd Half 9-28 32% 5-18 28% 0-0 0% Game 17-58 29.3% 9-33 27.3% 0-0 0%

Deadball Rebounds: 0,0

South Dakota St. 19

		_												• • • •		
No.	Player	S	Pts	FG	3FG	FT	OR	DR	TR	PF	Α	TO	Blk	Stl	Min	+/-
02	CASCIO JENSEN, RYLIE	G	0	0-0	0-0	0-0	0	1	1	0	2	1	0	0	3	6
20	NELSON, TORI	F	4	2-2	0-0	0-0	0	1	1	0	1	0	0	0	7	1
21	IRWIN, TYLEE	G	4	2-4	0-1	0-0	1	1	2	0	1	0	0	3	10	7
24	LARSON, TAGYN	F	0	0-0	0-0	0-0	0	0	0	0	3	0	0	1	6	10
33	BURCKHARD, PAITON	F	6	3-3	0-0	0-0	0	0	0	0	0	0	0	0	3	6
03	THEUNINCK, LINDSEY	G	3	1-1	1-1	0-0	1	2	3	0	0	0	0	1	8	3
10	RONGISCH, LAUREN	G	0	0-0	0-0	0-0	0	0	0	0	0	0	0	0	0	0
30	FERRAND, JORDAN	F	0	0-0	0-0	0-0	0	0	0	0	0	0	0	0	0	0
35	STAPLETON, SYDNEY	G	0	0-3	0-2	0-0	0	0	0	1	0	0	0	0	7	1
50	BULTSMA, MEGAN	С	2	1-3	0-0	0-0	1	1	2	0	1	3	0	0	7	1
52	HIRSCHMAN, ADDISON	С	0	0-0	0-0	0-0	0	0	0	0	0	0	0	0	0	0
	TEAM						0	0	0	0		0				
	TOTALS		19	9-16	1-4	0-0	3	6	9	1	8	4	0	5	50	

Shooting By Period						
Period	FG	FG%	3FG	3FG%	FT	FT%
3rd Qtr	8-14	57%	0-0	0%	3-3	100%
4th Qtr	8-11	73%	2-3	67%	7-7	100%
2nd Half	9-16	56%	1-4	25%	0-0	0%
2nd Half	16-25	64%	2-3	67%	10-10	100%
Game	37-66	56.1%	4-11	36.4%	11-11	100.0%

Deadball Rebounds: 0,0

<u>Game Notes:</u>
Officials: **Jon Garrow,Chuck Morning,Erica Parker**

Score	1st	2nd	3rd	4th	TOT
PFW	8	12	18	5	43
SDS	26	19	19	25	89

Points from (This Period) Attendance: 1627

Points from (This Period)	PFW	SDS
In the Paint	2	16
Off Turns	5	8
2nd Chance	0	2
Fast Break	0	4
Bench	5	5

Start Time: 02:05 PM ET End Time: 03:42 PM ET Game Duration: 1:36 Conference Game;

Official Play-By-Play Purdue Fort Wayne vs South Dakota St. Second Quarter February 15, 2020 at Frost Arena - Brookings, S.D.



Period 2 Starters:

Purdue Fort Wayne: 1 SELLERS, SHAYLA (G); 2 OTT, RILEY (G); 10 ALBRECHT, HANNAH (G); 12 LAPPENKÜPER, ANNA (G); 13 DYKSTRA, ELLIE (F); South Dakota St.: 2 CASCIO JENSEN, RYLIE (G); 20 NELSON, TORI (F); 21 IRWIN, TYLEE (G); 24 LARSON, TAGYN (F); 33 BURCKHARD, PAITON (F);

HOME: South Dakota St	Margin	Score	VISITORS: Purdue Fort Wayne	Time
SUB OUT: CASCIO JENSEN, RYLI				10:00
SUB OUT: LARSON, TAGY				10:00
SUB IN: NELSON, TOP				10:00
SUB IN: IRWIN, TYLE			SUB OUT: OTT, RILEY	10:00
			SUB OUT: HUGHES, JAZZY	10:00
			SUB IN: SELLERS, SHAYLA	10:00
			SUB IN: NICHOLLS, MICHELLE	10:00
			MISSED JUMPER by NICHOLLS, MICHELLE	09:43
			REBOUND (OFF) by SELLERS, SHAYLA	09:39
			MISSED 3PTR by LAPPENKÜPER, ANNA	09:30
			FOUL (PERSONAL) by HESS, HANNAH	09:26
REBOUND (DEF) by THEUNINCK, LINDSE				09:25
TURNOVER (BADPASS) by BULTSMA, MEGA				09:18
	H 15	26-11	GOOD! 3PTR by NICHOLLS, MICHELLE	08:59
			ASSIST by ALBRECHT, HANNAH	08:59
GOOD! LAYUP by IRWIN, TYLE	H 17	28-11		08:45
ASSIST by BULTSMA, MEGA	11.45	00.40	OCCUPATION AND AND AND AND AND AND AND AND AND AN	08:45
MICCED LAVID L., CTADLETON, CVDNE	H 15	28-13	GOOD! JUMPER by NICHOLLS, MICHELLE	08:32
MISSED LAYUP by STAPLETON, SYDNE			DEBOTIND (DEE) by HESS HANNAH	08:11
			REBOUND (DEF) by HESS, HANNAH MISSED JUMPER by NICHOLLS, MICHELLE	07:47
			REBOUND (OFF) by LAPPENKÜPER, ANNA	07:47
FOUL (PERSONAL) by STAPLETON, SYDNE				07:47
(SUB OUT: SELLERS, SHAYLA	07:47
			SUB IN: DYKSTRA, ELLIE	07:47
			FOUL (OFF) by NICHOLLS, MICHELLE	07:39
			TURNOVER (OFFENSIVE) by NICHOLLS, MICHELLE	07:39
MISSED JUMPER by BULTSMA, MEGA				07:17
REBOUND (OFF) by THEUNINCK, LINDSE				07:12
MISSED LAYUP by BULTSMA, MEGA				07:00
			REBOUND (DEF) by NICHOLLS, MICHELLE	06:55
			TURNOVER (LOSTBALL) by HESS, HANNAH	06:36
STEAL by THEUNINCK, LINDSE				06:36
GOOD! LAYUP by IRWIN, TYLEE [FE	H 17	30-13		06:30
ASSIST by NELSON, TOP			AUCOED ODED by ALDDEOLE HAANNALL	06:30
DEBOUND (DEE) by DUILTOMA MECA			MISSED 3PTR by ALBRECHT, HANNAH	06:12 06:09
REBOUND (DEF) by BULTSMA, MEGA TURNOVER (LOSTBALL) by BULTSMA, MEGA				06:08
TORNOVER (LOSTBALL) by BOLTSWA, WLGA			STEAL by ALBRECHT, HANNAH	06:08
	H 15	30-15	GOOD! LAYUP by ALBRECHT, HANNAH	06:04
MISSED 3PTR by STAPLETON, SYDNE				05:49
REBOUND (OFF) by BULTSMA, MEGA				05:46
SUB OUT: NELSON, TOP				05:44
SUB OUT: STAPLETON, SYDNE				05:44
SUB OUT: BULTSMA, MEGA				05:44
SUB IN: CASCIO JENSEN, RYLI				05:44
SUB IN: LARSON, TAGY				05:44
SUB IN: BURCKHARD, PAITO				05:44
			SUB OUT: LAPPENKÜPER, ANNA	05:44
			SUB OUT: NICHOLLS, MICHELLE	05:44
			SUB IN: SELLERS, SHAYLA	05:44
THIDNOVED (DADDACC) by DIFF TOAA AFOA			SUB IN: OTT, RILEY	05:44
TURNOVER (BADPASS) by BULTSMA, MEGA			MISSED LAYUP by DYKSTRA, ELLIE	05:44
			REBOUND (OFF) by HESS, HANNAH	05:21 05:18
			MISSED 3PTR by HESS, HANNAH	05:18
REBOUND (DEF) by THEUNINCK, LINDSE			WIGOLD STITE BY TILES, TIANNALT	05:13
GOOD! LAYUP by BURCKHARD, PAITO	H 17	32-15		05:07
ASSIST by LARSON, TAGY				05:07
	H 14	32-18	GOOD! 3PTR by OTT, RILEY	04:56
			ASSIST by ALBRECHT, HANNAH	04:56
MISSED 3PTR by IRWIN, TYLE				04:41
·			REBOUND (DEF) by SELLERS, SHAYLA	04:37
			MISSED 3PTR by OTT, RILEY	04:23
			REBOUND (OFF) by OTT, RILEY	04:17
			(, , , , , , , , , , , , , , , , , , ,	
			TURNOVER (LOSTBALL) by OTT, RILEY	04:17
STEAL by LARSON, TAGY GOOD! LAYUP by BURCKHARD, PAITON [PN	H 16	34-18		04:17 04:17 04:07

03:37 03:21 03:21 03:00	TURNOVER (LOSTBALL) by ALBRECHT, HANNAH			
03:21 03:21 03:00				
03:21 03:00				STEAL by IRWIN, TYLEE
03:00		36-18	H 18	GOOD! LAYUP by BURCKHARD, PAITON
				ASSIST by LARSON, TAGYN
	MISSED 3PTR by DYKSTRA, ELLIE			
02:58				REBOUND (DEF) by CASCIO JENSEN, RYLIE
02:54				TURNOVER (BADPASS) by CASCIO JENSEN, RYLIE
02:54	STEAL by DYKSTRA, ELLIE			
02:46	MISSED 3PTR by SELLERS, SHAYLA			
02:43				REBOUND (DEF) by IRWIN, TYLEE
02:36		39-18	H 21	GOOD! 3PTR by THEUNINCK, LINDSEY
02:36				ASSIST by CASCIO JENSEN, RYLIE
02:30	TIMEOUT 30SEC			
02:30				
02:30				SUB OUT: CASCIO JENSEN, RYLIE
02:30				SUB OUT: THEUNINCK, LINDSEY
02:30				SUB OUT: BURCKHARD, PAITON
02:30				SUB IN: NELSON, TORI
02:30				SUB IN: STAPLETON, SYDNEY
02:30				SUB IN: BULTSMA, MEGAN
02:30	SUB OUT: OTT, RILEY			·
02:30	SUB OUT: HESS, HANNAH			
	SUB OUT: DYKSTRA, ELLIE			
	SUB IN: LAPPENKÜPER, ANNA			
	SUB IN: HUGHES, JAZZY			
	SUB IN: NICHOLLS, MICHELLE			
	MISSED 3PTR by ALBRECHT, HANNAH			
	REBOUND (OFF) by HUGHES, JAZZY			
	TURNOVER (LOSTBALL) by HUGHES, JAZZY			
02:03				STEAL by IRWIN, TYLEE
01:56		41-18	H 23	GOOD! JUMPER by NELSON, TORI [FB/PNT]
	TURNOVER (LOSTBALL) by HUGHES, JAZZY			
01:40				STEAL by IRWIN, TYLEE
01:35				MISSED LAYUP by IRWIN, TYLEE
	BLOCK by HUGHES, JAZZY			
	REBOUND (DEF) by HUGHES, JAZZY			
	GOOD! JUMPER by LAPPENKÜPER, ANNA	41-20	H 21	
	ASSIST by ALBRECHT, HANNAH			
00:55				MISSED 3PTR by STAPLETON, SYDNEY
00:53				REBOUND (OFF) by IRWIN, TYLEE
00:36		43-20	H 23	GOOD! LAYUP by NELSON, TORI
00:36		40.20	25	ASSIST by IRWIN, TYLEE
	MISSED JUMPER by ALBRECHT, HANNAH			ACCION BY HAVING TILLE
00:10				REBOUND (DEF) by NELSON, TORI
00:03		45-20	H 25	GOOD! LAYUP by BULTSMA, MEGAN [PNT]
00:03		75*20	1120	ASSIST by LARSON, TAGYN

Purdue Fort Wayne 20, South Dakota St. 45

Points from (This Period)	PFW	SDS
In the Paint	2	16
Off Turns	5	8
2nd Chance	0	2
Fast Break	0	4
Bench	5	5

Official Box Score Purdue Fort Wayne vs South Dakota St. Second Half Statistics Only February 15, 2020 at Frost Arena - Brookings, S.D.



Purdue Fort Wayne 23

No.	Player	S	Pts	FG	3FG	FT	OR	DR	TR	PF	Α	TO	Blk	Stl	Min	+/-
01	SELLERS, SHAYLA	G	3	1-4	1-4	0-0	0	0	0	1	0	0	0	0	13	-14
02	OTT, RILEY	G	3	1-4	1-2	0-0	0	0	0	0	0	1	0	1	11	-19
05	HESS, HANNAH	G	6	2-5	2-5	0-0	0	1	1	0	2	1	0	0	17	-19
10	ALBRECHT, HANNAH	G	6	3-7	0-1	0-0	1	0	1	3	3	3	0	0	20	-21
12	LAPPENKÜPER, ANNA	G	3	1-4	1-4	0-0	3	1	4	1	2	3	0	0	17	-12
13	DYKSTRA, ELLIE	F	2	1-1	0-0	0-0	0	3	3	2	1	1	1	0	11	-2
32	HUGHES, JAZZY	F	0	0-2	0-1	0-0	0	1	1	2	0	0	0	0	6	-8
34	NICHOLLS, MICHELLE	G	0	0-1	0-1	0-0	0	2	2	1	0	0	0	0	5	-10
	TEAM		0	0-0	0-0	0-0	4	1	5	0	0	0	0	0	0	
	TOTALS	·	23	9-28	5-18	0-0	8	9	17	10	8	9	1	1	100	

Shooting By Period
Period FG FG% 3FG 3FG% FΤ FT% 7-17 41% 4-10 0-0 3rd Qtr 40% 0% 4th Qtr 18% 13% 0-0 0% 2-11 1-8 0% 32% 2nd Half 9-28 5-18 28% 0-0 Game 17-58 29.3% 9-33 27.3% 0-0 0%

Deadball Rebounds: 0,0 Last FG Half: PFW 4th-04:57

South Dakota St. 44

	til Bullota Oti II															
No.	Player	S	Pts	FG	3FG	FT	OR	DR	TR	PF	Α	TO	Blk	Stl	Min	+/-
02	CASCIO JENSEN, RYLIE	G	7	1-1	1-1	4-4	0	1	1	1	3	1	0	0	15	13
03	THEUNINCK, LINDSEY	G	0	0-1	0-0	0-0	0	1	1	0	0	0	0	1	11	2
10	RONGISCH, LAUREN	G	0	0-0	0-0	0-0	0	0	0	0	1	0	0	0	3	8
20	NELSON, TORI	F	7	3-3	0-0	1-1	0	1	1	0	1	0	1	1	11	19
21	IRWIN, TYLEE	G	5	2-3	1-1	0-0	0	2	2	0	4	1	1	0	13	19
24	LARSON, TAGYN	F	2	1-2	0-0	0-0	0	2	2	0	2	0	0	0	13	19
30	FERRAND, JORDAN	F	4	2-2	0-0	0-0	0	0	0	0	0	0	0	1	3	8
33	BURCKHARD, PAITON	F	13	6-6	0-0	1-1	0	2	2	0	1	0	0	0	15	14
35	STAPLETON, SYDNEY	G	4	0-2	0-1	4-4	0	1	1	0	3	0	0	1	7	2
50	BULTSMA, MEGAN	С	2	1-4	0-0	0-0	0	1	1	0	0	0	0	0	5	-7
52	HIRSCHMAN, ADDISON	С	0	0-1	0-0	0-0	0	0	0	0	0	0	0	0	3	8
	TEAM		0	0-0	0-0	0-0	0	0	0	0	0	0	0	0	0	
	TOTALS		44	16-25	2-3	10-10	0	11	11	1	15	2	2	4	100	

Shooting By Period						
Period	FG	FG%	3FG	3FG%	FT	FT%
3rd Qtr	8-14	57%	0-0	0%	3-3	100%
4th Qtr	8-11	73%	2-3	67%	7-7	100%
2nd Half	16-25	64%	2-3	67%	10-10	100%
Game	37-66	56.1%	4-11	36.4%	11-11	100.0%

Deadball Rebounds: 0,0 Last FG Half: SDS 4th-01:16

<u>Game Notes:</u>
Officials: Jon Garrow, Chuck Morning, Erica Parker

Attendance: 1627

Start Time: 02:05 PM ET End Time: 03:42 PM ET Game Duration: 1:36

Conference Game;

Score	1st	2nd	3rd	4th	TOT
PFW	8	12	18	5	43
SDS	26	19	19	25	89

Points from (This Period)	PFW	รบร
In the Paint	0	24
Off Turns	0	12
2nd Chance	3	0
Fast Break	0	9
Bench	6	10

Official Box Score Purdue Fort Wayne vs South Dakota St. Third Quarter Statistics Only February 15, 2020 at Frost Arena - Brookings, S.D.



Purdue Fort Wayne 23

No.	Player	S	Pts	FG	3FG	FT	OR	DR	TR	PF	Α	TO	Blk	Stl	Min	+/-
01	SELLERS, SHAYLA	G	3	1-3	1-3	0-0	0	0	0	0	0	0	0	0	8	-2
02	OTT, RILEY	G	0	0-1	0-0	0-0	0	0	0	0	0	1	0	0	4	-7
10	ALBRECHT, HANNAH	G	4	2-4	0-0	0-0	0	0	0	0	2	0	0	0	10	-1
12	LAPPENKÜPER, ANNA	G	3	1-2	1-2	0-0	3	1	4	0	2	1	0	0	9	0
13	DYKSTRA, ELLIE	F	2	1-1	0-0	0-0	0	1	1	0	1	0	1	0	6	6
05	HESS, HANNAH	G	6	2-3	2-3	0-0	0	1	1	0	2	0	0	0	9	1
32	HUGHES, JAZZY	F	0	0-2	0-1	0-0	0	1	1	2	0	0	0	0	3	0
34	NICHOLLS, MICHELLE	G	0	0-1	0-1	0-0	0	1	1	1	0	0	0	0	1	-2
	TEAM						1	1	2	0		0				
	TOTALS		18	7-17	4-10	0-0	4	6	10	3	7	2	1	0	50	

Shooting By Period

Period	FG	FG%	3FG	3FG%	FT	FT%
2nd Half	0-0	0%	0-0	0%	0-0	0%
Game	17-58	29.3%	9-33	27.3%	0-0	0%

Deadball Rebounds: 0,0

South Dakota St. 44

No.	Player	S	Pts	FG	3FG	FT	OR	DR	TR	PF	Α	TO	Blk	Stl	Min	+/-
02	CASCIO JENSEN, RYLIE	G	2	0-0	0-0	2-2	0	1	1	1	2	1	0	0	10	1
20	NELSON, TORI	F	2	1-1	0-0	0-0	0	1	1	0	0	0	0	1	4	7
21	IRWIN, TYLEE	G	2	1-1	0-0	0-0	0	2	2	0	3	0	1	0	6	7
24	LARSON, TAGYN	F	2	1-2	0-0	0-0	0	1	1	0	0	0	0	0	6	7
33	BURCKHARD, PAITON	F	9	4-4	0-0	1-1	0	0	0	0	1	0	0	0	8	2
03	THEUNINCK, LINDSEY	G	0	0-1	0-0	0-0	0	0	0	0	0	0	0	0	6	-6
10	RONGISCH, LAUREN	G	0	0-0	0-0	0-0	0	0	0	0	0	0	0	0	0	0
30	FERRAND, JORDAN	F	0	0-0	0-0	0-0	0	0	0	0	0	0	0	0	0	0
35	STAPLETON, SYDNEY	G	0	0-1	0-0	0-0	0	0	0	0	2	0	0	0	4	-6
50	BULTSMA, MEGAN	С	2	1-4	0-0	0-0	0	1	1	0	0	0	0	0	5	-7
52	HIRSCHMAN, ADDISON	С	0	0-0	0-0	0-0	0	0	0	0	0	0	0	0	0	0
	TEAM						0	0	0	0		0				
	TOTALS		10	8-14	0-0	3_3	0	6	6	1	8	1	1	1	50	

Shooting By Period

Period	FG	FG%	3FG	3FG%	FT	FT%
2nd Half	0-0	0%	0-0	0%	0-0	0%
Game	37-66	56.1%	4-11	36.4%	11-11	100.0%

Deadball Rebounds: 0,0

<u>Game Notes:</u>
Officials: Jon Garrow, Chuck Morning, Erica Parker
Attendance: 1627

Score	1st	2nd	3rd	4th	TOT
PFW	8	12	18	5	43
SDS	26	19	19	25	89

Points from (This Period)	PFVV	ასა
In the Paint	0	14
Off Turns	0	2
2nd Chance	0	0
Fast Break	0	7
Bench	6	2

Start Time: 02:05 PM ET End Time: 03:42 PM ET Game Duration: 1:36 Conference Game;

Official Play-By-Play Purdue Fort Wayne vs South Dakota St. Third Quarter February 15, 2020 at Frost Arena - Brookings, S.D.



Period 3 Starters:

Purdue Fort Wayne: 1 SELLERS, SHAYLA (G); 2 OTT, RILEY (G); 10 ALBRECHT, HANNAH (G); 12 LAPPENKÜPER, ANNA (G); 13 DYKSTRA, ELLIE (F); South Dakota St.: 2 CASCIO JENSEN, RYLIE (G); 20 NELSON, TORI (F); 21 IRWIN, TYLEE (G); 24 LARSON, TAGYN (F); 33 BURCKHARD, PAITON (F);

10:00 10:00 10:00 10:00 10:00 10:00 10:00 10:00 SUB OUT: HUGHES, JAZZY 10:00 SUB IN: OTT, RILEY 10:52 10:04 REBOUND (DEF) by NICHOLLS,				SUB OUT: STAPLETON, SYDNEY
10:00 10:00 10:00 SUB OUT: HUGHES, JAZZY 10:00 SUB IN: OTT, RILEY 09:52				
10:00 10:00 SUB OUT: HUGHES, JAZZY 10:00 SUB IN: OTT, RILEY 09:52				SUB OUT: BULTSMA, MEGAN
10:00 SUB OUT: HUGHES, JAZZY 10:00 SUB IN: OTT, RILEY 09:52				SUB IN: CASCIO JENSEN, RYLIE
10:00 SUB IN: OTT, RILEY 09:52				SUB IN: BURCKHARD, PAITON
09:52				
				MISSED JUMPER by LARSON, TAGYN
	MICHELLE			
09:34 MISSED 3PTR by NICHOLLS, M				
09:32				REBOUND (DEF) by IRWIN, TYLEE
09:27		47-20	H 27	GOOD! LAYUP by BURCKHARD, PAITON [FB]
09:27				ASSIST by CASCIO JENSEN, RYLIE
09:27 FOUL (PERSONAL) by NICHOLL				
09:27 SUB OUT: NICHOLLS, MICHELL				
09:27 SUB IN: HESS, HANNAH				
09:27		48-20	H 28	GOOD! FT by BURCKHARD, PAITON [FB]
09:03 MISSED 3PTR by SELLERS, SH				
08:58 REBOUND (OFF) by LAPPENKÜI 08:40 TURNOVER (LOSTBALL) by OTT				
08:40 TURNOVER (LOSTBALL) by OTT 08:40	, RILET			STEAL by NELSON, TORI
08:18		50-20	H 30	GOOD! LAYUP by BURCKHARD, PAITON [PNT]
08:18		30-20	1100	ASSIST by IRWIN, TYLEE
07:57 MISSED LAYUP by OTT, RILEY				AGGIGT by INVIIN, ITLEE
07:57				BLOCK by IRWIN, TYLEE
07:57 REBOUND (OFF) by TEAM				
07:44 MISSED JUMPER by ALBRECHT	, HANNAH			
07:40 REBOUND (OFF) by LAPPENKÜ	PER, ANNA			
07:30 MISSED 3PTR by SELLERS, SH				
07:27 REBOUND (OFF) by LAPPENKÜ	PER, ANNA			
07:16 MISSED JUMPER by ALBRECH	, HANNAH			
07:13				REBOUND (DEF) by IRWIN, TYLEE
06:59		52-20	H 32	GOOD! LAYUP by NELSON, TORI
06:59				ASSIST by BURCKHARD, PAITON
06:32 MISSED 3PTR by LAPPENKÜPE	r, anna			
06:28				REBOUND (DEF) by NELSON, TORI
06:28				SUB OUT: NELSON, TORI
06:28				SUB IN: THEUNINCK, LINDSEY
06:28 SUB OUT: OTT, RILEY 06:28 SUB OUT: LAPPENKÜPER, ANN	۸			
06:28 SUB OUT: LAPPENKÜPER, ANN 06:28 SUB IN: DYKSTRA, ELLIE	4			
06:28 SUB IN: HUGHES, JAZZY				
06:13		54-20	H 34	GOOD! LAYUP by LARSON, TAGYN
06:13		0.20		ASSIST by IRWIN, TYLEE
06:05 GOOD! 3PTR by HESS, HANNAI	1	54-23	H 31	,
06:05 ASSIST by DYKSTRA, ELLIE				
05:53		56-23	H 33	GOOD! LAYUP by BURCKHARD, PAITON
05:53				ASSIST by IRWIN, TYLEE
05:22 MISSED 3PTR by HUGHES, JAZ	ZY			
05:20				REBOUND (DEF) by LARSON, TAGYN
05:20 FOUL (PERSONAL) by HUGHES	JAZZY			
05:20				SUB OUT: BURCKHARD, PAITON
05:20				SUB IN: BULTSMA, MEGAN
05:20 SUB OUT: SELLERS, SHAYLA				
05:20 SUB IN: LAPPENKÜPER, ANNA				MOOED HIMDER! OUTTOWN VICE!
05:04	N 77V			MISSED JUMPER by BULTSMA, MEGAN
05:00 REBOUND (DEF) by HUGHES, J 04:54 GOOD! 3PTR by HESS, HANNAI		56-26	H 30	
04:54 GOOD! 3PTR by HESS, HANNAI 04:54 ASSIST by ALBRECHT, HANNAI		56-∠6	H 30	
04:47 ASSIST BY ALBRECHT, HANNAR				FOUL (OFF) by CASCIO JENSEN, RYLIE
04:47				TURNOVER (OFFENSIVE) by CASCIO JENSEN, RYLIE
04:47				TOTALOVER (OTTEROTIVE) BY ONOGIO SERIOLIN, INTELE
04:41 TURNOVER (BADPASS) by LAP	PENKÜPER, ANNA			
04:30	,			MISSED JUMPER by BULTSMA, MEGAN
04:26 REBOUND (DEF) by HESS, HAN	NAH			,,,,,,
04:16 GOOD! JUMPER by ALBRECHT,		56-28	H 28	
04:16 ASSIST by HESS, HANNAH				
04:09		58-28	H 30	GOOD! LAYUP by IRWIN, TYLEE [FB]
04:09				ASSIST by CASCIO JENSEN, RYLIE
03:38 MISSED JUMPER by HUGHES,	IAZZY			

Time	VISITORS: Purdue Fort Wayne	Score	Margin	HOME: South Dakota St.
03:31	FOUL (PERSONAL) by HUGHES, JAZZY			
03:31		59-28	H 31	GOOD! FT by CASCIO JENSEN, RYLIE [FB]
03:31		60-28	H 32	GOOD! FT by CASCIO JENSEN, RYLIE [FB]
03:31				SUB OUT: IRWIN, TYLEE
03:31				SUB OUT: LARSON, TAGYN
03:31				SUB IN: BURCKHARD, PAITON
03:31				SUB IN: STAPLETON, SYDNEY
03:31	SUB OUT: HUGHES, JAZZY			
03:31	SUB IN: SELLERS, SHAYLA			
03:18	GOOD! JUMPER by DYKSTRA, ELLIE	60-30	H 30	
03:18	ASSIST by ALBRECHT, HANNAH			
02:59				MISSED LAYUP by THEUNINCK, LINDSEY
02:59	BLOCK by DYKSTRA, ELLIE			·
02:54	REBOUND (DEF) by DYKSTRA, ELLIE			
02:32	MISSED 3PTR by HESS, HANNAH			
02:27				REBOUND (DEF) by BULTSMA, MEGAN
02:09		62-30	H 32	GOOD! LAYUP by BURCKHARD, PAITON
02:09				ASSIST by STAPLETON, SYDNEY
01:35	GOOD! 3PTR by SELLERS, SHAYLA	62-33	H 29	·
01:35	ASSIST by LAPPENKÜPER, ANNA			
01:07		64-33	H 31	GOOD! JUMPER by BULTSMA, MEGAN
01:07				ASSIST by STAPLETON, SYDNEY
00:38	GOOD! 3PTR by LAPPENKÜPER, ANNA	64-36	H 28	
00:38	ASSIST by HESS, HANNAH			
00:21				MISSED LAYUP by STAPLETON, SYDNEY
00:18	REBOUND (DEF) by LAPPENKÜPER, ANNA			
00:13	GOOD! JUMPER by ALBRECHT, HANNAH	64-38	H 26	
00:13	ASSIST by LAPPENKÜPER, ANNA			
00:01				MISSED JUMPER by BULTSMA, MEGAN
00:00	REBOUND (DEF) by TEAM			

Purdue Fort Wayne 38, South Dakota St. 64

Points from (This Period)	PFW	SDS
In the Paint	0	14
Off Turns	0	2
2nd Chance	0	0
Fast Break	0	7
Bench	6	2

Official Box Score Purdue Fort Wayne vs South Dakota St. Fourth Quarter Statistics Only February 15, 2020 at Frost Arena - Brookings, S.D.



Purdue Fort Wayne 5

No.	Player	S	Pts	FG	3FG	FT	OR	DR	TR	PF	Α	TO	Blk	Stl	Min	+/-
01	SELLERS, SHAYLA	G	0	0-1	0-1	0-0	0	0	0	1	0	0	0	0	5	-12
02	OTT, RILEY	G	3	1-3	1-2	0-0	0	0	0	0	0	0	0	1	7	-12
10	ALBRECHT, HANNAH	G	2	1-3	0-1	0-0	1	0	1	3	1	3	0	0	10	-20
12	LAPPENKÜPER, ANNA	G	0	0-2	0-2	0-0	0	0	0	1	0	2	0	0	8	-12
13	DYKSTRA, ELLIE	F	0	0-0	0-0	0-0	0	2	2	2	0	1	0	0	5	-8
05	HESS, HANNAH	G	0	0-2	0-2	0-0	0	0	0	0	0	1	0	0	8	-20
32	HUGHES, JAZZY	F	0	0-0	0-0	0-0	0	0	0	0	0	0	0	0	3	-8
34	NICHOLLS, MICHELLE	G	0	0-0	0-0	0-0	0	1	1	0	0	0	0	0	4	-8
	TEAM						3	0	3	0		0				
	TOTALS		5	2-11	1-8	0-0	4	3	7	7	1	7	0	1	50	

Shooting By Period **Period** FG FG% 3FG 3FG% FT% 17-58 29.3% 9-33 27.3% 0-0 0% Game

Deadball Rebounds: 0,0

South Dakota St. 25

No.	Player	S	Pts	FG	3FG	FT	OR	DR	TR	PF	Α	TO	Blk	Stl	Min	+/-
02	CASCIO JENSEN, RYLIE	G	5	1-1	1-1	2-2	0	0	0	0	1	0	0	0	5	12
20	NELSON, TORI	F	5	2-2	0-0	1-1	0	0	0	0	1	0	1	0	7	12
21	IRWIN, TYLEE	G	3	1-2	1-1	0-0	0	0	0	0	1	1	0	0	7	12
24	LARSON, TAGYN	F	0	0-0	0-0	0-0	0	1	1	0	2	0	0	0	7	12
33	BURCKHARD, PAITON	F	4	2-2	0-0	0-0	0	2	2	0	0	0	0	0	7	12
03	THEUNINCK, LINDSEY	G	0	0-0	0-0	0-0	0	1	1	0	0	0	0	1	5	8
10	RONGISCH, LAUREN	G	0	0-0	0-0	0-0	0	0	0	0	1	0	0	0	3	8
30	FERRAND, JORDAN	F	4	2-2	0-0	0-0	0	0	0	0	0	0	0	1	3	8
35	STAPLETON, SYDNEY	G	4	0-1	0-1	4-4	0	1	1	0	1	0	0	1	3	8
50	BULTSMA, MEGAN	С	0	0-0	0-0	0-0	0	0	0	0	0	0	0	0	0	0
52	HIRSCHMAN, ADDISON	С	0	0-1	0-0	0-0	0	0	0	0	0	0	0	0	3	8
	TEAM						0	0	0	0		0				
	TOTALS		25	8-11	2-3	7-7	0	5	5	0	7	1	1	3	50	

Shooting By Period FG 3FG Period Game 37-66 56.1% 4-11 36.4% 11-11 100.0%

Deadball Rebounds: 0,0

Ga Off Att

End Time: 03:42 PM ET Game Duration: 1:36 Conference Game;

Game Notes:	Score	1st	2nd	3rd	4th	T
Officials: Jon Garrow, Chuck Morning, Erica Parker	PFW	8	12	18	5	-
Attendance: 1627	SDS	26	19	19	25	- 8
Start Time: 02:05 PM ET						

Points from (This Period)	PFW	รบร
In the Paint	0	10
Off Turns	0	10
2nd Chance	3	0
Fast Break	0	2
Bench	0	8

Official Play-By-Play Purdue Fort Wayne vs South Dakota St. Fourth Quarter February 15, 2020 at Frost Arena - Brookings, S.D.



Period 4 Starters:

Purdue Fort Wayne: 1 SELLERS, SHAYLA (G); 2 OTT, RILEY (G); 10 ALBRECHT, HANNAH (G); 12 LAPPENKÜPER, ANNA (G); 13 DYKSTRA, ELLIE (F); South Dakota St.: 2 CASCIO JENSEN, RYLIE (G); 20 NELSON, TORI (F); 21 IRWIN, TYLEE (G); 24 LARSON, TAGYN (F); 33 BURCKHARD, PAITON (F);

Time	VISITORS: Purdue Fort Wayne	Score	Margin	HOME: South Dakota St.
10:00				SUB OUT: CASCIO JENSEN, RYLIE
10:00				SUB OUT: STAPLETON, SYDNEY
10:00				SUB OUT: BULTSMA, MEGAN
10:00				SUB IN: NELSON, TORI
10:00				SUB IN: IRWIN, TYLEE SUB IN: LARSON, TAGYN
10:00	SUB OUT: SELLERS, SHAYLA			SUB IN: LARSON, TAGYN
10:00	SUB OUT: HESS, HANNAH			
10:00	SUB IN: OTT, RILEY			
10:00	SUB IN: NICHOLLS, MICHELLE			
09:38	MISSED 3PTR by ALBRECHT, HANNAH			
09:34				REBOUND (DEF) by THEUNINCK, LINDSEY
09:04				MISSED LAYUP by IRWIN, TYLEE
09:01	REBOUND (DEF) by DYKSTRA, ELLIE			
08:31	GOOD! JUMPER by ALBRECHT, HANNAH	64-40	H 24	
08:07		66-40	H 26	GOOD! LAYUP by BURCKHARD, PAITON [PNT]
08:07				ASSIST by NELSON, TORI
07:48	FOUL (OFF) by DYKSTRA, ELLIE			
07:48	TURNOVER (OFFENSIVE) by DYKSTRA, ELLIE			
07:48	SUB OUT: LAPPENKÜPER, ANNA			
07:48	SUB IN: HESS, HANNAH			
07:37	FOUL (PERSONAL) by DYKSTRA, ELLIE			OUR OUT THE MINIOU LINESELV
07:37				SUB OUT: THEUNINCK, LINDSEY
07:37 07:37	SUB OUT: DYKSTRA, ELLIE			SUB IN: CASCIO JENSEN, RYLIE
07:37	SUB OUT: NICHOLLS, MICHELLE			
07:37	SUB IN: SELLERS, SHAYLA			
07:37	SUB IN: LAPPENKÜPER, ANNA			
07:37	OOD IN. EAT I EINIGH EIN, ANNA	68-40	H 28	GOOD! LAYUP by NELSON, TORI [PNT]
07:25	FOUL (PERSONAL) by SELLERS, SHAYLA	00 40	1120	GOOD. EXTOR BY NEEDON, TOTA [TIM]
07:25	real (remember by energy energy energy)	69-40	H 29	GOOD! FT by NELSON, TORI
06:55	MISSED JUMPER by OTT, RILEY			
06:51	, ,			REBOUND (DEF) by LARSON, TAGYN
06:33	FOUL (PERSONAL) by ALBRECHT, HANNAH			
06:24		71-40	H 31	GOOD! LAYUP by BURCKHARD, PAITON
06:24				ASSIST by CASCIO JENSEN, RYLIE
06:05	TURNOVER (BADPASS) by LAPPENKÜPER, ANNA			
05:50				TURNOVER (BADPASS) by IRWIN, TYLEE
05:50	STEAL by OTT, RILEY			
05:46	TURNOVER (BADPASS) by HESS, HANNAH			
05:37		74-40	H 34	GOOD! 3PTR by IRWIN, TYLEE
05:37				ASSIST by LARSON, TAGYN
05:13	MISSED 3PTR by LAPPENKÜPER, ANNA			
05:10	REBOUND (OFF) by TEAM	71.10	1101	
04:57	GOOD! 3PTR by OTT, RILEY	74-43	H 31	
04:57	ASSIST by ALBRECHT, HANNAH			
04:42 04:42	FOUL (PERSONAL) by LAPPENKÜPER, ANNA			
04:42		75-43	H 32	GOOD! FT by CASCIO JENSEN, RYLIE
04:42		76-43	H 33	GOOD! FT by CASCIO JENSEN, RYLIE
04:42	MISSED 3PTR by HESS, HANNAH	70-43	1100	COOD. IT BY CHOOLO SENCEN, RIVER
04:22	REBOUND (OFF) by TEAM			
04:13	MISSED 3PTR by SELLERS, SHAYLA			
04:13	•			BLOCK by NELSON, TORI
04:05	REBOUND (OFF) by ALBRECHT, HANNAH			
03:46	MISSED 3PTR by OTT, RILEY			
03:41				REBOUND (DEF) by BURCKHARD, PAITON
03:32		79-43	H 36	GOOD! 3PTR by CASCIO JENSEN, RYLIE
03:32				ASSIST by IRWIN, TYLEE
03:14	MISSED 3PTR by LAPPENKÜPER, ANNA			
03:11				REBOUND (DEF) by BURCKHARD, PAITON
03:03		81-43	H 38	GOOD! LAYUP by NELSON, TORI
03:03				ASSIST by LARSON, TAGYN
02:59	TIMEOUT 30SEC			
02:59				SUB OUT: CASCIO JENSEN, RYLIE
02:59				SUB OUT: NELSON, TORI
02:59				SUB OUT: I ADSON, TACKN
02:59				SUB OUT: LARSON, TAGYN SUB OUT: BURCKHARD, PAITON
02:59				

Time	VISITORS: Purdue Fort Wayne	Score	Margin	HOME: South Dakota St.
02:59				SUB IN: RONGISCH, LAUREN
02:59				SUB IN: FERRAND, JORDAN
02:59				SUB IN: STAPLETON, SYDNEY
02:59				SUB IN: HIRSCHMAN, ADDISON
02:59	SUB OUT: SELLERS, SHAYLA			
02:59	SUB IN: HUGHES, JAZZY			
02:40	TURNOVER (BADPASS) by ALBRECHT, HANNAH			
02:40				STEAL by STAPLETON, SYDNEY
02:35	SUB OUT: OTT, RILEY			
02:35	SUB IN: DYKSTRA, ELLIE			
02:27				MISSED LAYUP by HIRSCHMAN, ADDISON
02:23	REBOUND (DEF) by DYKSTRA, ELLIE			
02:03	TURNOVER (BADPASS) by LAPPENKÜPER, ANNA			
01:49	SUB OUT: LAPPENKÜPER, ANNA			
01:49	SUB IN: NICHOLLS, MICHELLE			
01:44		83-43	H 40	GOOD! JUMPER by FERRAND, JORDAN
01:44				ASSIST by STAPLETON, SYDNEY
01:32	TURNOVER (BADPASS) by ALBRECHT, HANNAH			
01:32				STEAL by THEUNINCK, LINDSEY
01:16		85-43	H 42	GOOD! LAYUP by FERRAND, JORDAN
01:16				ASSIST by RONGISCH, LAUREN
01:04	MISSED 3PTR by HESS, HANNAH			
01:04	REBOUND (OFF) by TEAM			
00:49	TURNOVER (LOSTBALL) by ALBRECHT, HANNAH			
00:49				STEAL by FERRAND, JORDAN
00:37				MISSED 3PTR by STAPLETON, SYDNEY
00:32	REBOUND (DEF) by NICHOLLS, MICHELLE			
80:00	MISSED JUMPER by ALBRECHT, HANNAH			
00:04				REBOUND (DEF) by STAPLETON, SYDNEY
00:03	FOUL (PERSONAL) by ALBRECHT, HANNAH			
00:03		86-43	H 43	GOOD! FT by STAPLETON, SYDNEY [FB]
00:03		87-43	H 44	GOOD! FT by STAPLETON, SYDNEY [FB]
00:03		88-43	H 45	GOOD! FT by STAPLETON, SYDNEY
00:03		89-43	H 46	GOOD! FT by STAPLETON, SYDNEY
00:03	FOUL (UNSPORTSMANLIKE) by ALBRECHT, HANNAH			

Purdue Fort Wayne 43, South Dakota St. 89

Points from (This Period)	PFW	SDS
In the Paint	0	10
Off Turns	0	10
2nd Chance	3	0
Fast Break	0	2
Bench	0	8

Official Scoring/Possession Reference Chart Purdue Fort Wayne vs South Dakota St. Period 1 February 15, 2020 at Frost Arena - Brookings, S.D.



Period 1 Starters:

Purdue Fort Wayne: 1 SELLERS, SHAYLA (G); 2 OTT, RILEY (G); 10 ALBRECHT, HANNAH (G); 12 LAPPENKÜPER, ANNA (G); 13 DYKSTRA, ELLIE (F); South Dakota St.: 2 CASCIO JENSEN, RYLIE (G); 20 NELSON, TORI (F); 21 IRWIN, TYLEE (G); 24 LARSON, TAGYN (F); 33 BURCKHARD, PAITON (F);

Time	VISITORS: Purdue Fort Wayne	Score	Margin	HOME: South Dakota St.
09:38		2-0	H 2	GOOD! LAYUP by IRWIN, TYLEE
09:00		4-0	H 4	GOOD! LAYUP by BURCKHARD, PAITON
08:15		6-0	H 6	GOOD! LAYUP by BURCKHARD, PAITON
07:36		9-0	H 9	GOOD! 3PTR by IRWIN, TYLEE
05:29		11-0	H 11	GOOD! LAYUP by LARSON, TAGYN
05:07		13-0	H 13	GOOD! LAYUP by IRWIN, TYLEE [FB/PNT]
04:40		15-0	H 15	GOOD! LAYUP by LARSON, TAGYN [PNT]
04:01	GOOD! JUMPER by ALBRECHT, HANNAH	15-2	H 13	
03:50		17-2	H 15	GOOD! LAYUP by BULTSMA, MEGAN [FB/PNT]
02:58		19-2	H 17	GOOD! LAYUP by BULTSMA, MEGAN
02:33	GOOD! 3PTR by HESS, HANNAH	19-5	H 14	
02:15		21-5	H 16	GOOD! LAYUP by BULTSMA, MEGAN
02:15		22-5	H 17	GOOD! FT by BULTSMA, MEGAN
01:55	GOOD! 3PTR by HESS, HANNAH	22-8	H 14	
01:10		24-8	H 16	GOOD! LAYUP by THEUNINCK, LINDSEY
00:46		26-8	H 18	GOOD! LAYUP by LARSON, TAGYN

Purdue Fort Wayne 8, South Dakota St. 26

Official Scoring/Possession Reference Chart Purdue Fort Wayne vs South Dakota St. Period 2 February 15, 2020 at Frost Arena - Brookings, S.D.



Period 2 Starters:

Purdue Fort Wayne: 1 SELLERS, SHAYLA (G); 2 OTT, RILEY (G); 10 ALBRECHT, HANNAH (G); 12 LAPPENKÜPER, ANNA (G); 13 DYKSTRA, ELLIE (F); South Dakota St.: 2 CASCIO JENSEN, RYLIE (G); 20 NELSON, TORI (F); 21 IRWIN, TYLEE (G); 24 LARSON, TAGYN (F); 33 BURCKHARD, PAITON (F);

Time	VISITORS: Purdue Fort Wayne	Score	Margin	HOME: South Dakota St.
08:59	GOOD! 3PTR by NICHOLLS, MICHELLE	26-11	H 15	
08:45		28-11	H 17	GOOD! LAYUP by IRWIN, TYLEE
08:32	GOOD! JUMPER by NICHOLLS, MICHELLE	28-13	H 15	
06:30		30-13	H 17	GOOD! LAYUP by IRWIN, TYLEE [FB]
06:04	GOOD! LAYUP by ALBRECHT, HANNAH	30-15	H 15	
05:07		32-15	H 17	GOOD! LAYUP by BURCKHARD, PAITON
04:56	GOOD! 3PTR by OTT, RILEY	32-18	H 14	
04:07		34-18	H 16	GOOD! LAYUP by BURCKHARD, PAITON [PNT]
03:21		36-18	H 18	GOOD! LAYUP by BURCKHARD, PAITON
02:36		39-18	H 21	GOOD! 3PTR by THEUNINCK, LINDSEY
01:56		41-18	H 23	GOOD! JUMPER by NELSON, TORI [FB/PNT]
01:04	GOOD! JUMPER by LAPPENKÜPER, ANNA	41-20	H 21	
00:36		43-20	H 23	GOOD! LAYUP by NELSON, TORI
00:03		45-20	H 25	GOOD! LAYUP by BULTSMA, MEGAN [PNT]

Purdue Fort Wayne 20, South Dakota St. 45

Official Scoring/Possession Reference Chart Purdue Fort Wayne vs South Dakota St. Period 3 February 15, 2020 at Frost Arena - Brookings, S.D.



Period 3 Starters:

Purdue Fort Wayne: 1 SELLERS, SHAYLA (G); 2 OTT, RILEY (G); 10 ALBRECHT, HANNAH (G); 12 LAPPENKÜPER, ANNA (G); 13 DYKSTRA, ELLIE (F); South Dakota St.: 2 CASCIO JENSEN, RYLIE (G); 20 NELSON, TORI (F); 21 IRWIN, TYLEE (G); 24 LARSON, TAGYN (F); 33 BURCKHARD, PAITON (F);

Time	VISITORS: Purdue Fort Wayne	Score	Margin	HOME: South Dakota St.
09:27		47-20	H 27	GOOD! LAYUP by BURCKHARD, PAITON [FB]
09:27		48-20	H 28	GOOD! FT by BURCKHARD, PAITON [FB]
08:18		50-20	H 30	GOOD! LAYUP by BURCKHARD, PAITON [PNT]
06:59		52-20	H 32	GOOD! LAYUP by NELSON, TORI
06:13		54-20	H 34	GOOD! LAYUP by LARSON, TAGYN
06:05	GOOD! 3PTR by HESS, HANNAH	54-23	H 31	
05:53		56-23	H 33	GOOD! LAYUP by BURCKHARD, PAITON
04:54	GOOD! 3PTR by HESS, HANNAH	56-26	H 30	
04:16	GOOD! JUMPER by ALBRECHT, HANNAH	56-28	H 28	
04:09		58-28	H 30	GOOD! LAYUP by IRWIN, TYLEE [FB]
03:31		59-28	H 31	GOOD! FT by CASCIO JENSEN, RYLIE [FB]
03:31		60-28	H 32	GOOD! FT by CASCIO JENSEN, RYLIE [FB]
03:18	GOOD! JUMPER by DYKSTRA, ELLIE	60-30	H 30	
02:09		62-30	H 32	GOOD! LAYUP by BURCKHARD, PAITON
01:35	GOOD! 3PTR by SELLERS, SHAYLA	62-33	H 29	
01:07		64-33	H 31	GOOD! JUMPER by BULTSMA, MEGAN
00:38	GOOD! 3PTR by LAPPENKÜPER, ANNA	64-36	H 28	
00:13	GOOD! JUMPER by ALBRECHT, HANNAH	64-38	H 26	

Purdue Fort Wayne 38, South Dakota St. 64

Official Scoring/Possession Reference Chart Purdue Fort Wayne vs South Dakota St. Period 4 February 15, 2020 at Frost Arena - Brookings, S.D.



Period 4 Starters:

Purdue Fort Wayne: 1 SELLERS, SHAYLA (G); 2 OTT, RILEY (G); 10 ALBRECHT, HANNAH (G); 12 LAPPENKÜPER, ANNA (G); 13 DYKSTRA, ELLIE (F); South Dakota St.: 2 CASCIO JENSEN, RYLIE (G); 20 NELSON, TORI (F); 21 IRWIN, TYLEE (G); 24 LARSON, TAGYN (F); 33 BURCKHARD, PAITON (F);

Time	VISITORS: Purdue Fort Wayne	Score	Margin	HOME: South Dakota St.
08:31	GOOD! JUMPER by ALBRECHT, HANNAH	64-40	H 24	
08:07		66-40	H 26	GOOD! LAYUP by BURCKHARD, PAITON [PNT]
07:25		68-40	H 28	GOOD! LAYUP by NELSON, TORI [PNT]
07:25		69-40	H 29	GOOD! FT by NELSON, TORI
06:24		71-40	H 31	GOOD! LAYUP by BURCKHARD, PAITON
05:37		74-40	H 34	GOOD! 3PTR by IRWIN, TYLEE
04:57	GOOD! 3PTR by OTT, RILEY	74-43	H 31	
04:42		75-43	H 32	GOOD! FT by CASCIO JENSEN, RYLIE
04:42		76-43	H 33	GOOD! FT by CASCIO JENSEN, RYLIE
03:32		79-43	H 36	GOOD! 3PTR by CASCIO JENSEN, RYLIE
03:03		81-43	H 38	GOOD! LAYUP by NELSON, TORI
01:44		83-43	H 40	GOOD! JUMPER by FERRAND, JORDAN
01:16		85-43	H 42	GOOD! LAYUP by FERRAND, JORDAN
00:03		86-43	H 43	GOOD! FT by STAPLETON, SYDNEY [FB]
00:03		87-43	H 44	GOOD! FT by STAPLETON, SYDNEY [FB]
00:03		88-43	H 45	GOOD! FT by STAPLETON, SYDNEY
00:03		89-43	H 46	GOOD! FT by STAPLETON, SYDNEY

Purdue Fort Wayne 43, South Dakota St. 89

Official Substitutions Log Purdue Fort Wayne vs South Dakota St. Period 1 February 15, 2020 at Frost Arena - Brookings, S.D.



VISITORS: Purdue Fort Wayne	Time	Score	HOME: South Dakota St.
1 SELLERS,SHAYLA			2 CASCIO JENSEN,RYLIE
2 OTT,RILEY			20 NELSON, TORI
10 ALBRECHT,HANNAH			21 IRWIN,TYLEE
12 LAPPENKÜPER,ANNA			24 LARSON,TAGYN
13 DYKSTRA,ELLIE			33 BURCKHARD, PAITON
SUB OUT: 13 DYKSTRA,ELLIE	08:06	0-6	
SUB IN: 32 HUGHES, JAZZY	08:06		
SUB OUT: 2 OTT,RILEY	07:06	0-9	
SUB IN: 5 HESS,HANNAH	07:06		
	06:06	0-9	SUB OUT: BURCKHARD, PAITON
	06:06		SUB IN: BULTSMA, MEGAN
SUB OUT: 1 SELLERS, SHAYLA	05:06	0-13	
SUB IN: 2 OTT,RILEY	05:06		
	03:34	2-17	SUB OUT: NELSON, TORI
	03:34		SUB OUT: IRWIN, TYLEE
	03:34		SUB IN: THEUNINCK, LINDSEY
	03:34		SUB IN: STAPLETON, SYDNEY
SUB OUT: 32 HUGHES, JAZZY	03:34		
SUB IN: 34 NICHOLLS, MICHELLE	03:34		
SUB OUT: 34 NICHOLLS, MICHELLE	02:15	5-21	
SUB IN: 32 HUGHES, JAZZY	02:15		

Purdue Fort Wayne 8, South Dakota St. 26

Official Substitutions Log Purdue Fort Wayne vs South Dakota St. Period 2 February 15, 2020 at Frost Arena - Brookings, S.D.



VISITORS: Purdue Fort Wayne	Time	Score	HOME: South Dakota St.
1 SELLERS,SHAYLA			2 CASCIO JENSEN,RYLIE
2 OTT,RILEY			20 NELSON, TORI
10 ALBRECHT,HANNAH			21 IRWIN,TYLEE
12 LAPPENKÜPER,ANNA			24 LARSON,TAGYN
13 DYKSTRA,ELLIE			33 BURCKHARD, PAITON
	10:00	-	SUB OUT: CASCIO JENSEN,RYLIE
	10:00		SUB OUT: LARSON,TAGYN
	10:00		SUB IN: NELSON, TORI
	10:00		SUB IN: IRWIN, TYLEE
SUB OUT: 2 OTT,RILEY	10:00		
SUB OUT: 32 HUGHES,JAZZY	10:00		
SUB IN: 1 SELLERS, SHAYLA	10:00		
SUB IN: 34 NICHOLLS, MICHELLE	10:00		
SUB OUT: 1 SELLERS, SHAYLA	07:47	13-28	
SUB IN: 13 DYKSTRA,ELLIE	07:47		
	05:44	15-30	SUB OUT: NELSON, TORI
	05:44		SUB OUT: STAPLETON, SYDNEY
	05:44		SUB OUT: BULTSMA, MEGAN
	05:44		SUB IN: CASCIO JENSEN,RYLIE
	05:44		SUB IN: LARSON,TAGYN
	05:44		SUB IN: BURCKHARD, PAITON
SUB OUT: 12 LAPPENKÜPER,ANNA	05:44		
SUB OUT: 34 NICHOLLS,MICHELLE	05:44		
SUB IN: 1 SELLERS, SHAYLA	05:44		
SUB IN: 2 OTT,RILEY	05:44		
	02:30	18-39	SUB OUT: CASCIO JENSEN,RYLIE
	02:30		SUB OUT: THEUNINCK,LINDSEY
	02:30		SUB OUT: BURCKHARD, PAITON
	02:30		SUB IN: NELSON, TORI
	02:30		SUB IN: STAPLETON, SYDNEY
	02:30		SUB IN: BULTSMA, MEGAN
SUB OUT: 2 OTT,RILEY	02:30		·
SUB OUT: 5 HESS,HANNAH	02:30		
SUB OUT: 13 DYKSTRA,ELLIE	02:30		
SUB IN: 12 LAPPENKÜPER,ANNA	02:30		
SUB IN: 32 HUGHES, JAZZY	02:30		
SUB IN: 34 NICHOLLS, MICHELLE	02:30		

Purdue Fort Wayne 20, South Dakota St. 45

Official Substitutions Log Purdue Fort Wayne vs South Dakota St. Period 3 February 15, 2020 at Frost Arena - Brookings, S.D.



VISITORS: Purdue Fort Wayne	Time	Score	HOME: South Dakota St.
1 SELLERS,SHAYLA			2 CASCIO JENSEN,RYLIE
2 OTT,RILEY			20 NELSON,TORI
10 ALBRECHT,HANNAH			21 IRWIN,TYLEE
12 LAPPENKÜPER,ANNA			24 LARSON,TAGYN
13 DYKSTRA, ELLIE			33 BURCKHARD, PAITON
	10:00	-	SUB OUT: STAPLETON, SYDNEY
	10:00		SUB OUT: BULTSMA, MEGAN
	10:00		SUB IN: CASCIO JENSEN,RYLIE
	10:00		SUB IN: BURCKHARD, PAITON
SUB OUT: 32 HUGHES, JAZZY	10:00		
SUB IN: 2 OTT,RILEY	10:00		
SUB OUT: 34 NICHOLLS, MICHELLE	09:27	20-47	
SUB IN: 5 HESS,HANNAH	09:27		
	06:28	20-52	SUB OUT: NELSON, TORI
	06:28		SUB IN: THEUNINCK, LINDSEY
SUB OUT: 2 OTT,RILEY	06:28		
SUB OUT: 12 LAPPENKÜPER,ANNA	06:28		
SUB IN: 13 DYKSTRA, ELLIE	06:28		
SUB IN: 32 HUGHES, JAZZY	06:28		
	05:20	23-56	SUB OUT: BURCKHARD, PAITON
	05:20		SUB IN: BULTSMA, MEGAN
SUB OUT: 1 SELLERS, SHAYLA	05:20		
SUB IN: 12 LAPPENKÜPER,ANNA	05:20		
	03:31	28-60	SUB OUT: IRWIN,TYLEE
	03:31		SUB OUT: LARSON,TAGYN
	03:31		SUB IN: BURCKHARD, PAITON
	03:31		SUB IN: STAPLETON, SYDNEY
SUB OUT: 32 HUGHES, JAZZY	03:31		
SUB IN: 1 SELLERS, SHAYLA	03:31		

Purdue Fort Wayne 38, South Dakota St. 64

Official Substitutions Log Purdue Fort Wayne vs South Dakota St. Period 4 February 15, 2020 at Frost Arena - Brookings, S.D.



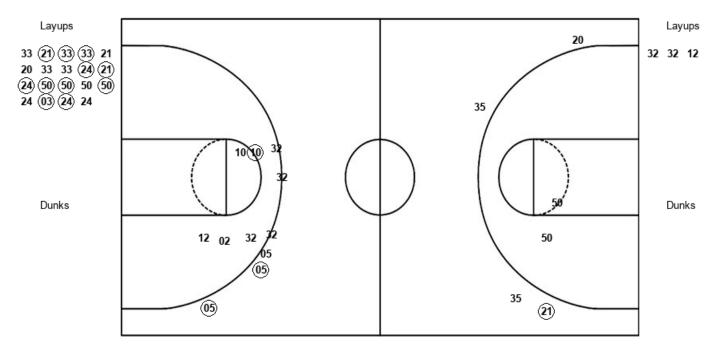
VISITORS: Purdue Fort Wayne	Time	Score	HOME: South Dakota St.
1 SELLERS,SHAYLA			2 CASCIO JENSEN,RYLIE
2 OTT,RILEY			20 NELSON,TORI
10 ALBRECHT,HANNAH			21 IRWIN,TYLEE
12 LAPPENKÜPER,ANNA			24 LARSON,TAGYN
13 DYKSTRA, ELLIE			33 BURCKHARD, PAITON
	10:00	-	SUB OUT: CASCIO JENSEN,RYLIE
	10:00		SUB OUT: STAPLETON, SYDNEY
	10:00		SUB OUT: BULTSMA,MEGAN
	10:00		SUB IN: NELSON,TORI
	10:00		SUB IN: IRWIN,TYLEE
	10:00		SUB IN: LARSON,TAGYN
SUB OUT: 1 SELLERS, SHAYLA	10:00		
SUB OUT: 5 HESS,HANNAH	10:00		
SUB IN: 2 OTT,RILEY	10:00		
SUB IN: 34 NICHOLLS, MICHELLE	10:00		
SUB OUT: 12 LAPPENKÜPER,ANNA	07:48	40-66	
SUB IN: 5 HESS,HANNAH	07:48		
	07:37	40-66	SUB OUT: THEUNINCK,LINDSEY
	07:37		SUB IN: CASCIO JENSEN,RYLIE
SUB OUT: 13 DYKSTRA,ELLIE	07:37		·
SUB OUT: 34 NICHOLLS,MICHELLE	07:37		
SUB IN: 1 SELLERS, SHAYLA	07:37		
SUB IN: 12 LAPPENKÜPER,ANNA	07:37		
·	02:59	43-81	SUB OUT: CASCIO JENSEN,RYLIE
	02:59		SUB OUT: NELSON, TORI
	02:59		SUB OUT: IRWIN,TYLEE
	02:59		SUB OUT: LARSON, TAGYN
	02:59		SUB OUT: BURCKHARD, PAITON
	02:59		SUB IN: THEUNINCK,LINDSEY
	02:59		SUB IN: RONGISCH, LAUREN
	02:59		SUB IN: FERRAND, JORDAN
	02:59		SUB IN: STAPLETON, SYDNEY
	02:59		SUB IN: HIRSCHMAN, ADDISON
SUB OUT: 1 SELLERS, SHAYLA	02:59		·
SUB IN: 32 HUGHES, JAZZY	02:59		
SUB OUT: 2 OTT,RILEY	02:35	43-81	
SUB IN: 13 DYKSTRA,ELLIE	02:35		
SUB OUT: 12 LAPPENKÜPER,ANNA	01:49	43-81	
SUB IN: 34 NICHOLLS, MICHELLE	01:49		

Purdue Fort Wayne 43, South Dakota St. 89

Official Shot Chart Purdue Fort Wayne vs South Dakota St. PERIOD 1 Shots February 15, 2020 at Frost Arena - Brookings, S.D.



South Dakota St.



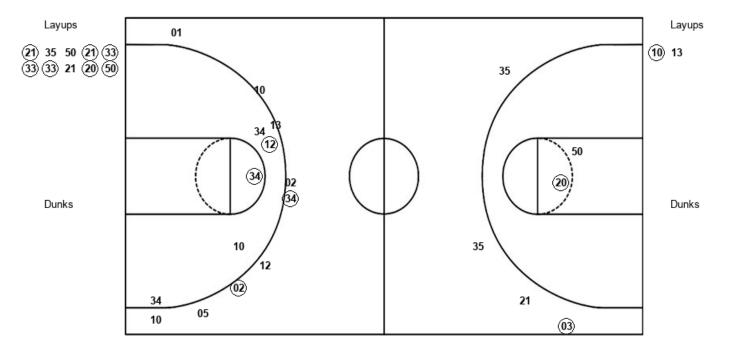
SDS : Period 1	Made	Att	Pct
Layups	11	19	57.9
Dunks	0	0	0
2PT Field Goals	11	21	52.4
3PT Field Goals	1	4	25.0
Total Field Goals	12	25	48.0

PFW : Period 1	Made	Att	Pct
Layups	0	3	0.00
Dunks	0	0	0
2PT Field Goals	1	8	12.5
3PT Field Goals	2	6	33.3
Total Field Goals	3	14	21.4

Official Shot Chart Purdue Fort Wayne vs South Dakota St. PERIOD 2 Shots February 15, 2020 at Frost Arena - Brookings, S.D.



South Dakota St.



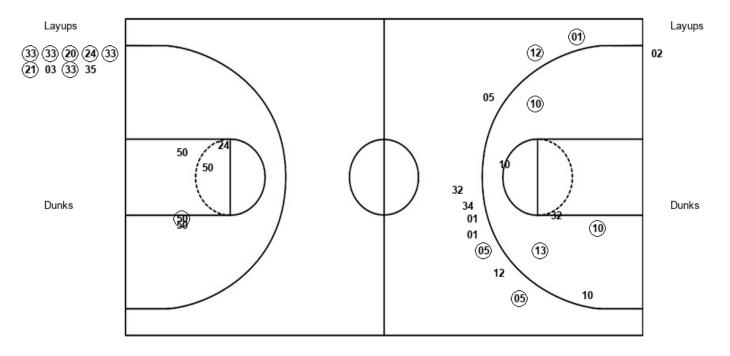
SDS : Period 2	Made	Att	Pct
Layups	7	10	70.0
Dunks	0	0	0
2PT Field Goals	8	12	66.7
3PT Field Goals	1	4	25.0
Total Field Goals	9	16	56.3

PFW : Period 2	Made	Att	Pct
Layups	1	2	50.0
Dunks	0	0	0
2PT Field Goals	3	7	42.9
3PT Field Goals	2	9	22.2
Total Field Goals	5	16	31.3

Official Shot Chart Purdue Fort Wayne vs South Dakota St. PERIOD 3 Shots February 15, 2020 at Frost Arena - Brookings, S.D.



South Dakota St.



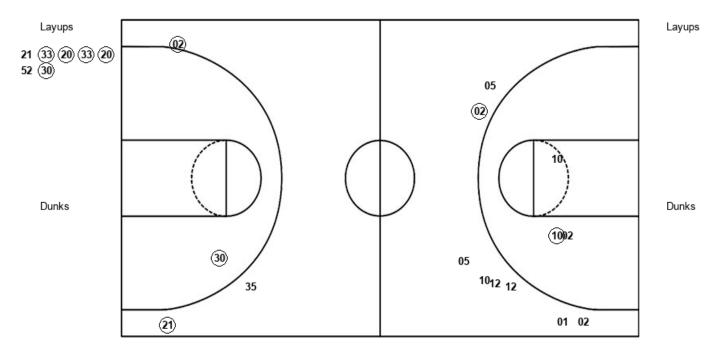
SDS : Period 3	Made	Att	Pct
Layups	7	9	77.8
Dunks	0	0	0
2PT Field Goals	8	14	57.1
3PT Field Goals	0	0	0
Total Field Goals	8	14	57.1

PFW : Period 3	Made	Att	Pct
Layups	0	1	0.00
Dunks	0	0	0
2PT Field Goals	3	7	42.9
3PT Field Goals	4	10	40.0
Total Field Goals	7	17	41.2

Official Shot Chart Purdue Fort Wayne vs South Dakota St. PERIOD 4 Shots February 15, 2020 at Frost Arena - Brookings, S.D.



South Dakota St.



SDS : Period 4	Made	Att	Pct
Layups	5	7	71.4
Dunks	0	0	0
2PT Field Goals	6	8	75.0
3PT Field Goals	2	3	66.7
Total Field Goals	8	11	72.7

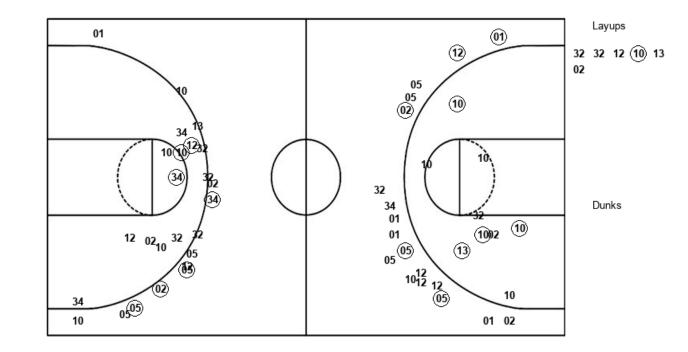
PFW : Period 4	Made	Att	Pct
Layups	0	0	0
Dunks	0	0	0
2PT Field Goals	1	3	33.3
3PT Field Goals	1	8	12.5
Total Field Goals	2	11	18.2

Official Shot Chart Purdue Fort Wayne vs South Dakota St. Purdue Fort Wayne Team Shots February 15, 2020 at Frost Arena - Brookings, S.D.





Dunks



PFW : Period 1	Made	Att	Pct
Layups	0	3	0.00
Dunks	0	0	0
2PT Field Goals	1	8	12.5
3PT Field Goals	2	6	33.3
Total Field Goals	3	14	21.4

PFW : Period 3	Made	Att	Pct
Layups	0	1	00.0
Dunks	0	0	0
2PT Field Goals	3	7	42.9
3PT Field Goals	4	10	40.0
Total Field Goals	7	17	41.2

PFW : Period 2	Made	Att	Pct
Layups	1	2	50.0
Dunks	0	0	0
2PT Field Goals	3	7	42.9
3PT Field Goals	2	9	22.2
Total Field Goals	5	16	31.3

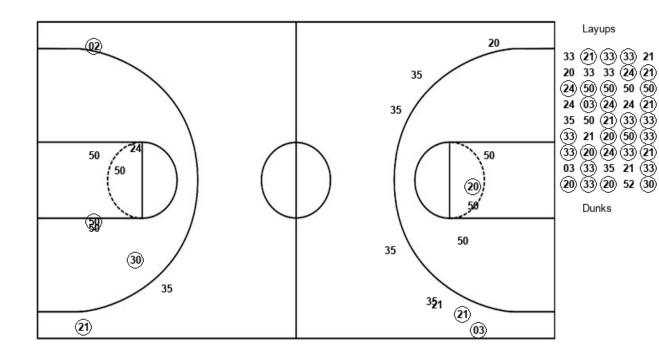
PFW : Period 4	Made	Att	Pct
Layups	0	0	0
Dunks	0	0	0
2PT Field Goals	1	3	33.3
3PT Field Goals	1	8	12.5
Total Field Goals	2	11	18.2

Official Shot Chart Purdue Fort Wayne vs South Dakota St. South Dakota St. Team Shots February 15, 2020 at Frost Arena - Brookings, S.D.





Dunks



SDS : Period 1	Made	Att	Pct
Layups	11	19	57.9
Dunks	0	0	0
2PT Field Goals	11	21	52.4
3PT Field Goals	1	4	25.0
Total Field Goals	12	25	48.0

SDS : Period 3	Made	Att	Pct
Layups	7	9	77.8
Dunks	0	0	0
2PT Field Goals	8	14	57.1
3PT Field Goals	0	0	0
Total Field Goals	8	14	57.1

SDS : Period 2	Made	Att	Pct
Layups	7	10	70.0
Dunks	0	0	0
2PT Field Goals	8	12	66.7
3PT Field Goals	1	4	25.0
Total Field Goals	9	16	56.3

SDS : Period 4	Made	Att	Pct
Layups	5	7	71.4
Dunks	0	0	0
2PT Field Goals	6	8	75.0
3PT Field Goals	2	3	66.7
Total Field Goals	8	11	72.7