

January 04, 2020 • Frost Arena - Brookings, S.D.

## FINAL STATISTICS

#### **Official Box Score** Western III. vs South Dakota St. Game Totals -- Final Statistics January 04, 2020 at Frost Arena - Brookings, S.D.



#### Western III. 45

| No. | Player            | S | Pts | FG    | 3FG  | FT   | OR | DR | TR | PF | А  | ТО | Blk | Stl | Min | +/- |
|-----|-------------------|---|-----|-------|------|------|----|----|----|----|----|----|-----|-----|-----|-----|
| 00  | FLORES, CARLA     | G | 3   | 1-8   | 1-3  | 0-2  | 2  | 2  | 4  | 4  | 1  | 1  | 0   | 1   | 27  | -16 |
| 04  | NICHOLS, DANNI    | G | 9   | 3-6   | 1-2  | 2-3  | 1  | 1  | 2  | 0  | 1  | 2  | 0   | 0   | 23  | -15 |
| 13  | KAUFMANN, OLIVIA  | G | 6   | 2-13  | 1-7  | 1-2  | 5  | 3  | 8  | 2  | 5  | 5  | 0   | 1   | 36  | -23 |
| 21  | GILMORE, GRACE    | G | 8   | 3-11  | 1-5  | 1-4  | 1  | 0  | 1  | 2  | 1  | 1  | 0   | 0   | 21  | -22 |
| 54  | ZARS, EVAN        | F | 2   | 1-5   | 0-0  | 0-0  | 2  | 3  | 5  | 3  | 0  | 0  | 1   | 0   | 18  | -11 |
| 03  | DINS, ALISSA      | F | 2   | 1-3   | 0-1  | 0-2  | 3  | 5  | 8  | 3  | 1  | 0  | 0   | 1   | 17  | -21 |
| 10  | COURIER, PAYTON   | G | 0   | 0-0   | 0-0  | 0-0  | 0  | 0  | 0  | 0  | 0  | 0  | 0   | 0   | 2   | -4  |
| 14  | LUTZ, ELIZABETH   | G | 3   | 1-4   | 1-4  | 0-0  | 0  | 2  | 2  | 2  | 0  | 2  | 0   | 1   | 17  | -15 |
| 22  | ROGERS, MACKENZIE | G | 0   | 0-2   | 0-2  | 0-0  | 0  | 0  | 0  | 0  | 0  | 1  | 0   | 0   | 6   | -5  |
| 33  | GUIDINGER, JINDA  | F | 0   | 0-8   | 0-3  | 0-0  | 1  | 0  | 1  | 0  | 0  | 0  | 0   | 1   | 12  | -12 |
| 34  | PRYOR, SAM        | G | 12  | 4-10  | 4-10 | 0-0  | 0  | 4  | 4  | 2  | 1  | 2  | 0   | 0   | 20  | -6  |
|     | TEAM              |   |     |       |      |      | 4  | 4  | 8  | 0  |    | 1  |     |     |     |     |
|     | TOTALS            |   | 45  | 16-70 | 9-37 | 4-13 | 19 | 24 | 43 | 18 | 10 | 15 | 1   | 5   | 200 |     |

#### Shooting By Period

| Period   | FG    | FG%   | 3FG  | 3FG%  | FT   | FT%   |
|----------|-------|-------|------|-------|------|-------|
| 1st Qtr  | 4-18  | 22%   | 3-8  | 38%   | 1-2  | 50%   |
| 2nd Qtr  | 3-18  | 17%   | 2-13 | 15%   | 1-1  | 100%  |
| 3rd Qtr  | 7-16  | 44%   | 3-8  | 38%   | 1-4  | 25%   |
| 4th Qtr  | 2-18  | 11%   | 1-8  | 13%   | 1-6  | 17%   |
| 1st Half | 7-36  | 19%   | 5-21 | 24%   | 2-3  | 67%   |
| 2nd Half | 9-34  | 26%   | 4-16 | 25%   | 2-10 | 20%   |
| Game     | 16-70 | 22.9% | 9-37 | 24.3% | 4-13 | 30.8% |

Deadball Rebounds: 5,0 Last FG: 4th-04:42 Biggest Run: 8-0 Largest lead: By 2 at 1st-09:32 Technical Fouls: None.

#### South Dakota St. 75

| No. | Player               | S | Pts | FG    | 3FG  | FT    | OR | DR | TR | PF | Α  | то | Blk | Stl | Min | +/- |
|-----|----------------------|---|-----|-------|------|-------|----|----|----|----|----|----|-----|-----|-----|-----|
| 02  | CASCIO JENSEN, RYLIE | G | 11  | 4-7   | 1-3  | 2-2   | 0  | 5  | 5  | 2  | 5  | 3  | 0   | 2   | 34  | 24  |
| 03  | THEUNINCK, LINDSEY   | G | 3   | 1-5   | 1-2  | 0-0   | 0  | 0  | 0  | 3  | 2  | 2  | 0   | 1   | 24  | 20  |
| 21  | IRWIN, TYLEE         | G | 8   | 3-7   | 2-4  | 0-0   | 3  | 4  | 7  | 1  | 3  | 4  | 3   | 1   | 25  | 13  |
| 24  | LARSON, TAGYN        | F | 21  | 6-9   | 3-3  | 6-6   | 1  | 6  | 7  | 4  | 0  | 2  | 2   | 0   | 28  | 28  |
| 33  | BURCKHARD, PAITON    | F | 10  | 4-8   | 0-0  | 2-2   | 1  | 10 | 11 | 1  | 3  | 1  | 1   | 2   | 28  | 8   |
| 10  | RONGISCH, LAUREN     | G | 0   | 0-2   | 0-1  | 0-0   | 0  | 0  | 0  | 0  | 0  | 0  | 0   | 0   | 3   | 4   |
| 30  | FERRAND, JORDAN      | F | 4   | 2-4   | 0-2  | 0-2   | 1  | 2  | 3  | 0  | 0  | 0  | 2   | 1   | 11  | 10  |
| 35  | STAPLETON, SYDNEY    | G | 6   | 2-8   | 2-6  | 0-0   | 0  | 5  | 5  | 0  | 3  | 1  | 1   | 2   | 25  | 21  |
| 50  | BULTSMA, MEGAN       | С | 10  | 2-7   | 0-0  | 6-6   | 3  | 2  | 5  | 4  | 0  | 1  | 1   | 0   | 20  | 18  |
| 52  | HIRSCHMAN, ADDISON   | С | 2   | 0-0   | 0-0  | 2-2   | 0  | 2  | 2  | 0  | 0  | 1  | 0   | 0   | 3   | 4   |
|     | TEAM                 |   |     |       |      |       | 1  | 3  | 4  | 0  |    | 0  |     |     |     |     |
|     | TOTALS               |   | 75  | 24-57 | 9-21 | 18-20 | 10 | 39 | 49 | 15 | 16 | 15 | 10  | 9   | 200 |     |

| Shooting By Period |      |
|--------------------|------|
| Period             | FG   |
| 1st Qtr            | 6-15 |

| Period   | FG    | FG%   | 3FG  | 3FG%  | FT    | FT%   |
|----------|-------|-------|------|-------|-------|-------|
| 1st Qtr  | 6-15  | 40%   | 2-4  | 50%   | 6-6   | 100%  |
| 2nd Qtr  | 4-15  | 27%   | 0-5  | 00%   | 4-6   | 67%   |
| 3rd Qtr  | 9-15  | 60%   | 4-6  | 67%   | 4-4   | 100%  |
| 4th Qtr  | 5-12  | 42%   | 3-6  | 50%   | 4-4   | 100%  |
| 1st Half | 10-30 | 33%   | 2-9  | 22%   | 10-12 | 83%   |
| 2nd Half | 14-27 | 52%   | 7-12 | 58%   | 8-8   | 100%  |
| Game     | 24-57 | 42.1% | 9-21 | 42.9% | 18-20 | 90.0% |

Deadball Rebounds: 1,0 Last FG: 4th-03:41 Biggest Run: 12-0 Largest lead: By 30 at 4th-01:09 Technical Fouls: None.

| Game Notes:                                    | Score                         | 1st      | 2nd             | 3rd     | 4th | TOT | Points from  | WIU |
|--|-------------------------------|----------|-----------------|---------|-----|-----|--------------|-----|
| Officials: Marty Cook,Zac Brost,John Garrow    | WIU                           | 12       | 9               | 18      | 6   | 45  | In the Paint | 14  |
| Attendance: 2020                               | SDS                           | 20       | 12              | 26      | 17  | 75  | Off Turns    | 8   |
| Start Time: 03:05 PM ET                        |                               |          |                 |         |     |     | 2nd Chance   | 2   |
| End Time: 04:46 PM ET                          | WIU led for 2                 | :14. SDS | led for         | 36:43.  |     |     | Fast Break   | 0   |
| Game Duration: <b>1:40</b><br>Conference Game; | Game was tie<br>Times tied: 2 |          | 57.<br>ead Char | iges: 3 |     |     | Bench        | 17  |

#### Official Box Score Western III. vs South Dakota St. First Half Statistics Only January 04, 2020 at Frost Arena - Brookings, S.D.



#### Western III. 21

| No. | Player            | S | Pts | FG   | 3FG  | FT  | OR | DR | TR | PF | Α | ΤO | Blk | Stl | Min | +/- |
|-----|-------------------|---|-----|------|------|-----|----|----|----|----|---|----|-----|-----|-----|-----|
| 00  | FLORES, CARLA     | G | 0   | 0-4  | 0-2  | 0-0 | 0  | 2  | 2  | 3  | 0 | 1  | 0   | 1   | 13  | -11 |
| 03  | DINS, ALISSA      | F | 0   | 0-0  | 0-0  | 0-0 | 1  | 3  | 4  | 1  | 1 | 0  | 0   | 0   | 6   | -4  |
| 04  | NICHOLS, DANNI    | G | 6   | 2-4  | 1-2  | 1-1 | 0  | 1  | 1  | 0  | 0 | 2  | 0   | 0   | 13  | -8  |
| 10  | COURIER, PAYTON   | G | 0   | 0-0  | 0-0  | 0-0 | 0  | 0  | 0  | 0  | 0 | 0  | 0   | 0   | 0   | 0   |
| 13  | KAUFMANN, OLIVIA  | G | 6   | 2-9  | 1-5  | 1-2 | 3  | 1  | 4  | 1  | 3 | 2  | 0   | 0   | 20  | -11 |
| 14  | LUTZ, ELIZABETH   | G | 3   | 1-4  | 1-4  | 0-0 | 0  | 1  | 1  | 2  | 0 | 1  | 0   | 1   | 12  | -2  |
| 21  | GILMORE, GRACE    | G | 3   | 1-5  | 1-3  | 0-0 | 1  | 0  | 1  | 2  | 1 | 0  | 0   | 0   | 11  | -6  |
| 22  | ROGERS, MACKENZIE | G | 0   | 0-0  | 0-0  | 0-0 | 0  | 0  | 0  | 0  | 0 | 0  | 0   | 0   | 1   | -2  |
| 33  | GUIDINGER, JINDA  | F | 0   | 0-2  | 0-0  | 0-0 | 0  | 0  | 0  | 0  | 0 | 0  | 0   | 0   | 5   | 2   |
| 34  | PRYOR, SAM        | G | 3   | 1-5  | 1-5  | 0-0 | 0  | 3  | 3  | 1  | 1 | 0  | 0   | 0   | 10  | -4  |
| 54  | ZARS, EVAN        | F | 0   | 0-3  | 0-0  | 0-0 | 0  | 2  | 2  | 2  | 0 | 0  | 1   | 0   | 9   | -9  |
|     | TEAM              |   | 0   | 0-0  | 0-0  | 0-0 | 0  | 2  | 2  | 0  | 0 | 0  | 0   | 0   | 0   |     |
|     | TOTALS            |   | 21  | 7-36 | 5-21 | 2-3 | 5  | 15 | 20 | 12 | 6 | 6  | 1   | 2   | 100 |     |

#### Shooting By Period

| Period   | FG    | FG%   | 3FG  | 3FG%  | FT   | FT%   |
|----------|-------|-------|------|-------|------|-------|
| 1st Qtr  | 4-18  | 22%   | 3-8  | 38%   | 1-2  | 50%   |
| 2nd Qtr  | 3-18  | 17%   | 2-13 | 15%   | 1-1  | 100%  |
| 1st Half | 7-36  | 19%   | 5-21 | 24%   | 2-3  | 67%   |
| Game     | 16-70 | 22.9% | 9-37 | 24.3% | 4-13 | 30.8% |

*Deadball Rebounds:* 5,0 *Last FG Half:* WIU 2nd-02:32

#### South Dakota St. 32

| No. | Player               | S | Pts | FG    | 3FG | FT    | OR | DR | TR | PF | Α | ТО | Blk | Stl | Min | +/- |
|-----|----------------------|---|-----|-------|-----|-------|----|----|----|----|---|----|-----|-----|-----|-----|
| 02  | CASCIO JENSEN, RYLIE | G | 2   | 1-4   | 0-2 | 0-0   | 0  | 5  | 5  | 0  | 3 | 2  | 0   | 0   | 19  | 11  |
| 03  | THEUNINCK, LINDSEY   | G | 0   | 0-1   | 0-0 | 0-0   | 0  | 0  | 0  | 3  | 0 | 0  | 0   | 0   | 7   | 5   |
| 10  | RONGISCH, LAUREN     | G | 0   | 0-0   | 0-0 | 0-0   | 0  | 0  | 0  | 0  | 0 | 0  | 0   | 0   | 0   | 0   |
| 21  | IRWIN, TYLEE         | G | 0   | 0-3   | 0-2 | 0-0   | 2  | 4  | 6  | 1  | 3 | 3  | 2   | 1   | 15  | 9   |
| 24  | LARSON, TAGYN        | F | 11  | 2-4   | 1-1 | 6-6   | 0  | 5  | 5  | 0  | 0 | 1  | 0   | 0   | 15  | 12  |
| 30  | FERRAND, JORDAN      | F | 2   | 1-2   | 0-1 | 0-2   | 1  | 1  | 2  | 0  | 0 | 0  | 1   | 0   | 6   | 4   |
| 33  | BURCKHARD, PAITON    | F | 8   | 3-7   | 0-0 | 2-2   | 1  | 6  | 7  | 0  | 0 | 1  | 0   | 1   | 16  | 3   |
| 35  | STAPLETON, SYDNEY    | G | 3   | 1-4   | 1-3 | 0-0   | 0  | 1  | 1  | 0  | 1 | 0  | 1   | 0   | 13  | 4   |
| 50  | BULTSMA, MEGAN       | С | 6   | 2-5   | 0-0 | 2-2   | 1  | 0  | 1  | 3  | 0 | 0  | 0   | 0   | 8   | 7   |
| 52  | HIRSCHMAN, ADDISON   | С | 0   | 0-0   | 0-0 | 0-0   | 0  | 0  | 0  | 0  | 0 | 0  | 0   | 0   | 0   | 0   |
|     | TEAM                 |   | 0   | 0-0   | 0-0 | 0-0   | 1  | 2  | 3  | 0  | 0 | 0  | 0   | 0   | 0   |     |
|     | TOTALS               |   | 32  | 10-30 | 2-9 | 10-12 | 6  | 24 | 30 | 7  | 7 | 7  | 4   | 2   | 100 |     |

| Shooting By Period |       |       |      |       |       |       |
|--------------------|-------|-------|------|-------|-------|-------|
| Period             | FG    | FG%   | 3FG  | 3FG%  | FT    | FT%   |
| 1st Qtr            | 6-15  | 40%   | 2-4  | 50%   | 6-6   | 100%  |
| 2nd Qtr            | 4-15  | 27%   | 0-5  | 00%   | 4-6   | 67%   |
| 1st Half           | 10-30 | 33%   | 2-9  | 22%   | 10-12 | 83%   |
| Game               | 24-57 | 42.1% | 9-21 | 42.9% | 18-20 | 90.0% |

*Deadball Rebounds:* 1,0 *Last FG Half:* SDS 2nd-02:44

| Game Notes:                                    | Score | 1st | 2nd | 3rd | 4th | тот | Points from (This Period) | WIU | SDS |
|--|-------|-----|-----|-----|-----|-----|---------------------------|-----|-----|
| Officials: Marty Cook,Zac Brost,John Garrow    | WIU   | 12  | 9   | 18  | 6   | 45  | In the Paint              | 4   | 14  |
| Attendance: 2020                               | SDS   | 20  | 12  | 26  | 17  | 75  | Off Turns                 | 3   | 2   |
| Start Time: 03:05 PM ET                        |       |     |     |     |     |     | 2nd Chance                | 0   | 4   |
| End Time: 04:46 PM ET                          |       |     |     |     |     |     | Fast Break                | 0   | 4   |
| Game Duration: <b>1:40</b><br>Conference Game; |       |     |     |     |     |     | Bench                     | 6   | 11  |

#### Official Box Score Western III. vs South Dakota St. First Quarter Statistics Only January 04, 2020 at Frost Arena - Brookings, S.D.



#### Western III. 12

| No. | Player            | S | Pts | FG   | 3FG | FT  | OR | DR | TR | PF | Α | то | Blk | Stl | Min | +/- |
|-----|-------------------|---|-----|------|-----|-----|----|----|----|----|---|----|-----|-----|-----|-----|
| 00  | FLORES, CARLA     | G | 0   | 0-1  | 0-1 | 0-0 | 0  | 0  | 0  | 1  | 0 | 1  | 0   | 0   | 6   | -7  |
| 04  | NICHOLS, DANNI    | G | 3   | 1-2  | 1-1 | 0-0 | 0  | 1  | 1  | 0  | 0 | 1  | 0   | 0   | 9   | -8  |
| 13  | KAUFMANN, OLIVIA  | G | 6   | 2-5  | 1-2 | 1-2 | 2  | 1  | 3  | 0  | 1 | 0  | 0   | 0   | 10  | -8  |
| 21  | GILMORE, GRACE    | G | 0   | 0-2  | 0-1 | 0-0 | 0  | 0  | 0  | 1  | 1 | 0  | 0   | 0   | 7   | -7  |
| 54  | ZARS, EVAN        | F | 0   | 0-3  | 0-0 | 0-0 | 0  | 2  | 2  | 2  | 0 | 0  | 1   | 0   | 6   | -7  |
| 03  | DINS, ALISSA      | F | 0   | 0-0  | 0-0 | 0-0 | 0  | 0  | 0  | 0  | 0 | 0  | 0   | 0   | 0   | 0   |
| 10  | COURIER, PAYTON   | G | 0   | 0-0  | 0-0 | 0-0 | 0  | 0  | 0  | 0  | 0 | 0  | 0   | 0   | 0   | 0   |
| 14  | LUTZ, ELIZABETH   | G | 0   | 0-0  | 0-0 | 0-0 | 0  | 0  | 0  | 0  | 0 | 0  | 0   | 0   | 4   | -1  |
| 22  | ROGERS, MACKENZIE | G | 0   | 0-0  | 0-0 | 0-0 | 0  | 0  | 0  | 0  | 0 | 0  | 0   | 0   | 0   | 0   |
| 33  | GUIDINGER, JINDA  | F | 0   | 0-2  | 0-0 | 0-0 | 0  | 0  | 0  | 0  | 0 | 0  | 0   | 0   | 4   | -1  |
| 34  | PRYOR, SAM        | G | 3   | 1-3  | 1-3 | 0-0 | 0  | 2  | 2  | 1  | 1 | 0  | 0   | 0   | 4   | -1  |
|     | TEAM              |   |     |      |     |     | 0  | 1  | 1  | 0  |   | 0  |     |     |     |     |
|     | TOTALS            |   | 12  | 4-18 | 3-8 | 1-2 | 2  | 7  | 9  | 5  | 3 | 2  | 1   | 0   | 50  |     |
|     |                   |   |     |      |     |     |    |    |    |    |   |    |     |     |     |     |

| Shooting By Period |       | 50%   |      | 0500  |      |       |
|--------------------|-------|-------|------|-------|------|-------|
| Period             | FG    | FG%   | 3FG  | 3FG%  | FT   | FT%   |
| 1st Qtr            | 4-18  | 22%   | 3-8  | 38%   | 1-2  | 50%   |
| 2nd Qtr            | 3-18  | 17%   | 2-13 | 15%   | 1-1  | 100%  |
| 1st Half           | 4-18  | 22%   | 3-8  | 38%   | 1-2  | 50%   |
| 1st Half           | 7-36  | 19%   | 5-21 | 24%   | 2-3  | 67%   |
| Game               | 16-70 | 22.9% | 9-37 | 24.3% | 4-13 | 30.8% |

#### South Dakota St. 20

| No. | Player               | S | Pts | FG   | 3FG | FT  | OR | DR | TR | PF | Α | TO | Blk | Stl | Min | +/- |
|-----|----------------------|---|-----|------|-----|-----|----|----|----|----|---|----|-----|-----|-----|-----|
| 02  | CASCIO JENSEN, RYLIE | G | 0   | 0-2  | 0-1 | 0-0 | 0  | 2  | 2  | 0  | 3 | 0  | 0   | 0   | 9   | 8   |
| 03  | THEUNINCK, LINDSEY   | G | 0   | 0-1  | 0-0 | 0-0 | 0  | 0  | 0  | 2  | 0 | 0  | 0   | 0   | 7   | 5   |
| 21  | IRWIN, TYLEE         | G | 0   | 0-2  | 0-1 | 0-0 | 1  | 1  | 2  | 1  | 2 | 1  | 0   | 0   | 9   | 6   |
| 24  | LARSON, TAGYN        | F | 7   | 2-2  | 1-1 | 2-2 | 0  | 2  | 2  | 0  | 0 | 1  | 0   | 0   | 9   | 9   |
| 33  | BURCKHARD, PAITON    | F | 4   | 1-3  | 0-0 | 2-2 | 0  | 5  | 5  | 0  | 0 | 1  | 0   | 0   | 7   | 2   |
| 10  | RONGISCH, LAUREN     | G | 0   | 0-0  | 0-0 | 0-0 | 0  | 0  | 0  | 0  | 0 | 0  | 0   | 0   | 0   | 0   |
| 30  | FERRAND, JORDAN      | F | 0   | 0-0  | 0-0 | 0-0 | 0  | 0  | 0  | 0  | 0 | 0  | 0   | 0   | 0   | 0   |
| 35  | STAPLETON, SYDNEY    | G | 3   | 1-2  | 1-1 | 0-0 | 0  | 1  | 1  | 0  | 1 | 0  | 1   | 0   | 5   | 5   |
| 50  | BULTSMA, MEGAN       | С | 6   | 2-3  | 0-0 | 2-2 | 0  | 0  | 0  | 0  | 0 | 0  | 0   | 0   | 4   | 5   |
| 52  | HIRSCHMAN, ADDISON   | С | 0   | 0-0  | 0-0 | 0-0 | 0  | 0  | 0  | 0  | 0 | 0  | 0   | 0   | 0   | 0   |
|     | TEAM                 |   |     |      |     |     | 1  | 1  | 2  | 0  |   | 0  |     |     |     |     |
|     | TOTALS               |   | 20  | 6-15 | 2-4 | 6-6 | 2  | 12 | 14 | 3  | 6 | 3  | 1   | 0   | 50  |     |
|     |                      |   |     |      |     |     |    |    |    |    |   |    |     |     |     |     |

| Shooting By Period |       |       |      |       |       |       |
|--------------------|-------|-------|------|-------|-------|-------|
| Period             | FG    | FG%   | 3FG  | 3FG%  | FT    | FT%   |
| 1st Qtr            | 6-15  | 40%   | 2-4  | 50%   | 6-6   | 100%  |
| 2nd Qtr            | 4-15  | 27%   | 0-5  | 00%   | 4-6   | 67%   |
| 1st Half           | 6-15  | 40%   | 2-4  | 50%   | 6-6   | 100%  |
| 1st Half           | 10-30 | 33%   | 2-9  | 22%   | 10-12 | 83%   |
| Game               | 24-57 | 42.1% | 9-21 | 42.9% | 18-20 | 90.0% |

Deadball Rebounds: 1,0

| Game Notes:                                    | Score | 1st | 2nd | 3rd | 4th | тот | Points from (This Period) | WIU | SDS |
|--|-------|-----|-----|-----|-----|-----|---------------------------|-----|-----|
| Officials: Marty Cook,Zac Brost, John Garrow   | WIU   | 12  | 9   | 18  | 6   | 45  | In the Paint              | 2   | 6   |
| Attendance: 2020                               | SDS   | 20  | 12  | 26  | 17  | 75  | Off Turns                 | 3   | 0   |
| Start Time: 03:05 PM ET                        |       |     |     |     |     |     | 2nd Chance                | 0   | 0   |
| End Time: 04:46 PM ET                          |       |     |     |     |     |     | Fast Break                | 0   | 2   |
| Game Duration: <b>1:40</b><br>Conference Game; |       |     |     |     |     |     | Bench                     | 3   | 9   |

#### Official Play-By-Play Western III. vs South Dakota St. First Quarter January 04, 2020 at Frost Arena - Brookings, S.D.



#### Period 1

Starters: Western III.: 00 FLORES, CARLA (G); 4 NICHOLS, DANNI (G); 13 KAUFMANN, OLIVIA (G); 21 GILMORE, GRACE (G); 54 ZARS, EVAN (F); South Dakota St.: 2 CASCIO JENSEN, RYLIE (G); 3 THEUNINCK, LINDSEY (G); 21 IRWIN, TYLEE (G); 24 LARSON, TAGYN (F); 33 BURCKHARD, PAITON (F);

| Time           | VISITORS: Western III.                                   | Score             | Margin     | HOME: South Dakota St.   |
|----------------|--|-------------------|------------|--|
| 09:53          |  |                   |            | MISSED LAYUP by BURCKHARD, PAITON                                  |
| 09:51          |  | 0-2               | V 2        |  |
| 09:32<br>09:14 | GOOD! JUMPER by KAUFMANN, OLIVIA [PNT]                   | 2-2               | T          | GOOD! LAYUP by BURCKHARD, PAITON [PNT]                             |
| 09:14          |  | 2-2               |            | ASSIST by CASCIO JENSEN, RYLIE                                     |
| 08:45          |  |                   |            | FOUL (PERSONAL) by THEUNINCK, LINDSEY                              |
| 08:45          | MISSED FT by KAUFMANN, OLIVIA                            |                   |            |  |
| 08:45          | REBOUND (OFF) by TEAM                                    |                   |            |  |
| 08:45          | GOOD! FT by KAUFMANN, OLIVIA                             | 2-3               | V 1        |  |
| 08:24          |  | 5-3               | H 2        | GOOD! 3PTR by LARSON, TAGYN  |
| 08:24          |  |                   |            | ASSIST by IRWIN, TYLEE   |
| 08:03          | GOOD! 3PTR by NICHOLS, DANNI                             | 5-6               | V 1        |  |
| 08:03          | ASSIST by KAUFMANN, OLIVIA                               |                   |            |  |
| 07:46          |  |                   |            | MISSED 3PTR by CASCIO JENSEN, RYLIE                                |
| 07:43          |  |                   |            | REBOUND (OFF) by IRWIN, TYLEE                                      |
| 07:43          | FOUL (PERSONAL) by GILMORE, GRACE                        |                   |            |  |
| 07:32<br>07:32 |  |                   |            | FOUL (OFF) by IRWIN, TYLEE<br>TURNOVER (OFFENSIVE) by IRWIN, TYLEE |
| 07:32          | TURNOVER (BADPASS) by FLORES, CARLA                      |                   |            | TURNOVER (OFFENSIVE) by IRWIN, IT LEE                              |
| 07:14          | TURNOVER (BADFASS) BY FLORES, CARLA                      |                   |            | TURNOVER (BADPASS) by LARSON, TAGYN                                |
| 07:03          | MISSED LAYUP by ZARS, EVAN                               |                   |            |  |
| 07:00          |  |                   |            | REBOUND (DEF) by BURCKHARD, PAITON                                 |
| 06:50          |  |                   |            | MISSED LAYUP by BURCKHARD, PAITON                                  |
| 06:50          | BLOCK by ZARS, EVAN                                      |                   |            |  |
| 06:48          |  |                   |            | REBOUND (OFF) by TEAM  |
| 06:45          |  |                   |            | MISSED JUMPER by IRWIN, TYLEE                                      |
| 06:42          | REBOUND (DEF) by ZARS, EVAN                              |                   |            |  |
| 06:35          | MISSED 3PTR by FLORES, CARLA                             |                   |            |  |
| 06:31          |  |                   |            | REBOUND (DEF) by CASCIO JENSEN, RYLIE                              |
| 06:28          | FOUL (PERSONAL) by FLORES, CARLA                         |                   |            |  |
| 06:28          |  | 6-6               | Т          | GOOD! FT by BURCKHARD, PAITON [FB]                                 |
| 06:28          |  | 7-6               | H1         | GOOD! FT by BURCKHARD, PAITON [FB]                                 |
| 06:21          | TURNOVER (DRIBBLING) by NICHOLS, DANNI                   |                   |            |  |
| 05:59          |  |                   |            | MISSED JUMPER by THEUNINCK, LINDSEY                                |
| 05:56          | REBOUND (DEF) by ZARS, EVAN                              |                   |            |  |
| 05:43          | MISSED LAYUP by ZARS, EVAN                               |                   |            |  |
| 05:41          |  |                   |            | REBOUND (DEF) by BURCKHARD, PAITON                                 |
| 05:32          | FOUL (PERSONAL) by ZARS, EVAN                            |                   |            |  |
| 05:32<br>05:32 |  | <u>8-6</u><br>9-6 | H 2<br>H 3 | GOOD! FT by LARSON, TAGYN<br>GOOD! FT by LARSON, TAGYN             |
| 05:22          |  | 9-0               | по         | SUB OUT: IRWIN, TYLEE  |
| 05:22          |  |                   |            | SUB OUT: BURCKHARD, PAITON   |
| 05:22          |  |                   |            | SUB IN: STAPLETON, SYDNEY  |
| 05:22          |  |                   |            | SUB IN: BULTSMA, MEGAN   |
| 05:18          | MISSED JUMPER by ZARS, EVAN                              |                   |            |  |
| 05:14          | REBOUND (OFF) by KAUFMANN, OLIVIA                        |                   |            |  |
| 05:05          | MISSED LAYUP by NICHOLS, DANNI                           |                   |            |  |
| 05:05          |  |                   |            | BLOCK by STAPLETON, SYDNEY   |
| 05:02          |  |                   |            | REBOUND (DEF) by STAPLETON, SYDNEY                                 |
| 04:57          |  | 11-6              | H 5        | GOOD! JUMPER by LARSON, TAGYN                                      |
| 04:57          |  |                   |            | ASSIST by STAPLETON, SYDNEY  |
| 04:47          |  |                   |            | FOUL (PERSONAL) by THEUNINCK, LINDSEY                              |
| 04:47          |  |                   |            |  |
| 04:47          |  |                   |            | SUB OUT: THEUNINCK, LINDSEY  |
| 04:47          |  |                   |            | SUB IN: IRWIN, TYLEE   |
| 04:44          | MISSED LAYUP by KAUFMANN, OLIVIA                         |                   |            |  |
| 04:41          |  |                   |            | REBOUND (DEF) by LARSON, TAGYN                                     |
| 04:22          |  | 13-6              | H 7        | GOOD! LAYUP by BULTSMA, MEGAN [PNT]                                |
| 04:22          |  |                   |            | ASSIST by CASCIO JENSEN, RYLIE                                     |
| 04:15          | MISSED JUMPER by GILMORE, GRACE                          |                   |            | REBOUND (DEF) by CASCIO JENSEN, RYLIE                              |
| 04:12          |  |                   |            | REBOUND (DEF) by CASCIO JENSEN, RYLIE                              |
| 03:57<br>03:57 | FOUL (PERSONAL) by ZARS, EVAN<br>SUB OUT: GILMORE, GRACE |                   |            |  |
|                |  |                   |            |  |
| 03:57<br>03:57 | SUB OUT: ZARS, EVAN<br>SUB IN: GUIDINGER, JINDA          |                   |            |  |
| 03:57          | SUB IN: PRYOR, SAM                                       |                   |            |  |
| 03:45          |  |                   |            | MISSED LAYUP by BULTSMA, MEGAN                                     |
| 03:45          | REBOUND (DEF) by PRYOR, SAM                              |                   |            | WISSED LATOR BY BULISWA, MEGAN                                     |
| 00.72          |  |                   |            |  |
| 03:36          | MISSED 3PTR by PRYOR, SAM                                |                   |            |  |

| Time  | VISITORS: Western III.            | Score | Margin | HOME: South Dakota St.                    |
|-------|-----------------------------------|-------|--------|---|
| 03:34 | SUB OUT: FLORES, CARLA            |       |        |   |
| 03:34 | SUB IN: LUTZ, ELIZABETH           |       |        |   |
| 03:18 |                                   | 15-6  | H 9    | GOOD! LAYUP by BULTSMA, MEGAN             |
| 03:18 |                                   |       |        | ASSIST by CASCIO JENSEN, RYLIE            |
| 03:07 | MISSED 3PTR by KAUFMANN, OLIVIA   |       |        |   |
| 03:03 |                                   |       |        | REBOUND (DEF) by LARSON, TAGYN            |
| 02:41 | FOUL (PERSONAL) by PRYOR, SAM     |       |        |   |
| 02:41 |                                   |       |        | SUB OUT: LARSON, TAGYN                    |
| 02:41 |                                   |       |        | SUB IN: BURCKHARD, PAITON                 |
| 02:41 |                                   | 16-6  | H 10   | GOOD! FT by BULTSMA, MEGAN                |
| 02:41 |                                   | 17-6  | H 11   | GOOD! FT by BULTSMA, MEGAN                |
| 02:20 | MISSED LAYUP by KAUFMANN, OLIVIA  |       |        |   |
| 02:16 |                                   |       |        | REBOUND (DEF) by BURCKHARD, PAITON        |
| 02:11 |                                   |       |        | MISSED LAYUP by CASCIO JENSEN, RYLIE      |
| 02:08 | REBOUND (DEF) by NICHOLS, DANNI   |       |        |   |
| 02:01 | MISSED LAYUP by GUIDINGER, JINDA  |       |        |   |
| 01:58 |                                   |       |        | REBOUND (DEF) by BURCKHARD, PAITON        |
| 01:54 |                                   |       |        | MISSED LAYUP by STAPLETON, SYDNEY         |
| 01:51 | REBOUND (DEF) by PRYOR, SAM       |       |        |   |
| 01:45 | GOOD! 3PTR by KAUFMANN, OLIVIA    | 17-9  | H 8    |   |
| 01:45 | ASSIST by PRYOR, SAM              |       |        |   |
| 01:22 |                                   |       |        | MISSED 3PTR by IRWIN, TYLEE               |
| 01:19 | REBOUND (DEF) by TEAM             |       |        |   |
| 01:19 |                                   |       |        | SUB OUT: CASCIO JENSEN, RYLIE             |
| 01:19 |                                   |       |        | SUB OUT: BULTSMA, MEGAN                   |
| 01:19 |                                   |       |        | SUB IN: THEUNINCK, LINDSEY                |
| 01:19 |                                   |       |        | SUB IN: LARSON, TAGYN                     |
| 01:19 | SUB OUT: NICHOLS, DANNI           |       |        |   |
| 01:19 | SUB IN: GILMORE, GRACE            |       |        |   |
| 01:08 | MISSED LAYUP by GUIDINGER, JINDA  |       |        |   |
| 01:06 |                                   |       |        | REBOUND (DEF) by BURCKHARD, PAITON        |
| 01:06 |                                   |       |        | TURNOVER (DRIBBLING) by BURCKHARD, PAITON |
| 00:51 | GOOD! 3PTR by PRYOR, SAM          | 17-12 | H 5    |   |
| 00:51 | ASSIST by GILMORE, GRACE          |       |        |   |
| 00:27 |                                   | 20-12 | H 8    | GOOD! 3PTR by STAPLETON, SYDNEY           |
| 00:27 |                                   |       |        | ASSIST by IRWIN, TYLEE                    |
| 00:13 | MISSED 3PTR by PRYOR, SAM         |       |        |   |
| 00:08 | REBOUND (OFF) by KAUFMANN, OLIVIA |       |        |   |
| 00:07 | MISSED 3PTR by GILMORE, GRACE     |       |        |   |
| 00:04 |                                   |       |        | REBOUND (DEF) by IRWIN, TYLEE             |

#### Western III. 12, South Dakota St. 20

| Points from (This Period) | WIU | SDS |
|---------------------------|-----|-----|
| In the Paint              | 2   | 6   |
| Off Turns                 | 3   | 0   |
| 2nd Chance                | 0   | 0   |
| Fast Break                | 0   | 2   |
| Bench                     | 3   | 9   |

#### Official Box Score Western III. vs South Dakota St. Second Quarter Statistics Only January 04, 2020 at Frost Arena - Brookings, S.D.



#### Western III. 9

| No. | Player            | S | Pts | FG   | 3FG  | FT  | OR | DR | TR | PF | Α | то | Blk | Stl | Min | +/- |
|-----|-------------------|---|-----|------|------|-----|----|----|----|----|---|----|-----|-----|-----|-----|
| 00  | FLORES, CARLA     | G | 0   | 0-3  | 0-1  | 0-0 | 0  | 2  | 2  | 2  | 0 | 0  | 0   | 1   | 7   | -4  |
| 04  | NICHOLS, DANNI    | G | 3   | 1-2  | 0-1  | 1-1 | 0  | 0  | 0  | 0  | 0 | 1  | 0   | 0   | 4   | 0   |
| 13  | KAUFMANN, OLIVIA  | G | 0   | 0-4  | 0-3  | 0-0 | 1  | 0  | 1  | 1  | 2 | 2  | 0   | 0   | 10  | -3  |
| 21  | GILMORE, GRACE    | G | 3   | 1-3  | 1-2  | 0-0 | 1  | 0  | 1  | 1  | 0 | 0  | 0   | 0   | 4   | 1   |
| 54  | ZARS, EVAN        | F | 0   | 0-0  | 0-0  | 0-0 | 0  | 0  | 0  | 0  | 0 | 0  | 0   | 0   | 3   | -2  |
| 03  | DINS, ALISSA      | F | 0   | 0-0  | 0-0  | 0-0 | 1  | 3  | 4  | 1  | 1 | 0  | 0   | 0   | 6   | -4  |
| 10  | COURIER, PAYTON   | G | 0   | 0-0  | 0-0  | 0-0 | 0  | 0  | 0  | 0  | 0 | 0  | 0   | 0   | 0   | 0   |
| 14  | LUTZ, ELIZABETH   | G | 3   | 1-4  | 1-4  | 0-0 | 0  | 1  | 1  | 2  | 0 | 1  | 0   | 1   | 8   | -1  |
| 22  | ROGERS, MACKENZIE | G | 0   | 0-0  | 0-0  | 0-0 | 0  | 0  | 0  | 0  | 0 | 0  | 0   | 0   | 1   | -2  |
| 33  | GUIDINGER, JINDA  | F | 0   | 0-0  | 0-0  | 0-0 | 0  | 0  | 0  | 0  | 0 | 0  | 0   | 0   | 1   | 3   |
| 34  | PRYOR, SAM        | G | 0   | 0-2  | 0-2  | 0-0 | 0  | 1  | 1  | 0  | 0 | 0  | 0   | 0   | 6   | -3  |
|     | TEAM              |   |     |      |      |     | 0  | 1  | 1  | 0  |   | 0  |     |     |     |     |
|     | TOTALS            |   | 9   | 3-18 | 2-13 | 1-1 | 3  | 8  | 11 | 7  | 3 | 4  | 0   | 2   | 50  |     |

| Shooting By Period |       |       |      |       |      |       | Deadball Rebo |
|--------------------|-------|-------|------|-------|------|-------|---------------|
| Period             | FG    | FG%   | 3FG  | 3FG%  | FT   | FT%   | Deauball Rebu |
| 3rd Qtr            | 7-16  | 44%   | 3-8  | 38%   | 1-4  | 25%   |               |
| 4th Qtr            | 2-18  | 11%   | 1-8  | 13%   | 1-6  | 17%   |               |
| 2nd Half           | 3-18  | 17%   | 2-13 | 15%   | 1-1  | 100%  |               |
| 2nd Half           | 9-34  | 26%   | 4-16 | 25%   | 2-10 | 20%   |               |
| Game               | 16-70 | 22.9% | 9-37 | 24.3% | 4-13 | 30.8% |               |

#### South Dakota St. 12

| No. | Player               | S | Pts | FG   | 3FG | FT  | OR | DR | TR | PF | Α | TO | Blk | Stl | Min | +/- |
|-----|----------------------|---|-----|------|-----|-----|----|----|----|----|---|----|-----|-----|-----|-----|
| 02  | CASCIO JENSEN, RYLIE | G | 2   | 1-2  | 0-1 | 0-0 | 0  | 3  | 3  | 0  | 0 | 2  | 0   | 0   | 10  | 3   |
| 03  | THEUNINCK, LINDSEY   | G | 0   | 0-0  | 0-0 | 0-0 | 0  | 0  | 0  | 1  | 0 | 0  | 0   | 0   | 0   | 0   |
| 21  | IRWIN, TYLEE         | G | 0   | 0-1  | 0-1 | 0-0 | 1  | 3  | 4  | 0  | 1 | 2  | 2   | 1   | 6   | 3   |
| 24  | LARSON, TAGYN        | F | 4   | 0-2  | 0-0 | 4-4 | 0  | 3  | 3  | 0  | 0 | 0  | 0   | 0   | 6   | 3   |
| 33  | BURCKHARD, PAITON    | F | 4   | 2-4  | 0-0 | 0-0 | 1  | 1  | 2  | 0  | 0 | 0  | 0   | 1   | 9   | 1   |
| 10  | RONGISCH, LAUREN     | G | 0   | 0-0  | 0-0 | 0-0 | 0  | 0  | 0  | 0  | 0 | 0  | 0   | 0   | 0   | 0   |
| 30  | FERRAND, JORDAN      | F | 2   | 1-2  | 0-1 | 0-2 | 1  | 1  | 2  | 0  | 0 | 0  | 1   | 0   | 6   | 4   |
| 35  | STAPLETON, SYDNEY    | G | 0   | 0-2  | 0-2 | 0-0 | 0  | 0  | 0  | 0  | 0 | 0  | 0   | 0   | 8   | -1  |
| 50  | BULTSMA, MEGAN       | С | 0   | 0-2  | 0-0 | 0-0 | 1  | 0  | 1  | 3  | 0 | 0  | 0   | 0   | 4   | 2   |
| 52  | HIRSCHMAN, ADDISON   | С | 0   | 0-0  | 0-0 | 0-0 | 0  | 0  | 0  | 0  | 0 | 0  | 0   | 0   | 0   | 0   |
|     | TEAM                 |   |     |      |     |     | 0  | 1  | 1  | 0  |   | 0  |     |     |     |     |
|     | TOTALS               |   | 12  | 4-15 | 0-5 | 4-6 | 4  | 12 | 16 | 4  | 1 | 4  | 3   | 2   | 50  |     |
|     |                      |   |     |      |     |     |    |    |    |    |   |    |     |     |     |     |

| Shooting By Period |       |       |      |       |       |       |
|--------------------|-------|-------|------|-------|-------|-------|
| Period             | FG    | FG%   | 3FG  | 3FG%  | FT    | FT%   |
| 3rd Qtr            | 9-15  | 60%   | 4-6  | 67%   | 4-4   | 100%  |
| 4th Qtr            | 5-12  | 42%   | 3-6  | 50%   | 4-4   | 100%  |
| 2nd Half           | 4-15  | 27%   | 0-5  | 00%   | 4-6   | 67%   |
| 2nd Half           | 14-27 | 52%   | 7-12 | 58%   | 8-8   | 100%  |
| Game               | 24-57 | 42.1% | 9-21 | 42.9% | 18-20 | 90.0% |

Deadball Rebounds: 1,0

| Game Notes:                                    | Score | 1st | 2nd | 3rd | 4th | TOT | Points from (This Period) | WIU | SDS |
|--|-------|-----|-----|-----|-----|-----|---------------------------|-----|-----|
| Officials: Marty Cook,Zac Brost,John Garrow    | WIU   | 12  | 9   | 18  | 6   | 45  | In the Paint              | 2   | 8   |
| Attendance: 2020                               | SDS   | 20  | 12  | 26  | 17  | 75  | Off Turns                 | 0   | 2   |
| Start Time: 03:05 PM ET                        |       |     |     |     |     |     | 2nd Chance                | 0   | 4   |
| End Time: 04:46 PM ET                          |       |     |     |     |     |     | Fast Break                | 0   | 2   |
| Game Duration: <b>1:40</b><br>Conference Game; |       |     |     |     |     |     | Bench                     | 3   | 2   |

#### Official Play-By-Play Western III. vs South Dakota St. Second Quarter January 04, 2020 at Frost Arena - Brookings, S.D.



#### Period 2

Starters: Western III.: 00 FLORES, CARLA (G); 4 NICHOLS, DANNI (G); 13 KAUFMANN, OLIVIA (G); 21 GILMORE, GRACE (G); 54 ZARS, EVAN (F); South Dakota St.: 2 CASCIO JENSEN, RYLIE (G); 3 THEUNINCK, LINDSEY (G); 21 IRWIN, TYLEE (G); 24 LARSON, TAGYN (F); 33 BURCKHARD, PAITON (F);

| Time           | VISITORS: Western III.                | Score | Margin | HOME: South Dakota St.   |
|----------------|---------------------------------------|-------|--------|--|
| 10:00          |                                       |       |        | SUB OUT: STAPLETON, SYDNEY   |
| 10:00          |                                       |       |        | SUB IN: CASCIO JENSEN, RYLIE                                       |
| 09:52          |                                       |       |        | FOUL (PERSONAL) by THEUNINCK, LINDSEY                              |
| 09:52<br>09:52 |                                       |       |        | SUB OUT: THEUNINCK, LINDSEY<br>SUB IN: STAPLETON, SYDNEY           |
| 09:46          | GOOD! 3PTR by GILMORE, GRACE          | 20-15 | H 5    | SUB IN. STAFLETON, STENET  |
| 09:46          | ASSIST by KAUFMANN, OLIVIA            | 2010  |        |  |
| 09:24          |                                       |       |        | MISSED LAYUP by LARSON, TAGYN                                      |
| 09:21          | REBOUND (DEF) by LUTZ, ELIZABETH      |       |        |  |
| 09:13          | MISSED LAYUP by KAUFMANN, OLIVIA      |       |        |  |
| 09:13          |                                       |       |        | BLOCK by IRWIN, TYLEE  |
| 09:09          | REBOUND (OFF) by GILMORE, GRACE       |       |        |  |
| 09:07          | MISSED 3PTR by LUTZ, ELIZABETH        |       |        |  |
| 09:04          |                                       |       |        | REBOUND (DEF) by IRWIN, TYLEE                                      |
| 08:52          |                                       |       |        | TURNOVER (BADPASS) by IRWIN, TYLEE                                 |
| 08:52          | STEAL by LUTZ, ELIZABETH              |       |        |  |
| 08:44          | TURNOVER (BADPASS) by LUTZ, ELIZABETH |       |        |  |
| 08:44          | SUB OUT: GUIDINGER, JINDA             |       |        |  |
| 08:44          | SUB IN: ZARS, EVAN                    |       |        |  |
| 08:24          |                                       |       |        | MISSED 3PTR by STAPLETON, SYDNEY                                   |
| 08:19          |                                       |       |        | REBOUND (OFF) by BURCKHARD, PAITON                                 |
| 08:18<br>08:17 |                                       |       |        | MISSED LAYUP by BURCKHARD, PAITON<br>REBOUND (OFF) by IRWIN, TYLEE |
| 08:17          | FOUL (PERSONAL) by LUTZ, ELIZABETH    |       |        |  |
| 08:17          | SUB OUT: LUTZ, ELIZABETH              |       |        |  |
| 08:17          | SUB IN: FLORES, CARLA                 |       |        |  |
| 08:12          |                                       | 22-15 | H 7    | GOOD! LAYUP by BURCKHARD, PAITON                                   |
| 08:12          |                                       | 22.10 |        | ASSIST by IRWIN, TYLEE   |
| 07:53          | MISSED JUMPER by GILMORE, GRACE       |       |        |  |
| 07:50          |                                       |       |        | REBOUND (DEF) by LARSON, TAGYN                                     |
| 07:40          | FOUL (PERSONAL) by KAUFMANN, OLIVIA   |       |        |  |
| 07:37          |                                       |       |        | TURNOVER (BADPASS) by CASCIO JENSEN, RYLIE                         |
| 07:37          | STEAL by FLORES, CARLA                |       |        |  |
| 07:30          | MISSED 3PTR by PRYOR, SAM             |       |        |  |
| 07:26          |                                       |       |        | REBOUND (DEF) by LARSON, TAGYN                                     |
| 07:15          |                                       |       |        | MISSED 3PTR by IRWIN, TYLEE  |
| 07:14          | REBOUND (DEF) by TEAM                 |       |        |  |
| 06:51          | MISSED 3PTR by GILMORE, GRACE         |       |        |  |
| 06:48          |                                       |       |        | REBOUND (DEF) by BURCKHARD, PAITON                                 |
| 06:34          |                                       |       |        | MISSED JUMPER by LARSON, TAGYN                                     |
| 06:31          | REBOUND (DEF) by FLORES, CARLA        |       |        |  |
| 06:24<br>06:20 | MISSED 3PTR by PRYOR, SAM             |       |        | REBOUND (DEF) by IRWIN, TYLEE                                      |
| 06:18          |                                       |       |        | TURNOVER (BADPASS) by IRWIN, TYLEE                                 |
| 06:18          |                                       |       |        | SUB OUT: IRWIN, TYLEE  |
| 06:18          |                                       |       |        | SUB IN: FERRAND, JORDAN  |
| 06:18          | SUB OUT: PRYOR, SAM                   |       |        |  |
| 06:18          | SUB IN: NICHOLS, DANNI                |       |        |  |
| 06:10          | MISSED 3PTR by KAUFMANN, OLIVIA       |       |        |  |
| 06:07          |                                       |       |        | REBOUND (DEF) by CASCIO JENSEN, RYLIE                              |
| 06:00          | FOUL (PERSONAL) by GILMORE, GRACE     |       |        |  |
| 06:00          |                                       |       |        | SUB OUT: LARSON, TAGYN   |
| 06:00          |                                       |       |        | SUB IN: BULTSMA, MEGAN   |
| 06:00          | SUB OUT: GILMORE, GRACE               |       |        |  |
| 06:00          | SUB OUT: ZARS, EVAN                   |       |        |  |
| 06:00          | SUB IN: DINS, ALISSA                  |       |        |  |
| 06:00          | SUB IN: LUTZ, ELIZABETH               |       |        |  |
| 05:55          |                                       | 24-15 | H 9    | GOOD! JUMPER by BURCKHARD, PAITON [PNT]                            |
| 05:31          | GOOD! LAYUP by NICHOLS, DANNI         | 24-17 | H 7    |  |
| 05:31          | ASSIST by DINS, ALISSA                |       |        |  |
| 05:31          |                                       | 04.40 | HG     | FOUL (PERSONAL) by BULTSMA, MEGAN                                  |
| 05:31<br>05:14 | GOOD! FT by NICHOLS, DANNI            | 24-18 | H 6    |  |
| 05:14          | REBOUND (DEF) by DINS, ALISSA         |       |        | MISSED 3PTR by STAPLETON, SYDNEY                                   |
| 05:13          | NEBOOND (DEI ) BY DING, ALIOOM        |       |        | FOUL (PERSONAL) by BULTSMA, MEGAN                                  |
| 05:13          | TURNOVER (LOSTBALL) by NICHOLS, DANNI |       |        | I OUL (FLIGONAL) BY DULIGINA, MEGAN                                |
| 04:56          |                                       |       |        |  |
| 04:44          |                                       |       |        | TURNOVER (TRAVEL) by CASCIO JENSEN, RYLIE                          |
| 04:32          | MISSED 3PTR by KAUFMANN, OLIVIA       |       |        |  |
| 04.32          |                                       |       |        |  |

| Score Margin   | HOME: South Dakota St.                |
|----------------|---------------------------------------|
|                | MISSED 3PTR by FERRAND, JORDAN        |
|                | REBOUND (OFF) by BULTSMA, MEGAN       |
|                | MISSED LAYUP by BULTSMA, MEGAN        |
|                |                                       |
|                |                                       |
| F F            | REBOUND (DEF) by CASCIO JENSEN, RYLIE |
|                | MISSED JUMPER by BURCKHARD, PAITON    |
|                | REBOUND (OFF) by FERRAND, JORDAN      |
| 26-18 H 8      | GOOD! LAYUP by FERRAND, JORDAN        |
|                |                                       |
|                | STEAL by BURCKHARD, PAITON            |
|                | MISSED JUMPER by BULTSMA, MEGAN       |
|                |                                       |
|                |                                       |
|                | REBOUND (DEF) by FERRAND, JORDAN      |
| 28-18 H 10 GOO | D! LAYUP by CASCIO JENSEN, RYLIE [PNT |
| 28-21 H 7      |                                       |
|                |                                       |
|                |                                       |
|                | SUB OUT: BURCKHARD, PAITON            |
|                | SUB OUT: STAPLETON, SYDNEY            |
|                | SUB IN: IRWIN, TYLEE                  |
|                | SUB IN: LARSON, TAGYN                 |
|                |                                       |
|                |                                       |
|                |                                       |
| 29-21 H 8      | GOOD! FT by LARSON, TAGYN             |
| 30-21 H 9      | GOOD! FT by LARSON, TAGYN             |
|                | · · · · · · · · · · · · · · · · · · · |
| F              | REBOUND (DEF) by CASCIO JENSEN, RYLIE |
|                |                                       |
|                | MISSED FT by FERRAND, JORDAN          |
|                | REBOUND (OFF) by TEAN                 |
|                | MISSED FT by FERRAND, JORDAN          |
|                |                                       |
|                | FOUL (PERSONAL) by BULTSMA, MEGAN     |
|                | SUB OUT: BULTSMA, MEGAN               |
|                | SUB IN: BURCKHARD, PAITON             |
|                | · · · · · ·                           |
|                | BLOCK by FERRAND, JORDAN              |
|                |                                       |
|                |                                       |
|                |                                       |
|                |                                       |
|                | REBOUND (DEF) by LARSON, TAGYN        |
|                |                                       |
|                |                                       |
|                |                                       |
| 31-21 H 10     | GOOD! FT by LARSON, TAGYN [FB         |
| 32-21 H 11     | GOOD! FT by LARSON, TAGYN [FB         |
|                |                                       |
|                | STEAL by IRWIN, TYLEE                 |
|                | MISSED 3PTR by CASCIO JENSEN, RYLIE   |
|                | WIGGED OF TRUE OAGOIO JENGEN, RTEIE   |
|                |                                       |
|                | BLOCK by IRWIN, TYLEE                 |
|                | REBOUND (DEF) by IRWIN, TYLEE         |

#### Western III. 21, South Dakota St. 32

| Points from (This Period) | WIU | SDS |
|---------------------------|-----|-----|
| In the Paint              | 2   | 8   |
| Off Turns                 | 0   | 2   |
| 2nd Chance                | 0   | 4   |
| Fast Break                | 0   | 2   |
| Bench                     | 3   | 2   |

### **Official Box Score** Western III. vs South Dakota St. Second Half Statistics Only January 04, 2020 at Frost Arena - Brookings, S.D.



#### Western III. 24

| No. | Player            | S | Pts | FG   | 3FG  | FT   | OR | DR | TR | PF | Α | ТО | Blk | Stl | Min | +/- |
|-----|-------------------|---|-----|------|------|------|----|----|----|----|---|----|-----|-----|-----|-----|
| 00  | FLORES, CARLA     | G | 3   | 1-4  | 1-1  | 0-2  | 2  | 0  | 2  | 1  | 1 | 0  | 0   | 0   | 13  | -5  |
| 03  | DINS, ALISSA      | F | 2   | 1-3  | 0-1  | 0-2  | 2  | 2  | 4  | 2  | 0 | 0  | 0   | 1   | 11  | -17 |
| 04  | NICHOLS, DANNI    | G | 3   | 1-2  | 0-0  | 1-2  | 1  | 0  | 1  | 0  | 1 | 0  | 0   | 0   | 11  | -7  |
| 10  | COURIER, PAYTON   | G | 0   | 0-0  | 0-0  | 0-0  | 0  | 0  | 0  | 0  | 0 | 0  | 0   | 0   | 2   | -4  |
| 13  | KAUFMANN, OLIVIA  | G | 0   | 0-4  | 0-2  | 0-0  | 2  | 2  | 4  | 1  | 2 | 3  | 0   | 1   | 16  | -12 |
| 14  | LUTZ, ELIZABETH   | G | 0   | 0-0  | 0-0  | 0-0  | 0  | 1  | 1  | 0  | 0 | 1  | 0   | 0   | 6   | -13 |
| 21  | GILMORE, GRACE    | G | 5   | 2-6  | 0-2  | 1-4  | 0  | 0  | 0  | 0  | 0 | 1  | 0   | 0   | 9   | -16 |
| 22  | ROGERS, MACKENZIE | G | 0   | 0-2  | 0-2  | 0-0  | 0  | 0  | 0  | 0  | 0 | 1  | 0   | 0   | 5   | -3  |
| 33  | GUIDINGER, JINDA  | F | 0   | 0-6  | 0-3  | 0-0  | 1  | 0  | 1  | 0  | 0 | 0  | 0   | 1   | 7   | -14 |
| 34  | PRYOR, SAM        | G | 9   | 3-5  | 3-5  | 0-0  | 0  | 1  | 1  | 1  | 0 | 2  | 0   | 0   | 11  | -2  |
| 54  | ZARS, EVAN        | F | 2   | 1-2  | 0-0  | 0-0  | 2  | 1  | 3  | 1  | 0 | 0  | 0   | 0   | 9   | -2  |
|     | TEAM              |   | 0   | 0-0  | 0-0  | 0-0  | 4  | 2  | 6  | 0  | 0 | 1  | 0   | 0   | 0   |     |
|     | TOTALS            |   | 24  | 9-34 | 4-16 | 2-10 | 14 | 9  | 23 | 6  | 4 | 9  | 0   | 3   | 100 |     |

#### Shooting By Period

| Shooting By Period<br>Period | FG    | FG%   | 3FG  | 3FG%  | FT   | FT%   | Deadball Rebounds: 5,0<br>Last FG Half: WIU 4th-04:42 |
|------------------------------|-------|-------|------|-------|------|-------|---|
| 3rd Qtr                      | 7-16  | 44%   | 3-8  | 38%   | 1-4  | 25%   |   |
| 4th Qtr                      | 2-18  | 11%   | 1-8  | 13%   | 1-6  | 17%   |   |
| 2nd Half                     | 9-34  | 26%   | 4-16 | 25%   | 2-10 | 20%   |   |
| Game                         | 16-70 | 22.9% | 9-37 | 24.3% | 4-13 | 30.8% |   |

#### South Dakota St. 43

| No. | Player               | S | Pts | FG    | 3FG  | FT  | OR | DR | TR | PF | Α | TO | Blk | Stl | Min | +/- |
|-----|----------------------|---|-----|-------|------|-----|----|----|----|----|---|----|-----|-----|-----|-----|
| 02  | CASCIO JENSEN, RYLIE | G | 9   | 3-3   | 1-1  | 2-2 | 0  | 0  | 0  | 2  | 2 | 1  | 0   | 2   | 15  | 13  |
| 03  | THEUNINCK, LINDSEY   | G | 3   | 1-4   | 1-2  | 0-0 | 0  | 0  | 0  | 0  | 2 | 2  | 0   | 1   | 17  | 15  |
| 10  | RONGISCH, LAUREN     | G | 0   | 0-2   | 0-1  | 0-0 | 0  | 0  | 0  | 0  | 0 | 0  | 0   | 0   | 3   | 4   |
| 21  | IRWIN, TYLEE         | G | 8   | 3-4   | 2-2  | 0-0 | 1  | 0  | 1  | 0  | 0 | 1  | 1   | 0   | 10  | 4   |
| 24  | LARSON, TAGYN        | F | 10  | 4-5   | 2-2  | 0-0 | 1  | 1  | 2  | 4  | 0 | 1  | 2   | 0   | 13  | 16  |
| 30  | FERRAND, JORDAN      | F | 2   | 1-2   | 0-1  | 0-0 | 0  | 1  | 1  | 0  | 0 | 0  | 1   | 1   | 5   | 6   |
| 33  | BURCKHARD, PAITON    | F | 2   | 1-1   | 0-0  | 0-0 | 0  | 4  | 4  | 1  | 3 | 0  | 1   | 1   | 11  | 5   |
| 35  | STAPLETON, SYDNEY    | G | 3   | 1-4   | 1-3  | 0-0 | 0  | 4  | 4  | 0  | 2 | 1  | 0   | 2   | 12  | 17  |
| 50  | BULTSMA, MEGAN       | С | 4   | 0-2   | 0-0  | 4-4 | 2  | 2  | 4  | 1  | 0 | 1  | 1   | 0   | 11  | 11  |
| 52  | HIRSCHMAN, ADDISON   | С | 2   | 0-0   | 0-0  | 2-2 | 0  | 2  | 2  | 0  | 0 | 1  | 0   | 0   | 3   | 4   |
|     | TEAM                 |   | 0   | 0-0   | 0-0  | 0-0 | 0  | 1  | 1  | 0  | 0 | 0  | 0   | 0   | 0   |     |
|     | TOTALS               |   | 43  | 14-27 | 7-12 | 8-8 | 4  | 15 | 19 | 8  | 9 | 8  | 6   | 7   | 100 |     |
|     |                      |   |     |       |      |     |    |    |    |    |   |    |     |     |     |     |

| Shooting By Period<br><b>Period</b> | FG    | FG%   | 3FG  | 3FG%  | FT    | FT%   |
|-------------------------------------|-------|-------|------|-------|-------|-------|
| 3rd Qtr                             | 9-15  | 60%   | 4-6  | 67%   | 4-4   | 100%  |
| 4th Qtr                             | 5-12  | 42%   | 3-6  | 50%   | 4-4   | 100%  |
| 2nd Half                            | 14-27 | 52%   | 7-12 | 58%   | 8-8   | 100%  |
| Game                                | 24-57 | 42.1% | 9-21 | 42.9% | 18-20 | 90.0% |

Deadball Rebounds: 1,0 Last FG Half: SDS 4th-03:41

| Game Notes:                                    | Score | 1st | 2nd | 3rd | 4th | TOT | Points from (This Period) | WIU | SDS |
|--|-------|-----|-----|-----|-----|-----|---------------------------|-----|-----|
| Officials: Marty Cook,Zac Brost, John Garrow   | WIU   | 12  | 9   | 18  | 6   | 45  | In the Paint              | 10  | 14  |
| Attendance: 2020                               | SDS   | 20  | 12  | 26  | 17  | 75  | Off Turns                 | 5   | 9   |
| Start Time: 03:05 PM ET                        |       |     |     |     |     |     | 2nd Chance                | 2   | 4   |
| End Time: 04:46 PM ET                          |       |     |     |     |     |     | Fast Break                | 0   | 4   |
| Game Duration: <b>1:40</b><br>Conference Game; |       |     |     |     |     |     | Bench                     | 11  | 11  |

#### Official Box Score Western III. vs South Dakota St. Third Quarter Statistics Only January 04, 2020 at Frost Arena - Brookings, S.D.



#### Western III. 24

| No. | Player            | S | Pts | FG   | 3FG | FT  | OR | DR | TR | PF | Α | TO | Blk | Stl | Min | +/- |
|-----|-------------------|---|-----|------|-----|-----|----|----|----|----|---|----|-----|-----|-----|-----|
| 00  | FLORES, CARLA     | G | 3   | 1-2  | 1-1 | 0-0 | 0  | 0  | 0  | 0  | 1 | 0  | 0   | 0   | 8   | -3  |
| 04  | NICHOLS, DANNI    | G | 3   | 1-1  | 0-0 | 1-2 | 1  | 0  | 1  | 0  | 1 | 0  | 0   | 0   | 8   | -2  |
| 13  | KAUFMANN, OLIVIA  | G | 0   | 0-4  | 0-2 | 0-0 | 1  | 2  | 3  | 1  | 1 | 1  | 0   | 0   | 9   | -5  |
| 21  | GILMORE, GRACE    | G | 2   | 1-3  | 0-1 | 0-2 | 0  | 0  | 0  | 0  | 0 | 1  | 0   | 0   | 4   | -8  |
| 54  | ZARS, EVAN        | F | 2   | 1-1  | 0-0 | 0-0 | 2  | 1  | 3  | 0  | 0 | 0  | 0   | 0   | 7   | 0   |
| 03  | DINS, ALISSA      | F | 2   | 1-2  | 0-1 | 0-0 | 0  | 0  | 0  | 0  | 0 | 0  | 0   | 0   | 3   | -8  |
| 10  | COURIER, PAYTON   | G | 0   | 0-0  | 0-0 | 0-0 | 0  | 0  | 0  | 0  | 0 | 0  | 0   | 0   | 0   | 0   |
| 14  | LUTZ, ELIZABETH   | G | 0   | 0-0  | 0-0 | 0-0 | 0  | 0  | 0  | 0  | 0 | 1  | 0   | 0   | 3   | -9  |
| 22  | ROGERS, MACKENZIE | G | 0   | 0-0  | 0-0 | 0-0 | 0  | 0  | 0  | 0  | 0 | 0  | 0   | 0   | 0   | 0   |
| 33  | GUIDINGER, JINDA  | F | 0   | 0-0  | 0-0 | 0-0 | 0  | 0  | 0  | 0  | 0 | 0  | 0   | 0   | 1   | -3  |
| 34  | PRYOR, SAM        | G | 6   | 2-3  | 2-3 | 0-0 | 0  | 1  | 1  | 1  | 0 | 1  | 0   | 0   | 7   | -2  |
|     | TEAM              |   |     |      |     |     | 1  | 0  | 1  | 0  |   | 0  |     |     |     |     |
|     | TOTALS            |   | 18  | 7-16 | 3-8 | 1-4 | 5  | 4  | 9  | 2  | 3 | 4  | 0   | 0   | 50  |     |

| Shooting By Period<br><b>Period</b> | FG    | FG%   | 3FG  | 3FG%  | FT   | FT%   | Deadball Rebounds: 5,0 |
|-------------------------------------|-------|-------|------|-------|------|-------|------------------------|
| 2nd Half                            | 0-0   | 0%    | 0-0  | 0%    | 0-0  | 0%    |                        |
| Game                                | 16-70 | 22.9% | 9-37 | 24.3% | 4-13 | 30.8% |                        |

#### South Dakota St. 43

| No. | Player               | S | Pts | FG   | 3FG | FT  | OR | DR | TR | PF | Α | TO | Blk | Stl | Min | +/- |
|-----|----------------------|---|-----|------|-----|-----|----|----|----|----|---|----|-----|-----|-----|-----|
| 02  | CASCIO JENSEN, RYLIE | G | 4   | 1-1  | 0-0 | 2-2 | 0  | 0  | 0  | 1  | 2 | 1  | 0   | 2   | 10  | 8   |
| 03  | THEUNINCK, LINDSEY   | G | 0   | 0-2  | 0-1 | 0-0 | 0  | 0  | 0  | 0  | 2 | 1  | 0   | 0   | 10  | 8   |
| 21  | IRWIN, TYLEE         | G | 8   | 3-4  | 2-2 | 0-0 | 0  | 0  | 0  | 0  | 0 | 0  | 1   | 0   | 6   | -3  |
| 24  | LARSON, TAGYN        | F | 7   | 3-4  | 1-1 | 0-0 | 1  | 0  | 1  | 2  | 0 | 1  | 1   | 0   | 8   | 11  |
| 33  | BURCKHARD, PAITON    | F | 2   | 1-1  | 0-0 | 0-0 | 0  | 2  | 2  | 0  | 1 | 0  | 0   | 1   | 6   | -3  |
| 10  | RONGISCH, LAUREN     | G | 0   | 0-0  | 0-0 | 0-0 | 0  | 0  | 0  | 0  | 0 | 0  | 0   | 0   | 0   | 0   |
| 30  | FERRAND, JORDAN      | F | 0   | 0-0  | 0-0 | 0-0 | 0  | 0  | 0  | 0  | 0 | 0  | 0   | 0   | 0   | 0   |
| 35  | STAPLETON, SYDNEY    | G | 3   | 1-3  | 1-2 | 0-0 | 0  | 1  | 1  | 0  | 1 | 0  | 0   | 1   | 4   | 11  |
| 50  | BULTSMA, MEGAN       | С | 2   | 0-0  | 0-0 | 2-2 | 1  | 1  | 2  | 0  | 0 | 0  | 0   | 0   | 6   | 8   |
| 52  | HIRSCHMAN, ADDISON   | С | 0   | 0-0  | 0-0 | 0-0 | 0  | 0  | 0  | 0  | 0 | 0  | 0   | 0   | 0   | 0   |
|     | TEAM                 |   |     |      |     |     | 0  | 1  | 1  | 0  |   | 0  |     |     |     |     |
|     | TOTALS               |   | 26  | 9-15 | 4-6 | 4-4 | 2  | 5  | 7  | 3  | 6 | 3  | 2   | 4   | 50  |     |
|     |                      |   |     |      |     |     |    |    |    |    |   |    |     |     |     |     |

| Shooting By Period<br><b>Period</b> | FG    | FG%   | 3FG  | 3FG%  | FT    | FT%   |
|-------------------------------------|-------|-------|------|-------|-------|-------|
| 2nd Half                            | 0-0   | 0%    | 0-0  | 0%    | 0-0   | 0%    |
| Game                                | 24-57 | 42.1% | 9-21 | 42.9% | 18-20 | 90.0% |

Deadball Rebounds: 1,0

| Game Notes:                                    | Score | 1st | 2nd | 3rd | 4th | TOT | Points from (This Period) | WIU | SDS |
|--|-------|-----|-----|-----|-----|-----|---------------------------|-----|-----|
| Officials: Marty Cook, Zac Brost, John Garrow  | WIU   | 12  | 9   | 18  | 6   | 45  | In the Paint              | 8   | 10  |
| Attendance: 2020                               | SDS   | 20  | 12  | 26  | 17  | 75  | Off Turns                 | 3   | 4   |
| Start Time: 03:05 PM ET                        |       |     |     |     |     |     | 2nd Chance                | 2   | 4   |
| End Time: 04:46 PM ET                          |       |     |     |     |     |     | Fast Break                | 0   | 2   |
| Game Duration: <b>1:40</b><br>Conference Game; |       |     |     |     |     |     | Bench                     | 8   | 5   |

#### Official Play-By-Play Western III. vs South Dakota St. Third Quarter January 04, 2020 at Frost Arena - Brookings, S.D.



#### Period 3

Starters: Western III.: 00 FLORES, CARLA (G); 4 NICHOLS, DANNI (G); 13 KAUFMANN, OLIVIA (G); 21 GILMORE, GRACE (G); 54 ZARS, EVAN (F); South Dakota St.: 2 CASCIO JENSEN, RYLIE (G); 3 THEUNINCK, LINDSEY (G); 21 IRWIN, TYLEE (G); 24 LARSON, TAGYN (F); 33 BURCKHARD, PAITON (F);

| Time           | VISITORS: Western III.                                       | Score | Margin | HOME: South Dakota St.                   |
|----------------|--|-------|--------|--|
| 10:00          |  |       |        | SUB OUT: FERRAND, JORDAN                 |
| 10:00          |  |       |        | SUB IN: THEUNINCK, LINDSEY               |
| 10:00          | SUB OUT: DINS, ALISSA  |       |        |  |
| 10:00<br>10:00 | SUB OUT: LUTZ, ELIZABETH<br>SUB OUT: ROGERS, MACKENZIE       |       |        |  |
| 10:00          | SUB OUT: PRYOR, SAM  |       |        |  |
| 10:00          | SUB IN: FLORES, CARLA  |       |        |  |
| 10:00          | SUB IN: NICHOLS, DANNI                                       |       |        |  |
| 10:00          | SUB IN: GILMORE, GRACE                                       |       |        |  |
| 10:00          | SUB IN: ZARS, EVAN   |       |        |  |
| 09:51          |  | 35-21 | H 14   | GOOD! 3PTR by IRWIN, TYLEE               |
| 09:51          |  |       |        | ASSIST by THEUNINCK, LINDSEY             |
| 09:30          |  |       |        | FOUL (PERSONAL) by LARSON, TAGYN         |
| 09:30          | MISSED FT by NICHOLS, DANNI                                  |       |        |  |
| 09:30          | REBOUND (OFF) by TEAM  |       |        |  |
| 09:30          | GOOD! FT by NICHOLS, DANNI                                   | 35-22 | H 13   |  |
| 09:19          |  | 38-22 | H 16   | GOOD! 3PTR by IRWIN, TYLEE               |
| 09:19          |  |       |        | ASSIST by BURCKHARD, PAITON              |
| 09:03          | GOOD! 3PTR by FLORES, CARLA                                  | 38-25 | H 13   |  |
| 09:03          | ASSIST by NICHOLS, DANNI                                     |       |        |  |
| 08:36          |  | 41-25 | H 16   | GOOD! 3PTR by LARSON, TAGYN              |
| 08:36          |  |       |        | ASSIST by THEUNINCK, LINDSEY             |
| 08:21          | GOOD! LAYUP by GILMORE, GRACE                                | 41-27 | H 14   |  |
| 08:09          |  | 43-27 | H 16   | GOOD! LAYUP by BURCKHARD, PAITON         |
| 08:02          | MISSED 3PTR by GILMORE, GRACE                                |       |        |  |
| 07:57          | REBOUND (OFF) by ZARS, EVAN                                  |       |        |  |
| 07:56          | GOOD! LAYUP by ZARS, EVAN                                    | 43-29 | H 14   |  |
| 07:39          |  |       |        | MISSED 3PTR by THEUNINCK, LINDSEY        |
| 07:34          | REBOUND (DEF) by ZARS, EVAN                                  |       |        |  |
| 07:23          | MISSED LAYUP by GILMORE, GRACE                               |       |        |  |
| 07:23          |  |       |        | BLOCK by LARSON, TAGYN                   |
| 07:23<br>07:19 |  |       |        |  |
| 07:19          | MISSED LAYUP by KAUFMANN, OLIVIA                             |       |        |  |
| 07:13          |  |       |        | BLOCK by IRWIN, TYLEE                    |
| 07:13          | REBOUND (OFF) by KAUFMANN, OLIVIA<br>SUB OUT: GILMORE, GRACE |       |        |  |
| 07:12          | SUB IN: PRYOR, SAM   |       |        |  |
| 07:08          | MISSED 3PTR by KAUFMANN, OLIVIA                              |       |        |  |
| 07:03          |  |       |        | REBOUND (DEF) by BURCKHARD, PAITON       |
| 06:56          |  |       |        | MISSED LAYUP by THEUNINCK, LINDSEY       |
| 06:51          | REBOUND (DEF) by PRYOR, SAM                                  |       |        |  |
| 06:43          | GOOD! 3PTR by PRYOR, SAM                                     | 43-32 | H 11   |  |
| 06:43          | ASSIST by FLORES, CARLA                                      |       |        |  |
| 06:21          |  |       |        | TURNOVER (TRAVEL) by LARSON, TAGYN       |
| 06:21          |  |       |        | SUB OUT: LARSON, TAGYN                   |
| 06:21          |  |       |        | SUB IN: BULTSMA, MEGAN                   |
| 06:11          | GOOD! 3PTR by PRYOR, SAM                                     | 43-35 | H 8    |  |
| 06:11          | ASSIST by KAUFMANN, OLIVIA                                   |       |        |  |
| 05:49          |  |       |        | TURNOVER (BADPASS) by THEUNINCK, LINDSEY |
| 05:34          | MISSED JUMPER by FLORES, CARLA                               |       |        |  |
| 05:32          | REBOUND (OFF) by ZARS, EVAN                                  |       |        |  |
| 05:32          | MISSED 3PTR by KAUFMANN, OLIVIA                              |       |        |  |
| 05:32          |  |       |        | REBOUND (DEF) by BURCKHARD, PAITON       |
| 05:15          |  | 45-35 | H 10   | GOOD! LAYUP by IRWIN, TYLEE              |
| 04:58          | TURNOVER (BADPASS) by KAUFMANN, OLIVIA                       |       |        |  |
| 04:58          |  |       |        | STEAL by BURCKHARD, PAITON               |
| 04:50          |  |       |        | MISSED JUMPER by IRWIN, TYLEE            |
| 04:47          | REBOUND (DEF) by KAUFMANN, OLIVIA                            |       |        |  |
| 04:16          | GOOD! LAYUP by NICHOLS, DANNI                                | 45-37 | H 8    |  |
| 03:57          | FOUL (PERSONAL) by KAUFMANN, OLIVIA                          |       |        |  |
| 03:57          |  |       |        |  |
| 03:57          |  |       |        | SUB OUT: IRWIN, TYLEE                    |
| 03:57          |  |       |        | SUB OUT: BURCKHARD, PAITON               |
| 03:57          |  |       |        | SUB IN: LARSON, TAGYN                    |
| 03:57          |  |       |        | SUB IN: STAPLETON, SYDNEY                |
| 03:57          | SUB OUT: NICHOLS, DANNI                                      |       |        |  |
| 03:57          | SUB OUT: ZARS, EVAN  |       |        |  |
| 03:57          | SUB IN: DINS, ALISSA   |       |        |  |
| 03:57          | SUB IN: LUTZ, ELIZABETH                                      | 40.07 | 110    |  |
| 03:57          |  | 46-37 | H 9    | GOOD! FT by CASCIO JENSEN, RYLIE         |

| Time  | VISITORS: Western III.                | Score | Margin | HOME: South Dakota St.                      |
|-------|---------------------------------------|-------|--------|---|
| 03:57 |                                       | 47-37 | H 10   | GOOD! FT by CASCIO JENSEN, RYLIE            |
| 03:45 | TURNOVER (BADPASS) by PRYOR, SAM      |       |        |   |
| 03:45 |                                       |       |        | STEAL by CASCIO JENSEN, RYLIE               |
| 03:34 |                                       |       |        | MISSED 3PTR by STAPLETON, SYDNEY            |
| 03:31 |                                       |       |        | REBOUND (OFF) by LARSON, TAGYN              |
| 03:16 |                                       | 49-37 | H 12   | GOOD! LAYUP by LARSON, TAGYN                |
| 03:16 |                                       |       |        | ASSIST by CASCIO JENSEN, RYLIE              |
| 02:59 | TURNOVER (BADPASS) by LUTZ, ELIZABETH |       |        |   |
| 02:59 |                                       |       |        | STEAL by STAPLETON, SYDNEY                  |
| 02:54 |                                       | 51-37 | H 14   | GOOD! LAYUP by LARSON, TAGYN [FB]           |
| 02:54 |                                       |       |        | ASSIST by STAPLETON, SYDNEY                 |
| 02:37 | GOOD! LAYUP by DINS, ALISSA [PNT]     | 51-39 | H 12   |   |
| 02:11 |                                       | 53-39 | H 14   | GOOD! LAYUP by CASCIO JENSEN, RYLIE [PNT]   |
| 02:01 | MISSED 3PTR by DINS, ALISSA           |       |        |   |
| 01:57 |                                       |       |        | REBOUND (DEF) by STAPLETON, SYDNEY          |
| 01:53 |                                       |       |        | MISSED LAYUP by STAPLETON, SYDNEY           |
| 01:49 | REBOUND (DEF) by KAUFMANN, OLIVIA     |       |        |   |
| 01:40 | MISSED 3PTR by PRYOR, SAM             |       |        |   |
| 01:39 |                                       |       |        | REBOUND (DEF) by TEAM                       |
| 01:39 | SUB OUT: FLORES, CARLA                |       |        |   |
| 01:39 | SUB OUT: LUTZ, ELIZABETH              |       |        |   |
| 01:39 | SUB IN: NICHOLS, DANNI                |       |        |   |
| 01:39 | SUB IN: GILMORE, GRACE                |       |        |   |
| 01:19 |                                       |       |        | MISSED JUMPER by LARSON, TAGYN              |
| 01:17 |                                       |       |        | REBOUND (OFF) by BULTSMA, MEGAN             |
| 01:17 | FOUL (PERSONAL) by PRYOR, SAM         |       |        |   |
| 01:17 |                                       | 54-39 | H 15   | GOOD! FT by BULTSMA, MEGAN                  |
| 01:17 |                                       | 55-39 | H 16   | GOOD! FT by BULTSMA, MEGAN                  |
| 00:49 | TURNOVER (BADPASS) by GILMORE, GRACE  |       |        |   |
| 00:49 |                                       |       |        | STEAL by CASCIO JENSEN, RYLIE               |
| 00:44 |                                       |       |        | TURNOVER (LOSTBALL) by CASCIO JENSEN, RYLIE |
| 00:44 | SUB OUT: DINS, ALISSA                 |       |        |   |
| 00:44 | SUB IN: ZARS, EVAN                    |       |        |   |
| 00:37 | MISSED LAYUP by KAUFMANN, OLIVIA      |       |        |   |
| 00:35 | REBOUND (OFF) by NICHOLS, DANNI       |       |        |   |
| 00:35 |                                       |       |        | FOUL (PERSONAL) by CASCIO JENSEN, RYLIE     |
| 00:32 |                                       |       |        | FOUL (PERSONAL) by LARSON, TAGYN            |
| 00:32 | SUB OUT: KAUFMANN, OLIVIA             |       |        |   |
| 00:32 | SUB OUT: PRYOR, SAM                   |       |        |   |
| 00:32 | SUB IN: LUTZ, ELIZABETH               |       |        |   |
| 00:32 | SUB IN: GUIDINGER, JINDA              |       |        |   |
| 00:32 | MISSED FT by GILMORE, GRACE           |       |        |   |
| 00:32 | REBOUND (OFF) by TEAM                 |       |        |   |
| 00:31 | MISSED FT by GILMORE, GRACE           |       |        |   |
| 00:29 |                                       |       |        | REBOUND (DEF) by BULTSMA, MEGAN             |
| 00:04 |                                       | 58-39 | H 19   | GOOD! 3PTR by STAPLETON, SYDNEY             |
| 00:04 |                                       |       |        | ASSIST by CASCIO JENSEN, RYLIE              |

| Western | III. 39, | South | Dakota | St. 58 |
|---------|----------|-------|--------|--------|
|---------|----------|-------|--------|--------|

| Points from (This Period) | WIU | SDS |
|---------------------------|-----|-----|
| In the Paint              | 8   | 10  |
| Off Turns                 | 3   | 4   |
| 2nd Chance                | 2   | 4   |
| Fast Break                | 0   | 2   |
| Bench                     | 8   | 5   |

#### Official Box Score Western III. vs South Dakota St. Fourth Quarter Statistics Only January 04, 2020 at Frost Arena - Brookings, S.D.



#### Western III. 6

|       |                   |   | Pts | FG   | 3FG | FT  | OR | DR | TR | PF | A | то | Blk | Stl | Min | +/- |
|-------|-------------------|---|-----|------|-----|-----|----|----|----|----|---|----|-----|-----|-----|-----|
| 00 FI | LORES, CARLA      | G | 0   | 0-2  | 0-0 | 0-2 | 2  | 0  | 2  | 1  | 0 | 0  | 0   | 0   | 5   | -2  |
| 04 N  | IICHOLS, DANNI    | G | 0   | 0-1  | 0-0 | 0-0 | 0  | 0  | 0  | 0  | 0 | 0  | 0   | 0   | 3   | -5  |
| 13 K  | AUFMANN, OLIVIA   | G | 0   | 0-0  | 0-0 | 0-0 | 1  | 0  | 1  | 0  | 1 | 2  | 0   | 1   | 7   | -7  |
| 21 G  | GILMORE, GRACE    | G | 3   | 1-3  | 0-1 | 1-2 | 0  | 0  | 0  | 0  | 0 | 0  | 0   | 0   | 5   | -8  |
| 54 Z  | ARS, EVAN         | F | 0   | 0-1  | 0-0 | 0-0 | 0  | 0  | 0  | 1  | 0 | 0  | 0   | 0   | 2   | -2  |
| 03 D  | DINS, ALISSA      | F | 0   | 0-1  | 0-0 | 0-2 | 2  | 2  | 4  | 2  | 0 | 0  | 0   | 1   | 8   | -9  |
| 10 C  | OURIER, PAYTON    | G | 0   | 0-0  | 0-0 | 0-0 | 0  | 0  | 0  | 0  | 0 | 0  | 0   | 0   | 2   | -4  |
| 14 LU | UTZ, ELIZABETH    | G | 0   | 0-0  | 0-0 | 0-0 | 0  | 1  | 1  | 0  | 0 | 0  | 0   | 0   | 3   | -4  |
| 22 R  | ROGERS, MACKENZIE | G | 0   | 0-2  | 0-2 | 0-0 | 0  | 0  | 0  | 0  | 0 | 1  | 0   | 0   | 5   | -3  |
| 33 G  | SUIDINGER, JINDA  | F | 0   | 0-6  | 0-3 | 0-0 | 1  | 0  | 1  | 0  | 0 | 0  | 0   | 1   | 6   | -11 |
| 34 P  | PRYOR, SAM        | G | 3   | 1-2  | 1-2 | 0-0 | 0  | 0  | 0  | 0  | 0 | 1  | 0   | 0   | 4   | 0   |
| TI    | EAM               |   |     |      |     |     | 3  | 2  | 5  | 0  |   | 1  |     |     |     |     |
| T     | OTALS             |   | 6   | 2-18 | 1-8 | 1-6 | 9  | 5  | 14 | 4  | 1 | 5  | 0   | 3   | 50  |     |

| Shooting By Period<br><b>Period</b> | FG    | FG%   | 3FG  | 3FG%  | FT   | FT%   | Deadball Rebounds: 5,0 |
|-------------------------------------|-------|-------|------|-------|------|-------|------------------------|
| Game                                | 16-70 | 22.9% | 9-37 | 24.3% | 4-13 | 30.8% |                        |

#### South Dakota St. 17

| No. | Player               | S | Pts | FG   | 3FG | FT  | OR | DR | TR | PF | Α | TO | Blk | Stl | Min | +/- |
|-----|----------------------|---|-----|------|-----|-----|----|----|----|----|---|----|-----|-----|-----|-----|
| 02  | CASCIO JENSEN, RYLIE | G | 5   | 2-2  | 1-1 | 0-0 | 0  | 0  | 0  | 1  | 0 | 0  | 0   | 0   | 5   | 5   |
| 03  | THEUNINCK, LINDSEY   | G | 3   | 1-2  | 1-1 | 0-0 | 0  | 0  | 0  | 0  | 0 | 1  | 0   | 1   | 7   | 7   |
| 21  | IRWIN, TYLEE         | G | 0   | 0-0  | 0-0 | 0-0 | 1  | 0  | 1  | 0  | 0 | 1  | 0   | 0   | 4   | 7   |
| 24  | LARSON, TAGYN        | F | 3   | 1-1  | 1-1 | 0-0 | 0  | 1  | 1  | 2  | 0 | 0  | 1   | 0   | 5   | 5   |
| 33  | BURCKHARD, PAITON    | F | 0   | 0-0  | 0-0 | 0-0 | 0  | 2  | 2  | 1  | 2 | 0  | 1   | 0   | 5   | 8   |
| 10  | RONGISCH, LAUREN     | G | 0   | 0-2  | 0-1 | 0-0 | 0  | 0  | 0  | 0  | 0 | 0  | 0   | 0   | 3   | 4   |
| 30  | FERRAND, JORDAN      | F | 2   | 1-2  | 0-1 | 0-0 | 0  | 1  | 1  | 0  | 0 | 0  | 1   | 1   | 5   | 6   |
| 35  | STAPLETON, SYDNEY    | G | 0   | 0-1  | 0-1 | 0-0 | 0  | 3  | 3  | 0  | 1 | 1  | 0   | 1   | 8   | 6   |
| 50  | BULTSMA, MEGAN       | С | 2   | 0-2  | 0-0 | 2-2 | 1  | 1  | 2  | 1  | 0 | 1  | 1   | 0   | 5   | 3   |
| 52  | HIRSCHMAN, ADDISON   | С | 2   | 0-0  | 0-0 | 2-2 | 0  | 2  | 2  | 0  | 0 | 1  | 0   | 0   | 3   | 4   |
|     | TEAM                 |   |     |      |     |     | 0  | 0  | 0  | 0  |   | 0  |     |     |     |     |
|     | TOTALS               |   | 17  | 5-12 | 3-6 | 4-4 | 2  | 10 | 12 | 5  | 3 | 5  | 4   | 3   | 50  |     |
|     |                      |   |     |      |     |     |    |    |    |    |   |    |     |     |     |     |

| Shooting By Period<br><b>Period</b> | FG    | FG%   | 3FG  | 3FG%  | FT    | FT%   | Deadball Rebounds: 1,0 |
|-------------------------------------|-------|-------|------|-------|-------|-------|------------------------|
| Game                                | 24-57 | 42.1% | 9-21 | 42.9% | 18-20 | 90.0% |                        |

| Game Notes:                                    | Score | 1st | 2nd | 3rd | 4th | TOT | Points from (This Period) | WIU | SDS |
|--|-------|-----|-----|-----|-----|-----|---------------------------|-----|-----|
| Officials: Marty Cook, Zac Brost, John Garrow  | WIU   | 12  | 9   | 18  | 6   | 45  | In the Paint              | 2   | 4   |
| Attendance: 2020                               | SDS   | 20  | 12  | 26  | 17  | 75  | Off Turns                 | 2   | 5   |
| Start Time: 03:05 PM ET                        |       |     |     |     |     |     | 2nd Chance                | 0   | 0   |
| End Time: 04:46 PM ET                          |       |     |     |     |     |     | Fast Break                | 0   | 2   |
| Game Duration: <b>1:40</b><br>Conference Game; |       |     |     |     |     |     | Bench                     | 3   | 6   |

#### Official Play-By-Play Western III. vs South Dakota St. Fourth Quarter January 04, 2020 at Frost Arena - Brookings, S.D.



#### Period 4

Starters: Western III.: 00 FLORES, CARLA (G); 4 NICHOLS, DANNI (G); 13 KAUFMANN, OLIVIA (G); 21 GILMORE, GRACE (G); 54 ZARS, EVAN (F); South Dakota St.: 2 CASCIO JENSEN, RYLIE (G); 3 THEUNINCK, LINDSEY (G); 21 IRWIN, TYLEE (G); 24 LARSON, TAGYN (F); 33 BURCKHARD, PAITON (F);

| Time           | VISITORS: Western III.   | Score | Margin | HOME: South Dakota St.                          |
|----------------|--|-------|--------|---|
| 10:00          |  |       |        | SUB OUT: CASCIO JENSEN, RYLIE                   |
| 10:00          |  |       |        | SUB OUT: LARSON, TAGYN                          |
| 10:00          |  |       |        | SUB OUT: BULTSMA, MEGAN                         |
| 10:00<br>10:00 |  |       |        | SUB IN: IRWIN, TYLEE<br>SUB IN: FERRAND, JORDAN |
| 10:00          |  |       |        | SUB IN: BURCKHARD, PAITON                       |
| 10:00          | SUB OUT: LUTZ, ELIZABETH   |       |        |   |
| 10:00          | SUB IN: KAUFMANN, OLIVIA   |       |        |   |
| 09:50          |  |       |        | TURNOVER (BADPASS) by IRWIN, TYLEE              |
| 09:50          | STEAL by GUIDINGER, JINDA  |       |        |   |
| 09:34          | MISSED LAYUP by GUIDINGER, JINDA                                   |       |        |   |
| 09:32          |  |       |        | REBOUND (DEF) by BURCKHARD, PAITON              |
| 09:27          |  |       |        | TURNOVER (BADPASS) by THEUNINCK, LINDSEY        |
| 09:27          | STEAL by KAUFMANN, OLIVIA  |       |        |   |
| 09:17          | MISSED JUMPER by ZARS, EVAN  |       |        |   |
| 09:14          |  |       |        | REBOUND (DEF) by BURCKHARD, PAITON              |
| 08:56          |  |       |        | MISSED 3PTR by FERRAND, JORDAN                  |
| 08:53          |  |       |        | REBOUND (OFF) by IRWIN, TYLEE                   |
| 08:53<br>08:53 | FOUL (PERSONAL) by ZARS, EVAN                                      |       |        |   |
| 08:53          | REBOUND (DEF) by TEAM  |       |        | MISSED 3PTR by STAPLETON, SYDNEY                |
| 08:37          | MISSED 3PTR by GUIDINGER, JINDA                                    |       |        |   |
| 08:30          | REBOUND (OFF) by KAUFMANN, OLIVIA                                  |       |        |   |
| 08:29          | TURNOVER (LOSTBALL) by KAUFMANN, OLIVIA                            |       |        |   |
| 08:29          |  |       |        | STEAL by STAPLETON, SYDNEY                      |
| 08:25          |  | 60-39 | H 21   | GOOD! LAYUP by FERRAND, JORDAN [FB]             |
| 08:25          |  |       |        | ASSIST by STAPLETON, SYDNEY                     |
| 08:03          |  |       |        | FOUL (PERSONAL) by BURCKHARD, PAITON            |
| 08:03          |  |       |        | SUB OUT: FERRAND, JORDAN                        |
| 08:03          |  |       |        | SUB OUT: STAPLETON, SYDNEY                      |
| 08:03          |  |       |        | SUB IN: CASCIO JENSEN, RYLIE                    |
| 08:03          |  |       |        | SUB IN: LARSON, TAGYN                           |
| 08:03          | SUB OUT: ZARS, EVAN  |       |        |   |
| 08:03          | SUB IN: DINS, ALISSA   |       |        |   |
| 07:52<br>07:44 | MISSED 3PTR by GILMORE, GRACE<br>REBOUND (OFF) by GUIDINGER, JINDA |       |        |   |
| 07:31          | MISSED LAYUP by NICHOLS, DANNI                                     |       |        |   |
| 07:27          | REBOUND (OFF) by DINS, ALISSA                                      |       |        |   |
| 07:21          | TURNOVER (LOSTBALL) by KAUFMANN, OLIVIA                            |       |        |   |
| 07:21          |  |       |        | STEAL by THEUNINCK, LINDSEY                     |
| 07:09          |  | 63-39 | H 24   | GOOD! 3PTR by THEUNINCK, LINDSEY                |
| 07:09          |  |       |        | ASSIST by BURCKHARD, PAITON                     |
| 06:59          |  |       |        | FOUL (PERSONAL) by LARSON, TAGYN                |
| 06:59          | SUB OUT: NICHOLS, DANNI  |       |        |   |
| 06:59          | SUB IN: FLORES, CARLA  |       |        |   |
| 06:59          | GOOD! FT by GILMORE, GRACE   | 63-40 | H 23   |   |
| 06:58          | MISSED FT by GILMORE, GRACE  |       |        |   |
| 06:56          |  |       |        | REBOUND (DEF) by LARSON, TAGYN                  |
| 06:37          |  | 66-40 | H 26   | GOOD! 3PTR by CASCIO JENSEN, RYLIE              |
| 06:22<br>06:22 | MISSED LAYUP by GILMORE, GRACE                                     |       |        |   |
| 06:22          | REBOUND (OFF) by TEAM  |       |        | BLOCK by BURCKHARD, PAITON                      |
| 06:22          |  |       |        | SUB OUT: IRWIN, TYLEE                           |
| 06:22          |  |       |        | SUB IN: STAPLETON, SYDNEY                       |
| 06:06          | MISSED LAYUP by GUIDINGER, JINDA                                   |       |        |   |
| 06:06          |  |       |        | BLOCK by LARSON, TAGYN                          |
| 06:06          | REBOUND (OFF) by TEAM  |       |        |   |
| 06:06          | TURNOVER (SHOTCLOCK) by TEAM                                       |       |        |   |
| 05:53          |  |       |        | TURNOVER (BADPASS) by STAPLETON, SYDNEY         |
| 05:53          | SUB OUT: GUIDINGER, JINDA  |       |        |   |
| 05:53          | SUB IN: PRYOR, SAM   |       |        |   |
| 05:43          | GOOD! JUMPER by GILMORE, GRACE [PNT]                               | 66-42 | H 24   |   |
| 05:28          |  | 69-42 | H 27   | GOOD! 3PTR by LARSON, TAGYN                     |
| 05:28          |  |       |        | ASSIST by BURCKHARD, PAITON                     |
| 05:15          | MISSED JUMPER by FLORES, CARLA                                     |       |        |   |
| 05:11          |  |       |        | REBOUND (DEF) by STAPLETON, SYDNEY              |
| 05:06          |  |       |        | MISSED LAYUP by THEUNINCK, LINDSEY              |
| 05:02<br>04:49 | REBOUND (DEF) by DINS, ALISSA                                      |       |        |   |
|                |  |       |        | FOUL (PERSONAL) by LARSON, TAGYN                |

| Time           | VISITORS: Western III.                                | Score | Margin | HOME: South Dakota St.                    |
|----------------|---|-------|--------|---|
| 04:49          |   |       |        | SUB OUT: BURCKHARD, PAITON                |
| 04:49          |   |       |        | SUB IN: BULTSMA, MEGAN                    |
| 04:49<br>04:49 | SUB OUT: GILMORE, GRACE                               |       |        |   |
| 04:49          | SUB IN: ROGERS, MACKENZIE<br>GOOD! 3PTR by PRYOR, SAM | 69-45 | H 24   |   |
| 04:42          | ASSIST by KAUFMANN, OLIVIA                            | 03-43 | 1124   |   |
| 04:21          |   |       |        | MISSED JUMPER by BULTSMA, MEGAN           |
| 04:18          | REBOUND (DEF) by DINS, ALISSA                         |       |        |   |
| 04:04          | MISSED 3PTR by PRYOR, SAM                             |       |        |   |
| 04:02          | REBOUND (OFF) by DINS, ALISSA                         |       |        |   |
| 04:02          |   |       |        | FOUL (PERSONAL) by BULTSMA, MEGAN         |
| 04:02          | MISSED FT by DINS, ALISSA                             |       |        |   |
| 04:02          | REBOUND (OFF) by TEAM                                 |       |        |   |
| 04:01          | MISSED FT by DINS, ALISSA                             |       |        |   |
| 03:59          |   |       |        | REBOUND (DEF) by STAPLETON, SYDNEY        |
| 03:41          |   | 71-45 | H 26   | GOOD! LAYUP by CASCIO JENSEN, RYLIE [PNT] |
| 03:21          | MISSED JUMPER by FLORES, CARLA                        |       |        |   |
| 03:18          | REBOUND (OFF) by FLORES, CARLA                        |       |        |   |
| 03:15          | MISSED 3PTR by ROGERS, MACKENZIE                      |       |        |   |
| 03:12          | REBOUND (OFF) by FLORES, CARLA                        |       |        |   |
| 03:01          |   |       |        | FOUL (PERSONAL) by CASCIO JENSEN, RYLIE   |
| 03:01          |   |       |        | SUB OUT: CASCIO JENSEN, RYLIE             |
| 03:01          |   |       |        | SUB OUT: THEUNINCK, LINDSEY               |
| 03:01          |   |       |        | SUB OUT: LARSON, TAGYN                    |
| 03:01          |   |       |        | SUB IN: RONGISCH, LAUREN                  |
| 03:01          |   |       |        | SUB IN: FERRAND, JORDAN                   |
| 03:01          |   |       |        | SUB IN: HIRSCHMAN, ADDISON                |
| 03:01          | SUB OUT: KAUFMANN, OLIVIA                             |       |        |   |
| 03:01          | SUB IN: LUTZ, ELIZABETH                               |       |        |   |
| 03:01          | MISSED FT by FLORES, CARLA                            |       |        |   |
| 03:01          | REBOUND (OFF) by TEAM                                 |       |        |   |
| 03:01          | MISSED FT by FLORES, CARLA                            |       |        |   |
| 02:47          |   |       |        | REBOUND (DEF) by STAPLETON, SYDNEY        |
| 02:31          |   |       |        | MISSED JUMPER by RONGISCH, LAUREN         |
| 02:29          |   |       |        | REBOUND (OFF) by BULTSMA, MEGAN           |
| 02:28          |   |       |        | MISSED LAYUP by BULTSMA, MEGAN            |
| 02:25          | REBOUND (DEF) by LUTZ, ELIZABETH                      |       |        |   |
| 02:23          | TURNOVER (BADPASS) by PRYOR, SAM                      |       |        |   |
| 02:23          |   |       |        | STEAL by FERRAND, JORDAN                  |
| 02:21          | FOUL (PERSONAL) by DINS, ALISSA                       |       |        |   |
| 02:12          |   |       |        | MISSED 3PTR by RONGISCH, LAUREN           |
| 02:11          | REBOUND (DEF) by TEAM                                 |       |        |   |
| 02:11          | SUB OUT: PRYOR, SAM<br>SUB IN: GUIDINGER, JINDA       |       |        |   |
| 02:02          | MISSED 3PTR by ROGERS, MACKENZIE                      |       |        |   |
| 02:02          | WISSED SPITCES NOCENS, WACKENZIE                      |       |        | REBOUND (DEF) by HIRSCHMAN, ADDISON       |
| 01:47          | FOUL (PERSONAL) by FLORES, CARLA                      |       |        | REBOUND (DEI ) BY THINGCHIMAN, ADDISON    |
| 01:47          | SUB OUT: FLORES, CARLA                                |       |        |   |
| 01:47          | SUB IN: COURIER, PAYTON                               |       |        |   |
| 01:47          |   | 72-45 | H 27   | GOOD! FT by HIRSCHMAN, ADDISON            |
| 01:47          |   | 73-45 | H 28   | GOOD! FT by HIRSCHMAN, ADDISON            |
| 01:26          | MISSED 3PTR by GUIDINGER, JINDA                       | 10+0  |        |   |
| 01:23          |   |       |        | REBOUND (DEF) by FERRAND, JORDAN          |
| 01:09          | FOUL (PERSONAL) by DINS, ALISSA                       |       |        |   |
| 01:09          |   | 74-45 | H 29   | GOOD! FT by BULTSMA, MEGAN                |
| 01:09          |   | 75-45 | H 30   | GOOD! FT by BULTSMA, MEGAN                |
| 00:55          | TURNOVER (LOSTBALL) by ROGERS, MACKENZIE              |       |        |   |
| 00:43          |   |       |        | TURNOVER (LOSTBALL) by HIRSCHMAN, ADDISON |
| 00:43          | STEAL by DINS, ALISSA                                 |       |        |   |
| 00:26          | MISSED JUMPER by DINS, ALISSA                         |       |        |   |
| 00:26          |   |       |        | BLOCK by BULTSMA, MEGAN                   |
| 00:23          |   |       |        | TURNOVER (BADPASS) by BULTSMA, MEGAN      |
| 00:22          |   |       |        | REBOUND (DEF) by BULTSMA, MEGAN           |
| 00:13          | MISSED 3PTR by GUIDINGER, JINDA                       |       |        |   |
| 00:13          |   |       |        | BLOCK by FERRAND, JORDAN                  |
| 00:13          | REBOUND (OFF) by TEAM                                 |       |        |   |
| 00:09          | MISSED JUMPER by GUIDINGER, JINDA                     |       |        |   |
|                | · · ·   |       |        | REBOUND (DEF) by HIRSCHMAN, ADDISON       |

#### Western III. 45, South Dakota St. 75

| Points from (This Period) | WIU | SDS |
|---------------------------|-----|-----|
| In the Paint              | 2   | 4   |
| Off Turns                 | 2   | 5   |
| 2nd Chance                | 0   | 0   |
| Fast Break                | 0   | 2   |
| Bench                     | 3   | 6   |

#### Official Scoring/Possession Reference Chart Western III. vs South Dakota St. Period 1 January 04, 2020 at Frost Arena - Brookings, S.D.



#### Period 1

| Time  | VISITORS: Western III.                 | Score | Margin | HOME: South Dakota St.                 |
|-------|--|-------|--------|--|
| 09:32 | GOOD! JUMPER by KAUFMANN, OLIVIA [PNT] | 0-2   | V 2    |  |
| 09:14 |  | 2-2   | Т      | GOOD! LAYUP by BURCKHARD, PAITON [PNT] |
| 08:45 | GOOD! FT by KAUFMANN, OLIVIA           | 2-3   | V 1    |  |
| 08:24 |  | 5-3   | H 2    | GOOD! 3PTR by LARSON, TAGYN            |
| 08:03 | GOOD! 3PTR by NICHOLS, DANNI           | 5-6   | V 1    |  |
| 06:28 |  | 6-6   | Т      | GOOD! FT by BURCKHARD, PAITON [FB]     |
| 06:28 |  | 7-6   | H 1    | GOOD! FT by BURCKHARD, PAITON [FB]     |
| 05:32 |  | 8-6   | H 2    | GOOD! FT by LARSON, TAGYN              |
| 05:32 |  | 9-6   | Н 3    | GOOD! FT by LARSON, TAGYN              |
| 04:57 |  | 11-6  | H 5    | GOOD! JUMPER by LARSON, TAGYN          |
| 04:22 |  | 13-6  | H 7    | GOOD! LAYUP by BULTSMA, MEGAN [PNT]    |
| 03:18 |  | 15-6  | Н9     | GOOD! LAYUP by BULTSMA, MEGAN          |
| 02:41 |  | 16-6  | H 10   | GOOD! FT by BULTSMA, MEGAN             |
| 02:41 |  | 17-6  | H 11   | GOOD! FT by BULTSMA, MEGAN             |
| 01:45 | GOOD! 3PTR by KAUFMANN, OLIVIA         | 17-9  | H 8    |  |
| 00:51 | GOOD! 3PTR by PRYOR, SAM               | 17-12 | H 5    |  |
| 00:27 |  | 20-12 | H 8    | GOOD! 3PTR by STAPLETON, SYDNEY        |

Western III. 12, South Dakota St. 20

### Official Scoring/Possession Reference Chart Western III. vs South Dakota St. Period 2 January 04, 2020 at Frost Arena - Brookings, S.D.



### Period 2

| Time  | VISITORS: Western III.        | Score | Margin | HOME: South Dakota St.                    |
|-------|-------------------------------|-------|--------|---|
| 09:46 | GOOD! 3PTR by GILMORE, GRACE  | 20-15 | H 5    |   |
| 08:12 |                               | 22-15 | H 7    | GOOD! LAYUP by BURCKHARD, PAITON          |
| 05:55 |                               | 24-15 | H 9    | GOOD! JUMPER by BURCKHARD, PAITON [PNT]   |
| 05:31 | GOOD! LAYUP by NICHOLS, DANNI | 24-17 | H 7    |   |
| 05:31 | GOOD! FT by NICHOLS, DANNI    | 24-18 | H 6    |   |
| 03:30 |                               | 26-18 | H 8    | GOOD! LAYUP by FERRAND, JORDAN            |
| 02:44 |                               | 28-18 | H 10   | GOOD! LAYUP by CASCIO JENSEN, RYLIE [PNT] |
| 02:32 | GOOD! 3PTR by LUTZ, ELIZABETH | 28-21 | H 7    |   |
| 02:00 |                               | 29-21 | H 8    | GOOD! FT by LARSON, TAGYN                 |
| 02:00 |                               | 30-21 | H 9    | GOOD! FT by LARSON, TAGYN                 |
| 01:06 |                               | 31-21 | H 10   | GOOD! FT by LARSON, TAGYN [FB]            |
| 01:06 |                               | 32-21 | H 11   | GOOD! FT by LARSON, TAGYN [FB]            |

Western III. 21, South Dakota St. 32

#### Official Scoring/Possession Reference Chart Western III. vs South Dakota St. Period 3 January 04, 2020 at Frost Arena - Brookings, S.D.



#### Period 3

| Time  | VISITORS: Western III.            | Score | Margin | HOME: South Dakota St.                    |
|-------|-----------------------------------|-------|--------|---|
| 09:51 |                                   | 35-21 | H 14   | GOOD! 3PTR by IRWIN, TYLEE                |
| 09:30 | GOOD! FT by NICHOLS, DANNI        | 35-22 | H 13   |   |
| 09:19 |                                   | 38-22 | H 16   | GOOD! 3PTR by IRWIN, TYLEE                |
| 09:03 | GOOD! 3PTR by FLORES, CARLA       | 38-25 | H 13   |   |
| 08:36 |                                   | 41-25 | H 16   | GOOD! 3PTR by LARSON, TAGYN               |
| 08:21 | GOOD! LAYUP by GILMORE, GRACE     | 41-27 | H 14   |   |
| 08:09 |                                   | 43-27 | H 16   | GOOD! LAYUP by BURCKHARD, PAITON          |
| 07:56 | GOOD! LAYUP by ZARS, EVAN         | 43-29 | H 14   |   |
| 06:43 | GOOD! 3PTR by PRYOR, SAM          | 43-32 | H 11   |   |
| 06:11 | GOOD! 3PTR by PRYOR, SAM          | 43-35 | H 8    |   |
| 05:15 |                                   | 45-35 | H 10   | GOOD! LAYUP by IRWIN, TYLEE               |
| 04:16 | GOOD! LAYUP by NICHOLS, DANNI     | 45-37 | H 8    |   |
| 03:57 |                                   | 46-37 | Н9     | GOOD! FT by CASCIO JENSEN, RYLIE          |
| 03:57 |                                   | 47-37 | H 10   | GOOD! FT by CASCIO JENSEN, RYLIE          |
| 03:16 |                                   | 49-37 | H 12   | GOOD! LAYUP by LARSON, TAGYN              |
| 02:54 |                                   | 51-37 | H 14   | GOOD! LAYUP by LARSON, TAGYN [FB]         |
| 02:37 | GOOD! LAYUP by DINS, ALISSA [PNT] | 51-39 | H 12   |   |
| 02:11 |                                   | 53-39 | H 14   | GOOD! LAYUP by CASCIO JENSEN, RYLIE [PNT] |
| 01:17 |                                   | 54-39 | H 15   | GOOD! FT by BULTSMA, MEGAN                |
| 01:17 |                                   | 55-39 | H 16   | GOOD! FT by BULTSMA, MEGAN                |
| 00:04 |                                   | 58-39 | H 19   | GOOD! 3PTR by STAPLETON, SYDNEY           |

Western III. 39, South Dakota St. 58

#### Official Scoring/Possession Reference Chart Western III. vs South Dakota St. Period 4 January 04, 2020 at Frost Arena - Brookings, S.D.



#### Period 4

Starters: Western III.: 00 FLORES, CARLA (G); 4 NICHOLS, DANNI (G); 13 KAUFMANN, OLIVIA (G); 21 GILMORE, GRACE (G); 54 ZARS, EVAN (F); South Dakota St.: 2 CASCIO JENSEN, RYLIE (G); 3 THEUNINCK, LINDSEY (G); 21 IRWIN, TYLEE (G); 24 LARSON, TAGYN (F); 33 BURCKHARD, PAITON (F);

| Time  | VISITORS: Western III.               | Score | Margin | HOME: South Dakota St.                    |
|-------|--------------------------------------|-------|--------|---|
| 08:25 |                                      | 60-39 | H 21   | GOOD! LAYUP by FERRAND, JORDAN [FB]       |
| 07:09 |                                      | 63-39 | H 24   | GOOD! 3PTR by THEUNINCK, LINDSEY          |
| 06:59 | GOOD! FT by GILMORE, GRACE           | 63-40 | H 23   |   |
| 06:37 |                                      | 66-40 | H 26   | GOOD! 3PTR by CASCIO JENSEN, RYLIE        |
| 05:43 | GOOD! JUMPER by GILMORE, GRACE [PNT] | 66-42 | H 24   |   |
| 05:28 |                                      | 69-42 | H 27   | GOOD! 3PTR by LARSON, TAGYN               |
| 04:42 | GOOD! 3PTR by PRYOR, SAM             | 69-45 | H 24   |   |
| 03:41 |                                      | 71-45 | H 26   | GOOD! LAYUP by CASCIO JENSEN, RYLIE [PNT] |
| 01:47 |                                      | 72-45 | H 27   | GOOD! FT by HIRSCHMAN, ADDISON            |
| 01:47 |                                      | 73-45 | H 28   | GOOD! FT by HIRSCHMAN, ADDISON            |
| 01:09 |                                      | 74-45 | H 29   | GOOD! FT by BULTSMA, MEGAN                |
| 01:09 |                                      | 75-45 | H 30   | GOOD! FT by BULTSMA, MEGAN                |

Western III. 45, South Dakota St. 75

# JACKAABBITS

#### Official Substitutions Log Western III. vs South Dakota St. Period 1 January 04, 2020 at Frost Arena - Brookings, S.D.

| 00 FLORES,CARLA 4 NICHOLS,DANNI 13 KAUFMANN,OLIVIA 21 GILMORE,GRACE 54 ZARS,EVAN |       |      | 2 CASCIO JENSEN,RYLIE<br>3 THEUNINCK,LINDSEY |
|--|-------|------|--|
| 13 KAUFMANN,OLIVIA<br>21 GILMORE,GRACE   |       |      | 3 THEUNINCK, LINDSEY                         |
| 21 GILMORE, GRACE  |       |      |  |
|  |       |      | 21 IRWIN, TYLEE                              |
|  |       |      | 24 LARSON, TAGYN                             |
| 34 ZARS, EVAN  |       |      | 33 BURCKHARD, PAITON                         |
|  | 05:22 | 6-9  | SUB OUT: IRWIN, TYLEE                        |
|  | 05:22 |      | SUB OUT: BURCKHARD, PAITON                   |
|  | 05:22 |      | SUB IN: STAPLETON, SYDNEY                    |
|  | 05:22 |      | SUB IN: BULTSMA, MEGAN                       |
|  | 04:47 | 6-11 | SUB OUT: THEUNINCK, LINDSEY                  |
|  | 04:47 |      | SUB IN: IRWIN, TYLEE                         |
| SUB OUT: 21 GILMORE, GRACE   | 03:57 | 6-13 |  |
| SUB OUT: 54 ZARS,EVAN  | 03:57 |      |  |
| SUB IN: 33 GUIDINGER, JINDA  | 03:57 |      |  |
| SUB IN: 34 PRYOR, SAM  | 03:57 |      |  |
| SUB OUT: 00 FLORES,CARLA   | 03:34 | 6-13 |  |
| SUB IN: 14 LUTZ,ELIZABETH  | 03:34 |      |  |
|  | 02:41 | 6-15 | SUB OUT: LARSON, TAGYN                       |
|  | 02:41 |      | SUB IN: BURCKHARD, PAITON                    |
|  | 01:19 | 9-17 | SUB OUT: CASCIO JENSEN, RYLIE                |
|  | 01:19 |      | SUB OUT: BULTSMA, MEGAN                      |
|  | 01:19 |      | SUB IN: THEUNINCK, LINDSEY                   |
|  | 01:19 |      | SUB IN: LARSON, TAGYN                        |
| SUB OUT: 4 NICHOLS, DANNI  | 01:19 |      |  |
| SUB IN: 21 GILMORE, GRACE  | 01:19 |      |  |

Western III. 12, South Dakota St. 20

# **Official Substitutions Log**



| Western III. vs South Dakota St.                  |
|---|
| Period 2  |
| January 04, 2020 at Frost Arena - Brookings, S.D. |

| VISITORS: Western III.       | Time  | Score | HOME: South Dakota St.       |
|------------------------------|-------|-------|------------------------------|
| 00 FLORES,CARLA              |       |       | 2 CASCIO JENSEN, RYLIE       |
| 4 NICHOLS, DANNI             |       |       | 3 THEUNINCK, LINDSEY         |
| 13 KAUFMANN, OLIVIA          |       |       | 21 IRWIN, TYLEE              |
| 21 GILMORE, GRACE            |       |       | 24 LARSON, TAGYN             |
| 54 ZARS,EVAN                 |       |       | 33 BURCKHARD, PAITON         |
|                              | 10:00 | -     | SUB OUT: STAPLETON, SYDNEY   |
|                              | 10:00 |       | SUB IN: CASCIO JENSEN, RYLIE |
|                              | 09:52 | -     | SUB OUT: THEUNINCK, LINDSEY  |
|                              | 09:52 |       | SUB IN: STAPLETON, SYDNEY    |
| SUB OUT: 33 GUIDINGER, JINDA | 08:44 | 15-20 |                              |
| SUB IN: 54 ZARS, EVAN        | 08:44 |       |                              |
| SUB OUT: 14 LUTZ, ELIZABETH  | 08:17 | 15-20 |                              |
| SUB IN: 00 FLORES, CARLA     | 08:17 |       |                              |
|                              | 06:18 | 15-22 | SUB OUT: IRWIN, TYLEE        |
|                              | 06:18 |       | SUB IN: FERRAND, JORDAN      |
| SUB OUT: 34 PRYOR, SAM       | 06:18 |       |                              |
| SUB IN: 4 NICHOLS, DANNI     | 06:18 |       |                              |
|                              | 06:00 | 15-22 | SUB OUT: LARSON, TAGYN       |
|                              | 06:00 |       | SUB IN: BULTSMA, MEGAN       |
| SUB OUT: 21 GILMORE, GRACE   | 06:00 |       |                              |
| SUB OUT: 54 ZARS,EVAN        | 06:00 |       |                              |
| SUB IN: 3 DINS, ALISSA       | 06:00 |       |                              |
| SUB IN: 14 LUTZ, ELIZABETH   | 06:00 |       |                              |
|                              | 02:16 | 21-28 | SUB OUT: BURCKHARD, PAITON   |
|                              | 02:16 |       | SUB OUT: STAPLETON, SYDNEY   |
|                              | 02:16 |       | SUB IN: IRWIN, TYLEE         |
|                              | 02:16 |       | SUB IN: LARSON, TAGYN        |
| SUB OUT: 4 NICHOLS, DANNI    | 02:16 |       |                              |
| SUB IN: 34 PRYOR, SAM        | 02:16 |       |                              |
|                              | 01:33 | 21-30 | SUB OUT: BULTSMA, MEGAN      |
|                              | 01:33 |       | SUB IN: BURCKHARD, PAITON    |
| SUB OUT: 00 FLORES, CARLA    | 01:06 | 21-30 |                              |
| SUB IN: 22 ROGERS, MACKENZIE | 01:06 |       |                              |

Western III. 21, South Dakota St. 32

#### **Official Substitutions Log** Western III. vs South Dakota St. Period 3 January 04, 2020 at Frost Arena - Brookings, S.D.



| January 04, 2020 at Flost Alena - Brookings, S.D.   |       |       |                            |  |  |
|---|-------|-------|----------------------------|--|--|
| VISITORS: Western III.  | Time  | Score | HOME: South Dakota St.     |  |  |
| 00 FLORES,CARLA   |       |       | 2 CASCIO JENSEN, RYLIE     |  |  |
| 4 NICHOLS, DANNI  |       |       | 3 THEUNINCK, LINDSEY       |  |  |
| 13 KAUFMANN, OLIVIA   |       |       | 21 IRWIN, TYLEE            |  |  |
| 21 GILMORE, GRACE   |       |       | 24 LARSON, TAGYN           |  |  |
| 54 ZARS,EVAN  |       |       | 33 BURCKHARD, PAITON       |  |  |
|   | 10:00 | -     | SUB OUT: FERRAND, JORDAN   |  |  |
|   | 10:00 |       | SUB IN: THEUNINCK, LINDSEY |  |  |
| SUB OUT: 3 DINS,ALISSA  | 10:00 |       |                            |  |  |
| SUB OUT: 14 LUTZ, ELIZABETH   | 10:00 |       |                            |  |  |
| SUB OUT: 22 ROGERS, MACKENZIE   | 10:00 |       |                            |  |  |
| SUB OUT: 34 PRYOR, SAM  | 10:00 |       |                            |  |  |
| SUB IN: 00 FLORES, CARLA  | 10:00 |       |                            |  |  |
| SUB IN: 4 NICHOLS, DANNI  | 10:00 |       |                            |  |  |
| SUB IN: 21 GILMORE, GRACE   | 10:00 |       |                            |  |  |
| SUB IN: 54 ZARS,EVAN  | 10:00 |       |                            |  |  |
| SUB OUT: 21 GILMORE, GRACE  | 07:12 | 29-43 |                            |  |  |
| SUB IN: 34 PRYOR, SAM   | 07:12 |       |                            |  |  |
|   | 06:21 | 32-43 | SUB OUT: LARSON, TAGYN     |  |  |
|   | 06:21 |       | SUB IN: BULTSMA, MEGAN     |  |  |
| i de la constancia de la c |       |       |                            |  |  |

| 06:21 |  | SUB IN: BULTSMA, MEGAN  |
|-------|--|---|
| 03:57 | 37-45  | SUB OUT: IRWIN, TYLEE   |
| 03:57 |  | SUB OUT: BURCKHARD, PAITON  |
| 03:57 |  | SUB IN: LARSON, TAGYN   |
| 03:57 |  | SUB IN: STAPLETON, SYDNEY   |
| 03:57 |  |   |
| 03:57 |  |   |
| 03:57 |  |   |
| 03:57 |  |   |
| 01:39 | 39-53  |   |
| 01:39 |  |   |
| 01:39 |  |   |
| 01:39 |  |   |
| 00:44 | 39-55  |   |
| 00:44 |  |   |
| 00:32 | 39-55  |   |
| 00:32 |  |   |
| 00:32 |  |   |
| 00:32 |  |   |
|       | 03:57<br>03:57<br>03:57<br>03:57<br>03:57<br>03:57<br>03:57<br>03:57<br>01:39<br>01:39<br>01:39<br>01:39<br>00:44<br>00:44<br>00:32<br>00:32 | 03:57         37-45           03:57         03:57           03:57         03:57           03:57         03:57           03:57         03:57           03:57         03:57           03:57         03:57           03:57         03:57           03:57         01:39           01:39         01:39           00:44         39-55           00:32         39-55 |

Western III. 39, South Dakota St. 58



#### Official Substitutions Log Western III. vs South Dakota St. Period 4 January 04, 2020 at Frost Arena - Brookings, S.D.

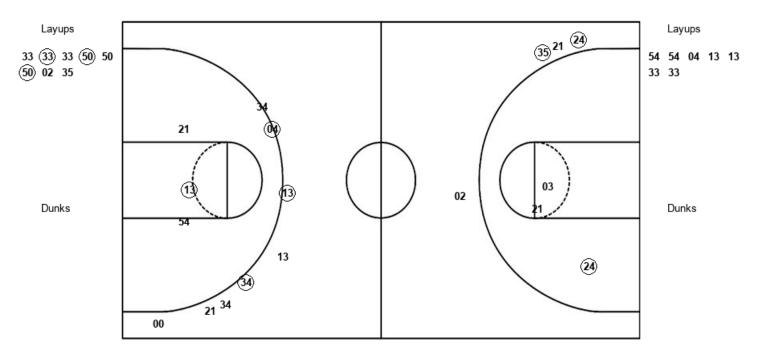
| VISITORS: Western III.                | Time  | Score | HOME: South Dakota St.        |
|---------------------------------------|-------|-------|-------------------------------|
| 00 FLORES,CARLA                       |       |       | 2 CASCIO JENSEN, RYLIE        |
| 4 NICHOLS, DANNI                      |       |       | 3 THEUNINCK, LINDSEY          |
| 13 KAUFMANN, OLIVIA                   |       |       | 21 IRWIN, TYLEE               |
| 21 GILMORE, GRACE                     |       |       | 24 LARSON, TAGYN              |
| 54 ZARS,EVAN                          |       |       | 33 BURCKHARD, PAITON          |
|                                       | 10:00 | -     | SUB OUT: CASCIO JENSEN, RYLIE |
|                                       | 10:00 |       | SUB OUT: LARSON, TAGYN        |
|                                       | 10:00 |       | SUB OUT: BULTSMA, MEGAN       |
|                                       | 10:00 |       | SUB IN: IRWIN, TYLEE          |
|                                       | 10:00 |       | SUB IN: FERRAND, JORDAN       |
|                                       | 10:00 |       | SUB IN: BURCKHARD, PAITON     |
| SUB OUT: 14 LUTZ, ELIZABETH           | 10:00 |       |                               |
| SUB IN: 13 KAUFMANN, OLIVIA           | 10:00 |       |                               |
|                                       | 08:03 | 39-60 | SUB OUT: FERRAND, JORDAN      |
|                                       | 08:03 |       | SUB OUT: STAPLETON, SYDNEY    |
|                                       | 08:03 |       | SUB IN: CASCIO JENSEN, RYLIE  |
|                                       | 08:03 |       | SUB IN: LARSON, TAGYN         |
| SUB OUT: 54 ZARS, EVAN                | 08:03 |       |                               |
| SUB IN: 3 DINS, ALISSA                | 08:03 |       |                               |
| SUB OUT: 4 NICHOLS, DANNI             | 06:59 | 39-63 |                               |
| SUB IN: 00 FLORES, CARLA              | 06:59 |       |                               |
| · · · · · · · · · · · · · · · · · · · | 06:22 | 40-66 | SUB OUT: IRWIN, TYLEE         |
|                                       | 06:22 |       | SUB IN: STAPLETON, SYDNEY     |
| SUB OUT: 33 GUIDINGER, JINDA          | 05:53 | 40-66 |                               |
| SUB IN: 34 PRYOR, SAM                 | 05:53 |       |                               |
|                                       | 04:49 | 42-69 | SUB OUT: BURCKHARD, PAITON    |
|                                       | 04:49 |       | SUB IN: BULTSMA, MEGAN        |
| SUB OUT: 21 GILMORE, GRACE            | 04:49 |       | · · · · · ·                   |
| SUB IN: 22 ROGERS.MACKENZIE           | 04:49 |       |                               |
|                                       | 03:01 | 45-71 | SUB OUT: CASCIO JENSEN, RYLIE |
|                                       | 03:01 |       | SUB OUT: THEUNINCK, LINDSEY   |
|                                       | 03:01 |       | SUB OUT: LARSON, TAGYN        |
|                                       | 03:01 |       | SUB IN: RONGISCH, LAUREN      |
|                                       | 03:01 |       | SUB IN: FERRAND, JORDAN       |
|                                       | 03:01 |       | SUB IN: HIRSCHMAN, ADDISON    |
| SUB OUT: 13 KAUFMANN, OLIVIA          | 03:01 |       |                               |
| SUB IN: 14 LUTZ,ELIZABETH             | 03:01 |       |                               |
| SUB OUT: 34 PRYOR, SAM                | 02:11 | 45-71 |                               |
| SUB IN: 33 GUIDINGER, JINDA           | 02:11 |       |                               |
| SUB OUT: 00 FLORES,CARLA              | 01:47 | 45-71 |                               |
| SUB IN: 10 COURIER, PAYTON            | 01:47 |       |                               |
| SUB IN: 10 COURIER, PAYTON            | 01:47 |       |                               |

Western III. 45, South Dakota St. 75

#### Official Shot Chart Western III. vs South Dakota St. PERIOD 1 Shots January 04, 2020 at Frost Arena - Brookings, S.D.



#### South Dakota St.



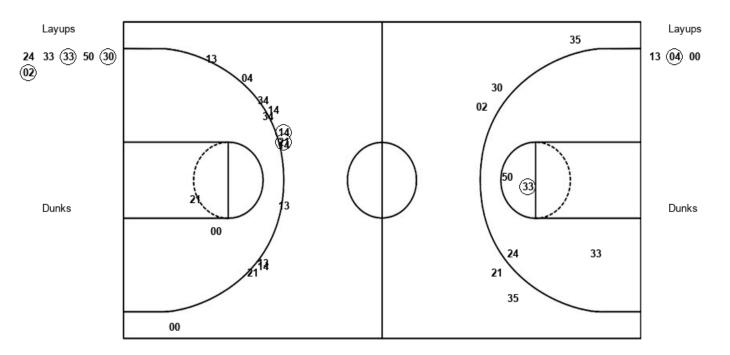
| SDS : Period 1    | Made | Att | Pct  |
|-------------------|------|-----|------|
| Layups            | 3    | 8   | 37.5 |
| Dunks             | 0    | 0   | 0    |
| 2PT Field Goals   | 4    | 11  | 36.4 |
| 3PT Field Goals   | 2    | 4   | 50.0 |
| Total Field Goals | 6    | 15  | 40.0 |

| WIU : Period 1    | Made | Att | Pct  |
|-------------------|------|-----|------|
| Layups            | 0    | 7   | 00.0 |
| Dunks             | 0    | 0   | 0    |
| 2PT Field Goals   | 1    | 10  | 10.0 |
| 3PT Field Goals   | 3    | 8   | 37.5 |
| Total Field Goals | 4    | 18  | 22.2 |

#### Official Shot Chart Western III. vs South Dakota St. PERIOD 2 Shots January 04, 2020 at Frost Arena - Brookings, S.D.



#### South Dakota St.



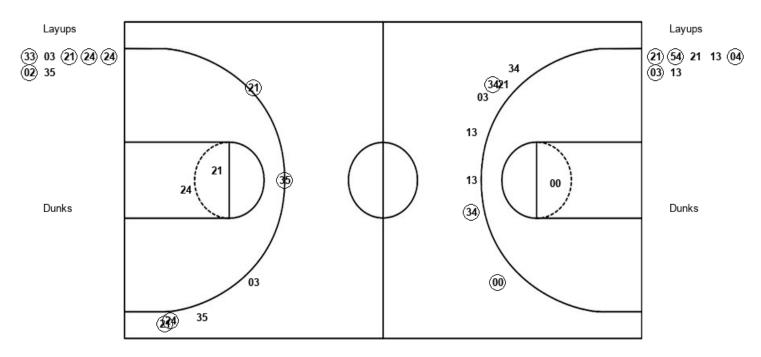
| SDS : Period 2    | Made | Att | Pct  |
|-------------------|------|-----|------|
| Layups            | 3    | 6   | 50.0 |
| Dunks             | 0    | 0   | 0    |
| 2PT Field Goals   | 4    | 10  | 40.0 |
| 3PT Field Goals   | 0    | 5   | 00.0 |
| Total Field Goals | 4    | 15  | 26.7 |

| WIU : Period 2    | Made | Att | Pct  |
|-------------------|------|-----|------|
| Layups            | 1    | 3   | 33.3 |
| Dunks             | 0    | 0   | 0    |
| 2PT Field Goals   | 1    | 5   | 20.0 |
| 3PT Field Goals   | 2    | 13  | 15.4 |
| Total Field Goals | 3    | 18  | 16.7 |

#### Official Shot Chart Western III. vs South Dakota St. PERIOD 3 Shots January 04, 2020 at Frost Arena - Brookings, S.D.



#### South Dakota St.



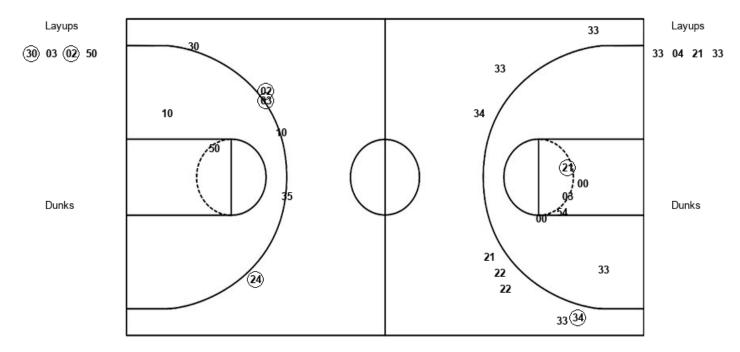
| SDS : Period 3    | Made | Att | Pct  |
|-------------------|------|-----|------|
| Layups            | 5    | 7   | 71.4 |
| Dunks             | 0    | 0   | 0    |
| 2PT Field Goals   | 5    | 9   | 55.6 |
| 3PT Field Goals   | 4    | 6   | 66.7 |
| Total Field Goals | 9    | 15  | 60.0 |

| WIU : Period 3    | Made | Att | Pct  |
|-------------------|------|-----|------|
| Layups            | 4    | 7   | 57.1 |
| Dunks             | 0    | 0   | 0    |
| 2PT Field Goals   | 4    | 8   | 50.0 |
| 3PT Field Goals   | 3    | 8   | 37.5 |
| Total Field Goals | 7    | 16  | 43.8 |

#### Official Shot Chart Western III. vs South Dakota St. PERIOD 4 Shots January 04, 2020 at Frost Arena - Brookings, S.D.



### South Dakota St.

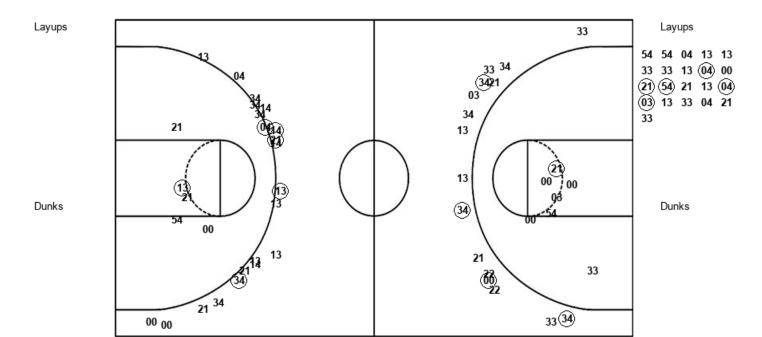


| SDS : Period 4    | Made | Att | Pct  |
|-------------------|------|-----|------|
| Layups            | 2    | 4   | 50.0 |
| Dunks             | 0    | 0   | 0    |
| 2PT Field Goals   | 2    | 6   | 33.3 |
| 3PT Field Goals   | 3    | 6   | 50.0 |
| Total Field Goals | 5    | 12  | 41.7 |

| WIU : Period 4    | Made | Att | Pct  |
|-------------------|------|-----|------|
| Layups            | 0    | 4   | 00.0 |
| Dunks             | 0    | 0   | 0    |
| 2PT Field Goals   | 1    | 10  | 10.0 |
| 3PT Field Goals   | 1    | 8   | 12.5 |
| Total Field Goals | 2    | 18  | 11.1 |

#### Official Shot Chart Western III. vs South Dakota St. Western III. Team Shots January 04, 2020 at Frost Arena - Brookings, S.D.



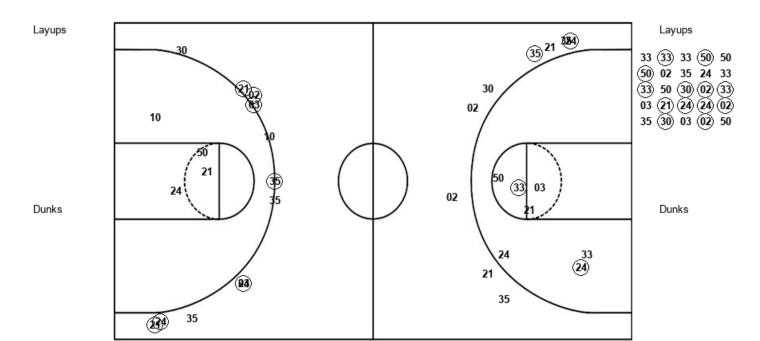


| WIU : Period 1    | Made | Att         | Pct              |
|-------------------|------|-------------|------------------|
| Layups            | 0    | 7           | 00.0             |
| Dunks             | 0    | 0           | 0                |
| 2PT Field Goals   | 1    | 10          | 10.0             |
| 3PT Field Goals   | 3    | 8           | 37.5             |
| Total Field Goals | 4    | 18          | 22.2             |
|                   |      |             |                  |
| WIU : Period 3    | Made | Att         | Pct              |
|                   |      | _           | 57.4             |
| Layups            | 4    | (           | 57.1             |
| Layups<br>Dunks   | 4    | 0           | <u>57.1</u><br>0 |
|                   |      | 7<br>0<br>8 |                  |
| Dunks             | 0    | -           | 0                |

| WIU : Period 2                        | Made      | Att             | Pct         |
|---------------------------------------|-----------|-----------------|-------------|
| Layups                                | 1         | 3               | 33.3        |
| Dunks                                 | 0         | 0               | 0           |
| 2PT Field Goals                       | 1         | 5               | 20.0        |
| 3PT Field Goals                       | 2         | 13              | 15.4        |
| Total Field Goals                     | 3         | 18              | 16.7        |
|                                       |           |                 |             |
|                                       |           |                 |             |
| WIU : Period 4                        | Made      | Att             | Pct         |
| WIU : Period 4<br>Layups              | Made<br>0 | <b>Att</b><br>4 | Pct<br>00.0 |
| · · · · · · · · · · · · · · · · · · · |           |                 |             |
| Layups                                | 0         | 4               | 00.0        |
| Layups<br>Dunks                       | 0         | 4               | 00.0        |

#### Official Shot Chart Western III. vs South Dakota St. South Dakota St. Team Shots January 04, 2020 at Frost Arena - Brookings, S.D.





| SDS : Period 1           | Made      | Att             | Pct         |
|--------------------------|-----------|-----------------|-------------|
| Layups                   | 3         | 8               | 37.5        |
| Dunks                    | 0         | 0               | 0           |
| 2PT Field Goals          | 4         | 11              | 36.4        |
| 3PT Field Goals          | 2         | 4               | 50.0        |
| Total Field Goals        | 6         | 15              | 40.0        |
|                          |           |                 |             |
|                          |           |                 |             |
| SDS : Period 3           | Made      | Att             | Pct         |
| SDS : Period 3<br>Layups | Made<br>5 | <b>Att</b><br>7 | Pct<br>71.4 |
|                          |           |                 |             |
| Layups                   | 5         | 7               | 71.4        |
| Layups<br>Dunks          | 5         | 7<br>0          | 71.4<br>0   |

| SDS : Period 2           | Made      | Att      | Pct             |
|--------------------------|-----------|----------|-----------------|
| Layups                   | 3         | 6        | 50.0            |
| Dunks                    | 0         | 0        | 0               |
| 2PT Field Goals          | 4         | 10       | 40.0            |
| 3PT Field Goals          | 0         | 5        | 00.0            |
| Total Field Goals        | 4         | 15       | 26.7            |
|                          |           |          |                 |
|                          |           |          |                 |
| SDS : Period 4           | Made      | Att      | Pct             |
| SDS : Period 4<br>Layups | Made<br>2 | Att<br>4 | <b>Pct</b> 50.0 |
|                          |           |          |                 |
| Layups                   | 2         | 4        | 50.0            |
| Layups<br>Dunks          | 2         | 4        | 50.0<br>0       |