FINAL SCORE



Appalachian St.

64



Georgia St.

59

February 20, 2020 • GSU Sports Arena - Atlanta, GA

FINAL STATISTICS

Official Box Score Appalachian St. vs Georgia St. Game Totals -- Final Statistics February 20, 2020 at GSU Sports Arena - Atlanta, GA



Appalachian St. 64

No.	Player	S	Pts	FG	3FG	FT	OR	DR	TR	PF	Α	TO	Blk	Stl	Min	+/-
05	STANLEY, PRE	G	5	2-13	1-2	0-0	2	0	2	3	2	4	0	3	42	8
20	BIGOTT, BROOKE	G	8	3-5	2-4	0-0	0	5	5	2	2	2	0	0	42	3
23	POLACEK, ASHLEY	G	8	4-7	0-2	0-0	0	0	0	1	6	3	0	2	41	2
30	GOSNELL, LAINEY	F	24	10-20	3-12	1-2	0	7	7	2	2	2	0	0	40	5
42	PLUMMER, BAYLEY	С	16	5-15	0-0	6-8	5	19	24	1	3	3	3	2	41	11
00	PORTER, MICHAELA	G	2	0-2	0-1	2-2	1	2	3	0	0	1	0	0	8	-3
04	MATHEWS, NICOLA	G	0	0-0	0-0	0-0	0	0	0	0	0	0	0	0	3	0
14	HAMPTON, ARMANI	F	0	0-1	0-0	0-0	2	1	3	0	0	0	0	0	3	5
44	MCDONALD, HAILE	F	1	0-3	0-1	1-2	1	1	2	2	0	1	1	0	3	-6
	TEAM						2	1	3	1		1				
	TOTALS		64	24-66	6-22	10-14	13	36	49	12	15	17	4	7	225	

Shooting By Period 25% 50% 14% 00% 50% Period
1st Qtr
2nd Qtr
3rd Qtr
4th Qtr
5th Qtr 83% 100% 33% 50% 0% 97% 53% 29% 38% 71% 1st Half 2nd Half Game 40% 10% **27.3%** 10-32 2-5 **10-14**

Deadball Rebounds: 3,0 Last FG: 5th-00:16 Biggest Run: 9-0 Largest lead: By 9 at 3rd-08:27 Technical Fouls: #0 TEAM @ 1st - 03:58;

Georgia St. 59

CC	Ji gia Ot. 00															
No.	Player	S	Pts	FG	3FG	FT	OR	DR	TR	PF	Α	TO	Blk	Stl	Min	+/-
04	JOHNSON, JOELLE	F	4	2-6	0-1	0-0	0	3	3	4	4	1	0	0	16	4
10	DZIAK, KAMRYN	G	9	3-9	2-5	1-1	0	2	2	2	1	3	0	2	34	1
11	HOSENDOVE, TAYLOR	F	14	4-16	0-0	6-8	8	7	15	2	7	3	0	1	39	4
12	LYONS, TEHYA	G	4	2-3	0-1	0-0	0	0	0	1	1	1	0	0	15	1
32	HENDERSON, TAYLOR	G	8	4-12	0-1	0-0	1	11	12	2	3	2	1	1	41	-5
01	TAYLOR, MORIAH	G	12	3-10	3-8	3-4	1	1	2	0	1	2	0	3	30	-6
02	POWELL, KENNEDY	G	0	0-1	0-1	0-0	0	1	1	1	0	0	0	0	2	-6
13	LEWIS, JADA	G	4	1-6	1-5	1-2	0	1	1	2	1	1	0	1	28	-9
14	FOSTER, ASHLEY	G	0	0-1	0-1	0-0	0	0	0	1	0	0	0	0	4	0
30	MILLER-MCCRAY, SHAQ	С	4	2-5	0-0	0-0	1	4	5	2	0	0	1	1	16	-9
	TEAM						2	0	2	0		1				
	TOTALS		59	21-69	6-23	11-15	13	30	43	17	18	14	2	9	225	

Shooting By Perio	od					
Period	FG	FG%	3FG	3FG%	FT	FT%
1st Qtr	5-17	29%	1-5	20%	4-5	80%
2nd Qtr	4-14	29%	0-6	00%	0-0	0%
3rd Qtr	5-16	31%	0-3	00%	2-4	50%
4th Qtr	5-15	33%	3-6	50%	5-6	83%
5th Qtr	2-7	29%	2-3	67%	0-0	0%
1st Half	9-31	29%	1-11	09%	4-5	80%
2nd Half	10-31	32%	3-9	33%	7-10	70%
Game	21-60	30 4%	6-23	26 1%	11-15	73 3%

Deadball Rebounds: 3,0 Last FG: 5th-04:10 Biggest Run: 8-0 Largest lead: By 7 at 1st-00:14 Technical Fouls: None.

<u>Game Notes:</u>
Officials: Ty Bills,Karleena Tobin,Jennifer Rezac Attendance: 416

Start Time: 06:02 PM ET End Time: 08:02 PM ET Game Duration: 2:00

ı	Score	1st	2nd	3rd	4th	5th	TOT
	APP	8	24	10	11	11	64
	GSU	15	8	12	18	6	59

APP led for 24:36. GSU led for 16:35. Game was tied for 3:44. Lead Changes: 5 Times tied: 4

Points from	APP	630
In the Paint	32	26
Off Turns	10	15
2nd Chance	9	12
Fast Break	6	12
Bench	3	20

Official Box Score Appalachian St. vs Georgia St. First Half Statistics Only February 20, 2020 at GSU Sports Arena - Atlanta, GA



Appalachian St. 32

No.	Player	S	Pts	FG	3FG	FT	OR	DR	TR	PF	Α	TO	Blk	Stl	Min	+/-
04	MATHEWS, NICOLA	G	0	0-0	0-0	0-0	0	0	0	0	0	0	0	0	3	0
05	STANLEY, PRE	G	2	1-9	0-1	0-0	1	0	1	1	1	1	0	3	19	11
00	PORTER, MICHAELA	G	2	0-1	0-0	2-2	1	1	2	0	0	0	0	0	4	-6
14	HAMPTON, ARMANI	F	0	0-1	0-0	0-0	2	1	3	0	0	0	0	0	3	5
20	BIGOTT, BROOKE	G	3	1-1	1-1	0-0	0	3	3	1	1	0	0	0	17	7
23	POLACEK, ASHLEY	G	4	2-3	0-1	0-0	0	0	0	1	4	1	0	1	18	10
30	GOSNELL, LAINEY	F	9	3-8	3-7	0-0	0	1	1	0	0	1	0	0	15	9
42	PLUMMER, BAYLEY	С	11	3-8	0-0	5-5	2	6	8	0	0	2	0	2	18	11
44	MCDONALD, HAILE	F	1	0-1	0-0	1-2	1	1	2	1	0	1	1	0	2	-2
	TEAM		0	0-0	0-0	0-0	1	1	2	1	0	1	0	0	0	
	TOTALS		32	10-32	4-10	8-9	8	14	22	5	6	7	1	6	100	

Shooting By Period Period	FG	FG%	3FG	3FG%	FT	FT%
1st Qtr	1-15	07%	1-4	25%	5-6	83%
2nd Qtr	9-17	53%	3-6	50%	3-3	100%
1st Half	10-32	31%	4-10	40%	8-9	89%
Game	24-66	36.4%	6-22	27.3%	10-14	71.4%

Deadball Rebounds: 3,0 Last FG Half: APP 2nd-00:25

Georgia St. 23

	ngia ot. 20															
No.	Player	S	Pts	FG	3FG	FT	OR	DR	TR	PF	Α	TO	Blk	Stl	Min	+/-
01	TAYLOR, MORIAH	G	1	0-2	0-1	1-2	0	0	0	0	1	2	0	1	10	-4
02	POWELL, KENNEDY	G	0	0-1	0-1	0-0	0	1	1	1	0	0	0	0	2	-6
04	JOHNSON, JOELLE	F	2	1-2	0-1	0-0	0	1	1	2	2	1	0	0	6	-1
10	DZIAK, KAMRYN	G	6	2-5	1-3	1-1	0	1	1	0	0	2	0	1	14	-7
11	HOSENDOVE, TAYLOR	F	4	1-5	0-0	2-2	6	2	8	1	3	3	0	0	16	-4
12	LYONS, TEHYA	G	4	2-3	0-1	0-0	0	0	0	1	1	1	0	0	10	-5
13	LEWIS, JADA	G	0	0-3	0-2	0-0	0	0	0	1	0	0	0	0	11	-4
14	FOSTER, ASHLEY	G	0	0-1	0-1	0-0	0	0	0	1	0	0	0	0	4	0
30	MILLER-MCCRAY, SHAQ	С	4	2-4	0-0	0-0	1	4	5	2	0	0	1	0	11	-5
32	HENDERSON, TAYLOR	G	2	1-5	0-1	0-0	0	5	5	0	1	1	0	0	16	-9
	TEAM		0	0-0	0-0	0-0	1	0	1	0	0	1	0	0	0	
	TOTALS		23	9-31	1-11	4-5	8	14	22	9	8	11	1	2	100	

Shooting By Period Period	FG	FG%	3FG	3FG%	FT	FT%
1st Qtr	5-17	29%	1-5	20%	4-5	80%
2nd Qtr	4-14	29%	0-6	00%	0-0	0%
1st Half	9-31	29%	1-11	09%	4-5	80%
Game	21-69	30.4%	6-23	26.1%	11-15	73.3%

Deadball Rebounds: 3,0 Last FG Half: GSU 2nd-00:52

<u>Game Notes:</u>
Officials: Ty Bills, Karleena Tobin, Jennifer Rezac Attendance: 416

Score	1st	2nd	3rd	4th	5th	TOT
APP	8	24	10	11	11	64
GSU	15	8	12	18	6	59

Points from (This Period)	APP	GSU
In the Paint	10	14
Off Turns	6	7
2nd Chance	6	5
Fast Break	4	2
Bench	3	5

Start Time: 06:02 PM ET End Time: 08:02 PM ET Game Duration: 2:00 Conference Game;

Official Box Score Appalachian St. vs Georgia St. First Quarter Statistics Only February 20, 2020 at GSU Sports Arena - Atlanta, GA



Appalachian St. 8

No.	Player	S	Pts	FG	3FG	FT	OR	DR	TR	PF	Α	TO	Blk	Stl	Min	+/-
05	STANLEY, PRE	G	0	0-5	0-0	0-0	1	0	1	0	0	0	0	0	10	-7
20	BIGOTT, BROOKE	G	0	0-0	0-0	0-0	0	3	3	1	0	0	0	0	9	-4
23	POLACEK, ASHLEY	G	0	0-0	0-0	0-0	0	0	0	0	1	0	0	0	8	-6
30	GOSNELL, LAINEY	F	3	1-5	1-4	0-0	0	1	1	0	0	1	0	0	8	-2
42	PLUMMER, BAYLEY	С	2	0-3	0-0	2-2	1	2	3	0	0	1	0	1	8	-5
00	PORTER, MICHAELA	G	2	0-1	0-0	2-2	1	1	2	0	0	0	0	0	4	-6
04	MATHEWS, NICOLA	G	0	0-0	0-0	0-0	0	0	0	0	0	0	0	0	1	-3
14	HAMPTON, ARMANI	F	0	0-0	0-0	0-0	0	0	0	0	0	0	0	0	0	0
44	MCDONALD, HAILE	F	1	0-1	0-0	1-2	1	1	2	1	0	1	1	0	2	-2
	TEAM						0	0	0	1		1				
	TOTALS		8	1-15	1-4	5-6	4	8	12	3	1	4	1	1	50	

Shooting By Period Period FG FG% 3FG 3FG% FT FT% 1-15 07% 5-6 83% 1st Qtr 1-4 25% 2nd Qtr 53% 3-6 50% 3-3 100% 9-17 1st Half 1-15 07% 1-4 25% 5-6 83% 10-32 31% 4-10 40% 8-9 89% 1st Half 36.4% 6-22 27.3% 10-14 Game 24-66 71.4%

Deadball Rebounds: 3,0

Georgia St. 15

orgia on io															
Player	S	Pts	FG	3FG	FT	OR	DR	TR	PF	Α	TO	Blk	Stl	Min	+/-
JOHNSON, JOELLE	F	2	1-1	0-0	0-0	0	1	1	2	1	0	0	0	3	4
DZIAK, KAMRYN	G	6	2-3	1-2	1-1	0	1	1	0	0	2	0	1	8	4
HOSENDOVE, TAYLOR	F	4	1-4	0-0	2-2	2	1	3	1	2	0	0	0	9	7
LYONS, TEHYA	G	0	0-1	0-1	0-0	0	0	0	1	1	1	0	0	6	1
HENDERSON, TAYLOR	G	2	1-3	0-1	0-0	0	4	4	0	0	0	0	0	8	4
TAYLOR, MORIAH	G	1	0-1	0-0	1-2	0	0	0	0	1	0	0	0	4	6
POWELL, KENNEDY	G	0	0-0	0-0	0-0	0	0	0	0	0	0	0	0	0	0
LEWIS, JADA	G	0	0-2	0-1	0-0	0	0	0	0	0	0	0	0	4	6
FOSTER, ASHLEY	G	0	0-0	0-0	0-0	0	0	0	0	0	0	0	0	2	3
MILLER-MCCRAY, SHAQ	С	0	0-2	0-0	0-0	1	3	4	2	0	0	1	0	6	0
TEAM						1	0	1	0		0				
TOTALS		15	5-17	1-5	4-5	4	10	14	6	5	3	1	1	50	
	Player JOHNSON, JOELLE DZIAK, KAMRYN HOSENDOVE, TAYLOR LYONS, TEHYA HENDERSON, TAYLOR TAYLOR, MORIAH POWELL, KENNEDY LEWIS, JADA FOSTER, ASHLEY MILLER-MCCRAY, SHAQ TEAM	Player S JOHNSON, JOELLE F DZIAK, KAMRYN G HOSENDOVE, TAYLOR F LYONS, TEHYA G HENDERSON, TAYLOR G TAYLOR, MORIAH G POWELL, KENNEDY G LEWIS, JADA G FOSTER, ASHLEY G MILLER-MCCRAY, SHAQ TEAM	Player S Pts JOHNSON, JOELLE F 2 DZIAK, KAMRYN G 6 HOSENDOVE, TAYLOR F 4 LYONS, TEHYA G 0 HENDERSON, TAYLOR G 2 TAYLOR, MORIAH G 1 POWELL, KENNEDY G 0 LEWIS, JADA G 0 FOSTER, ASHLEY G 0 MILLER-MCCRAY, SHAQ C 0 TEAM	Player S Pts FG JOHNSON, JOELLE F 2 1-1 DZIAK, KAMRYN G 6 2-3 HOSENDOVE, TAYLOR F 4 1-4 LYONS, TEHYA G 0 0-1 HENDERSON, TAYLOR G 2 1-3 TAYLOR, MORIAH G 1 0-1 POWELL, KENNEDY G 0 0-0 LEWIS, JADA G 0 0-2 FOSTER, ASHLEY G 0 0-0 MILLER-MCCRAY, SHAQ C 0 0-2 TEAM C 0 0-2	Player S Pts FG 3FG JOHNSON, JOELLE F 2 1-1 0-0 DZIAK, KAMRYN G 6 2-3 1-2 HOSENDOVE, TAYLOR F 4 1-4 0-0 LYONS, TEHYA G 0 0-1 0-1 HENDERSON, TAYLOR G 2 1-3 0-1 TAYLOR, MORIAH G 1 0-1 0-0 POWELL, KENNEDY G 0 0-0 0-0 LEWIS, JADA G 0 0-2 0-1 FOSTER, ASHLEY G 0 0-0 0-0 MILLER-MCCRAY, SHAQ C 0 0-2 0-0 TEAM	Player S Pts FG 3FG FT JOHNSON, JOELLE F 2 1-1 0-0 0-0 DZIAK, KAMRYN G 6 2-3 1-2 1-1 HOSENDOVE, TAYLOR F 4 1-4 0-0 2-2 LYONS, TEHYA G 0 0-1 0-1 0-0 HENDERSON, TAYLOR G 2 1-3 0-1 0-0 TAYLOR, MORIAH G 1 0-1 0-0 1-2 POWELL, KENNEDY G 0 0-0 0-0 0-0 LEWIS, JADA G 0 0-2 0-1 0-0 FOSTER, ASHLEY G 0 0-0 0-0 0-0 MILLER-MCCRAY, SHAQ C 0 0-2 0-0 0-0	Player S Pts FG 3FG FT OR JOHNSON, JOELLE F 2 1-1 0-0 0-0 0 DZIAK, KAMRYN G 6 2-3 1-2 1-1 0 HOSENDOVE, TAYLOR F 4 1-4 0-0 2-2 2 LYONS, TEHYA G 0 0-1 0-1 0-0 0 HENDERSON, TAYLOR G 2 1-3 0-1 0-0 0 TAYLOR, MORIAH G 1 0-1 0-0 1-2 0 POWELL, KENNEDY G 0 0-0 0-0 0-0 0 LEWIS, JADA G 0 0-2 0-1 0-0 0 FOSTER, ASHLEY G 0 0-0 0-0 0-0 0 MILLER-MCCRAY, SHAQ C 0 0-2 0-0 0-0 1 TEAM 1 0 0 0 0 0 0	Player S Pts FG 3FG FT OR DR JOHNSON, JOELLE F 2 1-1 0-0 0-0 0 1 DZIAK, KAMRYN G 6 2-3 1-2 1-1 0 1 HOSENDOVE, TAYLOR F 4 1-4 0-0 2-2 2 1 LYONS, TEHYA G 0 0-1 0-1 0-0 0 0 HENDERSON, TAYLOR G 2 1-3 0-1 0-0 0 4 TAYLOR, MORIAH G 1 0-1 0-0 1-2 0 0 POWELL, KENNEDY G 0 0-0 0-0 0-0 0 0 0 LEWIS, JADA G 0 0-2 0-1 0-0 0 0 FOSTER, ASHLEY G 0 0-0 0-0 0-0 0 0 MILLER-MCCRAY, SHAQ C 0 0-2 0-0	Player S Pts FG 3FG FT OR DR TR JOHNSON, JOELLE F 2 1-1 0-0 0-0 0 1 1 DZIAK, KAMRYN G 6 2-3 1-2 1-1 0 1 1 HOSENDOVE, TAYLOR F 4 1-4 0-0 2-2 2 1 3 LYONS, TEHYA G 0 0-1 0-1 0-0 0 0 0 HENDERSON, TAYLOR G 2 1-3 0-1 0-0 0 0 0 HENDERSON, TAYLOR G 2 1-3 0-1 0-0 0 0 0 HENDERSON, TAYLOR G 2 1-3 0-1 0-0 0 0 0 HENDERSON, TAYLOR G 0 0-1 0-0 0 0 0 0 0 0 0 0 0 0 0 0 0 </td <td>Player S Pts FG 3FG FT OR DR TR PF JOHNSON, JOELLE F 2 1-1 0-0 0-0 0 1 1 2 DZIAK, KAMRYN G 6 2-3 1-2 1-1 0 1 1 0 HOSENDOVE, TAYLOR F 4 1-4 0-0 2-2 2 1 3 1 LYONS, TEHYA G 0 0-1 0-1 0-0 0 0 0 1 1 0 HENDERSON, TAYLOR G 2 1-3 0-1 0-0 0 0 0 1 1 0 TAYLOR, MORIAH G 1 0-1 0-0 1-2 0</td> <td>Player S Pts FG 3FG FT OR DR TR PF A JOHNSON, JOELLE F 2 1-1 0-0 0-0 0 1 1 2 1 DZIAK, KAMRYN G 6 2-3 1-2 1-1 0 1 1 0 0 HOSENDOVE, TAYLOR F 4 1-4 0-0 2-2 2 1 3 1 2 LYONS, TEHYA G 0 0-1 0-1 0-0 0 0 0 1 1 1 HENDERSON, TAYLOR G 2 1-3 0-1 0-0 0 0 0 1 1 HENDERSON, TAYLOR G 2 1-3 0-1 0-0 0</td> <td>Player S Pts FG 3FG FT OR DR TR PF A TO JOHNSON, JOELLE F 2 1-1 0-0 0-0 0 1 1 2 1 0 DZIAK, KAMRYN G 6 2-3 1-2 1-1 0 1 1 0 0 2 HOSENDOVE, TAYLOR F 4 1-4 0-0 2-2 2 1 3 1 2 0 LYONS, TEHYA G 0 0-1 0-1 0-0 0 0 0 1 1 1 1 1 1 1 1 1 1 1 1 1 1 1 1 1 1 1 0 0 0 0 0 0 1 1 1 1 1 1 1 1 0 0 0 0 0 0 0 0</td> <td>Player S Pts FG 3FG FT OR DR TR PF A TO Blk JOHNSON, JOELLE F 2 1-1 0-0 0-0 0 1 1 2 1 0 0 DZIAK, KAMRYN G 6 2-3 1-2 1-1 0 1 1 0 0 2 0 HOSENDOVE, TAYLOR F 4 1-4 0-0 2-2 2 1 3 1 2 0 0 LYONS, TEHYA G 0 0-1 0-1 0-0 0 0 0 1 1 1 0 HENDERSON, TAYLOR G 2 1-3 0-1 0-0 0 4 4 0 0 0 0 1 1 1 0 0 0 0 0 0 0 0 0 0 0 0 0 0 0</td> <td>Player S Pts FG 3FG FT OR DR TR PF A TO Blk Stl JOHNSON, JOELLE F 2 1-1 0-0 0-0 0 1 1 2 1 0</td> <td>Player S Pts FG 3FG FT OR DR TR PF A TO Blk Stl Min JOHNSON, JOELLE F 2 1-1 0-0 0-0 0 1 1 2 1 0 0 0 3 DZIAK, KAMRYN G 6 2-3 1-2 1-1 0 1 1 0 0 2 0 1 8 HOSENDOVE, TAYLOR F 4 1-4 0-0 2-2 2 1 3 1 2 0 0 0 9 LYONS, TEHYA G G 0 0-1 0-1 0-0 0 0 0 1 1 1 0 0 9 LYONS, TEHYA G G 2 1-3 0-1 0-0 0 0 0 0 0 0 0 0 0 0 0 0 0</td>	Player S Pts FG 3FG FT OR DR TR PF JOHNSON, JOELLE F 2 1-1 0-0 0-0 0 1 1 2 DZIAK, KAMRYN G 6 2-3 1-2 1-1 0 1 1 0 HOSENDOVE, TAYLOR F 4 1-4 0-0 2-2 2 1 3 1 LYONS, TEHYA G 0 0-1 0-1 0-0 0 0 0 1 1 0 HENDERSON, TAYLOR G 2 1-3 0-1 0-0 0 0 0 1 1 0 TAYLOR, MORIAH G 1 0-1 0-0 1-2 0	Player S Pts FG 3FG FT OR DR TR PF A JOHNSON, JOELLE F 2 1-1 0-0 0-0 0 1 1 2 1 DZIAK, KAMRYN G 6 2-3 1-2 1-1 0 1 1 0 0 HOSENDOVE, TAYLOR F 4 1-4 0-0 2-2 2 1 3 1 2 LYONS, TEHYA G 0 0-1 0-1 0-0 0 0 0 1 1 1 HENDERSON, TAYLOR G 2 1-3 0-1 0-0 0 0 0 1 1 HENDERSON, TAYLOR G 2 1-3 0-1 0-0 0	Player S Pts FG 3FG FT OR DR TR PF A TO JOHNSON, JOELLE F 2 1-1 0-0 0-0 0 1 1 2 1 0 DZIAK, KAMRYN G 6 2-3 1-2 1-1 0 1 1 0 0 2 HOSENDOVE, TAYLOR F 4 1-4 0-0 2-2 2 1 3 1 2 0 LYONS, TEHYA G 0 0-1 0-1 0-0 0 0 0 1 1 1 1 1 1 1 1 1 1 1 1 1 1 1 1 1 1 1 0 0 0 0 0 0 1 1 1 1 1 1 1 1 0 0 0 0 0 0 0 0	Player S Pts FG 3FG FT OR DR TR PF A TO Blk JOHNSON, JOELLE F 2 1-1 0-0 0-0 0 1 1 2 1 0 0 DZIAK, KAMRYN G 6 2-3 1-2 1-1 0 1 1 0 0 2 0 HOSENDOVE, TAYLOR F 4 1-4 0-0 2-2 2 1 3 1 2 0 0 LYONS, TEHYA G 0 0-1 0-1 0-0 0 0 0 1 1 1 0 HENDERSON, TAYLOR G 2 1-3 0-1 0-0 0 4 4 0 0 0 0 1 1 1 0 0 0 0 0 0 0 0 0 0 0 0 0 0 0	Player S Pts FG 3FG FT OR DR TR PF A TO Blk Stl JOHNSON, JOELLE F 2 1-1 0-0 0-0 0 1 1 2 1 0	Player S Pts FG 3FG FT OR DR TR PF A TO Blk Stl Min JOHNSON, JOELLE F 2 1-1 0-0 0-0 0 1 1 2 1 0 0 0 3 DZIAK, KAMRYN G 6 2-3 1-2 1-1 0 1 1 0 0 2 0 1 8 HOSENDOVE, TAYLOR F 4 1-4 0-0 2-2 2 1 3 1 2 0 0 0 9 LYONS, TEHYA G G 0 0-1 0-1 0-0 0 0 0 1 1 1 0 0 9 LYONS, TEHYA G G 2 1-3 0-1 0-0 0 0 0 0 0 0 0 0 0 0 0 0 0

Shooting By Period Period FG FG% 3FG 3FG% FT FT% 5-17 29% 4-5 80% 1st Qtr 1-5 20% 2nd Qtr 4-14 29% 00% 0-0 0% 0-6 1st Half 5-17 29% 1-5 20% 4-5 80% 9-31 09% 80% 1st Half 29% 1-11 4-5 6-23 Game 21-69 30.4% 26.1% 11-15 73.3%

Deadball Rebounds: 3,0

Game Notes:
Officials: Ty Bills, Karleena Tobin, Jennifer Rezac

Score	1st	2nd	3rd	4th	5th	TOT
APP	8	24	10	11	11	64
GSU	15	8	12	18	6	59

Points from (This Period)	APP	GSU
In the Paint	0	6
Off Turns	0	5
2nd Chance	3	5
Fast Break	0	0
Rench	3	1

Start Time: 06:02 PM ET End Time: 08:02 PM ET Game Duration: 2:00 Conference Game;

Official Play-By-Play Appalachian St. vs Georgia St. First Quarter February 20, 2020 at GSU Sports Arena - Atlanta, GA



Period 1

Starters:
Appalachian St.: 5 STANLEY, PRE (G); 20 BIGOTT, BROOKE (G); 23 POLACEK, ASHLEY (G); 30 GOSNELL, LAINEY (F); 42 PLUMMER, BAYLEY (C); Georgia St.: 4 JOHNSON, JOELLE (F); 10 DZIAK, KAMRYN (G); 11 HOSENDOVE, TAYLOR (F); 12 LYONS, TEHYA (G); 32 HENDERSON, TAYLOR (G);

	SITORS: Appalachian St.	Score	Margin	HOME: Georgia St.
	RNOVER (OTHER) by GOSNELL, LAINEY			
09:29		2-0	H 2	GOOD! LAYUP by HOSENDOVE, TAYLOR
09:29	ACED ARTE IN COONELL LAINEY			ASSIST by JOHNSON, JOELLE
09:01 MIS 08:58	SSED 3PTR by GOSNELL, LAINEY			REBOUND (DEF) by HENDERSON, TAYLOR
08:33				MISSED JUMPER by HENDERSON, TAYLOR
08:29				REBOUND (OFF) by HOSENDOVE, TAYLOR
08:28				MISSED JUMPER by HOSENDOVE, TAYLOR
	BOUND (DEF) by PLUMMER, BAYLEY			
	RNOVER (LOSTBALL) by PLUMMER, BAYLEY			
08:08		4-0	H 4	GOOD! JUMPER by JOHNSON, JOELLE [PNT
08:08				ASSIST by HOSENDOVE, TAYLOR
07:50 MIS	SSED LAYUP by PLUMMER, BAYLEY			
07:46				REBOUND (DEF) by JOHNSON, JOELLE
07:31				MISSED 3PTR by HENDERSON, TAYLOR
	BOUND (DEF) by BIGOTT, BROOKE			
07:29				FOUL (PERSONAL) by JOHNSON, JOELLE
07:17				FOUL (PERSONAL) by JOHNSON, JOELLE
07:17				SUB OUT: JOHNSON, JOELLE
07:17	ODLET by DLUMMED DAVLEY	4.1	шэ	SUB IN: MILLER-MCCRAY, SHAC
	OD! FT by PLUMMER, BAYLEY OD! FT by PLUMMER, BAYLEY	4-1 4-2	H 3	
07:17 GO	OD: I I BY PLUIVINER, DATLET	4-2	П 2	TURNOVER (BADPASS) by DZIAK, KAMRYI
	SSED LAYUP by STANLEY, PRE			TORNOVER (BADEASS) by BEIAR, RAININT
06:40	DOED EATOR BY STANCET, I'NE			REBOUND (DEF) by HENDERSON, TAYLOR
06:25				MISSED JUMPER by MILLER-MCCRAY, SHAC
	BOUND (DEF) by GOSNELL, LAINEY			
	SSED LAYUP by PLUMMER, BAYLEY			
06:08	,			REBOUND (DEF) by MILLER-MCCRAY, SHAC
05:58				MISSED 3PTR by DZIAK, KAMRYN
05:55 REE	BOUND (DEF) by BIGOTT, BROOKE			
05:40 GO	OD! 3PTR by GOSNELL, LAINEY	4-5	V 1	
05:40 ASS	SIST by POLACEK, ASHLEY			
05:17				TURNOVER (BADPASS) by DZIAK, KAMRYN
05:17 STE	EAL by PLUMMER, BAYLEY			
	SSED LAYUP by STANLEY, PRE			
05:03				BLOCK by MILLER-MCCRAY, SHAC
	BOUND (OFF) by STANLEY, PRE			
	SSED LAYUP by STANLEY, PRE			
04:46		0.5	11.4	REBOUND (DEF) by HENDERSON, TAYLOR
04:37 04:37		6-5	H 1	GOOD! JUMPER by HENDERSON, TAYLOR
	SSED 3PTR by GOSNELL, LAINEY			ASSIST by LYONS, TEHYA
04:19	JOED ST TIV BY GOGINEEL, EATHET			REBOUND (DEF) by DZIAK, KAMRY!
04:09				MISSED 3PTR by LYONS, TEHYA
04:04				REBOUND (OFF) by MILLER-MCCRAY, SHAC
03:59				FOUL (OFF) by LYONS, TEHYA
03:59				TURNOVER (OFFENSIVE) by LYONS, TEHYA
03:58				, , ,
03:58				SUB OUT: DZIAK, KAMRYN
03:58				SUB OUT: LYONS, TEHY
03:58				SUB IN: TAYLOR, MORIA
03:58				SUB IN: LEWIS, JADA
	B OUT: POLACEK, ASHLEY			
	B IN: PORTER, MICHAELA			
	JL (TECH) by TEAM			
	RNOVER (OFFENSIVE) by TEAM			,
03:58				MISSED FT by TAYLOR, MORIAI
03:58			110	REBOUND (OFF) by TEAN
03:58		7-5	H 2	GOOD! FT by TAYLOR, MORIAI
03:47	COED HIMDED by COENELL LANGY			FOUL (PERSONAL) by MILLER-MCCRAY, SHAC
	SSED JUMPER by GOSNELL, LAINEY			DEDOLIND (DEE) by LIGOENDOVE, TAVEOU
03:36				REBOUND (DEF) by HOSENDOVE, TAYLO
03:20 03:18 REE	POLIND (DEE) by PORTER MICHAELA			MISSED JUMPER by HOSENDOVE, TAYLOI
	BOUND (DEF) by PORTER, MICHAELA SSED 3PTR by GOSNELL, LAINEY			
03:09 MIS	JOED OF THE BY GOOGLEEL, LATINET			REBOUND (DEF) by MILLER-MCCRAY, SHAC
02:49				MISSED LAYUP by MILLER-MCCRAY, SHAC
	BOUND (DEF) by PLUMMER, BAYLEY			
	SSED JUMPER by PLUMMER, BAYLEY			

Time	VISITORS: Appalachian St.	Score	Margin	HOME: Georgia St.
02:26				REBOUND (DEF) by MILLER-MCCRAY, SHAQ
02:19				MISSED JUMPER by LEWIS, JADA
02:16				REBOUND (OFF) by HOSENDOVE, TAYLOR
02:14	FOUL (PERSONAL) by BIGOTT, BROOKE			
02:14	SUB OUT: GOSNELL, LAINEY			
02:14	SUB OUT: PLUMMER, BAYLEY			
02:14	SUB IN: POLACEK, ASHLEY			
02:14	SUB IN: MCDONALD, HAILE			
02:14		8-5	H 3	GOOD! FT by HOSENDOVE, TAYLOR
02:14		9-5	H 4	GOOD! FT by HOSENDOVE, TAYLOR
02:14				SUB OUT: HOSENDOVE, TAYLOR
02:14				SUB IN: DZIAK, KAMRYN
02:01	MISSED LAYUP by STANLEY, PRE			
01:56				REBOUND (DEF) by HENDERSON, TAYLOR
01:54				MISSED 3PTR by LEWIS, JADA
01:49	REBOUND (DEF) by BIGOTT, BROOKE			<u> </u>
01:34	MISSED JUMPER by MCDONALD, HAILE			
01:33	REBOUND (OFF) by PORTER, MICHAELA			
01:33				FOUL (PERSONAL) by MILLER-MCCRAY, SHAQ
01:33				SUB OUT: MILLER-MCCRAY, SHAQ
01:33				SUB OUT: HENDERSON, TAYLOR
01:33				SUB IN: HOSENDOVE, TAYLOR
01:33				SUB IN: FOSTER, ASHLEY
01:33	GOOD! FT by PORTER, MICHAELA	9-6	H 3	
01:33	GOOD! FT by PORTER, MICHAELA	9-7	H 2	
01:04				MISSED JUMPER by HOSENDOVE, TAYLOR
00:58	REBOUND (DEF) by MCDONALD, HAILE			
00:57	TURNOVER (BADPASS) by MCDONALD, HAILE			
00:57	reture terr (prest rece) by messervies, trues			STEAL by DZIAK, KAMRYN
00:52				MISSED JUMPER by TAYLOR, MORIAH
00:52	BLOCK by MCDONALD, HAILE			
00:52	BEGGR BY MODERA EB, THREE			REBOUND (OFF) by TEAM
00:51		11-7	H 4	GOOD! LAYUP by DZIAK, KAMRYN
00:51				ASSIST by HOSENDOVE, TAYLOR
00:51	FOUL (PERSONAL) by MCDONALD, HAILE			
00:51	SUB OUT: BIGOTT, BROOKE			
00:51	SUB IN: MATHEWS, NICOLA			
00:51		12-7	H 5	GOOD! FT by DZIAK, KAMRYN
00:37	MISSED LAYUP by PORTER, MICHAELA	.2 /	.,,0	3332 2, 321/11, 10 unit 11
00:35	REBOUND (OFF) by MCDONALD, HAILE			
00:35				FOUL (PERSONAL) by HOSENDOVE, TAYLOR
00:35	MISSED FT by MCDONALD, HAILE			TOOL (I LINGSINIL) BY HOOLINGOVE, INTEGR
00:35	REBOUND (OFF) by TEAM			
00:35	GOOD! FT by MCDONALD, HAILE	12-8	H 4	
00:35	SUB OUT: MCDONALD, HAILE	12.0		
00:35	SUB IN: PLUMMER, BAYLEY			
00:33	SSS I ESTIMIET, DITTEL	15-8	H 7	GOOD! 3PTR by DZIAK, KAMRYN
00:14		15-0		ASSIST by TAYLOR, MORIAH
00:00	MISSED JUMPER by STANLEY, PRE			ACCIOT BY TATEON, WONAIT
00.00	REBOUND (OFF) by PLUMMER, BAYLEY			

Appalachian St. 8, Georgia St. 15

Points from (This Period)	APP	GSU
In the Paint	0	6
Off Turns	0	5
2nd Chance	3	5
Fast Break	0	0
Bench	3	1

Official Box Score Appalachian St. vs Georgia St. Second Quarter Statistics Only February 20, 2020 at GSU Sports Arena - Atlanta, GA



Appalachian St. 24

No.	Player	S	Pts	FG	3FG	FT	OR	DR	TR	PF	Α	TO	Blk	Stl	Min	+/-
05	STANLEY, PRE	G	2	1-4	0-1	0-0	0	0	0	1	1	1	0	3	9	18
20	BIGOTT, BROOKE	G	3	1-1	1-1	0-0	0	0	0	0	1	0	0	0	8	11
23	POLACEK, ASHLEY	G	4	2-3	0-1	0-0	0	0	0	1	3	1	0	1	10	16
30	GOSNELL, LAINEY	F	6	2-3	2-3	0-0	0	0	0	0	0	0	0	0	7	11
42	PLUMMER, BAYLEY	С	9	3-5	0-0	3-3	1	4	5	0	0	1	0	1	10	16
00	PORTER, MICHAELA	G	0	0-0	0-0	0-0	0	0	0	0	0	0	0	0	0	0
04	MATHEWS, NICOLA	G	0	0-0	0-0	0-0	0	0	0	0	0	0	0	0	2	3
14	HAMPTON, ARMANI	F	0	0-1	0-0	0-0	2	1	3	0	0	0	0	0	3	5
44	MCDONALD, HAILE	F	0	0-0	0-0	0-0	0	0	0	0	0	0	0	0	0	0
	TEAM						1	1	2	0		0				
	TOTALS		24	9-17	3-6	3-3	4	6	10	2	5	3	0	5	50	

Shooting By Period Period FG FG% 3FG 3FG% FΤ FT% 29% 1-7 1-3 33% 3rd Qtr 4-14 14% 4th Qtr 5-13 38% 0-3 00% 1-2 50% 53% 3-6 50% 3-3 100% 2nd Half 9-17 9-27 33% 1-10 10% 2-5 40% 2nd Half 6-22 10-14 24-66 36.4% 27.3% 71.4% Game

Deadball Rebounds: 3,0

Georgia St. 8

Player	S	Pts	FG	3FG	FT	OR	DR	TR	PF	Α	TO	Blk	Stl	Min	+/-
JOHNSON, JOELLE	F	0	0-1	0-1	0-0	0	0	0	0	1	1	0	0	3	-5
DZIAK, KAMRYN	G	0	0-2	0-1	0-0	0	0	0	0	0	0	0	0	6	-11
HOSENDOVE, TAYLOR	F	0	0-1	0-0	0-0	4	1	5	0	1	3	0	0	7	-11
LYONS, TEHYA	G	4	2-2	0-0	0-0	0	0	0	0	0	0	0	0	4	-6
HENDERSON, TAYLOR	G	0	0-2	0-0	0-0	0	1	1	0	1	1	0	0	8	-13
TAYLOR, MORIAH	G	0	0-1	0-1	0-0	0	0	0	0	0	2	0	1	6	-10
POWELL, KENNEDY	G	0	0-1	0-1	0-0	0	1	1	1	0	0	0	0	2	-6
LEWIS, JADA	G	0	0-1	0-1	0-0	0	0	0	1	0	0	0	0	7	-10
FOSTER, ASHLEY	G	0	0-1	0-1	0-0	0	0	0	1	0	0	0	0	2	-3
MILLER-MCCRAY, SHAQ	С	4	2-2	0-0	0-0	0	1	1	0	0	0	0	0	5	-5
TEAM						0	0	0	0		1				
TOTALS		8	4-14	0-6	0-0	4	4	8	3	3	8	0	1	50	
	JOHNSON, JOELLE DZIAK, KAMRYN HOSENDOVE, TAYLOR LYONS, TEHYA HENDERSON, TAYLOR TAYLOR, MORIAH POWELL, KENNEDY LEWIS, JADA FOSTER, ASHLEY MILLER-MCCRAY, SHAQ TEAM	JOHNSON, JOELLE F DZIAK, KAMRYN G HOSENDOVE, TAYLOR F LYONS, TEHYA G HENDERSON, TAYLOR G TAYLOR, MORIAH G POWELL, KENNEDY G LEWIS, JADA G FOSTER, ASHLEY G MILLER-MCCRAY, SHAQ TEAM	JOHNSON, JOELLE F 0 DZIAK, KAMRYN G 0 HOSENDOVE, TAYLOR F 0 LYONS, TEHYA G 4 HENDERSON, TAYLOR G 0 TAYLOR, MORIAH G 0 POWELL, KENNEDY G 0 LEWIS, JADA G 0 FOSTER, ASHLEY G 0 MILLER-MCCRAY, SHAQ C 4 TEAM	JOHNSON, JOELLE F 0 0-1 DZIAK, KAMRYN G 0 0-2 HOSENDOVE, TAYLOR F 0 0-1 LYONS, TEHYA G 4 2-2 HENDERSON, TAYLOR G 0 0-2 TAYLOR, MORIAH G 0 0-1 POWELL, KENNEDY G 0 0-1 LEWIS, JADA G 0 0-1 FOSTER, ASHLEY G 0 0-1 MILLER-MCCRAY, SHAQ C 4 2-2 TEAM TEAM	JOHNSON, JOELLE F 0 0-1 0-1 DZIAK, KAMRYN G 0 0-2 0-1 HOSENDOVE, TAYLOR F 0 0-1 0-0 LYONS, TEHYA G 4 2-2 0-0 HENDERSON, TAYLOR G 0 0-2 0-0 TAYLOR, MORIAH G 0 0-1 0-1 POWELL, KENNEDY G 0 0-1 0-1 LEWIS, JADA G 0 0-1 0-1 FOSTER, ASHLEY G 0 0-1 0-1 MILLER-MCCRAY, SHAQ C 4 2-2 0-0 TEAM	JOHNSON, JOELLE F 0 0-1 0-1 0-0 DZIAK, KAMRYN G 0 0-2 0-1 0-0 HOSENDOVE, TAYLOR F 0 0-1 0-0 0-0 LYONS, TEHYA G 4 2-2 0-0 0-0 HENDERSON, TAYLOR G 0 0-2 0-0 0-0 TAYLOR, MORIAH G 0 0-1 0-1 0-0 POWELL, KENNEDY G 0 0-1 0-1 0-0 LEWIS, JADA G 0 0-1 0-1 0-0 FOSTER, ASHLEY G 0 0-1 0-1 0-0 MILLER-MCCRAY, SHAQ C 4 2-2 0-0 0-0	JOHNSON, JOELLE F 0 0-1 0-1 0-0 0 DZIAK, KAMRYN G 0 0-2 0-1 0-0 0 HOSENDOVE, TAYLOR F 0 0-1 0-0 0-0 4 LYONS, TEHYA G 4 2-2 0-0 0-0 0 HENDERSON, TAYLOR G 0 0-2 0-0 0-0 0 TAYLOR, MORIAH G 0 0-1 0-1 0-0 0 POWELL, KENNEDY G 0 0-1 0-1 0-0 0 LEWIS, JADA G 0 0-1 0-1 0-0 0 FOSTER, ASHLEY G 0 0-1 0-1 0-0 0 MILLER-MCCRAY, SHAQ C 4 2-2 0-0 0-0 0	JOHNSON, JOELLE F 0 0-1 0-1 0-0 0 0 DZIAK, KAMRYN G 0 0-2 0-1 0-0 0 0 HOSENDOVE, TAYLOR F 0 0-1 0-0 0-0 4 1 LYONS, TEHYA G 4 2-2 0-0 0-0 0 0 HENDERSON, TAYLOR G 0 0-2 0-0 0-0 0 1 TAYLOR, MORIAH G 0 0-1 0-1 0-0 0 0 POWELL, KENNEDY G 0 0-1 0-1 0-0 0 1 LEWIS, JADA G 0 0-1 0-1 0-0 0 0 FOSTER, ASHLEY G 0 0-1 0-1 0-0 0 0 MILLER-MCCRAY, SHAQ C 4 2-2 0-0 0-0 0 1 TEAM	JOHNSON, JOELLE F 0 0-1 0-1 0-0 0 0 DZIAK, KAMRYN G 0 0-2 0-1 0-0 0 0 0 HOSENDOVE, TAYLOR F 0 0-1 0-0 0-0 4 1 5 LYONS, TEHYA G 4 2-2 0-0 0-0 0 0 0 HENDERSON, TAYLOR G 0 0-2 0-0 0-0 0 1 1 TAYLOR, MORIAH G 0 0-1 0-1 0-0 0 0 0 POWELL, KENNEDY G 0 0-1 0-1 0-0 0 1 1 LEWIS, JADA G 0 0-1 0-1 0-0 0 0 0 FOSTER, ASHLEY G 0 0-1 0-1 0-0 0 0 0 MILLER-MCCRAY, SHAQ C 4 2-2 0-0 0-0 0 1<	JOHNSON, JOELLE F 0 0-1 0-1 0-0 0 0 0 0 DZIAK, KAMRYN G 0 0-2 0-1 0-0 0 0 0 0 HOSENDOVE, TAYLOR F 0 0-1 0-0 0-0 4 1 5 0 LYONS, TEHYA G 4 2-2 0-0 0-0 0 0 0 0 0 HENDERSON, TAYLOR G 0 0-2 0-0 0-0 0 1 1 0 TAYLOR, MORIAH G 0 0-1 0-1 0-0 0 0 0 0 0 POWELL, KENNEDY G 0 0-1 0-1 0-0 0 1 1 1 LEWIS, JADA G 0 0-1 0-1 0-0 0 0 0 1 MILLER-MCCRAY, SHAQ C 4 2-2 0-0 0-0 0 1<	JOHNSON, JOELLE F 0 0-1 0-1 0-0 0 0 0 1 DZIAK, KAMRYN G 0 0-2 0-1 0-0 0	JOHNSON, JOELLE F 0 0-1 0-1 0-0 0 0 0 1 1 DZIAK, KAMRYN G 0 0-2 0-1 0-0 0	JOHNSON, JOELLE F 0 0-1 0-1 0-0 0 0 0 1 1 0 DZIAK, KAMRYN G 0 0-2 0-1 0-0 0	JOHNSON, JOELLE F 0 0-1 0-1 0-0 0 0 0 1 1 0 0 DZIAK, KAMRYN G 0 0-2 0-1 0-0 0	JOHNSON, JOELLE F 0 0-1 0-1 0-0 0 0 0 1 1 0 0 3 DZIAK, KAMRYN G 0 0-2 0-1 0-0 0

Shooting By Period Period FG FG% 3FG 3FG% FT FT% 31% 2-4 3rd Qtr 5-16 0-3 00% 50% 4th Qtr 33% 50% 5-6 83% 5-15 3-6 0% 2nd Half 4-14 29% 0-6 00% 0-0 32% 70% 2nd Half 10-31 3-9 33% 7-10 Game 21-69 30.4% 6-23 26.1% 11-15 73.3%

Deadball Rebounds: 3,0

Game Notes:
Officials: Ty Bills, Karleena Tobin, Jennifer Rezac

Score	1st	2nd	3rd	4th	5th	TOT
APP	8	24	10	11	11	64
GSU	15	8	12	18	6	59

Points from (This Period)	APP	GSU
In the Paint	10	8
Off Turns	6	2
2nd Chance	3	0
Fast Break	4	2
Bench	0	4

Start Time: 06:02 PM ET End Time: 08:02 PM ET Game Duration: 2:00 Conference Game;

Official Play-By-Play Appalachian St. vs Georgia St. Second Quarter February 20, 2020 at GSU Sports Arena - Atlanta, GA



Period 2

Starters:
Appalachian St.: 5 STANLEY, PRE (G); 20 BIGOTT, BROOKE (G); 23 POLACEK, ASHLEY (G); 30 GOSNELL, LAINEY (F); 42 PLUMMER, BAYLEY (C); Georgia St.: 4 JOHNSON, JOELLE (F); 10 DZIAK, KAMRYN (G); 11 HOSENDOVE, TAYLOR (F); 12 LYONS, TEHYA (G); 32 HENDERSON, TAYLOR (G);

Time	VISITORS: Appalachian St.	Score	Margin	HOME: Georgia St.
10:00	SUB OUT: PORTER, MICHAELA			
10:00	SUB IN: GOSNELL, LAINEY			
09:56				TURNOVER (BADPASS) by TAYLOR, MORIAH
09:56	STEAL by STANLEY, PRE			
09:52	GOOD! LAYUP by POLACEK, ASHLEY [FB]	15-10	H 5	
09:38				MISSED 3PTR by FOSTER, ASHLEY
09:34	REBOUND (DEF) by PLUMMER, BAYLEY			
09:26	GOOD! 3PTR by GOSNELL, LAINEY	15-13	H 2	
09:26	ASSIST by POLACEK, ASHLEY			
09:05				MISSED 3PTR by TAYLOR, MORIAH
09:02				REBOUND (OFF) by HOSENDOVE, TAYLOR
09:01	TURNOVER (LOCTRALL) L. CTANILEY, PRE			TURNOVER (TRAVEL) by TAYLOR, MORIAH
08:48	TURNOVER (LOSTBALL) by STANLEY, PRE			
08:48				STEAL by TAYLOR, MORIAH
08:44	OTEAL by DOLACEK AGUILEY			TURNOVER (LOSTBALL) by HOSENDOVE, TAYLOR
08:44	STEAL by POLACEK, ASHLEY			
08:29	MISSED JUMPER by STANLEY, PRE			
08:26	REBOUND (OFF) by TEAM			OUR OUT, TAVE OR MORIALI
08:25				SUB OUT: TAYLOR, MORIAH SUB IN: LYONS, TEHYA
08:25	OUD OUT: OTANII EV DDE			SUB IN: LYONS, IERTA
08:25	SUB OUT: STANLEY, PRE			
08:25	SUB IN: BIGOTT, BROOKE			
08:10	MISSED JUMPER by PLUMMER, BAYLEY			
08:07	REBOUND (OFF) by PLUMMER, BAYLEY			
08:07	MISSED LAYUP by PLUMMER, BAYLEY			DEDOLIND (DEE) L. LIGOENDONE TANK OD
08:03	FOUR (PERSONALLY POLACEIX AGUILEY			REBOUND (DEF) by HOSENDOVE, TAYLOR
08:00	FOUL (PERSONAL) by POLACEK, ASHLEY	47.40	11.4	OCODI HIMPED IN LIVONO, TELIVA IDNE
07:52		17-13	H 4	GOOD! JUMPER by LYONS, TEHYA [PNT]
07:52				ASSIST by HOSENDOVE, TAYLOR
07:39				FOUL (PERSONAL) by FOSTER, ASHLEY
07:39				SUB OUT: FOSTER, ASHLEY
07:39	OLID OLIT: MATHEMA MICOLA			SUB IN: HENDERSON, TAYLOR
07:39	SUB OUT: MATHEWS, NICOLA			
07:39	SUB IN: STANLEY, PRE	47.45		
07:25	GOOD! LAYUP by PLUMMER, BAYLEY	17-15	H 2	
07:25	ASSIST by STANLEY, PRE			FOUR (PERSONAL) L. LEMMO LARA
07:25				FOUL (PERSONAL) by LEWIS, JADA
07:25				SUB OUT: LEWIS, JADA
07:25	COOR ET his DILLIAMED DAVI EV	47.40	114	SUB IN: POWELL, KENNEDY
07:23 07:06	GOOD! FT by PLUMMER, BAYLEY	17-16	H 1	TURNOVER (RADRASS) by HOSENDOVE TAVI OR
07:06	STEAL by STANLEY, PRE			TURNOVER (BADPASS) by HOSENDOVE, TAYLOR
06:58	MISSED 3PTR by STANLEY, PRE			
06:54	WIGGED OF IN BY STANLET, FILE			REBOUND (DEF) by HENDERSON, TAYLOR
06:50		19-16	H 3	GOOD! LAYUP by LYONS, TEHYA [FB]
06:50		13-10	113	ASSIST by HENDERSON, TAYLOR
06:35	MISSED 3PTR by GOSNELL, LAINEY			AGGIGT BY FIENDERGON, TATEOR
06:30	WIGGED OF TREDY GOONEEL, LAINET			REBOUND (DEF) by POWELL, KENNEDY
06:27				TURNOVER (OTHER) by HENDERSON, TAYLOR
06:17	TURNOVER (BADPASS) by POLACEK, ASHLEY			TOTALOVER (OTHER) BY THE NOCK, TATEOR
06:07	TOTALOUTER (BABI AGG) BY TOLAGER, AGTILL T			MISSED JUMPER by DZIAK, KAMRYN
06:04				REBOUND (OFF) by HOSENDOVE, TAYLOR
06:02				TURNOVER (BADPASS) by HOSENDOVE, TAYLOR
06:02	STEAL by STANLEY, PRE			TOTATOVER (BADI AGG) BY FIGGENDOVE, TATEOR
05:58	GOOD! LAYUP by STANLEY, PRE [FB]	19-18	H 1	
05:39	GOOD: LATOR BY STAINLET, FRE [FD]	19-10	11.1	MISSED JUMPER by HOSENDOVE, TAYLOR
05:39	REBOUND (DEF) by PLUMMER, BAYLEY			WIIOGED JUIVIF LIT DY MOSENDOVE, TAYLOR
05:35	GOOD! 3PTR by GOSNELL, LAINEY	19-21	V 2	
05:28	•	19-21	v Z	
05:28	ASSIST by POLACEK, ASHLEY			TIMEOUT 200FO
05:25				TIMEOUT 30SEC
				MISSED 2DTD by DOMELL VENNEDY
05:11	PEROLIND (DEE) by DLUMMED DAVIEV			MISSED 3PTR by POWELL, KENNEDY
05:08	REBOUND (DEF) by PLUMMER, BAYLEY			FOUR (DEDOOMAL) by DOMELL ((E) 1959)
04:59	COOR ET by BLUMMER BAYESY	10.00	\/ a	FOUL (PERSONAL) by POWELL, KENNEDY
04:59	GOOD! FT by PLUMMER, BAYLEY	19-22	V 3	
04:59	GOOD! FT by PLUMMER, BAYLEY	19-23	V 4	
04:59				SUB OUT: POWELL, KENNEDY
UV-F0				SUB IN: MILLER-MCCRAY, SHAQ
04:59				*#00FB -=== : ==:
04:44 04:42				MISSED 3PTR by DZIAK, KAMRYN REBOUND (OFF) by HOSENDOVE, TAYLOR

Time	VISITORS: Appalachian St.	Score	Margin	HOME: Georgia St.
04:42	FOUL (PERSONAL) by STANLEY, PRE			
04:40				MISSED JUMPER by HENDERSON, TAYLOR
04:36				REBOUND (OFF) by HOSENDOVE, TAYLOR
04:34				TIMEOUT 30SEC
04:16				TURNOVER (SHOTCLOCK) by TEAM
04:16				SUB OUT: DZIAK, KAMRYN
04:16				SUB OUT: LYONS, TEHYA
04:16				SUB IN: TAYLOR, MORIAH
04:16				SUB IN: LEWIS, JADA
03:57	GOOD! JUMPER by PLUMMER, BAYLEY	19-25	V 6	
03:57	ASSIST by BIGOTT, BROOKE			
03:35		21-25	V 4	GOOD! JUMPER by MILLER-MCCRAY, SHAQ [PNT]
03:22	MISSED 3PTR by POLACEK, ASHLEY			
03:19				REBOUND (DEF) by MILLER-MCCRAY, SHAQ
03:13				MISSED 3PTR by LEWIS, JADA
03:10	REBOUND (DEF) by TEAM			
03:10				SUB OUT: HOSENDOVE, TAYLOR
03:10				SUB IN: JOHNSON, JOELLE
03:10	SUB OUT: GOSNELL, LAINEY			
03:10	SUB IN: HAMPTON, ARMANI			
02:42	MISSED JUMPER by STANLEY, PRE			
02:38	REBOUND (OFF) by HAMPTON, ARMANI			
02:38	MISSED LAYUP by HAMPTON, ARMANI			
02:35	REBOUND (OFF) by HAMPTON, ARMANI			
02:20	GOOD! 3PTR by BIGOTT, BROOKE	21-28	V 7	
02:20	ASSIST by POLACEK, ASHLEY			
02:00				MISSED JUMPER by HENDERSON, TAYLOR
01:56	REBOUND (DEF) by HAMPTON, ARMANI			
01:44	GOOD! LAYUP by PLUMMER, BAYLEY	21-30	V 9	
01:29				TURNOVER (BADPASS) by JOHNSON, JOELLE
01:29	STEAL by PLUMMER, BAYLEY			
01:09	TURNOVER (TRAVEL) by PLUMMER, BAYLEY			
00:52		23-30	V 7	GOOD! LAYUP by MILLER-MCCRAY, SHAQ [PNT]
00:52				ASSIST by JOHNSON, JOELLE
00:25	GOOD! JUMPER by POLACEK, ASHLEY	23-32	V 9	· · · · · · · · · · · · · · · · · · ·
00:01				MISSED 3PTR by JOHNSON, JOELLE
00:00	REBOUND (DEF) by PLUMMER, BAYLEY			

Appalachian St. 32, Georgia St. 23

Points from (This Period)	APP	GSU
In the Paint	10	8
Off Turns	6	2
2nd Chance	3	0
Fast Break	4	2
Bench	0	4

Official Box Score Appalachian St. vs Georgia St. Second Half Statistics Only February 20, 2020 at GSU Sports Arena - Atlanta, GA



Appalachian St. 21

- 1																
No.	Player	S	Pts	FG	3FG	FT	OR	DR	TR	PF	Α	TO	Blk	Stl	Min	+/-
04	MATHEWS, NICOLA	G	0	0-0	0-0	0-0	0	0	0	0	0	0	0	0	0	0
05	STANLEY, PRE	G	3	1-3	1-1	0-0	1	0	1	2	0	3	0	0	18	-8
00	PORTER, MICHAELA	G	0	0-1	0-1	0-0	0	1	1	0	0	1	0	0	4	3
14	HAMPTON, ARMANI	F	0	0-0	0-0	0-0	0	0	0	0	0	0	0	0	0	0
20	BIGOTT, BROOKE	G	0	0-1	0-1	0-0	0	2	2	0	1	2	0	0	20	-9
23	POLACEK, ASHLEY	G	2	1-3	0-1	0-0	0	0	0	0	1	2	0	0	18	-13
30	GOSNELL, LAINEY	F	11	5-10	0-5	1-2	0	5	5	2	2	1	0	0	20	-9
42	PLUMMER, BAYLEY	С	5	2-7	0-0	1-3	3	9	12	1	2	1	3	0	18	-5
44	MCDONALD, HAILE	F	0	0-2	0-1	0-0	0	0	0	1	0	0	0	0	2	-4
	TEAM		0	0-0	0-0	0-0	1	0	1	0	0	0	0	0	0	
	TOTALS		21	9-27	1-10	2-5	5	17	22	6	6	10	3	0	100	

Shooting By Period FG FG% 3FG 3FG% FT FT% Period 3rd Qtr 4-14 29% 1-7 14% 1-3 33% 00% 1-2 4th Qtr 5-13 38% 0-3 50% 2nd Half 9-27 33% 1-10 10% 2-5 40% 36.4% 6-22 27.3% 71.4% Game 24-66 10-14

Deadball Rebounds: 3,0 Last FG Half: APP 4th-01:02

Georgia St. 30

Oct	ngia ot. 30															
No.	Player	S	Pts	FG	3FG	FT	OR	DR	TR	PF	Α	TO	Blk	Stl	Min	+/-
01	TAYLOR, MORIAH	G	11	3-6	3-6	2-2	1	0	1	0	0	0	0	2	15	3
02	POWELL, KENNEDY	G	0	0-0	0-0	0-0	0	0	0	0	0	0	0	0	0	0
04	JOHNSON, JOELLE	F	2	1-4	0-0	0-0	0	2	2	2	2	0	0	0	10	5
10	DZIAK, KAMRYN	G	0	0-3	0-1	0-0	0	1	1	2	1	1	0	1	15	13
11	HOSENDOVE, TAYLOR	F	10	3-8	0-0	4-6	2	5	7	1	2	0	0	1	18	13
12	LYONS, TEHYA	G	0	0-0	0-0	0-0	0	0	0	0	0	0	0	0	5	6
13	LEWIS, JADA	G	1	0-2	0-2	1-2	0	1	1	1	1	0	0	1	12	0
14	FOSTER, ASHLEY	G	0	0-0	0-0	0-0	0	0	0	0	0	0	0	0	0	0
30	MILLER-MCCRAY, SHAQ	С	0	0-1	0-0	0-0	0	0	0	0	0	0	0	1	5	-4
32	HENDERSON, TAYLOR	G	6	3-7	0-0	0-0	1	5	6	2	2	1	1	1	20	9
	TEAM		0	0-0	0-0	0-0	1	0	1	0	0	0	0	0	0	
	TOTALS		30	10-31	3-9	7-10	5	14	19	8	8	2	1	7	100	

Shooting By Period						
Period	FG	FG%	3FG	3FG%	FT	FT%
3rd Qtr	5-16	31%	0-3	00%	2-4	50%
4th Qtr	5-15	33%	3-6	50%	5-6	83%
2nd Half	10-31	32%	3-9	33%	7-10	70%
Game	21-69	30.4%	6-23	26.1%	11-15	73.3%

Deadball Rebounds: 3,0 Last FG Half: GSU 4th-02:28

<u>Game Notes:</u>
Officials: **Ty Bills,Karleena Tobin,Jennifer Rezac**Attendance: **416**

Start Time: 06:02 PM ET End Time: 08:02 PM ET Game Duration: 2:00 Conference Game:

Score	1st	2nd	3rd	4th	5th	TOT
APP	8	24	10	11	11	64
GSU	15	8	12	18	6	59

Points from (This Period)	APP	GSU
In the Paint	14	12
Off Turns	2	8
2nd Chance	3	7
Fast Break	2	10
Bench	0	12

Official Box Score Appalachian St. vs Georgia St. Third Quarter Statistics Only February 20, 2020 at GSU Sports Arena - Atlanta, GA



Appalachian St. 32

No.	Player	S	Pts	FG	3FG	FT	OR	DR	TR	PF	Α	TO	Blk	Stl	Min	+/-
05	STANLEY, PRE	G	3	1-1	1-1	0-0	0	0	0	1	0	0	0	0	10	-2
20	BIGOTT, BROOKE	G	0	0-1	0-1	0-0	0	2	2	0	1	1	0	0	10	-2
23	POLACEK, ASHLEY	G	0	0-1	0-1	0-0	0	0	0	0	0	1	0	0	8	-6
30	GOSNELL, LAINEY	F	4	2-5	0-3	0-0	0	1	1	1	1	1	0	0	10	-2
42	PLUMMER, BAYLEY	С	3	1-4	0-0	1-3	3	4	7	0	1	1	1	0	8	2
00	PORTER, MICHAELA	G	0	0-0	0-0	0-0	0	1	1	0	0	1	0	0	2	4
04	MATHEWS, NICOLA	G	0	0-0	0-0	0-0	0	0	0	0	0	0	0	0	0	0
14	HAMPTON, ARMANI	F	0	0-0	0-0	0-0	0	0	0	0	0	0	0	0	0	0
44	MCDONALD, HAILE	F	0	0-2	0-1	0-0	0	0	0	1	0	0	0	0	2	-4
	TEAM						0	0	0	0		0				
	TOTALS		10	4-14	1-7	1-3	3	8	11	3	3	5	1	0	50	

Shooting By Period FG% 3FG% Period FG 3FG FT FT% 5th Qtr 71% 50% 0-0 0% 5-7 1-2 2nd Half 5-7 71% 1-2 50% 0-0 0% 6-22 Game 24-66 36.4% 27.3% 10-14 71.4%

Deadball Rebounds: 3,0

Georgia St. 36

Oet	ngia ot. Ju															
No.	Player	S	Pts	FG	3FG	FT	OR	DR	TR	PF	Α	TO	Blk	Stl	Min	+/-
04	JOHNSON, JOELLE	F	2	1-3	0-0	0-0	0	2	2	1	1	0	0	0	7	2
10	DZIAK, KAMRYN	G	0	0-1	0-0	0-0	0	0	0	1	1	1	0	1	5	6
11	HOSENDOVE, TAYLOR	F	4	1-5	0-0	2-4	1	4	5	0	1	0	0	0	8	6
12	LYONS, TEHYA	G	0	0-0	0-0	0-0	0	0	0	0	0	0	0	0	5	6
32	HENDERSON, TAYLOR	G	6	3-3	0-0	0-0	1	2	3	1	0	1	0	1	10	2
01	TAYLOR, MORIAH	G	0	0-2	0-2	0-0	1	0	1	0	0	0	0	0	5	-4
02	POWELL, KENNEDY	G	0	0-0	0-0	0-0	0	0	0	0	0	0	0	0	0	0
13	LEWIS, JADA	G	0	0-1	0-1	0-0	0	0	0	1	0	0	0	0	5	-4
14	FOSTER, ASHLEY	G	0	0-0	0-0	0-0	0	0	0	0	0	0	0	0	0	0
30	MILLER-MCCRAY, SHAQ	С	0	0-1	0-0	0-0	0	0	0	0	0	0	0	1	5	-4
	TEAM						0	0	0	0		0				
	TOTALS		12	5-16	0-3	2-4	3	8	11	4	3	2	0	3	50	

Shooting By Period Period FG FG% 3FG 3FG% FT FT% 5th Qtr 2-7 29% 2-3 67% 0-0 0% 2nd Half 2-7 29% 2-3 67% 0-0 0% 6-23 26.1% Game 21-69 30.4% 11-15 73.3%

Deadball Rebounds: 3,0

<u>Game Notes:</u>
Officials: Ty Bills,Karleena Tobin,Jennifer Rezac
Attendance: 416

Start Time: 06:02 PM ET
End Time: 08:02 PM ET
Game Duration: 2:00
Conference Game;

I	Score	1st	2nd	3rd	4th	5th	TOT
	APP	8	24	10	11	11	64
	GSU	15	8	12	18	6	59

Points from (This Period)	APP	GSU
In the Paint	6	8
Off Turns	2	2
2nd Chance	3	4
Fast Break	2	2
Bench	0	0

Official Play-By-Play Appalachian St. vs Georgia St. Third Quarter February 20, 2020 at GSU Sports Arena - Atlanta, GA



Period 3

Starters:
Appalachian St.: 5 STANLEY, PRE (G); 20 BIGOTT, BROOKE (G); 23 POLACEK, ASHLEY (G); 30 GOSNELL, LAINEY (F); 42 PLUMMER, BAYLEY (C); Georgia St.: 4 JOHNSON, JOELLE (F); 10 DZIAK, KAMRYN (G); 11 HOSENDOVE, TAYLOR (F); 12 LYONS, TEHYA (G); 32 HENDERSON, TAYLOR (G);

Time	VISITORS: Appalachian St.	Score	Margin	HOME: Georgia St.
10:00				SUB OUT: TAYLOR, MORIAH
10:00				SUB OUT: LEWIS, JADA
10:00				SUB OUT: MILLER-MCCRAY, SHAQ
10:00				SUB IN: DZIAK, KAMRYN
10:00				SUB IN: HOSENDOVE, TAYLOR
10:00	SUB OUT: HAMPTON, ARMANI			SUB IN: LYONS, TEHYA
10:00	SUB IN: GOSNELL, LAINEY			
09:34	MISSED 3PTR by BIGOTT, BROOKE			
09:30	MIGGES OF THE STREET, BROCKE			REBOUND (DEF) by HOSENDOVE, TAYLOR
09:15		25-32	V 7	GOOD! JUMPER by HENDERSON, TAYLOR
09:15				ASSIST by JOHNSON, JOELLE
09:01	TURNOVER (BADPASS) by BIGOTT, BROOKE			,
09:01				STEAL by DZIAK, KAMRYN
08:43				MISSED JUMPER by HOSENDOVE, TAYLOR
08:40	REBOUND (DEF) by PLUMMER, BAYLEY			
08:29	MISSED LAYUP by PLUMMER, BAYLEY			
08:27	REBOUND (OFF) by PLUMMER, BAYLEY			
08:27	GOOD! LAYUP by PLUMMER, BAYLEY	25-34	V 9	
08:27				FOUL (PERSONAL) by HENDERSON, TAYLOR
08:27	MISSED FT by PLUMMER, BAYLEY			
08:26				REBOUND (DEF) by JOHNSON, JOELLE
08:15	DEPOLIND (DEE) L. BULLMAED, DAVIE DV			MISSED JUMPER by HOSENDOVE, TAYLOR
08:13	REBOUND (DEF) by PLUMMER, BAYLEY			
07:49	MISSED 3PTR by GOSNELL, LAINEY			DEDOLIND (DEE) In HENDEDOOM TAYLOR
07:45				REBOUND (DEF) by HENDERSON, TAYLOR
07:40 07:36	REBOUND (DEF) by BIGOTT, BROOKE			MISSED JUMPER by DZIAK, KAMRYN
07:30	MISSED JUMPER by PLUMMER, BAYLEY			
07:18	WIGSED JOWIFER BY FLOWWILL, BATLET			REBOUND (DEF) by JOHNSON, JOELLE
07:05		27-34	V 7	GOOD! JUMPER by HOSENDOVE, TAYLOR [PNT]
07:05		27 04		ASSIST by DZIAK, KAMRYN
06:43	FOUL (OFF) by GOSNELL, LAINEY			needer by Belink, rounklink
06:43	TURNOVER (OFFENSIVE) by GOSNELL, LAINEY			
06:43	SUB OUT: PLUMMER, BAYLEY			
06:43	SUB IN: MCDONALD, HAILE			
06:27				MISSED JUMPER by JOHNSON, JOELLE
06:23	REBOUND (DEF) by BIGOTT, BROOKE			
06:09	MISSED LAYUP by MCDONALD, HAILE			
06:07				REBOUND (DEF) by HOSENDOVE, TAYLOR
05:58	FOUL (PERSONAL) by MCDONALD, HAILE			
05:58				MISSED FT by HOSENDOVE, TAYLOR
05:58				REBOUND (OFF) by TEAM
05:58				MISSED FT by HOSENDOVE, TAYLOR
05:53				REBOUND (OFF) by HENDERSON, TAYLOR
05:53		29-34	V 5	GOOD! LAYUP by HENDERSON, TAYLOR
05:39	MISSED 3PTR by POLACEK, ASHLEY			
05:34		04.04	1/0	REBOUND (DEF) by HOSENDOVE, TAYLOR
05:19		31-34	V 3	GOOD! LAYUP by JOHNSON, JOELLE
05:19 05:01	MISSED 2DTD by MCDONALD, HALLE			ASSIST by HOSENDOVE, TAYLOR
04:58	MISSED 3PTR by MCDONALD, HAILE			REBOUND (DEF) by HOSENDOVE, TAYLOR
04:54				FOUL (OFF) by DZIAK, KAMRYN
04:54				TURNOVER (OFFENSIVE) by DZIAK, KAMRYN
04:53				TORNOVER (OTTENOIVE) BY BZIAR, RAWKIN
04:53				SUB OUT: JOHNSON, JOELLE
04:53				SUB OUT: DZIAK, KAMRYN
04:53				SUB OUT: LYONS, TEHYA
04:53				SUB IN: TAYLOR, MORIAH
04:53				SUB IN: LEWIS, JADA
04:53				SUB IN: MILLER-MCCRAY, SHAQ
04:53	SUB OUT: MCDONALD, HAILE			
04:53	SUB IN: PLUMMER, BAYLEY			
04:25	MISSED 3PTR by GOSNELL, LAINEY			
04:20				REBOUND (DEF) by HENDERSON, TAYLOR
04:09				MISSED 3PTR by LEWIS, JADA
04:06				REBOUND (OFF) by TAYLOR, MORIAH
03:54				MISSED 3PTR by TAYLOR, MORIAH
03:51				REBOUND (OFF) by HOSENDOVE, TAYLOR

Time	VISITORS: Appalachian St.	Score	Margin	HOME: Georgia St.
03:51		32-34	V 2	GOOD! FT by HOSENDOVE, TAYLOR
03:51		33-34	V 1	GOOD! FT by HOSENDOVE, TAYLOR
03:30	GOOD! 3PTR by STANLEY, PRE	33-37	V 4	
03:30	ASSIST by GOSNELL, LAINEY			
03:08				MISSED LAYUP by HOSENDOVE, TAYLOR
03:06	REBOUND (DEF) by PLUMMER, BAYLEY			
02:50	MISSED 3PTR by GOSNELL, LAINEY			
02:46	REBOUND (OFF) by PLUMMER, BAYLEY			
02:40	TURNOVER (LOSTBALL) by POLACEK, ASHLEY			
02:40				STEAL by HENDERSON, TAYLOR
02:36		35-37	V 2	GOOD! LAYUP by HENDERSON, TAYLOR [FB]
02:24	MISSED LAYUP by PLUMMER, BAYLEY			
02:20	REBOUND (OFF) by PLUMMER, BAYLEY			
02:20				FOUL (PERSONAL) by LEWIS, JADA
02:20	MISSED FT by PLUMMER, BAYLEY			•
02:20	REBOUND (OFF) by TEAM			
02:20	GOOD! FT by PLUMMER, BAYLEY	35-38	V 3	
02:01				MISSED JUMPER by HOSENDOVE, TAYLOR
01:59	REBOUND (DEF) by GOSNELL, LAINEY			
01:48	TURNOVER (LOSTBALL) by PLUMMER, BAYLEY			
01:48				STEAL by MILLER-MCCRAY, SHAQ
01:48				SUB OUT: HOSENDOVE, TAYLOR
01:48				SUB IN: JOHNSON, JOELLE
01:48	SUB OUT: POLACEK, ASHLEY			·
01:48	SUB IN: PORTER, MICHAELA			
01:43				TURNOVER (BADPASS) by HENDERSON, TAYLOR
01:43				FOUL (PERSONAL) by JOHNSON, JOELLE
01:37	GOOD! LAYUP by GOSNELL, LAINEY	35-40	V 5	· / ·
01:37	ASSIST by PLUMMER, BAYLEY			
01:19				MISSED JUMPER by JOHNSON, JOELLE
01:19	BLOCK by PLUMMER, BAYLEY			•
01:13	REBOUND (DEF) by PORTER, MICHAELA			
00:58	TURNOVER (TRAVEL) by PORTER, MICHAELA			
00:42	, , , , , , , , , , , , , , , , , , , ,			MISSED JUMPER by MILLER-MCCRAY, SHAQ
00:39	REBOUND (DEF) by PLUMMER, BAYLEY			
00:36	GOOD! LAYUP by GOSNELL, LAINEY [FB/PNT]	35-42	V 7	
00:36	ASSIST by BIGOTT, BROOKE	33 42		
00:01				MISSED 3PTR by TAYLOR, MORIAH
00:00				REBOUND (OFF) by TEAM

Appalachian St. 42, Georgia St. 35

Points from (This Period)	APP	GSU
In the Paint	6	8
Off Turns	2	2
2nd Chance	3	4
Fast Break	2	2
Bench	0	0

Official Box Score Appalachian St. vs Georgia St. Fourth Quarter Statistics Only February 20, 2020 at GSU Sports Arena - Atlanta, GA



Appalachian St. 11

No.	Player	S	Pts	FG	3FG	FT	OR	DR	TR	PF	Α	TO	Blk	Stl	Min	+/-
05	STANLEY, PRE	G	0	0-2	0-0	0-0	1	0	1	1	0	3	0	0	8	-6
20	BIGOTT, BROOKE	G	0	0-0	0-0	0-0	0	0	0	0	0	1	0	0	10	-7
23	POLACEK, ASHLEY	G	2	1-2	0-0	0-0	0	0	0	0	1	1	0	0	10	-7
30	GOSNELL, LAINEY	F	7	3-5	0-2	1-2	0	4	4	1	1	0	0	0	10	-7
42	PLUMMER, BAYLEY	С	2	1-3	0-0	0-0	0	5	5	1	1	0	2	0	10	-7
00	PORTER, MICHAELA	G	0	0-1	0-1	0-0	0	0	0	0	0	0	0	0	2	-1
04	MATHEWS, NICOLA	G	0	0-0	0-0	0-0	0	0	0	0	0	0	0	0	0	0
14	HAMPTON, ARMANI	F	0	0-0	0-0	0-0	0	0	0	0	0	0	0	0	0	0
44	MCDONALD, HAILE	F	0	0-0	0-0	0-0	0	0	0	0	0	0	0	0	0	0
	TEAM						1	0	1	0		0				
	TOTALS		11	5-13	0-3	1-2	2	9	11	3	3	5	2	0	50	

 Shooting By Period
 FG
 FG%
 3FG
 3FG%
 FT
 FT%

 Game
 24-66
 36.4%
 6-22
 27.3%
 10-14
 71.4%

Deadball Rebounds: 3,0

Georgia St. 18

~~	orgia oti 10															
No.	Player	S	Pts	FG	3FG	FT	OR	DR	TR	PF	Α	TO	Blk	Stl	Min	+/-
04	JOHNSON, JOELLE	F	0	0-1	0-0	0-0	0	0	0	1	1	0	0	0	3	3
10	DZIAK, KAMRYN	G	0	0-2	0-1	0-0	0	1	1	1	0	0	0	0	10	7
11	HOSENDOVE, TAYLOR	F	6	2-3	0-0	2-2	1	1	2	1	1	0	0	1	10	7
12	LYONS, TEHYA	G	0	0-0	0-0	0-0	0	0	0	0	0	0	0	0	0	0
32	HENDERSON, TAYLOR	G	0	0-4	0-0	0-0	0	3	3	1	2	0	1	0	10	7
01	TAYLOR, MORIAH	G	11	3-4	3-4	2-2	0	0	0	0	0	0	0	2	10	7
02	POWELL, KENNEDY	G	0	0-0	0-0	0-0	0	0	0	0	0	0	0	0	0	0
13	LEWIS, JADA	G	1	0-1	0-1	1-2	0	1	1	0	1	0	0	1	7	4
14	FOSTER, ASHLEY	G	0	0-0	0-0	0-0	0	0	0	0	0	0	0	0	0	0
30	MILLER-MCCRAY, SHAQ	С	0	0-0	0-0	0-0	0	0	0	0	0	0	0	0	0	0
	TEAM						1	0	1	0		0				
	TOTALS		18	5-15	3-6	5-6	2	6	8	4	5	0	1	4	50	

 Shooting By Period
 FG
 FG%
 3FG
 3FG%
 FT
 FT%

 Game
 21-69
 30.4%
 6-23
 26.1%
 11-15
 73.3%

Deadball Rebounds: 3,0

<u>Game Notes:</u>
Officials: **Ty Bills,Karleena Tobin,Jennifer Rezac**Attendance: **416**

Score	1st	2nd	3rd	4th	5th	TOT
APP	8	24	10	11	11	64
GSU	15	8	12	18	6	50

rollita ilolli (Tilla rellou)	AFF	630
In the Paint	8	4
Off Turns	0	6
2nd Chance	0	3
Fast Break	0	8
Bench	0	12

Start Time: 06:02 PM ET End Time: 08:02 PM ET Game Duration: 2:00 Conference Game;

Official Play-By-Play Appalachian St. vs Georgia St. Fourth Quarter February 20, 2020 at GSU Sports Arena - Atlanta, GA



Period 4

Starters:
Appalachian St.: 5 STANLEY, PRE (G); 20 BIGOTT, BROOKE (G); 23 POLACEK, ASHLEY (G); 30 GOSNELL, LAINEY (F); 42 PLUMMER, BAYLEY (C); Georgia St.: 4 JOHNSON, JOELLE (F); 10 DZIAK, KAMRYN (G); 11 HOSENDOVE, TAYLOR (F); 12 LYONS, TEHYA (G); 32 HENDERSON, TAYLOR (G);

Time V	/ISITORS: Appalachian St.	Score	Margin	HOME: Georgia St.
10:00				SUB OUT: LEWIS, JADA
10:00				SUB OUT: MILLER-MCCRAY, SHAQ
10:00				SUB IN: DZIAK, KAMRYN
10:00 SI	LIR OLIT: STANI EV DDE			SUB IN: HOSENDOVE, TAYLOR
	UB OUT: STANLEY, PRE UB IN: POLACEK, ASHLEY			
	ISSED 3PTR by GOSNELL, LAINEY			
09:46	IOOLD 31 III BY GOONLLE, LAINET			REBOUND (DEF) by HENDERSON, TAYLOR
09:34		38-42	V 4	GOOD! 3PTR by TAYLOR, MORIAH
09:34				ASSIST by HOSENDOVE, TAYLOR
09:24 G	OOD! LAYUP by GOSNELL, LAINEY	38-44	V 6	•
09:24 A	SSIST by POLACEK, ASHLEY			
09:03		40-44	V 4	GOOD! JUMPER by HOSENDOVE, TAYLOR
09:03				ASSIST by JOHNSON, JOELLE
08:56 M	ISSED 3PTR by PORTER, MICHAELA			
08:52				REBOUND (DEF) by HENDERSON, TAYLOR
08:47				MISSED 3PTR by TAYLOR, MORIAH
	EBOUND (DEF) by PLUMMER, BAYLEY			
	OOD! JUMPER by PLUMMER, BAYLEY	40-46	V 6	
	SSIST by GOSNELL, LAINEY			MICOED HIMPED IV. JOHNOON JOELLE
08:13	EBOUND (DEF) by PLUMMER, BAYLEY			MISSED JUMPER by JOHNSON, JOELLE
	URNOVER (TRAVEL) by POLACEK, ASHLEY			
	UB OUT: PORTER, MICHAELA			
	UB IN: STANLEY, PRE			
07:49	00 111 011 1121 112	43-46	V 3	GOOD! 3PTR by TAYLOR, MORIAH [FB]
07:49				ASSIST by HENDERSON, TAYLOR
	ISSED 3PTR by GOSNELL, LAINEY			, , , , , , , , , , , , , , , , , , ,
07:26	·			REBOUND (DEF) by HENDERSON, TAYLOR
07:12				MISSED JUMPER by DZIAK, KAMRYN
07:08 RI	EBOUND (DEF) by PLUMMER, BAYLEY			
06:56				FOUL (PERSONAL) by JOHNSON, JOELLE
06:56 M	ISSED FT by GOSNELL, LAINEY			
	EBOUND (OFF) by TEAM			
	OOD! FT by GOSNELL, LAINEY	43-47	V 4	
06:56				SUB OUT: JOHNSON, JOELLE
06:56				SUB IN: LEWIS, JADA
	OUL (PERSONAL) by PLUMMER, BAYLEY	44.47	1/0	OOODI ET IV. HOOENDOVE TAVI OD
06:30		44-47 45-47	V 3 V 2	GOOD! FT by HOSENDOVE, TAYLOR
06:30 06:11 TU	URNOVER (LOSTBALL) by STANLEY, PRE	45-47	V Z	GOOD! FT by HOSENDOVE, TAYLOR
06:11	UNIVOVER (LOSTBALL) BY STANLET, FILE			STEAL by TAYLOR, MORIAH
	OUL (PERSONAL) by STANLEY, PRE			
06:07	(46-47	V 1	GOOD! FT by TAYLOR, MORIAH [FB]
06:07		47-47	Т	GOOD! FT by TAYLOR, MORIAH [FB]
05:53 M	ISSED LAYUP by PLUMMER, BAYLEY			<u> </u>
05:53				BLOCK by HENDERSON, TAYLOR
05:52 RI	EBOUND (OFF) by TEAM			
05:52 TI	MEOUT 30SEC			
05:52				
05:37				FOUL (PERSONAL) by HOSENDOVE, TAYLOR
	URNOVER (LOSTBALL) by STANLEY, PRE			··
05:31				STEAL by HOSENDOVE, TAYLOR
05:17	EDOUND (DEE) L. COONELL			MISSED JUMPER by HENDERSON, TAYLOR
	EBOUND (DEF) by GOSNELL, LAINEY	47.40	V 2	
	OOD! LAYUP by GOSNELL, LAINEY	47-49	V 2	MISSED HIMDED by HENDERSON, TAYLOR
04:48 BI	LOCK by PLUMMER, BAYLEY			MISSED JUMPER by HENDERSON, TAYLOR
	EBOUND (DEF) by PLUMMER, BAYLEY			
04:46	(SE.) Sy . ESWINELY DY LET			
	ISSED JUMPER by PLUMMER, BAYLEY			
	EBOUND (OFF) by STANLEY, PRE			
	ISSED JUMPER by STANLEY, PRE			
04:08				REBOUND (DEF) by HOSENDOVE, TAYLOR
03:49				MISSED 3PTR by DZIAK, KAMRYN
03:44 RI	EBOUND (DEF) by GOSNELL, LAINEY			
	ISSED JUMPER by STANLEY, PRE			
03:18				REBOUND (DEF) by DZIAK, KAMRYN
03:12		49-49	Т	GOOD! LAYUP by HOSENDOVE, TAYLOR [FB]
03:12				ASSIST by LEWIS, JADA

Time	VISITORS: Appalachian St.	Score	Margin	HOME: Georgia St.
02:53	GOOD! LAYUP by GOSNELL, LAINEY	49-51	V 2	
02:53	ASSIST by PLUMMER, BAYLEY			
02:32				MISSED 3PTR by LEWIS, JADA
02:29				REBOUND (OFF) by HOSENDOVE, TAYLOR
02:29				MISSED LAYUP by HOSENDOVE, TAYLOR
02:29	BLOCK by PLUMMER, BAYLEY			
02:29				REBOUND (OFF) by TEAM
02:28		52-51	H 1	GOOD! 3PTR by TAYLOR, MORIAH
02:28				ASSIST by HENDERSON, TAYLOR
01:58	TURNOVER (LOSTBALL) by BIGOTT, BROOKE			
01:58				STEAL by TAYLOR, MORIAH
01:39				MISSED LAYUP by HENDERSON, TAYLOR
01:37	REBOUND (DEF) by PLUMMER, BAYLEY			
01:26				FOUL (PERSONAL) by DZIAK, KAMRYN
01:23				FOUL (PERSONAL) by HENDERSON, TAYLOR
01:16	TURNOVER (LOSTBALL) by STANLEY, PRE			
01:16				STEAL by LEWIS, JADA
01:11	FOUL (PERSONAL) by GOSNELL, LAINEY			
01:11		53-51	H 2	GOOD! FT by LEWIS, JADA [FB]
01:10				MISSED FT by LEWIS, JADA
01:09	REBOUND (DEF) by GOSNELL, LAINEY			
01:02	GOOD! JUMPER by POLACEK, ASHLEY	53-53	Т	
00:29				MISSED JUMPER by HENDERSON, TAYLOR
00:25	REBOUND (DEF) by GOSNELL, LAINEY			
00:02	MISSED JUMPER by POLACEK, ASHLEY			
00:00				REBOUND (DEF) by LEWIS, JADA

Appalachian St. 53, Georgia St. 53

Points from (This Period)	APP	GSU
In the Paint	8	4
Off Turns	0	6
2nd Chance	0	3
Fast Break	0	8
Bench	0	12

Official Box Score Appalachian St. vs Georgia St. Overtime Statistics Only February 20, 2020 at GSU Sports Arena - Atlanta, GA



Appalachian St. 11

No.	Player	S	Pts	FG	3FG	FT	OR	DR	TR	PF	Α	TO	Blk	Stl	Min	+/-
04	MATHEWS, NICOLA	G	0	0-0	0-0	0-0	0	0	0	0	0	0	0	0	0	0
05	STANLEY, PRE	G	0	0-1	0-0	0-0	0	0	0	0	1	0	0	0	5	5
00	PORTER, MICHAELA	G	0	0-0	0-0	0-0	0	0	0	0	0	0	0	0	0	0
14	HAMPTON, ARMANI	F	0	0-0	0-0	0-0	0	0	0	0	0	0	0	0	0	0
20	BIGOTT, BROOKE	G	5	2-3	1-2	0-0	0	0	0	1	0	0	0	0	5	5
23	POLACEK, ASHLEY	G	2	1-1	0-0	0-0	0	0	0	0	1	0	0	1	5	5
30	GOSNELL, LAINEY	F	4	2-2	0-0	0-0	0	1	1	0	0	0	0	0	5	5
42	PLUMMER, BAYLEY	С	0	0-0	0-0	0-0	0	4	4	0	1	0	0	0	5	5
44	MCDONALD, HAILE	F	0	0-0	0-0	0-0	0	0	0	0	0	0	0	0	0	0
	TEAM		0	0-0	0-0	0-0	0	0	0	0	0	0	0	0	0	
	TOTALS		11	5-7	1-2	0-0	0	5	5	1	3	0	0	1	25	

Shooting By Period						
Period	FG	FG%	3FG	3FG%	FT	FT%
5th Qtr	5-7	71%	1-2	50%	0-0	0%
2nd Half	5-7	71%	1-2	50%	0-0	0%
Game	24-66	36.4%	6-22	27.3%	10-14	71.4%

Deadball Rebounds: 3,0 Last FG Half: APP 5th-00:16

Georgia St. 6

	. 9															
No.	Player	S	Pts	FG	3FG	FT	OR	DR	TR	PF	Α	TO	Blk	Stl	Min	+/-
01	TAYLOR, MORIAH	G	0	0-2	0-1	0-0	0	1	1	0	0	0	0	0	5	-5
02	POWELL, KENNEDY	G	0	0-0	0-0	0-0	0	0	0	0	0	0	0	0	0	0
04	JOHNSON, JOELLE	F	0	0-0	0-0	0-0	0	0	0	0	0	0	0	0	0	0
10	DZIAK, KAMRYN	G	3	1-1	1-1	0-0	0	0	0	0	0	0	0	0	5	-5
11	HOSENDOVE, TAYLOR	F	0	0-3	0-0	0-0	0	0	0	0	2	0	0	0	5	-5
12	LYONS, TEHYA	G	0	0-0	0-0	0-0	0	0	0	0	0	0	0	0	0	0
13	LEWIS, JADA	G	3	1-1	1-1	0-0	0	0	0	0	0	1	0	0	5	-5
14	FOSTER, ASHLEY	G	0	0-0	0-0	0-0	0	0	0	0	0	0	0	0	0	0
30	MILLER-MCCRAY, SHAQ	С	0	0-0	0-0	0-0	0	0	0	0	0	0	0	0	0	0
	TOTALS		6	2-7	2-3	0-0	0	2	2	0	2	1	0	0	25	

No.	Player	S	Pts	FG	3FG	FT	OR	DR	TR	PF	Α	TO	Blk	Stl	Min	+/-
32	HENDERSON, TAYLOR	G	0	0-0	0-0	0-0	0	1	1	0	0	0	0	0	5	-5
	TEAM		0	0-0	0-0	0-0	0	0	0	0	0	0	0	0	0	
	TOTALS		6	2-7	2-3	0-0	0	2	2	0	2	1	0	0	25	

Shooting By Period

Period	FG	FG%	3FG	3FG%	FT	FT%
5th Qtr	2-7	29%	2-3	67%	0-0	0%
2nd Half	2-7	29%	2-3	67%	0-0	0%
Game	21-69	30.4%	6-23	26.1%	11-15	73.3%

Deadball Rebounds: 3,0 Last FG Half: GSU 5th-04:10

<u>Game Notes:</u>
Officials: **Ty Bills,Karleena Tobin,Jennifer Rezac**Attendance: **416**

Start Time: 06:02 PM ET End Time: 08:02 PM ET Game Duration: 2:00 Conference Game;

Score	1st	2nd	3rd	4th	5th	TOT
APP	8	24	10	11	11	64
GSU	15	8	12	18	6	59

Points from (This Period)	APP	GSU
In the Paint	8	0
Off Turns	2	0
2nd Chance	0	0
Fast Break	0	0
Bench	0	3

Official Play-By-Play Appalachian St. vs Georgia St. Overtime February 20, 2020 at GSU Sports Arena - Atlanta, GA



Appalachian St.: 5 STANLEY, PRE (G); 20 BIGOTT, BROOKE (G); 23 POLACEK, ASHLEY (G); 30 GOSNELL, LAINEY (F); 42 PLUMMER, BAYLEY (C); Georgia St.: 4 JOHNSON, JOELLE (F); 10 DZIAK, KAMRYN (G); 11 HOSENDOVE, TAYLOR (F); 12 LYONS, TEHYA (G); 32 HENDERSON, TAYLOR (G);

Time	VISITORS: Appalachian St.	Score	Margin	HOME: Georgia St.
04:43		56-53	H 3	GOOD! 3PTR by LEWIS, JADA
04:43				ASSIST by HOSENDOVE, TAYLOR
04:30	GOOD! LAYUP by GOSNELL, LAINEY	56-55	H 1	
04:30	ASSIST by PLUMMER, BAYLEY			
04:10		59-55	H 4	GOOD! 3PTR by DZIAK, KAMRYN
04:10				ASSIST by HOSENDOVE, TAYLOR
03:55	MISSED 3PTR by BIGOTT, BROOKE			
03:50				REBOUND (DEF) by HENDERSON, TAYLOR
03:31				MISSED LAYUP by HOSENDOVE, TAYLOR
03:28	REBOUND (DEF) by PLUMMER, BAYLEY			
03:08	GOOD! LAYUP by BIGOTT, BROOKE [PNT]	59-57	H 2	
02:45				MISSED 3PTR by TAYLOR, MORIAH
02:41	REBOUND (DEF) by PLUMMER, BAYLEY			
02:32	GOOD! LAYUP by POLACEK, ASHLEY	59-59	T	
02:18				TURNOVER (BADPASS) by LEWIS, JADA
02:18	STEAL by POLACEK, ASHLEY			
02:05	GOOD! LAYUP by GOSNELL, LAINEY	59-61	V 2	
02:05	ASSIST by POLACEK, ASHLEY			
01:41				MISSED LAYUP by HOSENDOVE, TAYLOR
01:39	REBOUND (DEF) by PLUMMER, BAYLEY			
01:17	MISSED LAYUP by STANLEY, PRE			
01:14				REBOUND (DEF) by TAYLOR, MORIAH
00:45				MISSED JUMPER by HOSENDOVE, TAYLOR
00:41	REBOUND (DEF) by PLUMMER, BAYLEY			
00:16	GOOD! 3PTR by BIGOTT, BROOKE	59-64	V 5	
00:16	ASSIST by STANLEY, PRE			
00:16				TIMEOUT 30SEC
00:15				
00:15	SUB OUT: PLUMMER, BAYLEY			
00:15	SUB IN: HAMPTON, ARMANI			
00:11	FOUL (PERSONAL) by BIGOTT, BROOKE			
80:00				MISSED JUMPER by TAYLOR, MORIAH
00:05	REBOUND (DEF) by GOSNELL, LAINEY			

Appalachian St. 64, Georgia St. 59

Points from (This Period)	APP	GSU
In the Paint	8	0
Off Turns	2	0
2nd Chance	0	0
Fast Break	0	0
Bench	0	3

Official Scoring/Possession Reference Chart Appalachian St. vs Georgia St. Period 1 February 20, 2020 at GSU Sports Arena - Atlanta, GA



Period 1 Starters:

Appalachian St.: 5 STANLEY, PRE (G); 20 BIGOTT, BROOKE (G); 23 POLACEK, ASHLEY (G); 30 GOSNELL, LAINEY (F); 42 PLUMMER, BAYLEY (C); Georgia St.: 4 JOHNSON, JOELLE (F); 10 DZIAK, KAMRYN (G); 11 HOSENDOVE, TAYLOR (F); 12 LYONS, TEHYA (G); 32 HENDERSON, TAYLOR (G);

Time	VISITORS: Appalachian St.	Score	Margin	HOME: Georgia St.
09:29		2-0	H 2	GOOD! LAYUP by HOSENDOVE, TAYLOR
08:08		4-0	H 4	GOOD! JUMPER by JOHNSON, JOELLE [PNT]
07:17	GOOD! FT by PLUMMER, BAYLEY	4-1	H 3	
07:17	GOOD! FT by PLUMMER, BAYLEY	4-2	H 2	
05:40	GOOD! 3PTR by GOSNELL, LAINEY	4-5	V 1	
04:37		6-5	H 1	GOOD! JUMPER by HENDERSON, TAYLOR
03:58		7-5	H 2	GOOD! FT by TAYLOR, MORIAH
02:14		8-5	H 3	GOOD! FT by HOSENDOVE, TAYLOR
02:14		9-5	H 4	GOOD! FT by HOSENDOVE, TAYLOR
01:33	GOOD! FT by PORTER, MICHAELA	9-6	H 3	
01:33	GOOD! FT by PORTER, MICHAELA	9-7	H 2	
00:51		11-7	H 4	GOOD! LAYUP by DZIAK, KAMRYN
00:51		12-7	H 5	GOOD! FT by DZIAK, KAMRYN
00:35	GOOD! FT by MCDONALD, HAILE	12-8	H 4	
00:14		15-8	H 7	GOOD! 3PTR by DZIAK, KAMRYN

Appalachian St. 8, Georgia St. 15

Official Scoring/Possession Reference Chart Appalachian St. vs Georgia St. Period 2 February 20, 2020 at GSU Sports Arena - Atlanta, GA



Period 2 Starters:

Appalachian St.: 5 STANLEY, PRE (G); 20 BIGOTT, BROOKE (G); 23 POLACEK, ASHLEY (G); 30 GOSNELL, LAINEY (F); 42 PLUMMER, BAYLEY (C); Georgia St.: 4 JOHNSON, JOELLE (F); 10 DZIAK, KAMRYN (G); 11 HOSENDOVE, TAYLOR (F); 12 LYONS, TEHYA (G); 32 HENDERSON, TAYLOR (G);

Time	VISITORS: Appalachian St.	Score	Margin	HOME: Georgia St.
09:52	GOOD! LAYUP by POLACEK, ASHLEY [FB]	15-10	H 5	
09:26	GOOD! 3PTR by GOSNELL, LAINEY	15-13	H 2	
07:52		17-13	H 4	GOOD! JUMPER by LYONS, TEHYA [PNT]
07:25	GOOD! LAYUP by PLUMMER, BAYLEY	17-15	H 2	
07:23	GOOD! FT by PLUMMER, BAYLEY	17-16	H 1	
06:50		19-16	H 3	GOOD! LAYUP by LYONS, TEHYA [FB]
05:58	GOOD! LAYUP by STANLEY, PRE [FB]	19-18	H 1	
05:28	GOOD! 3PTR by GOSNELL, LAINEY	19-21	V 2	
04:59	GOOD! FT by PLUMMER, BAYLEY	19-22	V 3	
04:59	GOOD! FT by PLUMMER, BAYLEY	19-23	V 4	
03:57	GOOD! JUMPER by PLUMMER, BAYLEY	19-25	V 6	
03:35		21-25	V 4	GOOD! JUMPER by MILLER-MCCRAY, SHAQ [PNT]
02:20	GOOD! 3PTR by BIGOTT, BROOKE	21-28	V 7	
01:44	GOOD! LAYUP by PLUMMER, BAYLEY	21-30	V 9	
00:52		23-30	V 7	GOOD! LAYUP by MILLER-MCCRAY, SHAQ [PNT]
00:25	GOOD! JUMPER by POLACEK, ASHLEY	23-32	V 9	

Appalachian St. 32, Georgia St. 23

Official Scoring/Possession Reference Chart Appalachian St. vs Georgia St. Period 3 February 20, 2020 at GSU Sports Arena - Atlanta, GA



Period 3 Starters:

Appalachian St.: 5 STANLEY, PRE (G); 20 BIGOTT, BROOKE (G); 23 POLACEK, ASHLEY (G); 30 GOSNELL, LAINEY (F); 42 PLUMMER, BAYLEY (C); Georgia St.: 4 JOHNSON, JOELLE (F); 10 DZIAK, KAMRYN (G); 11 HOSENDOVE, TAYLOR (F); 12 LYONS, TEHYA (G); 32 HENDERSON, TAYLOR (G);

Time	VISITORS: Appalachian St.	Score	Margin	HOME: Georgia St.
09:15		25-32	V 7	GOOD! JUMPER by HENDERSON, TAYLOR
08:27	GOOD! LAYUP by PLUMMER, BAYLEY	25-34	V 9	
07:05		27-34	V 7	GOOD! JUMPER by HOSENDOVE, TAYLOR [PNT]
05:53		29-34	V 5	GOOD! LAYUP by HENDERSON, TAYLOR
05:19		31-34	V 3	GOOD! LAYUP by JOHNSON, JOELLE
03:51		32-34	V 2	GOOD! FT by HOSENDOVE, TAYLOR
03:51		33-34	V 1	GOOD! FT by HOSENDOVE, TAYLOR
03:30	GOOD! 3PTR by STANLEY, PRE	33-37	V 4	
02:36		35-37	V 2	GOOD! LAYUP by HENDERSON, TAYLOR [FB]
02:20	GOOD! FT by PLUMMER, BAYLEY	35-38	V 3	
01:37	GOOD! LAYUP by GOSNELL, LAINEY	35-40	V 5	
00:36	GOOD! LAYUP by GOSNELL, LAINEY [FB/PNT]	35-42	V 7	

Appalachian St. 42, Georgia St. 35

Official Scoring/Possession Reference Chart Appalachian St. vs Georgia St. Period 4 February 20, 2020 at GSU Sports Arena - Atlanta, GA



Period 4 Starters:

Appalachian St.: 5 STANLEY, PRE (G); 20 BIGOTT, BROOKE (G); 23 POLACEK, ASHLEY (G); 30 GOSNELL, LAINEY (F); 42 PLUMMER, BAYLEY (C); Georgia St.: 4 JOHNSON, JOELLE (F); 10 DZIAK, KAMRYN (G); 11 HOSENDOVE, TAYLOR (F); 12 LYONS, TEHYA (G); 32 HENDERSON, TAYLOR (G);

Time	VISITORS: Appalachian St.	Score	Margin	HOME: Georgia St.
09:34		38-42	V 4	GOOD! 3PTR by TAYLOR, MORIAH
09:24	GOOD! LAYUP by GOSNELL, LAINEY	38-44	V 6	
09:03		40-44	V 4	GOOD! JUMPER by HOSENDOVE, TAYLOR
08:32	GOOD! JUMPER by PLUMMER, BAYLEY	40-46	V 6	
07:49		43-46	V 3	GOOD! 3PTR by TAYLOR, MORIAH [FB]
06:56	GOOD! FT by GOSNELL, LAINEY	43-47	V 4	
06:30		44-47	V 3	GOOD! FT by HOSENDOVE, TAYLOR
06:30		45-47	V 2	GOOD! FT by HOSENDOVE, TAYLOR
06:07		46-47	V 1	GOOD! FT by TAYLOR, MORIAH [FB]
06:07		47-47	Т	GOOD! FT by TAYLOR, MORIAH [FB]
04:59	GOOD! LAYUP by GOSNELL, LAINEY	47-49	V 2	
03:12		49-49	Т	GOOD! LAYUP by HOSENDOVE, TAYLOR [FB]
02:53	GOOD! LAYUP by GOSNELL, LAINEY	49-51	V 2	
02:28		52-51	H 1	GOOD! 3PTR by TAYLOR, MORIAH
01:11		53-51	H 2	GOOD! FT by LEWIS, JADA [FB]
01:02	GOOD! JUMPER by POLACEK, ASHLEY	53-53	Т	

Appalachian St. 53, Georgia St. 53

Official Scoring/Possession Reference Chart Appalachian St. vs Georgia St. Period 5 February 20, 2020 at GSU Sports Arena - Atlanta, GA



Period 5 Starters:

Appalachian St.: 5 STANLEY, PRE (G); 20 BIGOTT, BROOKE (G); 23 POLACEK, ASHLEY (G); 30 GOSNELL, LAINEY (F); 42 PLUMMER, BAYLEY (C); Georgia St.: 4 JOHNSON, JOELLE (F); 10 DZIAK, KAMRYN (G); 11 HOSENDOVE, TAYLOR (F); 12 LYONS, TEHYA (G); 32 HENDERSON, TAYLOR (G);

Time	VISITORS: Appalachian St.	Score	Margin	HOME: Georgia St.
04:43		56-53	H 3	GOOD! 3PTR by LEWIS, JADA
04:30	GOOD! LAYUP by GOSNELL, LAINEY	56-55	H 1	
04:10		59-55	H 4	GOOD! 3PTR by DZIAK, KAMRYN
03:08	GOOD! LAYUP by BIGOTT, BROOKE [PNT]	59-57	H 2	
02:32	GOOD! LAYUP by POLACEK, ASHLEY	59-59	Т	
02:05	GOOD! LAYUP by GOSNELL, LAINEY	59-61	V 2	
00:16	GOOD! 3PTR by BIGOTT, BROOKE	59-64	V 5	

Appalachian St. 64, Georgia St. 59

Official Substitutions Log Appalachian St. vs Georgia St. Period 1 February 20, 2020 at GSU Sports Arena - Atlanta, GA



VISITORS: Appalachian St.	Time	Score	HOME: Georgia St.
5 STANLEY,PRE			4 JOHNSON, JOELLE
20 BIGOTT,BROOKE			10 DZIAK,KAMRYN
23 POLACEK, ASHLEY			11 HOSENDOVE, TAYLOR
30 GOSNELL, LAINEY			12 LYONS,TEHYA
42 PLUMMER,BAYLEY			32 HENDERSON, TAYLOR
	07:17	0-4	SUB OUT: JOHNSON, JOELLE
	07:17		SUB IN: MILLER-MCCRAY, SHAQ
	03:58	5-6	SUB OUT: DZIAK,KAMRYN
	03:58		SUB OUT: LYONS, TEHYA
	03:58		SUB IN: TAYLOR, MORIAH
	03:58		SUB IN: LEWIS,JADA
SUB OUT: 23 POLACEK, ASHLEY	03:58		
SUB IN: 00 PORTER,MICHAELA	03:58		
SUB OUT: 30 GOSNELL, LAINEY	02:14	5-7	
SUB OUT: 42 PLUMMER,BAYLEY	02:14		
SUB IN: 23 POLACEK, ASHLEY	02:14		
SUB IN: 44 MCDONALD, HAILE	02:14		
	02:14		SUB OUT: HOSENDOVE, TAYLOR
	02:14		SUB IN: DZIAK,KAMRYN
	01:33	5-9	SUB OUT: MILLER-MCCRAY, SHAQ
	01:33		SUB OUT: HENDERSON, TAYLOR
	01:33		SUB IN: HOSENDOVE, TAYLOR
	01:33		SUB IN: FOSTER, ASHLEY
SUB OUT: 20 BIGOTT, BROOKE	00:51	7-11	
SUB IN: 4 MATHEWS, NICOLA	00:51		
SUB OUT: 44 MCDONALD,HAILE	00:35	8-12	
SUB IN: 42 PLUMMER,BAYLEY	00:35		

Appalachian St. 8, Georgia St. 15

Official Substitutions Log Appalachian St. vs Georgia St. Period 2 February 20, 2020 at GSU Sports Arena - Atlanta, GA



VISITORS: Appalachian St.	Time	Score	HOME: Georgia St.
5 STANLEY,PRE			4 JOHNSON, JOELLE
20 BIGOTT,BROOKE			10 DZIAK,KAMRYN
23 POLACEK, ASHLEY			11 HOSENDOVE,TAYLOR
30 GOSNELL, LAINEY			12 LYONS, TEHYA
42 PLUMMER,BAYLEY			32 HENDERSON, TAYLOR
SUB OUT: 00 PORTER,MICHAELA	10:00	-	
SUB IN: 30 GOSNELL, LAINEY	10:00		
	08:25	13-15	SUB OUT: TAYLOR, MORIAH
	08:25		SUB IN: LYONS, TEHYA
SUB OUT: 5 STANLEY,PRE	08:25		
SUB IN: 20 BIGOTT, BROOKE	08:25		
	07:39	13-17	SUB OUT: FOSTER, ASHLEY
	07:39		SUB IN: HENDERSON, TAYLOR
SUB OUT: 4 MATHEWS,NICOLA	07:39		
SUB IN: 5 STANLEY,PRE	07:39		
	07:25	15-17	SUB OUT: LEWIS,JADA
	07:25		SUB IN: POWELL, KENNEDY
	04:59	23-19	SUB OUT: POWELL, KENNEDY
	04:59		SUB IN: MILLER-MCCRAY, SHAQ
	04:16	23-19	SUB OUT: DZIAK,KAMRYN
	04:16		SUB OUT: LYONS, TEHYA
	04:16		SUB IN: TAYLOR, MORIAH
	04:16		SUB IN: LEWIS,JADA
	03:10	25-21	SUB OUT: HOSENDOVE, TAYLOR
	03:10		SUB IN: JOHNSON, JOELLE
SUB OUT: 30 GOSNELL, LAINEY	03:10		
SUB IN: 14 HAMPTON,ARMANI	03:10		

Appalachian St. 32, Georgia St. 23

Official Substitutions Log Appalachian St. vs Georgia St. Period 3 February 20, 2020 at GSU Sports Arena - Atlanta, GA



VISITORS: Appalachian St.	Time	Score	HOME: Georgia St.
5 STANLEY,PRE			4 JOHNSON, JOELLE
20 BIGOTT,BROOKE			10 DZIAK,KAMRYN
23 POLACEK,ASHLEY			11 HOSENDOVE,TAYLOR
30 GOSNELL, LAINEY			12 LYONS,TEHYA
42 PLUMMER, BAYLEY			32 HENDERSON, TAYLOR
	10:00	-	SUB OUT: TAYLOR, MORIAH
	10:00		SUB OUT: LEWIS, JADA
	10:00		SUB OUT: MILLER-MCCRAY, SHAQ
	10:00		SUB IN: DZIAK,KAMRYN
	10:00		SUB IN: HOSENDOVE, TAYLOR
	10:00		SUB IN: LYONS,TEHYA
SUB OUT: 14 HAMPTON,ARMANI	10:00		
SUB IN: 30 GOSNELL, LAINEY	10:00		
SUB OUT: 42 PLUMMER,BAYLEY	06:43	34-27	
SUB IN: 44 MCDONALD, HAILE	06:43		
	04:53	34-31	SUB OUT: JOHNSON, JOELLE
	04:53		SUB OUT: DZIAK,KAMRYN
	04:53		SUB OUT: LYONS, TEHYA
	04:53		SUB IN: TAYLOR, MORIAH
	04:53		SUB IN: LEWIS, JADA
	04:53		SUB IN: MILLER-MCCRAY, SHAQ
SUB OUT: 44 MCDONALD, HAILE	04:53		
SUB IN: 42 PLUMMER,BAYLEY	04:53		
	01:48	38-35	SUB OUT: HOSENDOVE, TAYLOR
	01:48		SUB IN: JOHNSON, JOELLE
SUB OUT: 23 POLACEK, ASHLEY	01:48		
SUB IN: 00 PORTER,MICHAELA	01:48		

Appalachian St. 42, Georgia St. 35

Official Substitutions Log Appalachian St. vs Georgia St. Period 4 February 20, 2020 at GSU Sports Arena - Atlanta, GA



VISITORS: Appalachian St.	Time	Score	HOME: Georgia St.
5 STANLEY,PRE			4 JOHNSON, JOELLE
20 BIGOTT,BROOKE			10 DZIAK,KAMRYN
23 POLACEK, ASHLEY			11 HOSENDOVE, TAYLOR
30 GOSNELL, LAINEY			12 LYONS, TEHYA
42 PLUMMER,BAYLEY			32 HENDERSON,TAYLOR
	10:00	-	SUB OUT: LEWIS, JADA
	10:00		SUB OUT: MILLER-MCCRAY, SHAQ
	10:00		SUB IN: DZIAK,KAMRYN
	10:00		SUB IN: HOSENDOVE, TAYLOR
SUB OUT: 5 STANLEY,PRE	10:00		
SUB IN: 23 POLACEK, ASHLEY	10:00		
SUB OUT: 00 PORTER,MICHAELA	07:55	46-40	
SUB IN: 5 STANLEY,PRE	07:55		
	06:56	47-43	SUB OUT: JOHNSON, JOELLE
	06:56		SUB IN: LEWIS,JADA

Appalachian St. 53, Georgia St. 53

Official Substitutions Log Appalachian St. vs Georgia St. Period 5 February 20, 2020 at GSU Sports Arena - Atlanta, GA



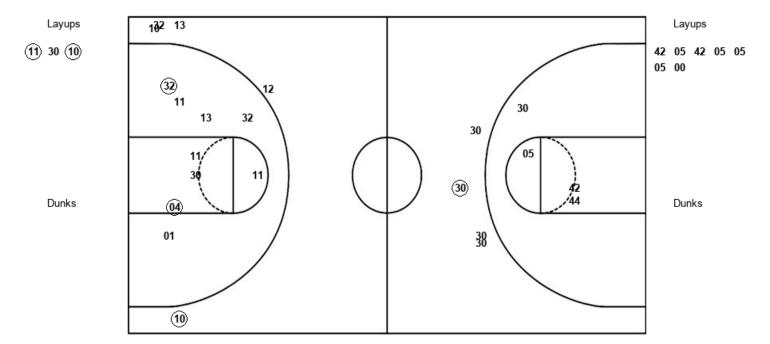
Time	Score	HOME: Georgia St.
		4 JOHNSON, JOELLE
		10 DZIAK,KAMRYN
		11 HOSENDOVE, TAYLOR
		12 LYONS, TEHYA
		32 HENDERSON, TAYLOR
00:15	64-59	
00:15		
	00:15	00:15 64-59

Appalachian St. 64, Georgia St. 59

Official Shot Chart Appalachian St. vs Georgia St. PERIOD 1 Shots February 20, 2020 at GSU Sports Arena - Atlanta, GA



Georgia St.



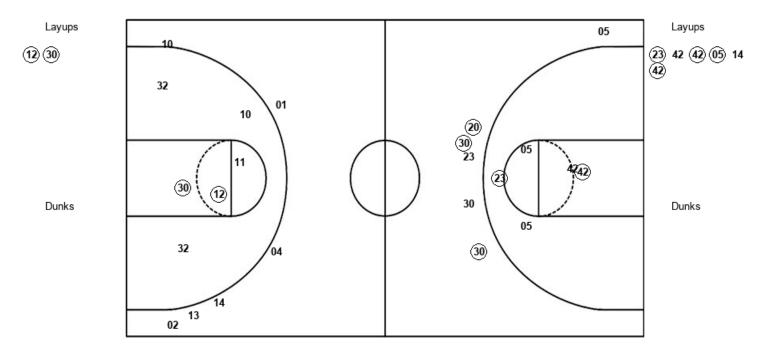
GSU : Period 1	Made	Att	Pct
Layups	2	3	66.7
Dunks	0	0	0
2PT Field Goals	4	12	33.3
3PT Field Goals	1	5	20.0
Total Field Goals	5	17	29.4

APP : Period 1	Made	Att	Pct
Layups	0	7	0.00
Dunks	0	0	0
2PT Field Goals	0	11	0.00
3PT Field Goals	1	4	25.0
Total Field Goals	1	15	06.7

Official Shot Chart Appalachian St. vs Georgia St. PERIOD 2 Shots February 20, 2020 at GSU Sports Arena - Atlanta, GA



Georgia St.



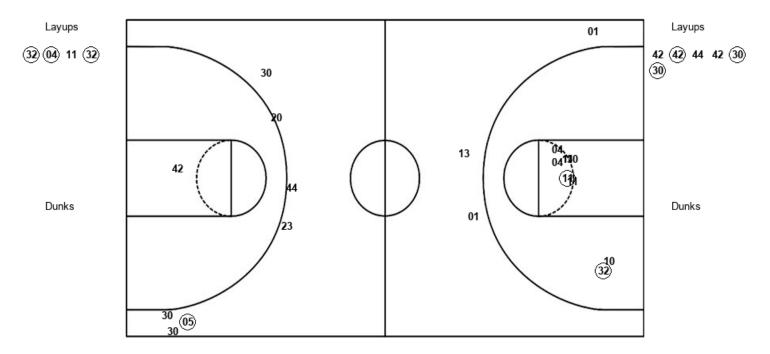
GSU : Period 2	Made	Att	Pct
Layups	2	2	100.0
Dunks	0	0	0
2PT Field Goals	4	8	50.0
3PT Field Goals	0	6	0.00
Total Field Goals	4	14	28.6

APP : Period 2	Made	Att	Pct
Layups	4	6	66.7
Dunks	0	0	0
2PT Field Goals	6	11	54.5
3PT Field Goals	3	6	50.0
Total Field Goals	9	17	52.9

Official Shot Chart Appalachian St. vs Georgia St. PERIOD 3 Shots February 20, 2020 at GSU Sports Arena - Atlanta, GA



Georgia St.



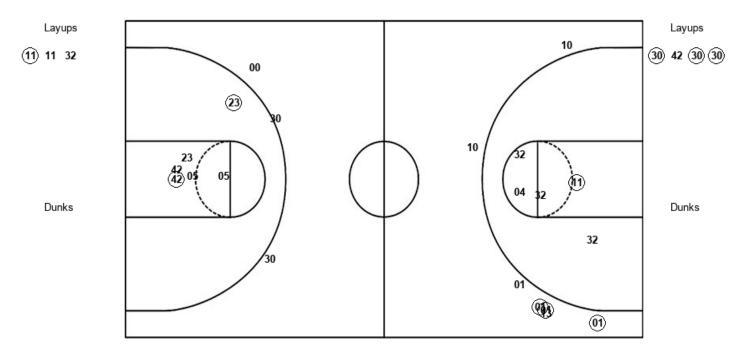
GSU : Period 3	Made	Att	Pct
Layups	3	4	75.0
Dunks	0	0	0
2PT Field Goals	5	13	38.5
3PT Field Goals	0	3	0.00
Total Field Goals	5	16	31.3

APP : Period 3	Made	Att	Pct
Layups	3	6	50.0
Dunks	0	0	0
2PT Field Goals	3	7	42.9
3PT Field Goals	1	7	14.3
Total Field Goals	4	14	28.6

Official Shot Chart Appalachian St. vs Georgia St. PERIOD 4 Shots February 20, 2020 at GSU Sports Arena - Atlanta, GA



Georgia St.



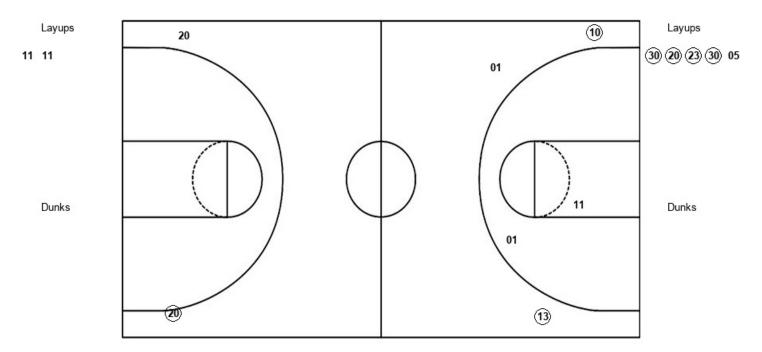
GSU : Period 4	Made	Att	Pct
Layups	1	3	33.3
Dunks	0	0	0
2PT Field Goals	2	9	22.2
3PT Field Goals	3	6	50.0
Total Field Goals	5	15	33.3

APP : Period 4	Made	Att	Pct
Layups	3	4	75.0
Dunks	0	0	0
2PT Field Goals	5	10	50.0
3PT Field Goals	0	3	0.00
Total Field Goals	5	13	38.5

Official Shot Chart Appalachian St. vs Georgia St. PERIOD 5 Shots February 20, 2020 at GSU Sports Arena - Atlanta, GA



Georgia St.



GSU : Period 5	Made	Att	Pct
Layups	0	2	0.00
Dunks	0	0	0
2PT Field Goals	0	4	0.00
3PT Field Goals	2	3	66.7
Total Field Goals	2	7	28.6

APP : Period 5	Made	Att	Pct
Layups	4	5	80.0
Dunks	0	0	0
2PT Field Goals	4	5	80.0
3PT Field Goals	1	2	50.0
Total Field Goals	5	7	71.4

Official Shot Chart Appalachian St. vs Georgia St. Appalachian St. Team Shots February 20, 2020 at GSU Sports Arena - Atlanta, GA



0.00

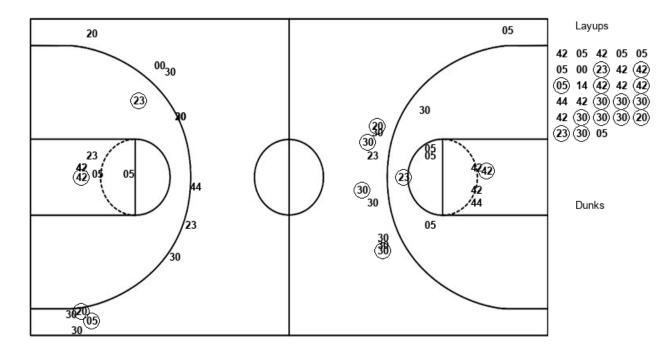
38.5

0

3



Dunks



3PT Field Goals

Total Field Goals

APP : Period 1	Made	Att	Pct
Layups	0	7	0.00
Dunks	0	0	0
2PT Field Goals	0	11	0.00
3PT Field Goals	1	4	25.0
Total Field Goals	1	15	06.7
APP : Period 3	Made	Att	Pct
Layups	3	6	50.0
Dunks	0	0	0
2PT Field Goals	3	7	42.9
3PT Field Goals	1	7	14.3
Total Field Goals	4	14	28.6
APP : Period 5	Made	Att	Pct
Layups	4	5	80.0
Dunks	0	0	0
2PT Field Goals	4	5	80.0
3PT Field Goals	1	2	50.0
Total Field Goals	5	7	71.4

APP : Period 2	Made	Att	Pct
Layups	4	6	66.7
Dunks	0	0	0
2PT Field Goals	6	11	54.5
3PT Field Goals	3	6	50.0
Total Field Goals	9	17	52.9
APP : Period 4	Made	Att	Pct
Layups	3	4	75.0
Dunks	0	0	0
2PT Field Goals	5	10	50.0

Official Shot Chart Appalachian St. vs Georgia St. Georgia St. Team Shots February 20, 2020 at GSU Sports Arena - Atlanta, GA



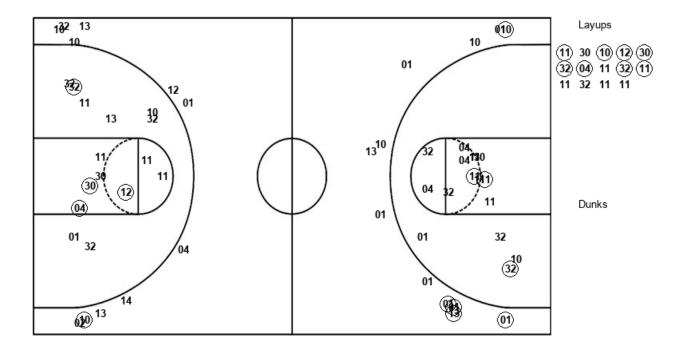


Dunks

2PT Field Goals

3PT Field Goals

Total Field Goals



Dunks

2PT Field Goals

3PT Field Goals

Total Field Goals

GSU : Period 1	Made	Att	Pct
Layups	2	3	66.7
Dunks	0	0	0
2PT Field Goals	4	12	33.3
3PT Field Goals	1	5	20.0
Total Field Goals	5	17	29.4
GSU : Period 3	Made	Att	Pct
Layups	3	4	75.0
Dunks	0	0	0
2PT Field Goals	5	13	38.5
3PT Field Goals	0	3	0.00
Total Field Goals	5	16	31.3
GSU : Period 5	Made	Att	Pct
Layups	0	2	0.00
Dunks	0	0	0

4

3

0.00

66.7

28.6

0

2

GSU : Period 2	Made	Att	Pct
Layups	2	2	100.0
Dunks	0	0	0
2PT Field Goals	4	8	50.0
3PT Field Goals	0	6	0.00
Total Field Goals	4	14	28.6
GSU : Period 4	Made	Att	Pct
Layups	1	3	33.3

0

2

3

0

9

6

0

22.2

50.0

33.3