FINAL SCORE



Georgia St.

72



Coastal Carolina

74

January 04, 2020 • The HTC Center

FINAL STATISTICS

Official Box Score Georgia St. vs Coastal Carolina Game Totals -- Final Statistics January 04, 2020 at The HTC Center



Georgia St. 72

| No. | Player | S | Pts | FG | 3FG | FT | OR | DR | TR | PF | Α | TO | Blk | Stl | Min | +/- |
|-----|------------------|---|-----|-------|------|------|----|----|----|----|----|----|-----|-----|-----|-----|
| 01 | WILSON, DAMON | G | 9 | 4-8 | 1-4 | 0-0 | 0 | 4 | 4 | 5 | 1 | 5 | 0 | 1 | 23 | 10 |
| 02 | ROBERTS, JUSTIN | G | 16 | 7-15 | 2-4 | 0-0 | 5 | 2 | 7 | 3 | 2 | 4 | 0 | 2 | 29 | 5 |
| 11 | ALLEN, COREY | G | 12 | 4-14 | 3-10 | 1-2 | 1 | 3 | 4 | 3 | 1 | 4 | 0 | 3 | 30 | -5 |
| 12 | WILLIAMS, KANE | G | 11 | 4-12 | 0-3 | 3-4 | 2 | 1 | 3 | 4 | 7 | 3 | 1 | 1 | 33 | -2 |
| 23 | JONES III, JOE | С | 9 | 4-6 | 0-0 | 1-2 | 5 | 5 | 10 | 1 | 0 | 0 | 1 | 0 | 25 | 8 |
| 00 | IVERY, KAVONTE | F | 5 | 2-3 | 1-2 | 0-0 | 0 | 2 | 2 | 1 | 0 | 1 | 0 | 0 | 8 | -9 |
| 10 | PHILLIPS, NELSON | G | 9 | 3-5 | 1-3 | 2-2 | 3 | 0 | 3 | 0 | 1 | 3 | 0 | 6 | 22 | -1 |
| 14 | CLERKLEY, CHRIS | F | 0 | 0-0 | 0-0 | 0-0 | 0 | 0 | 0 | 1 | 0 | 0 | 0 | 0 | 1 | -2 |
| 20 | LINDER, JOSH | F | 0 | 0-3 | 0-0 | 0-2 | 2 | 1 | 3 | 2 | 1 | 2 | 0 | 0 | 13 | -6 |
| 25 | THOMAS, JALEN | С | 1 | 0-1 | 0-0 | 1-2 | 0 | 3 | 3 | 1 | 0 | 1 | 1 | 1 | 16 | -8 |
| | TEAM | | | | | | 1 | 2 | 3 | 0 | | 0 | | | | |
| | TOTALS | | 72 | 28-67 | 8-26 | 8-14 | 19 | 23 | 42 | 21 | 13 | 23 | 3 | 14 | 200 | |

Shooting By Period **Period** F<u>T%</u> 3FG% FG FG% 3FG FT 1st Half 13-31 42% 6-15 40% 3-7 43% 2nd Half 15-36 42% 2-11 18% 5-7 71% Game 28-67 41.8% 8-26 30.8% 8-14 57.1%

Last FG: 2nd-00:01 Largest lead: By 6 at Technical Fouls: None.

Coastal Carolina 74

| No. | Player | S | Pts | FG | 3FG | FT | OR | DR | TR | PF | Α | TO | Blk | Stl | Min | +/- |
|-----|----------------------|---|-----|-------|------|-------|----|----|----|----|----|----|-----|-----|-----|-----|
| 02 | GREEN, GARRICK | G | 10 | 2-9 | 1-5 | 5-8 | 2 | 3 | 5 | 1 | 2 | 3 | 1 | 2 | 31 | 8 |
| 03 | JONES, DEVANTE | G | 23 | 7-16 | 4-9 | 5-8 | 2 | 2 | 4 | 2 | 4 | 6 | 0 | 5 | 37 | 9 |
| 04 | BREWTON, KEISHAWN | G | 14 | 5-11 | 2-6 | 2-3 | 0 | 2 | 2 | 1 | 2 | 2 | 0 | 2 | 35 | 3 |
| 15 | HIPPOLYTE, ISAAC | F | 0 | 0-3 | 0-2 | 0-0 | 1 | 1 | 2 | 3 | 1 | 2 | 0 | 0 | 18 | -9 |
| 33 | BURTON, TOMMY | F | 10 | 4-11 | 0-0 | 2-2 | 6 | 4 | 10 | 4 | 3 | 4 | 1 | 2 | 29 | -1 |
| 05 | PETERSON, JOSH | G | 1 | 0-2 | 0-1 | 1-2 | 0 | 2 | 2 | 2 | 1 | 2 | 0 | 1 | 16 | -7 |
| 10 | GUMBS-FRATER, TYRELL | G | 2 | 1-3 | 0-1 | 0-0 | 1 | 2 | 3 | 0 | 0 | 0 | 0 | 0 | 8 | -4 |
| 11 | CEASER, TIM | F | 0 | 0-0 | 0-0 | 0-0 | 0 | 0 | 0 | 0 | 0 | 1 | 0 | 0 | 3 | -3 |
| 12 | KITENGE, HOSANA | F | 12 | 5-8 | 0-0 | 2-3 | 2 | 4 | 6 | 1 | 0 | 0 | 0 | 1 | 18 | 14 |
| 32 | COOK, LEVI | С | 2 | 1-2 | 0-0 | 0-0 | 2 | 1 | 3 | 2 | 0 | 1 | 0 | 0 | 5 | 0 |
| | TEAM | | | | | | 5 | 1 | 6 | 0 | | 0 | | | | |
| | TOTALS | | 74 | 25-65 | 7-24 | 17-26 | 21 | 22 | 43 | 16 | 13 | 21 | 2 | 13 | 200 | |

| Game | 25-65 | 38.5% | 7-24 | 29.2% | 17-26 | 65.4% |
|---------------|-------|-------|------|-------|-------|-------|
| 2nd Half | 12-34 | 35% | 5-14 | 36% | 10-17 | 59% |
| 1st Half | 13-31 | 42% | 2-10 | 20% | 7-9 | 78% |
| Period Period | FG | FG% | 3FG | 3FG% | FT | FT% |

Last FG: 2nd-00:50 Largest lead: By 10 at Technical Fouls: None.

<u>Game Notes:</u>
Officials: **Brian Shey, Tony Dawkins, Michael Swoboda**

Attendance: 937

Start Time: 07:00 PM Conference Game;

| Score | 1st | 2nd | TOT |
|-------|-----|-----|-----|
| GSU | 35 | 37 | 72 |
| CCU | 35 | 39 | 74 |

GSU led for 20:57. CCU led for 14:45.

Game was tied for 0:0. Times tied: 0 Lead Lead Changes: 0

| Points from | GSU | CCU |
|--------------|-----|-----|
| In the Paint | 36 | 26 |
| Off Turns | 28 | 24 |
| 2nd Chance | 16 | 14 |
| Fast Break | 17 | 16 |
| Bench | 15 | 17 |

Official Box Score Georgia St. vs Coastal Carolina First Half Statistics Only January 04, 2020 at The HTC Center



Georgia St. 35

| No. | Player | S | Pts | FG | 3FG | FT | OR | DR | TR | PF | Α | TO | Blk | Stl | Min |
|-----|------------------|---|-----|-------|------|-----|----|----|----|----|---|----|-----|-----|-----|
| 01 | WILSON, DAMON | G | 0 | 0-2 | 0-1 | 0-0 | 0 | 0 | 0 | 2 | 1 | 0 | 0 | 1 | 8 |
| 02 | ROBERTS, JUSTIN | G | 10 | 4-8 | 2-3 | 0-0 | 2 | 1 | 3 | 2 | 1 | 3 | 0 | 1 | 16 |
| 11 | ALLEN, COREY | G | 7 | 2-7 | 2-6 | 1-2 | 0 | 2 | 2 | 1 | 1 | 3 | 0 | 2 | 15 |
| 12 | WILLIAMS, KANE | G | 4 | 1-4 | 0-2 | 2-3 | 1 | 1 | 2 | 0 | 4 | 2 | 0 | 1 | 16 |
| 23 | JONES III, JOE | С | 6 | 3-4 | 0-0 | 0-0 | 4 | 2 | 6 | 0 | 0 | 0 | 0 | 0 | 10 |
| 00 | IVERY, KAVONTE | F | 5 | 2-2 | 1-1 | 0-0 | 0 | 1 | 1 | 1 | 0 | 1 | 0 | 0 | 7 |
| 10 | PHILLIPS, NELSON | G | 3 | 1-2 | 1-2 | 0-0 | 1 | 0 | 1 | 0 | 1 | 1 | 0 | 3 | 10 |
| 14 | CLERKLEY, CHRIS | F | 0 | 0-0 | 0-0 | 0-0 | 0 | 0 | 0 | 1 | 0 | 0 | 0 | 0 | 1 |
| 20 | LINDER, JOSH | F | 0 | 0-2 | 0-0 | 0-2 | 1 | 1 | 2 | 0 | 1 | 1 | 0 | 0 | 10 |
| 25 | THOMAS, JALEN | С | 0 | 0-0 | 0-0 | 0-0 | 0 | 0 | 0 | 1 | 0 | 0 | 0 | 1 | 7 |
| | TEAM | | | 0-0 | | | 1 | 0 | 1 | 0 | | 0 | | | |
| | TOTALS | | 35 | 13-31 | 6-15 | 3-7 | 10 | 8 | 18 | 8 | 9 | 11 | 0 | 9 | 100 |

Shooting By Period FG% 3FG 3FG% FT% Period FG 3-7 1st Half 13-31 42% 6-15 40% 43% 8-26 Game 28-67 41.8% 30.8% 8-14 57.1%

Last FG Half: GSU 2nd-00:01

Coastal Carolina 35

| No. | Player | S | Pts | FG | 3FG | FT | OR | DR | TR | PF | Α | TO | Blk | Stl | Min |
|-----|----------------------|---|-----|-------|------|-----|----|----|----|----|---|----|-----|-----|-----|
| 02 | GREEN, GARRICK | G | 6 | 1-4 | 0-3 | 4-4 | 1 | 1 | 2 | 0 | 0 | 2 | 1 | 0 | 15 |
| 03 | JONES, DEVANTE | G | 8 | 3-9 | 1-3 | 1-2 | 2 | 0 | 2 | 0 | 1 | 3 | 0 | 3 | 19 |
| 04 | BREWTON, KEISHAWN | G | 9 | 3-6 | 1-3 | 2-3 | 0 | 2 | 2 | 1 | 1 | 1 | 0 | 2 | 18 |
| 15 | HIPPOLYTE, ISAAC | F | 0 | 0-1 | 0-1 | 0-0 | 1 | 1 | 2 | 2 | 0 | 2 | 0 | 0 | 11 |
| 33 | BURTON, TOMMY | F | 6 | 3-6 | 0-0 | 0-0 | 1 | 0 | 1 | 1 | 2 | 1 | 0 | 1 | 14 |
| 05 | PETERSON, JOSH | G | 0 | 0-1 | 0-0 | 0-0 | 0 | 1 | 1 | 1 | 0 | 1 | 0 | 0 | 8 |
| 10 | GUMBS-FRATER, TYRELL | G | 0 | 0-0 | 0-0 | 0-0 | 0 | 2 | 2 | 0 | 0 | 0 | 0 | 0 | 4 |
| 11 | CEASER, TIM | F | 0 | 0-0 | 0-0 | 0-0 | 0 | 0 | 0 | 0 | 0 | 1 | 0 | 0 | 3 |
| 12 | KITENGE, HOSANA | F | 4 | 2-3 | 0-0 | 0-0 | 2 | 2 | 4 | 0 | 0 | 0 | 0 | 0 | 5 |
| 32 | COOK, LEVI | С | 2 | 1-1 | 0-0 | 0-0 | 1 | 0 | 1 | 2 | 0 | 1 | 0 | 0 | 3 |
| | TEAM | | | 0-0 | | | 3 | 0 | 3 | 0 | | 0 | | | |
| | TOTALS | | 35 | 13-31 | 2-10 | 7-9 | 11 | 9 | 20 | 7 | 4 | 12 | 1 | 6 | 100 |

Shooting By Period Period FG% 3FG 3FG% FT FT% FG 1st Half 13-31 42% 2-10 20% 7-9 78% Game 25-65 38.5% 7-24 29.2% 17-26 65.4%

Last FG Half: CCU 2nd-00:50

<u>Game Notes:</u>
Officials: Brian Shey, Tony Dawkins, Michael Swoboda
Attendance: 937

Start Time: 07:00 PM Conference Game;

| Score | 1st | 2nd | TOT |
|-------|-----|-----|-----|
| GSU | 35 | 37 | 72 |
| CCLL | 35 | 39 | 74 |

| Points from (This Period) | GSU | CCU |
|---------------------------|-----|-----|
| In the Paint | 14 | 16 |
| Off Turns | 14 | 12 |
| 2nd Chance | 4 | 8 |
| Fast Break | 10 | 6 |
| Bench | 8 | 6 |

Official Play-By-Play Georgia St. vs Coastal Carolina First Half January 04, 2020 at The HTC Center



Period 1

| Time | VISITORS: Georgia St. | Score | Margin | HOME: Coastal Carolina |
|----------------|---|-------|--------|---|
| 19:40 | | | | MISSED 3PTR by GREEN, GARRICK |
| 19:36 | REBOUND (DEF) by ALLEN, COREY | | | |
| 19:32 | TURNOVER by ALLEN, COREY | | | OTEAL IN DREMTON WEIGHAMAN |
| 19:32 19:26 | | 2-0 | H 2 | STEAL by BREWTON, KEISHAWN |
| 19:26 | COOD 3DTD by ALLEN CODEY | 2-0 | V 1 | GOOD! LAYUP by BREWTON, KEISHAWN [FB] |
| 19:12 | GOOD! 3PTR by ALLEN, COREY ASSIST by WILLIAMS, KANE | 2-3 | VI | |
| 18:59 | AGGIGT BY WILLIAMS, KANE | | | MISSED 3PTR by HIPPOLYTE, ISAAC |
| 18:57 | | | | REBOUND (OFF) by TEAM |
| 18:37 | | | | MISSED 3PTR by JONES, DEVANTE |
| 18:34 | REBOUND (DEF) by ROBERTS, JUSTIN | | | |
| 18:18 | MISSED 3PTR by WILSON, DAMON | | | |
| 18:13 | REBOUND (OFF) by JONES III, JOE | | | |
| 18:04 | MISSED LAYUP by WILSON, DAMON | | | |
| 18:04 | | | | BLOCK by GREEN, GARRICK |
| 17:58 | | | | REBOUND (DEF) by HIPPOLYTE, ISAAC |
| 17:55 | | | | MISSED 3PTR by GREEN, GARRICK |
| 17:51 | REBOUND (DEF) by WILLIAMS, KANE | | | |
| 17:48 | GOOD! 3PTR by ROBERTS, JUSTIN [FB] | 2-6 | V 4 | |
| 17:48 | ASSIST by WILLIAMS, KANE | | | |
| 17:24 | | | | TURNOVER by JONES, DEVANTE |
| 17:24 | STEAL by ALLEN, COREY | | | |
| 17:16 | TURNOVER by ALLEN, COREY [PNT] | | | |
| 17:16 | | | | STEAL by JONES, DEVANTE |
| 17:08 | | 5-6 | V 1 | GOOD! 3PTR by BREWTON, KEISHAWN |
| 17:08 | | | | ASSIST by JONES, DEVANTE |
| 16:53 | MISSED 3PTR by ALLEN, COREY | | | |
| 16:48 | | 7.0 | | REBOUND (DEF) by GREEN, GARRICK |
| 16:42 16:42 | | 7-6 | H 1 | GOOD! LAYUP by BURTON, TOMMY [PNT] |
| 16:42 | MISSED LAYUP by ROBERTS, JUSTIN [PNT] | | | ASSIST by BREWTON, KEISHAWN |
| 16:16 | REBOUND (OFF) by JONES III, JOE | | | |
| 16:15 | GOOD! LAYUP by JONES III, JOE | 7-8 | V 1 | |
| 16:07 | COOD: EATOR BY SOMEO III, SOE | 1-0 | V 1 | TURNOVER by HIPPOLYTE, ISAAC |
| 16:07 | STEAL by WILSON, DAMON | | | TOTALOVER BY THE FOR THE FOR THE |
| 15:59 | GOOD! LAYUP by JONES III, JOE | 7-10 | V 3 | |
| 15:59 | ASSIST by WILSON, DAMON | | | |
| 15:45 | , , | | | MISSED JUMPER by BURTON, TOMMY |
| 15:42 | | | | REBOUND (OFF) by GREEN, GARRICK |
| 15:41 | | 9-10 | V 1 | GOOD! LAYUP by GREEN, GARRICK |
| 15:41 | TIMEOUT MEDIA | | | · |
| 15:41 | SUB OUT: WILSON, DAMON | | | |
| 15:41 | SUB OUT: ROBERTS, JUSTIN | | | |
| 15:41 | SUB OUT: JONES III, JOE | | | |
| 15:41 | SUB IN: PHILLIPS, NELSON | | | |
| 15:41 | SUB IN: LINDER, JOSH | | | |
| 15:41 | SUB IN: THOMAS, JALEN | | | |
| 15:19 | TURNOVER by LINDER, JOSH | | | |
| 15:19 | | | | STEAL by BREWTON, KEISHAWN |
| 15:13 | SUB OUT: ALLEN, COREY | | | |
| 15:13 | SUB IN: WILSON, DAMON | | | TIPHOVES LOVES SELECT |
| 14:54 | OTEAL by THOMAS LALEN | | | TURNOVER by JONES, DEVANTE |
| 14:54 14:46 | STEAL by THOMAS, JALEN GOOD! 3PTR by PHILLIPS, NELSON | 9-13 | V 4 | |
| 14:46 | ASSIST by WILLIAMS, KANE | 9-13 | V 4 | |
| 14:46 | ASSIST by WILLIAMS, KAINE | 11-13 | V 2 | GOOD! JUMPER by BURTON, TOMMY |
| 14:22 | TURNOVER by WILLIAMS, KANE | 11-13 | V Z | GOOD: JUNIFER BY BURTON, TOWNWIT |
| 14:22 | SUB OUT: WILLIAMS, KANE | | | |
| 14:22 | SUB IN: ROBERTS, JUSTIN | | | |
| 13:56 | | 13-13 | T | GOOD! JUMPER by BURTON, TOMMY |
| 13:34 | | | | FOUL by HIPPOLYTE, ISAAC [PNT] |
| 13:34 | MISSED FT by LINDER, JOSH | | | |
| 13:34 | REBOUND (DEADB) by TEAM | | | |
| 13:34 | • | | | SUB OUT: BURTON, TOMMY |
| 13:34 | | | | SUB IN: KITENGE, HOSANA |
| 13:34 | MISSED FT by LINDER, JOSH | | | |
| 13:34 | | | | REBOUND (DEF) by KITENGE, HOSANA |
| 13:34 | FOUL by WILSON, DAMON | | | |
| 13:16 | | 15-13 | H 2 | GOOD! JUMPER by BREWTON, KEISHAWN [PNT] |
| | | | | |

| Time | VISITORS: Georgia St. | Score | Margin | HOME: Coastal Carolina |
|----------------|---|-------|--------|--|
| 12:51 | REBOUND (OFF) by ROBERTS, JUSTIN | | | |
| 12:51 | FOUL by ROBERTS, JUSTIN | | | |
| 12:51 | TURNOVER by ROBERTS, JUSTIN | | | OUR OUT, JONES DEVANTE |
| 12:51 | | | | SUB OUT: JONES, DEVANTE SUB IN: PETERSON, JOSH |
| 12:37 | | | | MISSED 3PTR by BREWTON, KEISHAWN |
| 12:32 | REBOUND (DEF) by LINDER, JOSH | | | |
| 12:12 | GOOD! 3PTR by ROBERTS, JUSTIN | 15-16 | V 1 | |
| 12:12 | ASSIST by LINDER, JOSH | | | |
| 11:53 | FOUL by WILSON, DAMON | | | |
| 11:53 | TIMEOUT MEDIA | | | |
| 11:53 | | | | SUB OUT: GREEN, GARRICK |
| 11:53 | OUR OUT WILCOM RANGE | | | SUB IN: JONES, DEVANTE |
| 11:53 | SUB OUT: WILSON, DAMON | | | |
| 11:53 11:53 | SUB OUT: PHILLIPS, NELSON SUB OUT: LINDER, JOSH | | | |
| 11:53 | SUB OUT: THOMAS, JALEN | | | |
| 11:53 | SUB IN: IVERY, KAVONTE | | | |
| 11:53 | SUB IN: ALLEN, COREY | | | |
| 11:53 | SUB IN: WILLIAMS, KANE | | | |
| 11:53 | SUB IN: CLERKLEY, CHRIS | | | |
| 11:53 | | 16-16 | Т | GOOD! FT by BREWTON, KEISHAWN |
| 11:53 | | 17-16 | H 1 | GOOD! FT by BREWTON, KEISHAWN |
| 11:51 | | | | MISSED FT by BREWTON, KEISHAWN |
| 11:49 | | | | REBOUND (OFF) by HIPPOLYTE, ISAAC |
| 11:46 | | | | MISSED LAYUP by KITENGE, HOSANA [PNT] |
| 11:42 | REBOUND (DEF) by IVERY, KAVONTE | | | |
| 11:25 | TURNOVER by ALLEN, COREY [PNT] | | | |
| 11:25 | SUB OUT: IVERY, KAVONTE | | | |
| 11:25 | SUB IN: LINDER, JOSH | | | |
| 11:11 | FOUL by CLERKLEY, CHRIS [PNT] | | | SUB OUT: KITENGE, HOSANA |
| 11:11 | | | | SUB OUT: HIPPOLYTE, ISAAC |
| 11:11 | | | | SUB IN: COOK, LEVI |
| 11:11 | | | | SUB IN: BURTON, TOMMY |
| 11:06 | | | | FOUL by COOK, LEVI |
| 11:06 | | | | TURNOVER by COOK, LEVI |
| 10:58 | TURNOVER by ROBERTS, JUSTIN | | | |
| 10:51 | FOUL by ALLEN, COREY | | | |
| 10:40 | | | | MISSED 3PTR by JONES, DEVANTE |
| 10:37 | | | | REBOUND (OFF) by TEAM |
| 10:37 | SUB OUT: CLERKLEY, CHRIS | | | |
| 10:37 | SUB IN: JONES III, JOE | | | MISSER WINDER L. DETERSON JOSE |
| 10:27 | | | | MISSED JUMPER by PETERSON, JOSH |
| 10:26 10:26 | | 19-16 | H 3 | REBOUND (OFF) by COOK, LEVI GOOD! LAYUP by COOK, LEVI |
| 10:00 | MISSED 3PTR by ROBERTS, JUSTIN | 13-10 | 113 | GOOD: LATOR BY COOK, LEVI |
| 09:57 | REBOUND (OFF) by WILLIAMS, KANE | | | |
| 09:52 | GOOD! LAYUP by WILLIAMS, KANE | 19-18 | H 1 | |
| 09:37 | | | | TURNOVER by PETERSON, JOSH |
| 09:37 | STEAL by ROBERTS, JUSTIN | | | |
| 09:32 | GOOD! LAYUP by ROBERTS, JUSTIN [FB] | 19-20 | V 1 | |
| 09:18 | | | | MISSED 3PTR by BREWTON, KEISHAWN |
| 09:14 | REBOUND (DEF) by ALLEN, COREY | | | |
| 09:09 | MISSED JUMPER by ROBERTS, JUSTIN | | | |
| 09:05 | | | | REBOUND (DEF) by BREWTON, KEISHAWN |
| 08:59 | | | | TURNOVER by BURTON, TOMMY |
| 08:59 | STEAL by WILLIAMS, KANE | | | FOUR IN DETERMON LOOK |
| 08:57 | | | | FOUL by PETERSON, JOSH |
| 08:57 08:57 | | | | SUB OUT: PETERSON, JOSH SUB OUT: BURTON, TOMMY |
| 08:57 | | | | SUB IN: GUMBS-FRATER, TYRELL |
| 08:57 | | | | SUB IN: CEASER, TIM |
| 08:57 | SUB OUT: ROBERTS, JUSTIN | | | OOD IIV. OLAGER, IIW |
| 08:57 | SUB IN: PHILLIPS, NELSON | | | |
| 08:28 | | | | FOUL by COOK, LEVI |
| 08:28 | MISSED FT by WILLIAMS, KANE | | | |
| 08:28 | REBOUND (DEADB) by TEAM | | | |
| 08:28 | GOOD! FT by WILLIAMS, KANE | 19-21 | V 2 | |
| 08:28 | | | | SUB OUT: COOK, LEVI |
| 08:28 | | | | SUB IN: BURTON, TOMMY |
| 08:28 | GOOD! FT by WILLIAMS, KANE | 19-22 | V 3 | |
| 08:05 | | 21-22 | V 1 | GOOD! JUMPER by JONES, DEVANTE |
| 07:50 | MISSED 3PTR by WILLIAMS, KANE | | | |
| 07:46 | | | | REBOUND (DEF) by GUMBS-FRATER, TYRELL |
| 07:44 | PEROLIND (DEE) by JONES III JOE | | | MISSED LAYUP by BREWTON, KEISHAWN |
| 07:39 | REBOUND (DEF) by JONES III, JOE | 24.25 | VA | |
| 07:37 | GOOD! 3PTR by ALLEN, COREY | 21-25 | V 4 | |
| 07:37 | ASSIST by WILLIAMS, KANE | | | |

| Time | VISITORS: Georgia St. | Score | Margin | HOME: Coastal Carolina |
|----------------|--|-------|--------|--|
| 07:18 | | | | REBOUND (OFF) by BURTON, TOMMY |
| 07:16 | | | | MISSED LAYUP by BURTON, TOMMY |
| 07:13 | REBOUND (DEF) by JONES III, JOE | | | |
| 07:11 | MISSED 3PTR by ALLEN, COREY | | | |
| 07:04 07:04 | REBOUND (OFF) by LINDER, JOSH MISSED LAYUP by LINDER, JOSH | | | |
| 07:04 | REBOUND (OFF) by JONES III, JOE | | | |
| 07:00 | MISSED 3PTR by ALLEN, COREY | | | |
| 07:00 | REBOUND (OFF) by PHILLIPS, NELSON | | | |
| 07:00 | TURNOVER by PHILLIPS, NELSON [PNT] | | | |
| 07:00 | TIMEOUT MEDIA | | | |
| 07:00 | | | | SUB OUT: BREWTON, KEISHAWN |
| 07:00 | CLID OLIT: WILLLIAMS IVANIE | | | SUB IN: GREEN, GARRICK |
| 07:00 07:00 | SUB OUT: WILLIAMS, KANE SUB OUT: LINDER, JOSH | | | |
| 07:00 | SUB IN: IVERY, KAVONTE | | | |
| 07:00 | SUB IN: ROBERTS, JUSTIN | | | |
| 06:48 | | | | TURNOVER by CEASER, TIM |
| 06:48 | STEAL by PHILLIPS, NELSON | | | · |
| 06:24 | GOOD! LAYUP by JONES III, JOE | 21-27 | V 6 | |
| 06:24 | ASSIST by ALLEN, COREY | | | |
| 06:15 | | 23-27 | V 4 | GOOD! LAYUP by JONES, DEVANTE |
| 06:15 | MICOSED ODTD I DUILLING AITH COLL | | | ASSIST by BURTON, TOMMY |
| 06:10 | MISSED 3PTR by PHILLIPS, NELSON | | | |
| 06:10 06:10 | REBOUND (OFF) by JONES III, JOE | | | FOUL by BURTON, TOMMY |
| 06:10 | | | | SUB OUT: CEASER, TIM |
| 06:10 | | | | SUB IN: HIPPOLYTE, ISAAC |
| 06:00 | MISSED JUMPER by ALLEN, COREY | | | |
| 05:56 | REBOUND (OFF) by TEAM | | | |
| 05:55 | SUB OUT: ALLEN, COREY | | | |
| 05:55 | SUB OUT: JONES III, JOE | | | |
| 05:55 | SUB IN: WILLIAMS, KANE | | | |
| 05:55 | SUB IN: THOMAS, JALEN | | | |
| 05:44 | TURNOVER by IVERY, KAVONTE | | | OTEN L. IONEO DEMANTE |
| 05:44 05:40 | | | | STEAL by JONES, DEVANTE TURNOVER by JONES, DEVANTE |
| 05:40 | MISSED LAYUP by WILLIAMS, KANE | | | TORNOVER BY JOINES, DEVAINTE |
| 05:20 | WIGGED EATOR BY WILLIAMS, NAME | | | REBOUND (DEF) by GUMBS-FRATER, TYRELL |
| 05:18 | FOUL by THOMAS, JALEN | | | TESSONS (SEL) Sy Compo TTO LL I, TIMELE |
| 05:18 | | | | MISSED FT by JONES, DEVANTE [FB] |
| 05:18 | | | | REBOUND (DEADB) by TEAM |
| 05:18 | | | | SUB OUT: GUMBS-FRATER, TYRELL |
| 05:18 | | | | SUB IN: BREWTON, KEISHAWN |
| 05:18 | | 24-27 | V 3 | GOOD! FT by JONES, DEVANTE [FB] |
| 04:47 | TUDUOUED L. DODEDTO HUOTIN | | | FOUL by HIPPOLYTE, ISAAC |
| 04:35 04:35 | TURNOVER by ROBERTS, JUSTIN | | | STEAL by BURTON, TOMMY |
| 04:35 | | 27-27 | Т | GOOD! 3PTR by JONES, DEVANTE [FB] |
| 04:28 | | 2, 2, | | ASSIST by BURTON, TOMMY |
| 04:21 | GOOD! 3PTR by IVERY, KAVONTE [FB] | 27-30 | V 3 | |
| 04:21 | ASSIST by ROBERTS, JUSTIN | | | |
| 04:01 | | | | TURNOVER by HIPPOLYTE, ISAAC |
| 04:01 | STEAL by PHILLIPS, NELSON | | | |
| 03:55 | GOOD! LAYUP by ROBERTS, JUSTIN [FB] | 27-32 | V 5 | |
| 03:55 | ASSIST by PHILLIPS, NELSON | | | |
| 03:54 | TIMEOUT MEDIA | | | OUR OUT HERROLLATE 12112 |
| 03:54 | | | | SUB OUT: HIPPOLYTE, ISAAC |
| 03:54 03:54 | SUB OUT: PHILLIPS, NELSON | | | SUB IN: PETERSON, JOSH |
| 03:54 | SUB IN: ALLEN, COREY | | | |
| 03:41 | FOUL by IVERY, KAVONTE [PNT] | | | |
| 03:41 | | 28-32 | V 4 | GOOD! FT by GREEN, GARRICK |
| 03:41 | | 29-32 | V 3 | GOOD! FT by GREEN, GARRICK |
| 03:19 | GOOD! LAYUP by IVERY, KAVONTE | 29-34 | V 5 | |
| 03:05 | | | | TURNOVER by GREEN, GARRICK |
| 03:05 | STEAL by ALLEN, COREY | | | |
| 03:05 | SUB OUT: THOMAS, JALEN | | | |
| 03:05 | SUB IN: LINDER, JOSH | | | FOLE IN OPENSON VISIONAL |
| 02:51 | MISSED ET by ALLEN CODEY | | | FOUL by BREWTON, KEISHAWN |
| 02:51 02:51 | MISSED FT by ALLEN, COREY REBOUND (DEADB) by TEAM | | | |
| 02:51 | NEDOUND (DENDE) BY TEMPI | | | SUB OUT: BURTON, TOMMY |
| 02:51 | | | | SUB IN: KITENGE, HOSANA |
| 02:51 | GOOD! FT by ALLEN, COREY | 29-35 | V 6 | |
| 02:35 | | | | MISSED JUMPER by JONES, DEVANTE |
| 02:29 | | | | REBOUND (OFF) by JONES, DEVANTE |
| 02:29 | | | | MISSED LAYUP by JONES, DEVANTE |
| 02:29 | | | | REBOUND (OFF) by JONES, DEVANTE |
| 02:29 | | | | MISSED LAYUP by JONES, DEVANTE |

| Time | VISITORS: Georgia St. | Score | Margin | HOME: Coastal Carolina |
|-------|---------------------------------------|-------|--------|------------------------------------|
| 02:29 | | | | REBOUND (OFF) by TEAM |
| 02:11 | | | | MISSED JUMPER by JONES, DEVANTE |
| 02:07 | | | | REBOUND (OFF) by KITENGE, HOSANA |
| 02:07 | | 31-35 | V 4 | GOOD! LAYUP by KITENGE, HOSANA |
| 01:50 | MISSED JUMPER by LINDER, JOSH | | | |
| 01:47 | | | | REBOUND (DEF) by BREWTON, KEISHAWN |
| 01:44 | | | | MISSED 3PTR by GREEN, GARRICK |
| 01:37 | | | | REBOUND (OFF) by KITENGE, HOSANA |
| 01:37 | | 33-35 | V 2 | GOOD! LAYUP by KITENGE, HOSANA |
| 01:18 | MISSED 3PTR by WILLIAMS, KANE | | | |
| 01:16 | REBOUND (OFF) by ROBERTS, JUSTIN | | | |
| 01:16 | SUB OUT: LINDER, JOSH | | | |
| 01:16 | SUB IN: JONES III, JOE | | | |
| 01:12 | TURNOVER by WILLIAMS, KANE | | | |
| 01:12 | | | | STEAL by JONES, DEVANTE |
| 01:07 | | | | TURNOVER by BREWTON, KEISHAWN |
| 01:07 | TIMEOUT 30SEC | | | |
| 00:53 | MISSED 3PTR by ALLEN, COREY | | | |
| 00:47 | | | | REBOUND (DEF) by PETERSON, JOSH |
| 00:43 | FOUL by ROBERTS, JUSTIN | | | |
| 00:43 | | 34-35 | V 1 | GOOD! FT by GREEN, GARRICK |
| 00:43 | SUB OUT: ROBERTS, JUSTIN | | | |
| 00:43 | SUB IN: PHILLIPS, NELSON | | | |
| 00:43 | | 35-35 | Т | GOOD! FT by GREEN, GARRICK |
| 00:25 | MISSED JUMPER by JONES III, JOE [PNT] | | | |
| 00:22 | | | | REBOUND (DEF) by KITENGE, HOSANA |
| 00:00 | | | | TURNOVER by GREEN, GARRICK |
| 00:00 | STEAL by PHILLIPS, NELSON | | | |

Georgia St. 35, Coastal Carolina 35

| Points from (This Period) | GSU | CCU |
|---------------------------|-----|-----|
| In the Paint | 14 | 16 |
| Off Turns | 14 | 12 |
| 2nd Chance | 4 | 8 |
| Fast Break | 10 | 6 |
| Bench | 8 | 6 |

Official Box Score Georgia St. vs Coastal Carolina Second Half Statistics Only January 04, 2020 at The HTC Center



Georgia St. 37

| | g | | | | | | | | | | | | | | |
|-----|------------------|---|-----|-------|------|-----|----|----|----|----|---|----|-----|-----|-----|
| No. | Player | S | Pts | FG | 3FG | FT | OR | DR | TR | PF | Α | TO | Blk | Stl | Min |
| 01 | WILSON, DAMON | G | 9 | 4-6 | 1-3 | 0-0 | 0 | 4 | 4 | 3 | 0 | 5 | 0 | 0 | 16 |
| 02 | ROBERTS, JUSTIN | G | 6 | 3-7 | 0-1 | 0-0 | 3 | 1 | 4 | 1 | 1 | 1 | 0 | 1 | 13 |
| 11 | ALLEN, COREY | G | 5 | 2-7 | 1-4 | 0-0 | 1 | 1 | 2 | 2 | 0 | 1 | 0 | 1 | 15 |
| 12 | WILLIAMS, KANE | G | 7 | 3-8 | 0-1 | 1-1 | 1 | 0 | 1 | 4 | 3 | 1 | 1 | 0 | 17 |
| 23 | JONES III, JOE | С | 3 | 1-2 | 0-0 | 1-2 | 1 | 3 | 4 | 1 | 0 | 0 | 1 | 0 | 15 |
| 00 | IVERY, KAVONTE | F | 0 | 0-1 | 0-1 | 0-0 | 0 | 1 | 1 | 0 | 0 | 0 | 0 | 0 | 1 |
| 10 | PHILLIPS, NELSON | G | 6 | 2-3 | 0-1 | 2-2 | 2 | 0 | 2 | 0 | 0 | 2 | 0 | 3 | 12 |
| 14 | CLERKLEY, CHRIS | F | 0 | 0-0 | 0-0 | 0-0 | 0 | 0 | 0 | 0 | 0 | 0 | 0 | 0 | 0 |
| 20 | LINDER, JOSH | F | 0 | 0-1 | 0-0 | 0-0 | 1 | 0 | 1 | 2 | 0 | 1 | 0 | 0 | 3 |
| 25 | THOMAS, JALEN | С | 1 | 0-1 | 0-0 | 1-2 | 0 | 3 | 3 | 0 | 0 | 1 | 1 | 0 | 9 |
| | TEAM | | | 0-0 | | | 0 | 2 | 2 | 0 | | 0 | | | |
| | TOTALS | | 37 | 15-36 | 2-11 | 5-7 | 9 | 15 | 24 | 13 | 4 | 12 | 3 | 5 | 100 |

Shooting By Period

| Period | FG | FG% | 3FG | 3FG% | FT | FT% |
|----------|-------|-------|------|-------|------|-------|
| 2nd Half | 15-36 | 42% | 2-11 | 18% | 5-7 | 71% |
| Game | 28-67 | 41.8% | 8-26 | 30.8% | 8-14 | 57.1% |

Last FG Half: GSU -

Coastal Carolina 39

| | otal ouronia oo | | | | | | | | | | | | | | |
|-----|----------------------|---|-----|-------|------|-------|----|----|----|----|---|----|-----|-----|-----|
| No. | Player | S | Pts | FG | 3FG | FT | OR | DR | TR | PF | Α | TO | Blk | Stl | Min |
| 02 | GREEN, GARRICK | G | 4 | 1-5 | 1-2 | 1-4 | 1 | 2 | 3 | 1 | 2 | 1 | 0 | 2 | 16 |
| 03 | JONES, DEVANTE | G | 15 | 4-7 | 3-6 | 4-6 | 0 | 2 | 2 | 2 | 3 | 3 | 0 | 2 | 18 |
| 04 | BREWTON, KEISHAWN | G | 5 | 2-5 | 1-3 | 0-0 | 0 | 0 | 0 | 0 | 1 | 1 | 0 | 0 | 16 |
| 15 | HIPPOLYTE, ISAAC | F | 0 | 0-2 | 0-1 | 0-0 | 0 | 0 | 0 | 1 | 1 | 0 | 0 | 0 | 6 |
| 33 | BURTON, TOMMY | F | 4 | 1-5 | 0-0 | 2-2 | 5 | 4 | 9 | 3 | 1 | 3 | 1 | 1 | 15 |
| 05 | PETERSON, JOSH | G | 1 | 0-1 | 0-1 | 1-2 | 0 | 1 | 1 | 1 | 1 | 1 | 0 | 1 | 8 |
| 10 | GUMBS-FRATER, TYRELL | G | 2 | 1-3 | 0-1 | 0-0 | 1 | 0 | 1 | 0 | 0 | 0 | 0 | 0 | 4 |
| 11 | CEASER, TIM | F | 0 | 0-0 | 0-0 | 0-0 | 0 | 0 | 0 | 0 | 0 | 0 | 0 | 0 | 0 |
| 12 | KITENGE, HOSANA | F | 8 | 3-5 | 0-0 | 2-3 | 0 | 2 | 2 | 1 | 0 | 0 | 0 | 1 | 13 |
| 32 | COOK, LEVI | С | 0 | 0-1 | 0-0 | 0-0 | 1 | 1 | 2 | 0 | 0 | 0 | 0 | 0 | 3 |
| | TEAM | | | 0-0 | | | 2 | 1 | 3 | 0 | | 0 | | | |
| | TOTALS | | 39 | 12-34 | 5-14 | 10-17 | 10 | 13 | 23 | 9 | 9 | 9 | 1 | 7 | 100 |

Shooting By Period

| Period | FG | FG% | 3FG | 3FG% | FT | FT% |
|----------|-------|-------|------|-------|-------|-------|
| 2nd Half | 12-34 | 35% | 5-14 | 36% | 10-17 | 59% |
| Game | 25-65 | 38.5% | 7-24 | 29.2% | 17-26 | 65.4% |

Last FG Half: CCU -

<u>Game Notes:</u>
Officials: **Brian Shey, Tony Dawkins, Michael Swoboda**Attendance: **937**

| Score | 1st | 2nd | TOT |
|-------|-----|-----|-----|
| GSU | 35 | 37 | 72 |
| CCU | 35 | 39 | 74 |

| Points from (This Period) | GSU | CCU |
|---------------------------|-----|-----|
| In the Paint | 22 | 10 |
| Off Turns | 14 | 12 |
| 2nd Chance | 12 | 6 |
| Fast Break | 7 | 10 |
| Donah | 7 | 11 |

Start Time: 07:00 PM Conference Game;

Official Play-By-Play Georgia St. vs Coastal Carolina Second Half January 04, 2020 at The HTC Center



Period 2

| Time | VISITORS: Georgia St. | Score | Margin | HOME: Coastal Carolina |
|------------------|--------------------------------------|-------|--------|----------------------------------|
| 20:00 | | | | SUB OUT: PETERSON, JOSH |
| 20:00 | | | | SUB OUT: KITENGE, HOSANA |
| 20:00 | | | | SUB IN: HIPPOLYTE, ISAAC |
| 20:00 20:00 S | SUB OUT: IVERY, KAVONTE | | | SUB IN: BURTON, TOMMY |
| | SUB OUT: PHILLIPS, NELSON | | | |
| | SUB IN: WILSON, DAMON | | | |
| | SUB IN: ROBERTS, JUSTIN | | | |
| | MISSED 3PTR by ALLEN, COREY | | | |
| 19:43 | | | | REBOUND (DEF) by BURTON, TOMMY |
| 19:34 | | | | MISSED LAYUP by BURTON, TOMMY |
| 19:30 F | REBOUND (DEF) by WILSON, DAMON | | | |
| 19:28 T | URNOVER by ROBERTS, JUSTIN | | | |
| 19:21 | | | | MISSED 3PTR by JONES, DEVANTE |
| 19:17 | | | | REBOUND (OFF) by GREEN, GARRICK |
| 19:16 | | | | MISSED LAYUP by GREEN, GARRICK |
| | BLOCK by JONES III, JOE | | | |
| 19:10 | | | | REBOUND (OFF) by BURTON, TOMMY |
| 19:10 | DEPOLING (DEE) L. MILLOON, DANION | | | MISSED LAYUP by HIPPOLYTE, ISAAC |
| | REBOUND (DEF) by WILSON, DAMON | | | FOUR IN TONES DEVANTE |
| 19:10 18:57 N | MISSED 3PTR by WILLIAMS, KANE | | | FOUL by JONES, DEVANTE |
| | REBOUND (OFF) by WILLIAMS, KANE | | | |
| | GOOD! LAYUP by WILLIAMS, KANE | 35-37 | V 2 | |
| 18:29 | DOOD. ETTO BY WILLIAMO, TO THE | 38-37 | H 1 | GOOD! 3PTR by GREEN, GARRICK |
| 18:29 | | 33 51 | | ASSIST by HIPPOLYTE, ISAAC |
| | MISSED 3PTR by WILSON, DAMON | | | |
| 18:11 | | | | REBOUND (DEF) by GREEN, GARRICK |
| 18:04 | | | | TURNOVER by JONES, DEVANTE |
| 18:04 S | STEAL by ROBERTS, JUSTIN | | | |
| 17:59 | GOOD! DUNK by WILLIAMS, KANE [FB] | 38-39 | V 1 | |
| 17:37 | | | | MISSED LAYUP by BURTON, TOMMY |
| 17:34 F | REBOUND (DEF) by WILSON, DAMON | | | |
| | TURNOVER by WILSON, DAMON | | | |
| 17:30 | | | | STEAL by GREEN, GARRICK |
| 17:25 | | | | MISSED LAYUP by GREEN, GARRICK |
| | BLOCK by WILLIAMS, KANE | | | |
| | REBOUND (DEF) by TEAM | | | OUR OUT, JONES DEVANTE |
| 17:25 | | | | SUB OUT: JONES, DEVANTE |
| 17:25 17:15 | GOOD! LAYUP by WILSON, DAMON | 38-41 | V 3 | SUB IN: PETERSON, JOSH |
| | FOUL by ROBERTS, JUSTIN | 30-41 | V 3 | |
| | SUB OUT: ROBERTS, JUSTIN | | | |
| | SUB IN: PHILLIPS, NELSON | | | |
| 16:45 | | | | MISSED 3PTR by PETERSON, JOSH |
| 16:44 F | REBOUND (DEF) by TEAM | | | <u> </u> |
| 16:38 | | | | FOUL by PETERSON, JOSH |
| 16:38 | | | | SUB OUT: PETERSON, JOSH |
| 16:38 | | | | SUB IN: JONES, DEVANTE |
| | TURNOVER by WILSON, DAMON | | | |
| 16:20 | | | | MISSED 3PTR by BREWTON, KEISHAWN |
| | REBOUND (DEF) by JONES III, JOE | | | |
| | MISSED LAYUP by WILLIAMS, KANE [PNT] | | | |
| | REBOUND (OFF) by ALLEN, COREY | | | |
| | GOOD! LAYUP by ALLEN, COREY | 38-43 | V 5 | |
| | OUL by JONES III, JOE | | | |
| 15:41 T | TIMEOUT MEDIA | | | SUB OUT: HIPPOLYTE, ISAAC |
| 15:41 | | | | SUB IN: KITENGE, HOSANA |
| | SUB OUT: WILSON, DAMON | | | SOD IN. RITLINGE, FIOSANA |
| | SUB OUT: JONES III, JOE | | | |
| | SUB IN: IVERY, KAVONTE | | | |
| | SUB IN: LINDER, JOSH | | | |
| 15:41 | · | 39-43 | V 4 | GOOD! FT by BURTON, TOMMY |
| 15:41 | | 40-43 | V 3 | GOOD! FT by BURTON, TOMMY |
| | MISSED LAYUP by WILLIAMS, KANE [PNT] | | | · · |
| 15:24 F | REBOUND (OFF) by LINDER, JOSH | | | |
| 15:23 T | URNOVER by LINDER, JOSH [PNT] | | | |
| 15:23 | | | | STEAL by JONES, DEVANTE |
| | | 42-43 | V 1 | GOOD! LAYUP by KITENGE, HOSANA |

| Time | VISITORS: Georgia St. | Score | Margin | HOME: Coastal Carolina |
|----------------|------------------------------------|-------|--------|---|
| 15:02 | FOUL by LINDER, JOSH | | | |
| 15:02 | SUB OUT: IVERY, KAVONTE | | | |
| 15:02 | SUB OUT: ALLEN, COREY | | | |
| 15:02 | SUB OUT: LINDER, JOSH | | | |
| 15:02 | SUB IN: WILSON, DAMON | | | |
| 15:02 | SUB IN: JONES III, JOE | | | |
| 15:02 | SUB IN: THOMAS, JALEN | | | MICOED ET L. MITTING LIGOMAN |
| 15:02 | DEDOLIND (DEE) by THOMAS LALEN | | | MISSED FT by KITENGE, HOSANA |
| 14:55 | REBOUND (DEF) by THOMAS, JALEN | | | |
| 14:43 14:43 | TURNOVER by WILLIAMS, KANE | | | STEAL by BURTON, TOMMY |
| 14:24 | | | | MISSED LAYUP by KITENGE, HOSANA |
| 14:21 | | | | REBOUND (OFF) by BURTON, TOMMY |
| 14:19 | | 45-43 | H 2 | GOOD! 3PTR by JONES, DEVANTE |
| 14:19 | | 10 10 | | ASSIST by BURTON, TOMMY |
| 14:01 | GOOD! 3PTR by WILSON, DAMON | 45-46 | V 1 | , , , , , , , , , , , , , , , , , , , |
| 14:01 | ASSIST by WILLIAMS, KANE | | | |
| 13:31 | | 47-46 | H 1 | GOOD! LAYUP by KITENGE, HOSANA [PNT] |
| 13:31 | | | | ASSIST by BREWTON, KEISHAWN |
| 13:21 | MISSED LAYUP by JONES III, JOE | | | |
| 13:21 | | | | BLOCK by BURTON, TOMMY |
| 13:15 | | | | REBOUND (DEF) by BURTON, TOMMY |
| 13:14 | | | | TURNOVER by BURTON, TOMMY |
| 13:14 | STEAL by PHILLIPS, NELSON | | | |
| 13:14 | | | | FOUL by BURTON, TOMMY [PNT] |
| 13:14 | GOOD! FT by PHILLIPS, NELSON [FB] | 47-47 | T | |
| 13:14 | | | | SUB OUT: GREEN, GARRICK |
| 13:14 | | | | SUB IN: PETERSON, JOSH |
| 13:14 | SUB OUT: WILLIAMS, KANE | | | |
| 13:14 | SUB IN: ROBERTS, JUSTIN | | | |
| 13:14 | GOOD! FT by PHILLIPS, NELSON [FB] | 47-48 | V 1 | |
| 12:47 | | | | MISSED LAYUP by BURTON, TOMMY |
| 12:42 | | | | REBOUND (OFF) by BURTON, TOMMY |
| 12:42 | | 49-48 | H 1 | GOOD! LAYUP by BURTON, TOMMY |
| 12:33 | TURNOVER by THOMAS, JALEN | | | |
| 12:33 | | | | STEAL by PETERSON, JOSH |
| 12:33 | | | | TURNOVER by PETERSON, JOSH |
| 12:17 | MISSED JUMPER by THOMAS, JALEN | | | |
| 12:13 | REBOUND (OFF) by ROBERTS, JUSTIN | | | |
| 12:08 | | | | FOUL by BURTON, TOMMY |
| 12:08 | MISSED FT by THOMAS, JALEN | | | |
| 12:08 | REBOUND (DEADB) by TEAM | | | OUR OUT, REFOUNDING |
| 12:08 | | | | SUB OUT: BREWTON, KEISHAWN |
| 12:08 | | | | SUB OUT: BURTON, TOMMY |
| 12:08 | | | | SUB IN: GUMBS-FRATER, TYRELL |
| 12:08 | SUB OUT: PHILLIPS, NELSON | | | SUB IN: CEASER, TIM |
| 12:08 | SUB IN: ALLEN, COREY | | | |
| 12:08 | SOB IN. ALLEN, CONET | | | SUB OUT: CEASER, TIM |
| 12:08 | | | | SUB IN: HIPPOLYTE, ISAAC |
| 12:08 | GOOD! FT by THOMAS, JALEN | 49-49 | Т | 000 III. III I 021 12, 107 110 |
| 11:42 | COOD. 11 by THOMEO, O'ALLIA | 51-49 | H 2 | GOOD! JUMPER by GUMBS-FRATER, TYRELL |
| 11:42 | | 01.10 | | ASSIST by PETERSON, JOSH |
| 11:31 | | | | FOUL by HIPPOLYTE, ISAAC [PNT] |
| 11:31 | TIMEOUT MEDIA | | | |
| 11:18 | MISSED LAYUP by ALLEN, COREY [PNT] | | | |
| 11:10 | REBOUND (OFF) by JONES III, JOE | | | |
| 11:10 | GOOD! LAYUP by JONES III, JOE | 51-51 | Т | |
| 10:58 | | | | MISSED 3PTR by HIPPOLYTE, ISAAC |
| 10:54 | REBOUND (DEF) by JONES III, JOE | | | |
| 10:49 | MISSED JUMPER by ROBERTS, JUSTIN | | | |
| 10:44 | REBOUND (OFF) by ROBERTS, JUSTIN | | | |
| 10:34 | GOOD! 3PTR by ALLEN, COREY | 51-54 | V 3 | |
| 10:06 | | | | MISSED JUMPER by KITENGE, HOSANA [PNT] |
| 10:01 | REBOUND (DEF) by WILSON, DAMON | | | |
| 10:00 | TURNOVER by WILSON, DAMON | | | |
| 10:00 | | | | STEAL by KITENGE, HOSANA |
| 09:59 | | | | TIMEOUT 30SEC |
| 09:59 | TIMEOUT MEDIA | | | |
| 09:59 | | | | SUB OUT: PETERSON, JOSH |
| 09:59 | | | | SUB OUT: HIPPOLYTE, ISAAC |
| 09:59 | | | | SUB IN: BREWTON, KEISHAWN |
| 09:59 | | | | SUB IN: BURTON, TOMMY |
| 09:59 | SUB OUT: WILSON, DAMON | | | |
| 09:59 | SUB OUT: THOMAS, JALEN | | | |
| 09:59 | SUB IN: WILLIAMS, KANE | | | |
| 09:59 | SUB IN: LINDER, JOSH | | | |
| 09:43 | | | | MISSED JUMPER by BREWTON, KEISHAWN |
| | | | | |
| 09:40 09:30 | | | | REBOUND (OFF) by TEAM SUB OUT: GUMBS-FRATER, TYRELL |

| Time | VISITORS: Georgia St. | Score | Margin | HOME: Coastal Carolina |
|----------------|---|-------|--------|---------------------------------------|
| 09:30 | | | | SUB IN: GREEN, GARRICK |
| 09:30 | SUB OUT: ROBERTS, JUSTIN | | | |
| 09:30 | SUB IN: PHILLIPS, NELSON | | | |
| 09:30 | FOUL by WILLIAMS, KANE | | | |
| 09:23 | FOUL by LINDER, JOSH | | | MIGOED ET L. ODEEN, OADDIGK |
| 09:23 | | | | MISSED FT by GREEN, GARRICK |
| 09:23 | OUR OUT, JONES III, JOE | | | REBOUND (DEADB) by TEAM |
| 09:23 09:23 | SUB OUT: JONES III, JOE SUB IN: THOMAS, JALEN | | | |
| 09:23 | SUB IN. INCINAS, JALEN | 52-54 | V 2 | GOOD! FT by GREEN, GARRICK |
| 09:23 | MISSED JUMPER by WILLIAMS, KANE | 32-34 | V Z | GOOD: IT BY GILLIN, GAINTON |
| 09:11 | micella com Erray mile, route | | | REBOUND (DEF) by BURTON, TOMMY |
| 09:00 | | | | MISSED LAYUP by GREEN, GARRICK |
| 08:57 | REBOUND (DEF) by THOMAS, JALEN | | | modes Extra by Street, Strategy |
| 08:39 | MISSED JUMPER by LINDER, JOSH [PNT] | | | |
| 08:34 | REBOUND (OFF) by PHILLIPS, NELSON | | | |
| 08:33 | TURNOVER by PHILLIPS, NELSON | | | |
| 08:33 | | | | STEAL by GREEN, GARRICK |
| 08:29 | | 55-54 | H 1 | GOOD! 3PTR by JONES, DEVANTE [FB] |
| 08:29 | | | | ASSIST by GREEN, GARRICK |
| 08:08 | MISSED 3PTR by PHILLIPS, NELSON | | | · · · · · · · · · · · · · · · · · · · |
| 08:03 | | | | REBOUND (DEF) by KITENGE, HOSANA |
| 07:59 | | | | MISSED 3PTR by JONES, DEVANTE |
| 07:54 | REBOUND (DEF) by THOMAS, JALEN | | | |
| 07:45 | FOUL by ALLEN, COREY | | | |
| 07:45 | TURNOVER by ALLEN, COREY | | | |
| 07:45 | TIMEOUT MEDIA | | | |
| 07:45 | | | | SUB OUT: BREWTON, KEISHAWN |
| 07:45 | | | | SUB OUT: KITENGE, HOSANA |
| 07:45 | | | | SUB IN: GUMBS-FRATER, TYRELL |
| 07:45 | | | | SUB IN: COOK, LEVI |
| 07:45 | SUB OUT: LINDER, JOSH | | | |
| 07:45 | SUB IN: WILSON, DAMON | | | |
| 07:29 | | | | MISSED JUMPER by GUMBS-FRATER, TYRELL |
| 07:26 | REBOUND (DEF) by ALLEN, COREY | | | |
| 07:18 | MISSED 3PTR by WILSON, DAMON | | | |
| 07:14 | | | | REBOUND (DEF) by COOK, LEVI |
| 07:10 | | 58-54 | H 4 | GOOD! 3PTR by JONES, DEVANTE |
| 07:10 | | | | ASSIST by GREEN, GARRICK |
| 06:52 | MISSED LAYUP by WILLIAMS, KANE [PNT] | | | |
| 06:49 | REBOUND (OFF) by PHILLIPS, NELSON | | | |
| 06:48 | TURNOVER by PHILLIPS, NELSON | | | |
| 06:48 | | | | STEAL by JONES, DEVANTE |
| 06:42 | | | | MISSED 3PTR by GREEN, GARRICK |
| 06:38 | | | | REBOUND (OFF) by BURTON, TOMMY |
| 06:36 | | | | MISSED LAYUP by BURTON, TOMMY [PNT] |
| 06:36 | BLOCK by THOMAS, JALEN | | | |
| 06:31 | | | | REBOUND (OFF) by GUMBS-FRATER, TYRELL |
| 06:30 | | | | MISSED 3PTR by JONES, DEVANTE |
| 06:26 | | | | REBOUND (OFF) by COOK, LEVI |
| 06:24 | SUB OUT: PHILLIPS, NELSON | | | |
| 06:24 | SUB OUT: THOMAS, JALEN | | | |
| 06:24 | SUB IN: ROBERTS, JUSTIN | | | |
| 06:24 | SUB IN: JONES III, JOE | | | |
| 06:12 | | | | MISSED 3PTR by GUMBS-FRATER, TYRELL |
| 06:10 | | | | REBOUND (OFF) by TEAM |
| 06:10 | | | | SUB OUT: GUMBS-FRATER, TYRELL |
| 06:10 | | | | SUB IN: BREWTON, KEISHAWN |
| 05:58 | | | | MISSED JUMPER by COOK, LEVI |
| 05:55 | | | | REBOUND (OFF) by BURTON, TOMMY |
| 05:55 | | | | TURNOVER by BURTON, TOMMY [PNT] |
| 05:55 | STEAL by ALLEN, COREY | | | |
| 05:55 | | | | FOUL by JONES, DEVANTE |
| 05:40 | MISSED JUMPER by ROBERTS, JUSTIN | | | |
| 05:39 | | | | REBOUND (DEF) by BURTON, TOMMY |
| 05:10 | | | | FOUL by BURTON, TOMMY |
| 05:10 | | | | TURNOVER by BURTON, TOMMY |
| 05:10 | | | | SUB OUT: JONES, DEVANTE |
| 05:10 | | | | SUB OUT: COOK, LEVI |
| 05:10 | | | | SUB IN: PETERSON, JOSH |
| 05:10 | | | | SUB IN: KITENGE, HOSANA |
| 05:10 | SUB OUT: ALLEN, COREY | | | |
| 05:10 | SUB IN: PHILLIPS, NELSON | | | |
| 04:50 | MISSED JUMPER by ROBERTS, JUSTIN | | | |
| 04:47 | | | | REBOUND (DEF) by PETERSON, JOSH |
| 04:42 | | | | MISSED 3PTR by BREWTON, KEISHAWN |
| 04:37 | REBOUND (DEF) by ROBERTS, JUSTIN | | | |
| 04:35 | GOOD! LAYUP by PHILLIPS, NELSON [FB] | 58-56 | H 2 | |
| 04:35 | ASSIST by WILLIAMS, KANE | | | |
| 04:13 | | | | SUB OUT: PETERSON, JOSH |

| Time | VISITORS: Georgia St. | Score | Margin | HOME: Coastal Carolina |
|----------------|---|-------|--------|---|
| 04:13 | | | | SUB IN: JONES, DEVANTE |
| 04:04 | | 60-56 | H 4 | GOOD! JUMPER by JONES, DEVANTE |
| 03:46 | GOOD! LAYUP by WILSON, DAMON | 60-58 | H 2 | |
| 03:24 | FOUL by WILLIAMS, KANE [PNT] | | | |
| 03:24 | TIMEOUT MEDIA | | | |
| 03:24 | SUB OUT: WILLIAMS, KANE | | | |
| 03:24 | SUB IN: ALLEN, COREY | | | |
| 03:24 | | 61-58 | H 3 | GOOD! FT by KITENGE, HOSANA |
| 03:24 | | | | SUB OUT: BURTON, TOMMY |
| 03:24 | | | | SUB IN: PETERSON, JOSH |
| 03:24 | | 62-58 | H 4 | GOOD! FT by KITENGE, HOSANA |
| 03:12 | TURNOVER by WILSON, DAMON | | | |
| 03:11 | | | | SUB OUT: PETERSON, JOSH |
| 03:11 | | | | SUB IN: BURTON, TOMMY |
| 03:11 | SUB OUT: PHILLIPS, NELSON | | | |
| 03:11 | SUB IN: WILLIAMS, KANE | | | |
| 02:51 | FOUL by WILSON, DAMON [PNT] | | | |
| 02:51 | | 63-58 | H 5 | GOOD! FT by JONES, DEVANTE |
| 02:51 | | | | SUB OUT: BURTON, TOMMY |
| 02:51 | | | | SUB IN: PETERSON, JOSH |
| 02:51 | SUB OUT: WILSON, DAMON | | | |
| 02:51 | SUB IN: THOMAS, JALEN | | | |
| 02:51 | | 64-58 | H 6 | GOOD! FT by JONES, DEVANTE |
| 02:37 | MISSED JUMPER by ALLEN, COREY | | | |
| 02:34 | | | | REBOUND (DEF) by GREEN, GARRICH |
| 02:26 | | 67-58 | H 9 | GOOD! 3PTR by BREWTON, KEISHAWN [FB |
| 02:26 | | | | ASSIST by JONES, DEVANTE |
| 02:05 | MISSED 3PTR by ALLEN, COREY | | | , |
| 02:02 | , | | | REBOUND (DEF) by KITENGE, HOSANA |
| 02:00 | FOUL by ALLEN, COREY | | | , |
| 02:00 | TIMEOUT 30SEC | | | |
| 02:00 | SUB OUT: THOMAS, JALEN | | | |
| 02:00 | SUB IN: WILSON, DAMON | | | |
| 02:00 | COB III. WILCON, BAWON | 68-58 | H 10 | GOOD! FT by JONES, DEVANTE [FB] |
| 02:00 | | 00 00 | 1110 | MISSED FT by JONES, DEVANTE [FB] |
| 01:59 | REBOUND (DEF) by JONES III, JOE | | | WIGOLD I I BY SOINES, BEVAINTE [I B |
| 01:59 | REBOOND (DEI) by JOINES III, JOE | | | FOUL by KITENGE, HOSANA |
| 01:59 | COODLET by JONES III JOE (ED) | 68-59 | H 9 | TOOL BY KITCHOL, HOSANA |
| 01:59 | GOOD! FT by JONES III, JOE [FB] SUB OUT: ALLEN, COREY | 00-39 | 113 | |
| | | | | |
| 01:59 | SUB IN: PHILLIPS, NELSON | | | |
| 01:59 | MISSED FT by JONES III, JOE [FB] | | | DEDOUND (DEE) L. JONES DELIANTE |
| 01:58 | | | | REBOUND (DEF) by JONES, DEVANTE |
| 01:43 | OTEAL L. DIWLIDO NELCON | | | TURNOVER by GREEN, GARRICK |
| 01:43 | STEAL by PHILLIPS, NELSON | | | |
| 01:37 | GOOD! LAYUP by PHILLIPS, NELSON | 68-61 | H 7 | |
| 01:37 | ASSIST by ROBERTS, JUSTIN | | | |
| 01:29 | SUB OUT: WILSON, DAMON | | | |
| 01:29 | SUB IN: ALLEN, COREY | | | |
| 01:21 | | 70-61 | H 9 | GOOD! LAYUP by BREWTON, KEISHAWN [FB] |
| 01:21 | | | | ASSIST by JONES, DEVANTE |
| 01:12 | GOOD! JUMPER by ROBERTS, JUSTIN | 70-63 | H 7 | |
| 01:12 | TIMEOUT 30SEC | | | |
| 01:12 | SUB OUT: JONES III, JOE | | | |
| 01:12 | SUB IN: WILSON, DAMON | | | |
| 01:06 | | | | TURNOVER by BREWTON, KEISHAWN |
| 01:02 | GOOD! LAYUP by WILSON, DAMON [PNT] | 70-65 | H 5 | |
| 00:54 | | | | TIMEOUT TEAM |
| 00:50 | | 72-65 | H 7 | GOOD! LAYUP by KITENGE, HOSANA |
| 00:50 | | | | ASSIST by JONES, DEVANTE |
| 00:40 | TURNOVER by WILSON, DAMON | | | |
| 00:40 | FOUL by WILSON, DAMON | | | |
| 00:35 | FOUL by WILLIAMS, KANE | | | |
| 00:35 | | | | MISSED FT by JONES, DEVANTE |
| 00:35 | | | | REBOUND (DEADB) by TEAM |
| 00:35 | | 73-65 | H 8 | GOOD! FT by JONES, DEVANTE |
| 00:27 | GOOD! JUMPER by ROBERTS, JUSTIN | 73-67 | H 6 | |
| 00:27 | ASSIST by WILLIAMS, KANE | | | |
| 00:23 | | | | TURNOVER by JONES, DEVANTE |
| 00:23 | | | | SUB OUT: KITENGE, HOSANA |
| 00:23 | | | | SUB IN: BURTON, TOMM |
| 00:23 | | | | TIMEOUT 30SEC |
| 00:23 | GOOD! LAYUP by WILLIAMS, KANE [PNT] | 73-69 | H 4 | TIMEOUT 30SEC |
| | GOOD: LATOR BY WILLIAMS, NAME [PINT] | 73-09 | 114 | EOUIL by ODEEN, CARDIOV IDAT |
| 00:19 | COODI ET by MILLIANG MANIE | 70.70 | ПЗ | FOUL by GREEN, GARRICK [PNT |
| 00:19 | GOOD! FT by WILLIAMS, KANE | 73-70 | H 3 | |
| 00:17 | FOUL by WILSON, DAMON | | | |
| 00:17 | SUB OUT: WILSON, DAMON | | | |
| 00:17 | SUB IN: IVERY, KAVONTE | | | |
| 00:17 | | | | MISSED FT by PETERSON, JOSH [FB] |
| 00.17 | | | | REBOUND (DEADB) by TEAM |
| 00:17 00:17 | | 74-70 | H 4 | |

| Time | VISITORS: Georgia St. | Score | Margin | HOME: Coastal Carolina |
|-------|----------------------------------|-------|--------|----------------------------------|
| 00:11 | MISSED 3PTR by ALLEN, COREY | | | |
| 00:07 | | | | REBOUND (DEF) by JONES, DEVANTE |
| 00:05 | | | | TURNOVER by JONES, DEVANTE |
| 00:05 | STEAL by PHILLIPS, NELSON | | | |
| 00:02 | MISSED 3PTR by ROBERTS, JUSTIN | | | |
| 00:01 | GOOD! LAYUP by ROBERTS, JUSTIN | 74-72 | H 2 | |
| 00:01 | TIMEOUT TEAM | | | |
| 00:01 | FOUL by WILLIAMS, KANE | | | |
| 00:01 | | | | MISSED FT by GREEN, GARRICK [FB] |
| 00:01 | | | | REBOUND (DEADB) by TEAM |
| 00:01 | | | | MISSED FT by GREEN, GARRICK [FB] |
| 00:01 | REBOUND (DEF) by IVERY, KAVONTE | | | |
| 00:00 | REBOUND (OFF) by ROBERTS, JUSTIN | | | |
| 00:00 | MISSED 3PTR by IVERY, KAVONTE | | | |
| 00:00 | | | | REBOUND (DEF) by TEAM |

Georgia St. 72, Coastal Carolina 74

| Points from (This Period) | GSU | CCU |
|---------------------------|-----|-----|
| In the Paint | 22 | 10 |
| Off Turns | 14 | 12 |
| 2nd Chance | 12 | 6 |
| Fast Break | 7 | 10 |
| Bench | 7 | 11 |

Official Scoring/Possession Reference Chart Georgia St. vs Coastal Carolina Period 1 January 04, 2020 at The HTC Center



Period 1

| Time | VISITORS: Georgia St. | Score | Margin | HOME: Coastal Carolina |
|-------|-------------------------------------|-------|--------|---|
| 19:26 | | 2-0 | H 2 | GOOD! LAYUP by BREWTON, KEISHAWN [FB] |
| 19:12 | GOOD! 3PTR by ALLEN, COREY | 2-3 | V 1 | |
| 17:48 | GOOD! 3PTR by ROBERTS, JUSTIN [FB] | 2-6 | V 4 | |
| 17:08 | | 5-6 | V 1 | GOOD! 3PTR by BREWTON, KEISHAWN |
| 16:42 | | 7-6 | H 1 | GOOD! LAYUP by BURTON, TOMMY [PNT] |
| 16:15 | GOOD! LAYUP by JONES III, JOE | 7-8 | V 1 | |
| 15:59 | GOOD! LAYUP by JONES III, JOE | 7-10 | V 3 | |
| 15:41 | | 9-10 | V 1 | GOOD! LAYUP by GREEN, GARRICK |
| 14:46 | GOOD! 3PTR by PHILLIPS, NELSON | 9-13 | V 4 | |
| 14:28 | | 11-13 | V 2 | GOOD! JUMPER by BURTON, TOMMY |
| 13:56 | | 13-13 | Т | GOOD! JUMPER by BURTON, TOMMY |
| 13:16 | | 15-13 | H 2 | GOOD! JUMPER by BREWTON, KEISHAWN [PNT] |
| 12:12 | GOOD! 3PTR by ROBERTS, JUSTIN | 15-16 | V 1 | |
| 11:53 | | 16-16 | Т | GOOD! FT by BREWTON, KEISHAWN |
| 11:53 | | 17-16 | H 1 | GOOD! FT by BREWTON, KEISHAWN |
| 10:26 | | 19-16 | H 3 | GOOD! LAYUP by COOK, LEVI |
| 09:52 | GOOD! LAYUP by WILLIAMS, KANE | 19-18 | H 1 | |
| 09:32 | GOOD! LAYUP by ROBERTS, JUSTIN [FB] | 19-20 | V 1 | |
| 08:28 | GOOD! FT by WILLIAMS, KANE | 19-21 | V 2 | |
| 08:28 | GOOD! FT by WILLIAMS, KANE | 19-22 | V 3 | |
| 08:05 | | 21-22 | V 1 | GOOD! JUMPER by JONES, DEVANTE |
| 07:37 | GOOD! 3PTR by ALLEN, COREY | 21-25 | V 4 | |
| 06:24 | GOOD! LAYUP by JONES III, JOE | 21-27 | V 6 | |
| 06:15 | | 23-27 | V 4 | GOOD! LAYUP by JONES, DEVANTE |
| 05:18 | | 24-27 | V 3 | GOOD! FT by JONES, DEVANTE [FB] |
| 04:28 | | 27-27 | Т | GOOD! 3PTR by JONES, DEVANTE [FB] |
| 04:21 | GOOD! 3PTR by IVERY, KAVONTE [FB] | 27-30 | V 3 | |
| 03:55 | GOOD! LAYUP by ROBERTS, JUSTIN [FB] | 27-32 | V 5 | |
| 03:41 | | 28-32 | V 4 | GOOD! FT by GREEN, GARRICK |
| 03:41 | | 29-32 | V 3 | GOOD! FT by GREEN, GARRICK |
| 03:19 | GOOD! LAYUP by IVERY, KAVONTE | 29-34 | V 5 | |
| 02:51 | GOOD! FT by ALLEN, COREY | 29-35 | V 6 | |
| 02:07 | | 31-35 | V 4 | GOOD! LAYUP by KITENGE, HOSANA |
| 01:37 | | 33-35 | V 2 | GOOD! LAYUP by KITENGE, HOSANA |
| 00:43 | | 34-35 | V 1 | GOOD! FT by GREEN, GARRICK |
| 00:43 | | 35-35 | Т | GOOD! FT by GREEN, GARRICK |

Georgia St. 35, Coastal Carolina 35

Official Scoring/Possession Reference Chart Georgia St. vs Coastal Carolina Period 2 January 04, 2020 at The HTC Center



Period 2

| Time | VISITORS: Georgia St. | Score | Margin | HOME: Coastal Carolina |
|-------|--------------------------------------|-------|--------|---------------------------------------|
| 18:50 | GOOD! LAYUP by WILLIAMS, KANE | 35-37 | V 2 | |
| 18:29 | | 38-37 | H 1 | GOOD! 3PTR by GREEN, GARRICK |
| 17:59 | GOOD! DUNK by WILLIAMS, KANE [FB] | 38-39 | V 1 | |
| 17:15 | GOOD! LAYUP by WILSON, DAMON | 38-41 | V 3 | |
| 16:03 | GOOD! LAYUP by ALLEN, COREY | 38-43 | V 5 | |
| 15:41 | | 39-43 | V 4 | GOOD! FT by BURTON, TOMMY |
| 15:41 | | 40-43 | V 3 | GOOD! FT by BURTON, TOMMY |
| 15:02 | | 42-43 | V 1 | GOOD! LAYUP by KITENGE, HOSANA |
| 14:19 | | 45-43 | H 2 | GOOD! 3PTR by JONES, DEVANTE |
| 14:01 | GOOD! 3PTR by WILSON, DAMON | 45-46 | V 1 | |
| 13:31 | | 47-46 | H 1 | GOOD! LAYUP by KITENGE, HOSANA [PNT] |
| 13:14 | GOOD! FT by PHILLIPS, NELSON [FB] | 47-47 | Т | |
| 13:14 | GOOD! FT by PHILLIPS, NELSON [FB] | 47-48 | V 1 | |
| 12:42 | | 49-48 | H 1 | GOOD! LAYUP by BURTON, TOMMY |
| 12:08 | GOOD! FT by THOMAS, JALEN | 49-49 | Т | |
| 11:42 | | 51-49 | H 2 | GOOD! JUMPER by GUMBS-FRATER, TYRELL |
| 11:10 | GOOD! LAYUP by JONES III, JOE | 51-51 | Т | |
| 10:34 | GOOD! 3PTR by ALLEN, COREY | 51-54 | V 3 | |
| 09:23 | | 52-54 | V 2 | GOOD! FT by GREEN, GARRICK |
| 08:29 | | 55-54 | H 1 | GOOD! 3PTR by JONES, DEVANTE [FB] |
| 07:10 | | 58-54 | H 4 | GOOD! 3PTR by JONES, DEVANTE |
| 04:35 | GOOD! LAYUP by PHILLIPS, NELSON [FB] | 58-56 | H 2 | |
| 04:04 | | 60-56 | H 4 | GOOD! JUMPER by JONES, DEVANTE |
| 03:46 | GOOD! LAYUP by WILSON, DAMON | 60-58 | H 2 | |
| 03:24 | | 61-58 | H 3 | GOOD! FT by KITENGE, HOSANA |
| 03:24 | | 62-58 | H 4 | GOOD! FT by KITENGE, HOSANA |
| 02:51 | | 63-58 | H 5 | GOOD! FT by JONES, DEVANTE |
| 02:51 | | 64-58 | H 6 | GOOD! FT by JONES, DEVANTE |
| 02:26 | | 67-58 | H 9 | GOOD! 3PTR by BREWTON, KEISHAWN [FB] |
| 02:00 | | 68-58 | H 10 | GOOD! FT by JONES, DEVANTE [FB] |
| 01:59 | GOOD! FT by JONES III, JOE [FB] | 68-59 | H 9 | · · · · · · · · · · · · · · · · · · · |
| 01:37 | GOOD! LAYUP by PHILLIPS, NELSON | 68-61 | H 7 | |
| 01:21 | | 70-61 | H 9 | GOOD! LAYUP by BREWTON, KEISHAWN [FB] |
| 01:12 | GOOD! JUMPER by ROBERTS, JUSTIN | 70-63 | H 7 | |
| 01:02 | GOOD! LAYUP by WILSON, DAMON [PNT] | 70-65 | H 5 | |
| 00:50 | | 72-65 | H 7 | GOOD! LAYUP by KITENGE, HOSANA |
| 00:35 | | 73-65 | H 8 | GOOD! FT by JONES, DEVANTE |
| 00:27 | GOOD! JUMPER by ROBERTS, JUSTIN | 73-67 | H 6 | · , |
| 00:19 | GOOD! LAYUP by WILLIAMS, KANE [PNT] | 73-69 | H 4 | |
| 00:19 | GOOD! FT by WILLIAMS, KANE | 73-70 | H 3 | |
| 00:17 | | 74-70 | H 4 | GOOD! FT by PETERSON, JOSH [FB] |
| 00:01 | GOOD! LAYUP by ROBERTS, JUSTIN | 74-72 | H 2 | , , , , |

Georgia St. 72, Coastal Carolina 74

Official Substitutions Log Georgia St. vs Coastal Carolina Period 1 January 04, 2020 at The HTC Center

| VISITORS: Georgia St. | Time | Score | HOME: Coastal Carolina |
|--|----------------|--------|--|
| 1 WILSON, DAMON | | | 2 GREEN, GARRICK |
| 2 ROBERTS, JUSTIN | | | 3 JONES, DEVANTE |
| 11 ALLEN,COREY | | | 4 BREWTON,KEISHAWN |
| 12 WILLIAMS,KANE 23 JONES III,JOE | | | 15 HIPPOLYTE, ISAAC 33 BURTON, TOMMY |
| SUB OUT: 1 WILSON, DAMON | 15:41 | 10-9 | 33 BURTON, TOWNY |
| SUB OUT: 2 ROBERTS, JUSTIN | 15:41 | 10-9 | |
| SUB OUT: 23 JONES III, JOE | 15:41 | | |
| SUB IN: 10 PHILLIPS, NELSON | 15:41 | | |
| SUB IN: 20 LINDER, JOSH | 15:41 | | |
| SUB IN: 25 THOMAS, JALEN | 15:41 | | |
| SUB OUT: 11 ALLEN, COREY | 15:13 | 10-9 | |
| SUB IN: 1 WILSON, DAMON | 15:13 | | |
| SUB OUT: 12 WILLIAMS,KANE | 14:22 | 13-11 | |
| SUB IN: 2 ROBERTS, JUSTIN | 14:22 | | |
| | 13:34 | 13-13 | SUB OUT: BURTON, TOMMY |
| | 13:34 | 10.15 | SUB IN: KITENGE, HOSANA |
| | 12:51 12:51 | 13-15 | SUB OUT: JONES, DEVANTE SUB IN: PETERSON, JOSH |
| | 11:53 | 16-15 | SUB OUT: GREEN,GARRICK |
| | 11:53 | 10 10 | SUB IN: JONES, DEVANTE |
| SUB OUT: 1 WILSON, DAMON | 11:53 | | OOD III. OONEO,BEVYIIIIE |
| SUB OUT: 10 PHILLIPS,NELSON | 11:53 | | |
| SUB OUT: 20 LINDER, JOSH | 11:53 | | |
| SUB OUT: 25 THOMAS, JALEN | 11:53 | | |
| SUB IN: 00 IVERY,KAVONTE | 11:53 | | |
| SUB IN: 11 ALLEN, COREY | 11:53 | | |
| SUB IN: 12 WILLIAMS,KANE | 11:53 | | |
| SUB IN: 14 CLERKLEY, CHRIS | 11:53 | | |
| SUB OUT: 00 IVERY,KAVONTE | 11:25 | 16-17 | |
| SUB IN: 20 LINDER, JOSH | 11:25 | | |
| | 11:11 | 16-17 | SUB OUT: KITENGE, HOSANA |
| | 11:11 | | SUB OUT: HIPPOLYTE, ISAAC |
| | 11:11 | | SUB IN: COOK, LEVI SUB IN: BURTON, TOMMY |
| SUB OUT: 14 CLERKLEY, CHRIS | 10:37 | 16-17 | COD IIV. BOTTON, TOWNST |
| SUB IN: 23 JONES III, JOE | 10:37 | | |
| ,,,,,,,,,,,,,,,,,,,,,,,,,,,,,,,,,,,,,,, | 08:57 | 20-19 | SUB OUT: PETERSON, JOSH |
| | 08:57 | | SUB OUT: BURTON, TOMMY |
| | 08:57 | | SUB IN: GUMBS-FRATER, TYRELL |
| | 08:57 | | SUB IN: CEASER,TIM |
| SUB OUT: 2 ROBERTS, JUSTIN | 08:57 | | |
| SUB IN: 10 PHILLIPS,NELSON | 08:57 | | |
| | 08:28 | 21-19 | SUB OUT: COOK,LEVI |
| | 08:28 | | SUB IN: BURTON, TOMMY |
| | 07:00 | 25-21 | SUB OUT: BREWTON, KEISHAWN |
| SUB OUT: 12 WILLIAMS,KANE | 07:00 07:00 | | SUB IN: GREEN, GARRICK |
| SUB OUT: 20 LINDER, JOSH | 07:00 | | |
| SUB IN: 00 IVERY,KAVONTE | 07:00 | | |
| SUB IN: 2 ROBERTS, JUSTIN | 07:00 | | |
| | 06:10 | 27-23 | SUB OUT: CEASER,TIM |
| | 06:10 | | SUB IN: HIPPOLYTE, ISAAC |
| SUB OUT: 11 ALLEN, COREY | 05:55 | 27-23 | |
| SUB OUT: 23 JONES III,JOE | 05:55 | | |
| SUB IN: 12 WILLIAMS,KANE | 05:55 | | |
| SUB IN: 25 THOMAS, JALEN | 05:55 | | |
| | 05:18 | 27-23 | SUB OUT: GUMBS-FRATER, TYRELL |
| | 05:18 | 00.00 | SUB IN: BREWTON, KEISHAWN |
| | 03:54 | 32-27 | SUB OUT: HIPPOLYTE, ISAAC |
| CLID OLIT: 40 DUILLING NEL CON | 03:54 | | SUB IN: PETERSON, JOSH |
| SUB OUT: 10 PHILLIPS,NELSON SUB IN: 11 ALLEN,COREY | 03:54 03:54 | | |
| SUB OUT: 25 THOMAS, JALEN | 03:05 | 34-29 | |
| SUB IN: 20 LINDER, JOSH | 03:05 | 34-28 | |
| COS III ZO ENIDENGO CON | 03:03 | 34-29 | SUB OUT: BURTON, TOMMY |
| | 02:51 | 5 T E0 | SUB IN: KITENGE,HOSANA |
| SUB OUT: 20 LINDER, JOSH | 01:16 | 35-33 | 335 H. H. 1. 1. 1. 1. 1. 1. 1. 1. 1. 1. 1. 1. 1. |
| SUB IN: 23 JONES III, JOE | 01:16 | | |
| SUB OUT: 2 ROBERTS, JUSTIN | 00:43 | 35-34 | |
| SUB IN: 10 PHILLIPS, NELSON | 00:43 | | |
| | | | |

Official Substitutions Log Georgia St. vs Coastal Carolina Period 2 January 04, 2020 at The HTC Center

| VISITORS: Georgia St. | Time | Score | HOME: Coastal Carolina |
|--|----------------|-------|---|
| 1 WILSON, DAMON | | | 2 GREEN, GARRICK |
| 2 ROBERTS, JUSTIN | | | 3 JONES, DEVANTE |
| 1 ALLEN, COREY | | | 4 BREWTON, KEISHAWN |
| 12 WILLIAMS,KANE | | | 15 HIPPOLYTE, ISAAC |
| 23 JONES III, JOE | | | 33 BURTON, TOMMY |
| | 20:00 | - | SUB OUT: PETERSON, JOSH |
| | 20:00 | | SUB OUT: KITENGE,HOSANA |
| | 20:00 | | SUB IN: HIPPOLYTE, ISAAC |
| | 20:00 | | SUB IN: BURTON,TOMMY |
| SUB OUT: 00 IVERY,KAVONTE | 20:00 | | |
| SUB OUT: 10 PHILLIPS,NELSON | 20:00 | | |
| SUB IN: 1 WILSON, DAMON | 20:00 | | |
| SUB IN: 2 ROBERTS, JUSTIN | 20:00 | | |
| | 17:25 | 39-38 | SUB OUT: JONES, DEVANTE |
| | 17:25 | | SUB IN: PETERSON, JOSH |
| SUB OUT: 2 ROBERTS, JUSTIN | 17:07 | 41-38 | |
| SUB IN: 10 PHILLIPS,NELSON | 17:07 | | |
| | 16:38 | 41-38 | SUB OUT: PETERSON, JOSH |
| | 16:38 | | SUB IN: JONES, DEVANTE |
| | 15:41 | 43-38 | SUB OUT: HIPPOLYTE,ISAAC |
| | 15:41 | | SUB IN: KITENGE, HOSANA |
| SUB OUT: 1 WILSON, DAMON | 15:41 | | |
| SUB OUT: 23 JONES III, JOE | 15:41 | | |
| SUB IN: 00 IVERY,KAVONTE | 15:41 | | |
| SUB IN: 20 LINDER, JOSH | 15:41 | | |
| SUB OUT: 00 IVERY,KAVONTE | 15:02 | 43-42 | |
| SUB OUT: 11 ALLEN, COREY | 15:02 | | |
| SUB OUT: 20 LINDER, JOSH | 15:02 | | |
| SUB IN: 1 WILSON, DAMON | 15:02 | | |
| SUB IN: 23 JONES III,JOE | 15:02 | | |
| SUB IN: 25 THOMAS, JALEN | 15:02 | | |
| | 13:14 | 47-47 | SUB OUT: GREEN, GARRICK |
| | 13:14 | | SUB IN: PETERSON, JOSH |
| SUB OUT: 12 WILLIAMS,KANE | 13:14 | | |
| SUB IN: 2 ROBERTS, JUSTIN | 13:14 | | |
| | 12:08 | 48-49 | SUB OUT: BREWTON, KEISHAWN |
| | 12:08 | | SUB OUT: BURTON, TOMMY |
| | 12:08 | | SUB IN: GUMBS-FRATER, TYRELL |
| | 12:08 | | SUB IN: CEASER,TIM |
| SUB OUT: 10 PHILLIPS,NELSON | 12:08 | | |
| SUB IN: 11 ALLEN, COREY | 12:08 | | |
| | 12:08 | | SUB OUT: CEASER,TIM |
| | 12:08 | | SUB IN: HIPPOLYTE, ISAAC |
| | 09:59 | 54-51 | SUB OUT: PETERSON, JOSH |
| | 09:59 | | SUB OUT: HIPPOLYTE, ISAAC |
| | 09:59 | | SUB IN: BREWTON, KEISHAWN |
| | 09:59 | | SUB IN: BURTON, TOMMY |
| SUB OUT: 1 WILSON, DAMON | 09:59 | | |
| SUB OUT: 25 THOMAS, JALEN | 09:59 | | |
| SUB IN: 12 WILLIAMS, KANE | 09:59 | | |
| SUB IN: 20 LINDER, JOSH | 09:59 | | |
| | 09:30 | 54-51 | SUB OUT: GUMBS-FRATER, TYRELL |
| | 09:30 | | SUB IN: GREEN, GARRICK |
| SUB OUT: 2 ROBERTS, JUSTIN | 09:30 | | , |
| SUB IN: 10 PHILLIPS, NELSON | 09:30 | | |
| SUB OUT: 23 JONES III, JOE | 09:23 | 54-51 | |
| SUB IN: 25 THOMAS, JALEN | 09:23 | | |
| THE ZO THOMAC, O'NEET | 07:45 | 54-55 | SUB OUT: BREWTON, KEISHAWN |
| | 07:45 | 0.00 | SUB OUT: KITENGE,HOSANA |
| | 07:45 | | SUB IN: GUMBS-FRATER, TYRELL |
| | 07:45 | | SUB IN: COOK,LEVI |
| SUB OUT: 20 LINDER, JOSH | 07:45 | | OOD III. OOOII,EEVI |
| UB IN: 1 WILSON, DAMON | 07:45 | | |
| SUB OUT: 10 PHILLIPS, NELSON | 06:24 | 54-58 | |
| SUB OUT: 10 PHILLIPS, NELSON SUB OUT: 25 THOMAS, JALEN | 06:24 | JT-30 | |
| SUB IN: 2 ROBERTS, JUSTIN | 06:24 | | |
| | | | |
| SUB IN: 23 JONES III, JOE | 06:24 | 54.59 | CLID OLIT. CLIMBS EDATED TYPELL |
| | 06:10 | 54-58 | SUB OUT: GUMBS-FRATER, TYRELL |
| | 06:10 | E4 E0 | SUB IN: BREWTON, KEISHAWN |
| | | 54-58 | SUB OUT: JONES, DEVANTE |
| | 05:10 | | |
| | 05:10 | | SUB OUT: COOK,LEVI |
| | 05:10 05:10 | | SUB IN: PETERSON, JOSH |
| SUB OUT: 11 ALLEN,COREY | 05:10 | | |

| VISITORS: Georgia St. | Time | Score | HOME: Coastal Carolina |
|-----------------------------|-------|-------|-------------------------|
| | 04:13 | 56-58 | SUB OUT: PETERSON, JOSH |
| | 04:13 | | SUB IN: JONES, DEVANTE |
| SUB OUT: 12 WILLIAMS,KANE | 03:24 | 58-60 | |
| SUB IN: 11 ALLEN, COREY | 03:24 | | |
| | 03:24 | | SUB OUT: BURTON, TOMMY |
| | 03:24 | | SUB IN: PETERSON, JOSH |
| | 03:11 | 58-62 | SUB OUT: PETERSON, JOSH |
| | 03:11 | | SUB IN: BURTON, TOMMY |
| SUB OUT: 10 PHILLIPS,NELSON | 03:11 | | |
| SUB IN: 12 WILLIAMS,KANE | 03:11 | | |
| | 02:51 | 58-63 | SUB OUT: BURTON, TOMMY |
| | 02:51 | | SUB IN: PETERSON, JOSH |
| SUB OUT: 1 WILSON, DAMON | 02:51 | | |
| SUB IN: 25 THOMAS, JALEN | 02:51 | | |
| SUB OUT: 25 THOMAS, JALEN | 02:00 | 58-67 | |
| SUB IN: 1 WILSON, DAMON | 02:00 | | |
| SUB OUT: 11 ALLEN, COREY | 01:59 | 59-68 | |
| SUB IN: 10 PHILLIPS,NELSON | 01:59 | | |
| SUB OUT: 1 WILSON, DAMON | 01:29 | 61-68 | |
| SUB IN: 11 ALLEN, COREY | 01:29 | | |
| SUB OUT: 23 JONES III, JOE | 01:12 | 63-70 | |
| SUB IN: 1 WILSON, DAMON | 01:12 | | |
| | 00:23 | 67-73 | SUB OUT: KITENGE,HOSANA |
| | 00:23 | | SUB IN: BURTON, TOMMY |
| SUB OUT: 1 WILSON, DAMON | 00:17 | 70-73 | |
| SUB IN: 00 IVERY,KAVONTE | 00:17 | | |

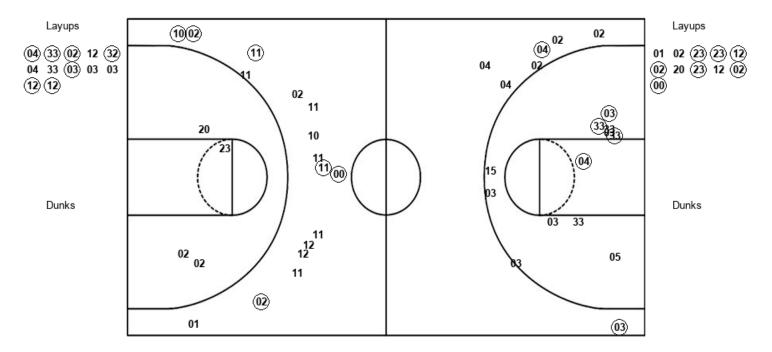
Georgia St. 72, Coastal Carolina 74

Official Shot Chart Georgia St. vs Coastal Carolina PERIOD 1 Shots January 04, 2020 at The HTC Center



Coastal Carolina

Georgia St.



| CCU : Period 1 | Made | Att | Pct |
|-------------------|------|-----|------|
| Layups | 7 | 12 | 58.3 |
| Dunks | 0 | 0 | 0 |
| 2PT Field Goals | 11 | 21 | 52.4 |
| 3PT Field Goals | 2 | 10 | 20.0 |
| Total Field Goals | 13 | 31 | 41.9 |

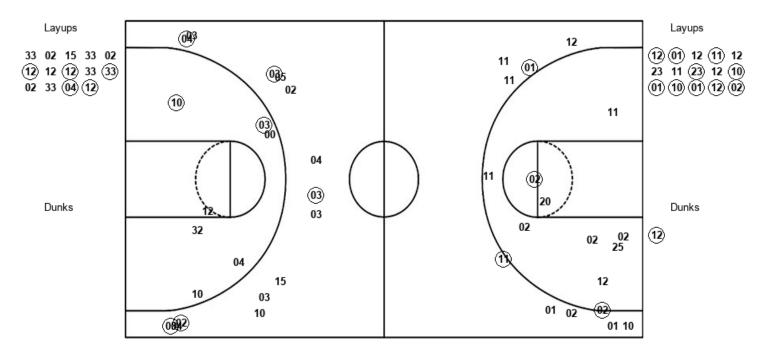
| GSU : Period 1 | Made | Att | Pct |
|-------------------|------|-----|------|
| Layups | 7 | 11 | 63.6 |
| Dunks | 0 | 0 | 0 |
| 2PT Field Goals | 7 | 16 | 43.8 |
| 3PT Field Goals | 6 | 15 | 40.0 |
| Total Field Goals | 13 | 31 | 41.9 |

Official Shot Chart Georgia St. vs Coastal Carolina PERIOD 2 Shots January 04, 2020 at The HTC Center



Coastal Carolina

Georgia St.

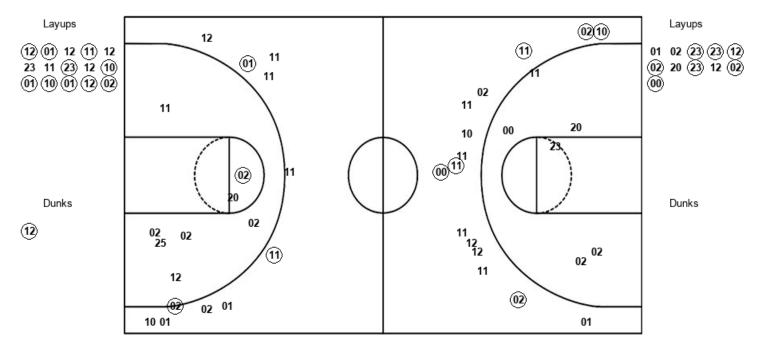


| CCU : Period 2 | Made | Att | Pct |
|-------------------|------|-----|------|
| Layups | 5 | 14 | 35.7 |
| Dunks | 0 | 0 | 0 |
| 2PT Field Goals | 7 | 20 | 35.0 |
| 3PT Field Goals | 5 | 14 | 35.7 |
| Total Field Goals | 12 | 34 | 35.3 |

| GSU : Period 2 | Made | Att | Pct |
|-------------------|------|-----|-------|
| Layups | 10 | 15 | 66.7 |
| Dunks | 1 | 1 | 100.0 |
| 2PT Field Goals | 13 | 25 | 52.0 |
| 3PT Field Goals | 2 | 11 | 18.2 |
| Total Field Goals | 15 | 36 | 41.7 |

Official Shot Chart Georgia St. vs Coastal Carolina Georgia St. Team Shots January 04, 2020 at The HTC Center



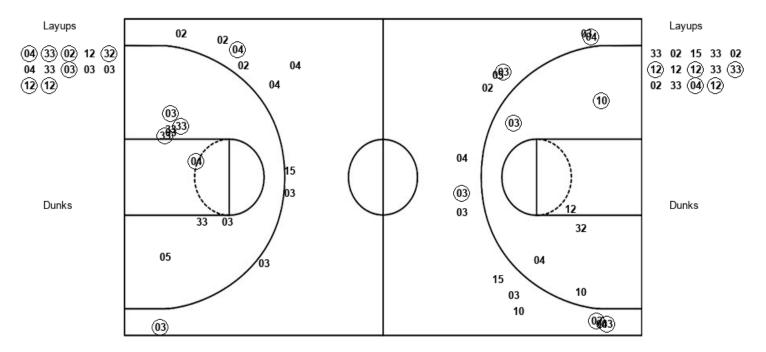


| GSU : Period 1 | Made | Att | Pct |
|-------------------|------|-----|------|
| Layups | 7 | 11 | 63.6 |
| Dunks | 0 | 0 | 0 |
| 2PT Field Goals | 7 | 16 | 43.8 |
| 3PT Field Goals | 6 | 15 | 40.0 |
| Total Field Goals | 13 | 31 | 41.9 |

| GSU : Period 2 | Made | Att | Pct |
|-------------------|------|-----|-------|
| Layups | 10 | 15 | 66.7 |
| Dunks | 1 | 1 | 100.0 |
| 2PT Field Goals | 13 | 25 | 52.0 |
| 3PT Field Goals | 2 | 11 | 18.2 |
| Total Field Goals | 15 | 36 | 41.7 |

Official Shot Chart Georgia St. vs Coastal Carolina Coastal Carolina Team Shots January 04, 2020 at The HTC Center





| CCU : Period 1 | Made | Att | Pct |
|-------------------|------|-----|------|
| Layups | 7 | 12 | 58.3 |
| Dunks | 0 | 0 | 0 |
| 2PT Field Goals | 11 | 21 | 52.4 |
| 3PT Field Goals | 2 | 10 | 20.0 |
| Total Field Goals | 13 | 31 | 41.9 |

| CCU : Period 2 | Made | Att | Pct |
|-------------------|------|-----|------|
| Layups | 5 | 14 | 35.7 |
| Dunks | 0 | 0 | 0 |
| 2PT Field Goals | 7 | 20 | 35.0 |
| 3PT Field Goals | 5 | 14 | 35.7 |
| Total Field Goals | 12 | 34 | 35.3 |