

November 12, 2019 • Stan Sheriff Center

FINAL STATISTICS

Official Box Score Pacific vs Hawaii Game Totals -- Final Statistics November 12, 2019 at Stan Sheriff Center



| Pacific 67 | |
|------------|--|
|------------|--|

| No. | Player | S | Pts | FG | 3FG | FT | OR | DR | TR | PF | Α | то | Blk | Stl | Min | +/- |
|-----|---------------------|---|-----|-------|------|-----|----|----|----|----|----|----|-----|-----|-----|-----|
| 00 | TRIPP, JAHLIL | F | 4 | 2-4 | 0-1 | 0-0 | 1 | 4 | 5 | 5 | 1 | 1 | 0 | 0 | 13 | 5 |
| 01 | VEREEN, AUSTIN | G | 0 | 0-1 | 0-0 | 0-0 | 1 | 2 | 3 | 1 | 1 | 0 | 0 | 1 | 18 | 1 |
| 02 | MCCRAY, AMARI | С | 16 | 8-13 | 0-0 | 0-0 | 2 | 2 | 4 | 2 | 0 | 3 | 0 | 0 | 27 | 0 |
| 04 | JENKINS, DANISS | G | 2 | 0-3 | 0-2 | 2-2 | 0 | 2 | 2 | 3 | 2 | 0 | 1 | 1 | 31 | 3 |
| 25 | MOORE, JUSTIN | G | 14 | 5-8 | 2-2 | 2-2 | 0 | 3 | 3 | 1 | 5 | 3 | 0 | 1 | 32 | -2 |
| 03 | COCKRELL II, PIERRE | G | 2 | 1-3 | 0-0 | 0-0 | 0 | 0 | 0 | 0 | 1 | 0 | 0 | 0 | 8 | -3 |
| 11 | CHIVICHYAN, GARY | G | 3 | 1-3 | 1-2 | 0-0 | 0 | 0 | 0 | 1 | 0 | 0 | 0 | 0 | 7 | -8 |
| 13 | BAILEY, JEREMIAH | F | 11 | 4-12 | 3-10 | 0-0 | 1 | 3 | 4 | 3 | 0 | 1 | 0 | 0 | 29 | -11 |
| 24 | FINSTUEN, BROC | G | 12 | 4-5 | 1-2 | 3-3 | 0 | 1 | 1 | 1 | 0 | 0 | 0 | 1 | 23 | -5 |
| 33 | HAMPSHIRE, JAMES | С | 3 | 1-1 | 0-0 | 1-2 | 2 | 1 | 3 | 0 | 0 | 1 | 1 | 0 | 10 | 0 |
| 35 | FRITZ, SHAQUILLO | F | 0 | 0-0 | 0-0 | 0-0 | 0 | 0 | 0 | 0 | 0 | 0 | 0 | 0 | 2 | -5 |
| | TEAM | | | | | | 1 | 2 | 3 | 0 | | 2 | | | | |
| | TOTALS | | 67 | 26-53 | 7-19 | 8-9 | 8 | 20 | 28 | 17 | 10 | 11 | 2 | 4 | 200 | |

| Game | 26-53 | 49.1% | 7-19 | 36.8% | 8-9 | 88.9% |
|------------------------------|-------|-------|------|-------|-----|-------|
| 2nd Half | 12-21 | 57% | 4-6 | 67% | 6-6 | 100% |
| 1st Half | 14-32 | 44% | 3-13 | 23% | 2-3 | 67% |
| Shooting By Period Period | FG | FG% | 3FG | 3FG% | FT | FT% |

Last FG: 2nd-00:08 Largest lead: By 8 at Technical Fouls: #0 TEAM @ 2nd - 00:07;

Hawaii 72

| No. | Player | S | Pts | FG | 3FG | FT | OR | DR | TR | PF | А | то | Blk | Stl | Min | +/- |
|-----|--------------------|---|-----|-------|-------|-------|----|----|----|----|----|----|-----|-----|-----|-----|
| 01 | BUGGS, DREW | G | 13 | 4-15 | 1-7 | 4-5 | 0 | 3 | 3 | 3 | 4 | 0 | 1 | 1 | 37 | 6 |
| 03 | STANSBERRY, EDDIE | G | 26 | 7-10 | 4-6 | 8-8 | 0 | 3 | 3 | 0 | 2 | 2 | 0 | 1 | 40 | 5 |
| 14 | RAIMO, ZIGMARS | F | 6 | 2-4 | 0-0 | 2-2 | 1 | 3 | 4 | 2 | 3 | 2 | 1 | 2 | 33 | 1 |
| 32 | AVEA, SAMUTA | F | 9 | 3-9 | 3-6 | 0-0 | 1 | 2 | 3 | 1 | 2 | 1 | 0 | 1 | 36 | 3 |
| 44 | CARPER, DAWSON | С | 2 | 1-1 | 0-0 | 0-0 | 1 | 0 | 1 | 1 | 0 | 0 | 0 | 0 | 8 | -8 |
| 05 | DA SILVA, BERNARDO | F | 0 | 0-1 | 0-0 | 0-0 | 0 | 0 | 0 | 0 | 1 | 0 | 0 | 0 | 6 | 1 |
| 11 | COLINA, MATE | С | 4 | 2-3 | 0-1 | 0-0 | 2 | 1 | 3 | 2 | 1 | 0 | 0 | 1 | 18 | 12 |
| 20 | NEDD, ZOAR | F | 0 | 0-0 | 0-0 | 0-0 | 0 | 0 | 0 | 0 | 0 | 0 | 0 | 0 | 2 | 4 |
| 42 | HEMSLEY, JUSTIN | F | 9 | 3-4 | 1-2 | 2-2 | 0 | 0 | 0 | 2 | 0 | 1 | 0 | 0 | 15 | 4 |
| 50 | NG, KAMERON | G | 3 | 1-1 | 1-1 | 0-0 | 0 | 1 | 1 | 0 | 1 | 1 | 0 | 0 | 5 | -3 |
| | TEAM | | | | | | 0 | 2 | 2 | 0 | | 2 | | | | |
| | TOTALS | | 72 | 23-48 | 10-23 | 16-17 | 5 | 15 | 20 | 11 | 14 | 9 | 2 | 6 | 200 | |
| | | | | | | | | | | | | | | | | |

| Game | 23-48 | 47.9% | 10-23 | 43.5% | 16-17 | 94.1% | |
|------------------------------|-------|-------|-------|-------|-------|-------|----|
| 2nd Half | 12-21 | 57% | 4-8 | 50% | 9-10 | 90% | |
| 1st Half | 11-27 | 41% | 6-15 | 40% | 7-7 | 100% | Te |
| Shooting By Period Period | FG | FG% | 3FG | 3FG% | FT | FT% | L |

Last FG: 2nd-00:45 Largest lead: By 8 at Technical Fouls: None.

| Game Notes: | Score | 1st | 2nd | тот | Points from | UOP | HAW |
|---|------------------|--------------|-----------|-----|--------------|-----|-----|
| Officials: Tommy Nunez, Mark Fulton, Jeremy Dente | UOP | 33 | 34 | 67 | In the Paint | 32 | 14 |
| Attendance: 4935 | HAW | 35 | 37 | 72 | Off Turns | 9 | 18 |
| Start Time: 05:00 AM | | | | | 2nd Chance | 7 | 7 |
| | UOP led for 20:1 | 0. HAW led f | or 12:21. | | Fast Break | 2 | 11 |

Game was tied for 0:0.Times tied: 0Lead Changes: 0

| Points from | UOP | HAW |
|--------------|-----|-----|
| In the Paint | 32 | 14 |
| Off Turns | 9 | 18 |
| 2nd Chance | 7 | 7 |
| Fast Break | 2 | 11 |
| Bench | 31 | 16 |

Official Box Score **Pacific vs Hawaii** First Half Statistics Only November 12, 2019 at Stan Sheriff Center



Pacific 33

| No. | Player | S | Pts | FG | 3FG | FT | OR | DR | TR | PF | Α | TO | Blk | Stl | Min |
|-----|---------------------|---|-----|-------|------|-----|----|----|----|----|---|----|-----|-----|-----|
| 00 | TRIPP, JAHLIL | F | 0 | 0-1 | 0-1 | 0-0 | 0 | 2 | 2 | 2 | 0 | 0 | 0 | 0 | 3 |
| 01 | VEREEN, AUSTIN | G | 0 | 0-1 | 0-0 | 0-0 | 1 | 1 | 2 | 1 | 1 | 0 | 0 | 0 | 12 |
| 02 | MCCRAY, AMARI | С | 8 | 4-7 | 0-0 | 0-0 | 1 | 1 | 2 | 1 | 0 | 0 | 0 | 0 | 13 |
| 04 | JENKINS, DANISS | G | 0 | 0-3 | 0-2 | 0-0 | 0 | 1 | 1 | 0 | 1 | 0 | 0 | 0 | 13 |
| 25 | MOORE, JUSTIN | G | 9 | 4-5 | 1-1 | 0-0 | 0 | 1 | 1 | 1 | 2 | 2 | 0 | 1 | 14 |
| 03 | COCKRELL II, PIERRE | G | 2 | 1-2 | 0-0 | 0-0 | 0 | 0 | 0 | 0 | 0 | 0 | 0 | 0 | 6 |
| 11 | CHIVICHYAN, GARY | G | 3 | 1-2 | 1-2 | 0-0 | 0 | 0 | 0 | 1 | 0 | 0 | 0 | 0 | 6 |
| 13 | BAILEY, JEREMIAH | F | 3 | 1-7 | 1-6 | 0-0 | 1 | 2 | 3 | 0 | 0 | 0 | 0 | 0 | 17 |
| 24 | FINSTUEN, BROC | G | 7 | 3-4 | 0-1 | 1-1 | 0 | 1 | 1 | 1 | 0 | 0 | 0 | 1 | 9 |
| 33 | HAMPSHIRE, JAMES | С | 1 | 0-0 | 0-0 | 1-2 | 1 | 1 | 2 | 0 | 0 | 0 | 0 | 0 | 5 |
| 35 | FRITZ, SHAQUILLO | F | 0 | 0-0 | 0-0 | 0-0 | 0 | 0 | 0 | 0 | 0 | 0 | 0 | 0 | 2 |
| | TEAM | | | 0-0 | | | 1 | 2 | 3 | 0 | | 2 | | | |
| | TOTALS | | 33 | 14-32 | 3-13 | 2-3 | 5 | 12 | 17 | 7 | 4 | 4 | 0 | 2 | 100 |

| Shooting By Period Period | FG | FG% | 3FG | 3FG% | FT | FT% |
|------------------------------|-------|-------|------|-------|-----|-------|
| 1st Half | 14-32 | 44% | 3-13 | 23% | 2-3 | 67% |
| Game | 26-53 | 49.1% | 7-19 | 36.8% | 8-9 | 88.9% |

Hawaii 35

| No. | Player | S | Pts | FG | 3FG | FT | OR | DR | TR | PF | Α | TO | Blk | Stl | Min |
|-----|--------------------|---|-----|-------|------|-----|----|----|----|----|---|----|-----|-----|-----|
| 01 | BUGGS, DREW | G | 7 | 2-9 | 1-6 | 2-2 | 0 | 2 | 2 | 0 | 3 | 0 | 1 | 0 | 18 |
| 03 | STANSBERRY, EDDIE | G | 9 | 2-2 | 2-2 | 3-3 | 0 | 2 | 2 | 0 | 1 | 1 | 0 | 0 | 20 |
| 14 | RAIMO, ZIGMARS | F | 4 | 1-2 | 0-0 | 2-2 | 1 | 2 | 3 | 0 | 1 | 2 | 1 | 1 | 15 |
| 32 | AVEA, SAMUTA | F | 3 | 1-7 | 1-4 | 0-0 | 1 | 2 | 3 | 1 | 1 | 0 | 0 | 0 | 16 |
| 44 | CARPER, DAWSON | С | 2 | 1-1 | 0-0 | 0-0 | 1 | 0 | 1 | 1 | 0 | 0 | 0 | 0 | 5 |
| 05 | DA SILVA, BERNARDO | F | 0 | 0-1 | 0-0 | 0-0 | 0 | 0 | 0 | 0 | 1 | 0 | 0 | 0 | 6 |
| 11 | COLINA, MATE | С | 0 | 0-0 | 0-0 | 0-0 | 1 | 1 | 2 | 1 | 0 | 0 | 0 | 0 | 9 |
| 20 | NEDD, ZOAR | F | 0 | 0-0 | 0-0 | 0-0 | 0 | 0 | 0 | 0 | 0 | 0 | 0 | 0 | 2 |
| 42 | HEMSLEY, JUSTIN | F | 7 | 3-4 | 1-2 | 0-0 | 0 | 0 | 0 | 2 | 0 | 1 | 0 | 0 | 6 |
| 50 | NG, KAMERON | G | 3 | 1-1 | 1-1 | 0-0 | 0 | 1 | 1 | 0 | 1 | 0 | 0 | 0 | 4 |
| | TEAM | | | 0-0 | | | 0 | 1 | 1 | 0 | | 1 | | | |
| | TOTALS | | 35 | 11-27 | 6-15 | 7-7 | 4 | 11 | 15 | 5 | 8 | 5 | 2 | 1 | 100 |
| | | | | | | | | | | | | | | | |

| Shooting By Period Period | FG | FG% | 3FG | 3FG% | FT | FT% |
|-------------------------------------|-------|-------|-------|-------|-------|-------|
| 1st Half | 11-27 | 41% | 6-15 | 40% | 7-7 | 100% |
| Game | 23-48 | 47.9% | 10-23 | 43.5% | 16-17 | 94.1% |

Last FG Half: HAW 2nd-00:45

Last FG Half: UOP 2nd-00:08

| Game Notes: | Score | 1st | 2nd | тот | Points from (This Period) | UOP | HAW |
|---|-------|-----|-----|-----|---------------------------|-----|-----|
| Officials: Tommy Nunez, Mark Fulton, Jeremy Dente | UOP | 33 | 34 | 67 | In the Paint | 20 | 8 |
| Attendance: 4935 | HAW | 35 | 37 | 72 | Off Turns | 5 | 8 |
| Start Time: 05:00 AM | | | | | 2nd Chance | 5 | 5 |
| | | | | | Fast Break | 2 | 5 |
| | | | | | Bench | 16 | 10 |

Official Play-By-Play **Pacific vs Hawaii** First Half November 12, 2019 at Stan Sheriff Center



Period 1

Starters: Pacific: 0 TRIPP, JAHLIL (F); 1 VEREEN, AUSTIN (G); 2 MCCRAY, AMARI (C); 4 JENKINS, DANISS (G); 25 MOORE, JUSTIN (G); Hawaii: 1 BUGGS, DREW (G); 3 STANSBERRY, EDDIE (G); 14 RAIMO, ZIGMARS (F); 32 AVEA, SAMUTA (F); 44 CARPER, DAWSON (C);

| | VISITORS: Pacific | Score | Margin | HOME: Hawaii |
|----------------|---------------------------------------|-------|--------|--|
| 9:44 N 9:39 | MISSED JUMPER by VEREEN, AUSTIN | | | |
| 9:25 | | | | REBOUND (DEF) by RAIMO, ZIGMARS MISSED JUMPER by RAIMO, ZIGMARS |
| 9:22 | | | | REBOUND (OFF) by CARPER, DAWSON |
| 9:03 | | | | MISSED 3PTR by BUGGS, DREW |
| 9:01 F | REBOUND (DEF) by MOORE, JUSTIN | | | |
| 8:56 G | GOOD! LAYUP by MOORE, JUSTIN [FB] | 0-2 | V 2 | |
| 8:35 | | | | MISSED JUMPER by AVEA, SAMUTA [PNT] |
| 8:31 F | REBOUND (DEF) by TRIPP, JAHLIL | | | |
| | MISSED 3PTR by TRIPP, JAHLIL | | | |
| 8:22 | | | | REBOUND (DEF) by STANSBERRY, EDDIE |
| 8:15 | | | | TURNOVER by STANSBERRY, EDDIE |
| | STEAL by MOORE, JUSTIN | | | |
| 8:06 T 8:06 | FURNOVER by MOORE, JUSTIN [PNT] | | | |
| 8:06 | | | | STEAL by RAIMO, ZIGMARS SUB OUT: CARPER, DAWSON |
| 8:06 | | | | SUB OUT: CARPER, DAVISON SUB IN: COLINA, MATE |
| 7:52 | | | | MISSED 3PTR by BUGGS, DREW |
| | REBOUND (DEF) by TRIPP, JAHLIL | | | |
| | MISSED 3PTR by JENKINS, DANISS | | | |
| 7:32 | · · · · · · · · · · · · · · · · · · · | | | REBOUND (DEF) by RAIMO, ZIGMARS |
| | OUL by TRIPP, JAHLIL | | | |
| 7:22 | | | | TURNOVER by TEAM |
| | GOOD! 3PTR by MOORE, JUSTIN | 0-5 | V 5 | |
| 7:09 A | ASSIST by VEREEN, AUSTIN | | | |
| 6:55 F | OUL by VEREEN, AUSTIN | | | |
| 6:47 | | | | MISSED JUMPER by BUGGS, DREW |
| 6:43 | | | | REBOUND (OFF) by RAIMO, ZIGMARS |
| 6:43 F | FOUL by TRIPP, JAHLIL | | | |
| 6:43 | | 1-5 | V 4 | GOOD! FT by RAIMO, ZIGMARS |
| 6:43 S | SUB OUT: TRIPP, JAHLIL | | | |
| 6:43 S | SUB IN: BAILEY, JEREMIAH | | | |
| 6:43 | | 2-5 | V 3 | GOOD! FT by RAIMO, ZIGMARS |
| 6:43 | | | | SUB OUT: RAIMO, ZIGMARS |
| 6:43 | | | | SUB IN: HEMSLEY, JUSTIN |
| | MISSED by MCCRAY, AMARI | | | |
| | REBOUND (OFF) by VEREEN, AUSTIN | | | |
| | FOUL by MOORE, JUSTIN | | | |
| | FURNOVER by MOORE, JUSTIN | | | |
| 5:54 5:51 | | | | MISSED 3PTR by BUGGS, DREW |
| 5:50 | | 5-5 | Т | REBOUND (OFF) by AVEA, SAMUTA GOOD! 3PTR by STANSBERRY, EDDIE |
| 5:50 | | 5-5 | | ASSIST by AVEA, SAMUTA |
| | MISSED LAYUP by MOORE, JUSTIN [PNT] | | | |
| 5:18 | | | | BLOCK by BUGGS, DREW |
| 5:15 | | | | REBOUND (DEF) by BUGGS, DREW |
| 5:11 | | | | MISSED 3PTR by HEMSLEY, JUSTIN |
| | REBOUND (DEF) by VEREEN, AUSTIN | | | |
| 4:49 | | | | FOUL by COLINA, MATE |
| 4:49 T | FIMEOUT MEDIA | | | |
| 4:49 | | | | SUB OUT: COLINA, MATE |
| 4:49 | | | | SUB IN: DA SILVA, BERNARDO |
| 4:49 S | SUB OUT: MCCRAY, AMARI | | | |
| 4:49 S | SUB OUT: JENKINS, DANISS | | | |
| 4:49 S | SUB OUT: MOORE, JUSTIN | | | |
| 4:49 S | SUB IN: COCKRELL II, PIERRE | | | |
| | SUB IN: CHIVICHYAN, GARY | | | |
| | SUB IN: HAMPSHIRE, JAMES | | | |
| | FURNOVER by TEAM [PNT] | | | |
| 4:27 | | 7-5 | H 2 | GOOD! JUMPER by HEMSLEY, JUSTIN |
| | MISSED 3PTR by BAILEY, JEREMIAH | | | |
| 3:59 | | | | REBOUND (DEF) by STANSBERRY, EDDIE |
| | FOUL by CHIVICHYAN, GARY | | | |
| 3:53 | | 8-5 | H 3 | GOOD! FT by STANSBERRY, EDDIE [FB] |
| 3:53 | | 9-5 | H 4 | GOOD! FT by STANSBERRY, EDDIE [FB] |
| 3:53 | | | | SUB OUT: BUGGS, DREW |
| 3:53 | | | | SUB IN: NG, KAMERON |
| | | | | |
| | SUB IN: FINSTUEN, BROC | | | |

| Time | VISITORS: Pacific | Score | Margin | HOME: Hawaii |
|----------------|--|-------|--------|---|
| 13:37 | MISSED 3PTR by BAILEY, JEREMIAH | | | |
| 13:34 | REBOUND (OFF) by HAMPSHIRE, JAMES | | | |
| 13:31 | MISSED 3PTR by FINSTUEN, BROC | | | |
| 13:28 13:21 | | 10.5 | H 7 | REBOUND (DEF) by NG, KAMERON |
| 13:21 | | 12-5 | п/ | GOOD! LAYUP by HEMSLEY, JUSTIN [PNT] ASSIST by NG, KAMERON |
| 13:07 | GOOD! JUMPER by COCKRELL II, PIERRE | 12-7 | H 5 | |
| 12:39 | | 15-7 | H 8 | GOOD! 3PTR by NG, KAMERON |
| 12:39 | | | | ASSIST by STANSBERRY, EDDIE |
| 12:18 | GOOD! LAYUP by FINSTUEN, BROC | 15-9 | H 6 | |
| 12:05 | | | | FOUL by HEMSLEY, JUSTIN |
| 12:05 | | | | TURNOVER by HEMSLEY, JUSTIN |
| 12:05 12:05 | | | | SUB OUT: DA SILVA, BERNARDO SUB OUT: HEMSLEY, JUSTIN |
| 12:00 | | | | SUB IN: RAIMO, ZIGMARS |
| 12:05 | | | | SUB IN: CARPER, DAWSON |
| 11:56 | MISSED LAYUP by COCKRELL II, PIERRE [PNT] | | | |
| 11:56 | | | | BLOCK by RAIMO, ZIGMARS |
| 11:51 | REBOUND (OFF) by BAILEY, JEREMIAH | | | |
| 11:49 | MISSED LAYUP by BAILEY, JEREMIAH [PNT] | | | |
| 11:46 11:44 | | | | REBOUND (DEF) by AVEA, SAMUTA MISSED 3PTR by AVEA, SAMUTA |
| 11:40 | REBOUND (DEF) by HAMPSHIRE, JAMES | | | WIGGED OF IN BY AVEA, SAWOTA |
| 11:26 | | | | FOUL by CARPER, DAWSON |
| 11:26 | TIMEOUT MEDIA | | | |
| 11:26 | | | | SUB OUT: AVEA, SAMUTA |
| 11:26 | | | | SUB IN: BUGGS, DREW |
| 11:26 | MISSED FT by HAMPSHIRE, JAMES | | | |
| 11:26 | REBOUND (DEADB) by TEAM | 15.10 | | |
| 11:26 11:13 | GOOD! FT by HAMPSHIRE, JAMES | 15-10 | H 5 | |
| 11:10 | REBOUND (DEF) by BAILEY, JEREMIAH | | | MISSED 3PTR by BUGGS, DREW |
| 10:48 | GOOD! 3PTR by CHIVICHYAN, GARY | 15-13 | H 2 | |
| 10:23 | | 17-13 | H 4 | GOOD! LAYUP by CARPER, DAWSON [PNT] |
| 10:23 | | | | ASSIST by RAIMO, ZIGMARS |
| 09:55 | | | | SUB OUT: CARPER, DAWSON |
| 09:55 | | | | SUB OUT: NG, KAMERON |
| 09:55 | | | | SUB IN: AVEA, SAMUTA |
| 09:55 09:55 | TIMEOUT 30SEC | | | SUB IN: HEMSLEY, JUSTIN |
| 09:53 | MISSED 3PTR by CHIVICHYAN, GARY | | | |
| 09:49 | REBOUND (OFF) by TEAM | | | |
| 09:49 | SUB OUT: HAMPSHIRE, JAMES | | | |
| 09:49 | SUB IN: MCCRAY, AMARI | | | |
| 09:34 | GOOD! LAYUP by FINSTUEN, BROC [PNT] | 17-15 | H 2 | |
| 09:34 | | 17.10 | | FOUL by AVEA, SAMUTA [PNT] |
| 09:34 | GOOD! FT by FINSTUEN, BROC | 17-16 | H1 | |
| 09:21 | | 20-16 | H 4 | GOOD! 3PTR by HEMSLEY, JUSTIN ASSIST by BUGGS, DREW |
| 08:59 | | | | FOUL by HEMSLEY, JUSTIN |
| 08:59 | SUB OUT: CHIVICHYAN, GARY | | | |
| 08:59 | SUB IN: JENKINS, DANISS | | | |
| 08:49 | MISSED 3PTR by BAILEY, JEREMIAH | | | |
| 08:47 | | | | REBOUND (DEADB) by TEAM |
| 08:47 | FOUL by MCCRAY, AMARI | | | |
| 08:47 | | | | SUB OUT: HEMSLEY, JUSTIN |
| 08:47 | SUB OUT: COCKRELL II, PIERRE | | | SUB IN: COLINA, MATE |
| 08:47 | SUB OUT: COCKRELL II, PIERRE SUB IN: MOORE, JUSTIN | | | |
| 08:38 | | | | MISSED JUMPER by BUGGS, DREW |
| 08:35 | | | | REBOUND (OFF) by COLINA, MATE |
| 08:34 | | | | MISSED DUNK by AVEA, SAMUTA |
| 08:33 | REBOUND (DEF) by TEAM | | | |
| 08:08 | MISSED LAYUP by MCCRAY, AMARI | | | |
| 08:05 | | | | REBOUND (DEF) by COLINA, MATE |
| 07:59 | | | | MISSED 3PTR by AVEA, SAMUTA |
| 07:56 | REBOUND (DEF) by FINSTUEN, BROC MISSED 3PTR by BAILEY, JEREMIAH | | | |
| 07:43 | | | | REBOUND (DEF) by AVEA, SAMUTA |
| 07:25 | | 22-16 | H 6 | GOOD! LAYUP by RAIMO, ZIGMARS |
| 07:25 | | | | ASSIST by BUGGS, DREW |
| 07:05 | GOOD! LAYUP by MCCRAY, AMARI | 22-18 | H 4 | |
| 07:05 | ASSIST by MOORE, JUSTIN | | | |
| 06:48 | | | | MISSED 3PTR by BUGGS, DREW |
| 06:44 | REBOUND (DEF) by BAILEY, JEREMIAH | | | |
| 06:17 | GOOD! JUMPER by MCCRAY, AMARI | 22-20 | H 2 | |
| 05:57 | TIMEOUT MEDIA | | | TURNOVER by RAIMO, ZIGMARS |
| 05.57 | | | | |
| 05:57 05:56 | | | | SUB OUT: RAIMO, ZIGMARS |

| HOME: Hawa | Margin | Score | VISITORS: Pacific | Time |
|------------------------------------|--------|-------|----------------------------------|-------|
| SUB IN: DA SILVA, BERNARI | | | | 05:56 |
| SUB IN: CARPER, DAWSO | | | | 05:56 |
| | | | SUB OUT: FINSTUEN, BROC | 05:56 |
| | | | SUB IN: VEREEN, AUSTIN | 05:56 |
| | Т | 22-22 | GOOD! LAYUP by MOORE, JUSTIN | 05:43 |
| MISSED JUMPER by DA SILVA, BERNARD | | | | 05:20 |
| | | | REBOUND (DEF) by TEAM | 05:16 |
| SUB OUT: CARPER, DAWSO | | | | 05:16 |
| SUB IN: RAIMO, ZIGMA | | | | 05:16 |
| | V 2 | 22-24 | GOOD! LAYUP by MCCRAY, AMARI | 05:03 |
| | | | ASSIST by JENKINS, DANISS | 05:03 |
| GOOD! 3PTR by AVEA, SAMU | H 1 | 25-24 | | 04:48 |
| ASSIST by BUGGS, DRE | | | | 04:48 |
| | | | MISSED JUMPER by JENKINS, DANISS | 04:20 |
| REBOUND (DEF) by TEA | | | | 04:18 |
| MISSED JUMPER by AVEA, SAMU | | | | 04:06 |
| | | | REBOUND (DEF) by JENKINS, DANISS | 04:03 |
| | V 2 | 25-27 | GOOD! 3PTR by BAILEY, JEREMIAH | 03:46 |
| | | | ASSIST by MOORE, JUSTIN | 03:46 |
| GOOD! 3PTR by BUGGS, DRE | H 1 | 28-27 | | 03:26 |
| ASSIST by DA SILVA, BERNARD | | | | 03:26 |
| | | | MISSED JUMPER by MCCRAY, AMARI | 02:56 |
| | | | REBOUND (OFF) by MCCRAY, AMARI | 02:54 |
| | V 1 | 28-29 | GOOD! LAYUP by MCCRAY, AMARI | 02:52 |
| MISSED 3PTR by AVEA, SAMU | | | | 02:36 |
| | | | REBOUND (DEF) by MCCRAY, AMARI | 02:33 |
| | V 3 | 28-31 | GOOD! LAYUP by MOORE, JUSTIN | 02:23 |
| TIMEOUT 30SE | | | | 02:22 |
| | | | TIMEOUT MEDIA | 02:22 |
| SUB OUT: DA SILVA, BERNARI | | | | 02:22 |
| SUB OUT: AVEA, SAMU | | | | 02:22 |
| SUB IN: COLINA, MA | | | | 02:22 |
| SUB IN: NEDD, ZO/ | | | | 02:22 |
| | | | SUB OUT: MCCRAY, AMARI | 02:22 |
| | | | SUB IN: FRITZ, SHAQUILLO | 02:22 |
| GOOD! LAYUP by BUGGS, DRE | V 1 | 30-31 | | 02:05 |
| | | | MISSED 3PTR by JENKINS, DANISS | 01:31 |
| | | | REBOUND (DEADB) by TEAM | 01:31 |
| | | | TURNOVER by TEAM | 01:31 |
| | | | SUB OUT: JENKINS, DANISS | 01:31 |
| | | | SUB IN: FINSTUEN, BROC | 01:31 |
| GOOD! 3PTR by STANSBERRY, EDD | H 2 | 33-31 | | 01:19 |
| | т | 33-33 | GOOD! LAYUP by FINSTUEN, BROC | 01:04 |
| TURNOVER by RAIMO, ZIGMA | | | | 00:40 |
| | | | STEAL by FINSTUEN, BROC | 00:40 |
| | | | MISSED 3PTR by BAILEY, JEREMIAH | 00:25 |
| REBOUND (DEF) by BUGGS, DRE | | | | 00:22 |
| | | | FOUL by FINSTUEN, BROC | 00:22 |
| GOOD! FT by BUGGS, DREW [F | H 1 | 34-33 | | 00:22 |
| SUB OUT: NEDD, ZO/ | | | | 00:22 |
| SUB IN: AVEA, SAMU | | | | 00:22 |
| | | | SUB OUT: VEREEN, AUSTIN | 00:22 |
| | | | SUB IN: CHIVICHYAN, GARY | 00:22 |
| GOOD! FT by BUGGS, DREW [F | H 2 | 35-33 | | 00:22 |

Pacific 33, Hawaii 35

| Points from (This Period) | UOP | HAW |
|---------------------------|-----|-----|
| In the Paint | 20 | 8 |
| Off Turns | 5 | 8 |
| 2nd Chance | 5 | 5 |
| Fast Break | 2 | 5 |
| Bench | 16 | 10 |

Official Box Score Pacific vs Hawaii Second Half Statistics Only November 12, 2019 at Stan Sheriff Center



Pacific 34

| No. | Player | S | Pts | FG | 3FG | FT | OR | DR | TR | PF | Α | TO | Blk | Stl | Min |
|-----|---------------------|---|-----|-------|-----|-----|----|----|----|----|---|----|-----|-----|-----|
| 00 | TRIPP, JAHLIL | F | 4 | 2-3 | 0-0 | 0-0 | 1 | 2 | 3 | 3 | 1 | 1 | 0 | 0 | 10 |
| 01 | VEREEN, AUSTIN | G | 0 | 0-0 | 0-0 | 0-0 | 0 | 1 | 1 | 0 | 0 | 0 | 0 | 1 | 6 |
| 02 | MCCRAY, AMARI | С | 8 | 4-6 | 0-0 | 0-0 | 1 | 1 | 2 | 1 | 0 | 3 | 0 | 0 | 15 |
| 04 | JENKINS, DANISS | G | 2 | 0-0 | 0-0 | 2-2 | 0 | 1 | 1 | 3 | 1 | 0 | 1 | 1 | 19 |
| 25 | MOORE, JUSTIN | G | 5 | 1-3 | 1-1 | 2-2 | 0 | 2 | 2 | 0 | 3 | 1 | 0 | 0 | 18 |
| 03 | COCKRELL II, PIERRE | G | 0 | 0-1 | 0-0 | 0-0 | 0 | 0 | 0 | 0 | 1 | 0 | 0 | 0 | 2 |
| 11 | CHIVICHYAN, GARY | G | 0 | 0-1 | 0-0 | 0-0 | 0 | 0 | 0 | 0 | 0 | 0 | 0 | 0 | 0 |
| 13 | BAILEY, JEREMIAH | F | 8 | 3-5 | 2-4 | 0-0 | 0 | 1 | 1 | 3 | 0 | 1 | 0 | 0 | 12 |
| 24 | FINSTUEN, BROC | G | 5 | 1-1 | 1-1 | 2-2 | 0 | 0 | 0 | 0 | 0 | 0 | 0 | 0 | 13 |
| 33 | HAMPSHIRE, JAMES | С | 2 | 1-1 | 0-0 | 0-0 | 1 | 0 | 1 | 0 | 0 | 1 | 1 | 0 | 5 |
| 35 | FRITZ, SHAQUILLO | F | 0 | 0-0 | 0-0 | 0-0 | 0 | 0 | 0 | 0 | 0 | 0 | 0 | 0 | 0 |
| | TEAM | | | 0-0 | | | 0 | 0 | 0 | 0 | | 0 | | | |
| | TOTALS | | 34 | 12-21 | 4-6 | 6-6 | 3 | 8 | 11 | 10 | 6 | 7 | 2 | 2 | 100 |

Shooting By Period

| Shooting By Period Period | FG | FG% | 3FG | 3FG% | FT | FT% | Last FG Half: UOP - |
|-------------------------------------|-------|-------|------|-------|-----|-------|---------------------|
| 2nd Half | 12-21 | 57% | 4-6 | 67% | 6-6 | 100% | |
| Game | 26-53 | 49.1% | 7-19 | 36.8% | 8-9 | 88.9% | |

Hawaii 37

| No. | Player | S | Pts | FG | 3FG | FT | OR | DR | TR | PF | Α | TO | Blk | Stl | Min |
|-----|--------------------|---|-----|-------|-----|------|----|----|----|----|---|----|-----|-----|-----|
| 01 | BUGGS, DREW | G | 6 | 2-6 | 0-1 | 2-3 | 0 | 1 | 1 | 3 | 1 | 0 | 0 | 1 | 19 |
| 03 | STANSBERRY, EDDIE | G | 17 | 5-8 | 2-4 | 5-5 | 0 | 1 | 1 | 0 | 1 | 1 | 0 | 1 | 20 |
| 14 | RAIMO, ZIGMARS | F | 2 | 1-2 | 0-0 | 0-0 | 0 | 1 | 1 | 2 | 2 | 0 | 0 | 1 | 18 |
| 32 | AVEA, SAMUTA | F | 6 | 2-2 | 2-2 | 0-0 | 0 | 0 | 0 | 0 | 1 | 1 | 0 | 1 | 20 |
| 44 | CARPER, DAWSON | С | 0 | 0-0 | 0-0 | 0-0 | 0 | 0 | 0 | 0 | 0 | 0 | 0 | 0 | 3 |
| 05 | DA SILVA, BERNARDO | F | 0 | 0-0 | 0-0 | 0-0 | 0 | 0 | 0 | 0 | 0 | 0 | 0 | 0 | 0 |
| 11 | COLINA, MATE | С | 4 | 2-3 | 0-1 | 0-0 | 1 | 0 | 1 | 1 | 1 | 0 | 0 | 1 | 9 |
| 20 | NEDD, ZOAR | F | 0 | 0-0 | 0-0 | 0-0 | 0 | 0 | 0 | 0 | 0 | 0 | 0 | 0 | 0 |
| 42 | HEMSLEY, JUSTIN | F | 2 | 0-0 | 0-0 | 2-2 | 0 | 0 | 0 | 0 | 0 | 0 | 0 | 0 | 9 |
| 50 | NG, KAMERON | G | 0 | 0-0 | 0-0 | 0-0 | 0 | 0 | 0 | 0 | 0 | 1 | 0 | 0 | 1 |
| _ | TEAM | | | 0-0 | | | 0 | 1 | 1 | 0 | | 1 | | | |
| | TOTALS | | 37 | 12-21 | 4-8 | 9-10 | 1 | 4 | 5 | 6 | 6 | 4 | 0 | 5 | 100 |
| | | | | | | | | | | | | | | | |

| Shooting By Period Period | FG | FG% | 3FG | 3FG% | FT | FT% | Last FG Half: HAW - |
|-------------------------------------|-------|-------|-------|-------|-------|-------|---------------------|
| 2nd Half | 12-21 | 57% | 4-8 | 50% | 9-10 | 90% | |
| Game | 23-48 | 47.9% | 10-23 | 43.5% | 16-17 | 94.1% | |

| Game Notes: | Score | 1st | 2nd | тот | Points from (This Period) | UOP | HAW |
|---|-------|-----|-----|-----|---------------------------|-----|-----|
| Officials: Tommy Nunez, Mark Fulton, Jeremy Dente | UOP | 33 | 34 | 67 | In the Paint | 12 | 6 |
| Attendance: 4935 | HAW | 35 | 37 | 72 | Off Turns | 4 | 10 |
| Start Time: 05:00 AM | | | | | 2nd Chance | 2 | 2 |
| | | | | | Fast Break | 0 | 6 |

Bench

15 6

Official Play-By-Play **Pacific vs Hawaii** Second Half November 12, 2019 at Stan Sheriff Center



Period 2

Starters: Pacific: 0 TRIPP, JAHLIL (F); 1 VEREEN, AUSTIN (G); 2 MCCRAY, AMARI (C); 4 JENKINS, DANISS (G); 25 MOORE, JUSTIN (G); Hawaii: 1 BUGGS, DREW (G); 3 STANSBERRY, EDDIE (G); 14 RAIMO, ZIGMARS (F); 32 AVEA, SAMUTA (F); 44 CARPER, DAWSON (C);

| HOME: Hawaii | Margin | Score | VISITORS: Pacific | Time |
|--|--------|-------|---|----------------|
| SUB OUT: COLINA, MATE | | | | 20:00 |
| SUB IN: CARPER, DAWSON | | | | 20:00 |
| | | | SUB OUT: CHIVICHYAN, GARY | 20:00 |
| | | | SUB OUT: BAILEY, JEREMIAH | 20:00 |
| | | | SUB OUT: FINSTUEN, BROC | 20:00 20:00 |
| | | | SUB OUT: FRITZ, SHAQUILLO SUB IN: TRIPP, JAHLIL | 20:00 |
| | | | SUB IN: VEREEN, AUSTIN | 20:00 |
| | | | SUB IN: MCCRAY, AMARI | 20:00 |
| | | | SUB IN: JENKINS, DANISS | 20:00 |
| | T | 35-35 | GOOD! JUMPER by MCCRAY, AMARI | 19:44 |
| MISSED JUMPER by BUGGS, DREV | | | | 19:19 |
| · · · · · · · · · · · · · · · · · · · | | | REBOUND (DEF) by TRIPP, JAHLIL | 19:16 |
| | | | TURNOVER by MCCRAY, AMARI | 18:59 |
| STEAL by AVEA, SAMUTA | | | | 18:59 |
| MISSED LAYUP by BUGGS, DREV | | | | 18:48 |
| | | | REBOUND (DEF) by TRIPP, JAHLIL | 18:46 |
| | V 2 | 35-37 | GOOD! JUMPER by TRIPP, JAHLIL | 18:22 |
| GOOD! JUMPER by BUGGS, DREV | Т | 37-37 | | 17:51 |
| | V 2 | 37-39 | GOOD! JUMPER by MCCRAY, AMARI | 17:23 |
| GOOD! JUMPER by STANSBERRY, EDDIE | Т | 39-39 | | 17:06 |
| FOUL by RAIMO, ZIGMARS [PNT SUB OUT: CARPER, DAWSON | | | | 16:39 16:39 |
| SUB OUT: CAREIN, DAWSON SUB IN: HEMSLEY, JUSTIN | | | | 16:39 |
| COD IN. HEIVOLET, JUSTI | | | MISSED JUMPER by MOORE, JUSTIN | 16:26 |
| REBOUND (DEADB) by TEAM | | | | 16:25 |
| | | | FOUL by TRIPP, JAHLIL | 16:25 |
| TURNOVER by AVEA, SAMUTA [PNT | | | | 15:57 |
| | | | STEAL by VEREEN, AUSTIN | 15:57 |
| | | | MISSED JUMPER by TRIPP, JAHLIL | 15:50 |
| | | | REBOUND (OFF) by TRIPP, JAHLIL | 15:45 |
| | V 2 | 39-41 | GOOD! LAYUP by TRIPP, JAHLIL [PNT] | 15:45 |
| MISSED 3PTR by BUGGS, DREV | | | | 15:36 |
| | | | REBOUND (DEF) by VEREEN, AUSTIN | 15:32 |
| FOUL by RAIMO, ZIGMARS | | | | 15:32 |
| | | | | 15:31 |
| | | | SUB OUT: TRIPP, JAHLIL | 15:31 |
| | | | SUB OUT: MCCRAY, AMARI | 15:31 15:31 |
| | | | SUB IN: BAILEY, JEREMIAH SUB IN: HAMPSHIRE, JAMES | 15:31 |
| | | | MISSED 3PTR by BAILEY, JEREMIAH | 15:15 |
| REBOUND (DEF) by STANSBERRY, EDDIE | | | | 15:11 |
| MISSED JUMPER by BUGGS, DREV | | | | 15:00 |
| | | | BLOCK by JENKINS, DANISS | 15:00 |
| | | | REBOUND (DEF) by JENKINS, DANISS | 14:57 |
| | V 5 | 39-44 | GOOD! 3PTR by MOORE, JUSTIN | 14:34 |
| | | | ASSIST by JENKINS, DANISS | 14:34 |
| GOOD! 3PTR by AVEA, SAMUTA | V 2 | 42-44 | | 14:03 |
| ASSIST by RAIMO, ZIGMARS | | | | 14:03 |
| | | | FOUL by BAILEY, JEREMIAH | 13:33 |
| | | | TURNOVER by BAILEY, JEREMIAH | 13:33 |
| SUB OUT: BUGGS, DREV | | | | 13:33 |
| SUB IN: NG, KAMERON | | | | 13:33 |
| | | | SUB OUT: VEREEN, AUSTIN | 13:33 |
| | | | SUB IN: FINSTUEN, BROC | 13:33 |
| MISSED LAYUP by RAIMO, ZIGMARS | | | | 13:13 13:13 |
| | | | BLOCK by HAMPSHIRE, JAMES REBOUND (DEF) by MOORE, JUSTIN | 13:13 |
| | V 5 | 42-47 | GOOD! 3PTR by BAILEY, JEREMIAH | 13:00 |
| | | | ASSIST by MOORE, JUSTIN | 13:00 |
| TURNOVER by NG, KAMERON | | | | 12:45 |
| SUB OUT: NG, KAMERON | | | | 12:45 |
| SUB IN: BUGGS, DREV | | | | 12:45 |
| | | | SUB OUT: MOORE, JUSTIN | 12:45 |
| | | | SUB IN: COCKRELL II, PIERRE | 12:45 |
| | V 7 | 42-49 | GOOD! JUMPER by BAILEY, JEREMIAH | 12:28 |
| | | | ASSIST by COCKRELL II, PIERRE | 12:28 |
| | | | FOUL by BAILEY, JEREMIAH | 12:10 |
| | | | | 11:49 |
| MISSED 3PTR by STANSBERRY, EDDIE | | | | |

| HOME: Hawa | Margin | Score | VISITORS: Pacific | Time |
|---|--------|-------|--|----------------|
| TURNOVER by TEA | | | | 11:49 |
| | | | | 11:49 |
| | | | SUB OUT: JENKINS, DANISS | 11:49 |
| | | | SUB IN: TRIPP, JAHLIL | 11:49 11:27 |
| | | | MISSED LAYUP by COCKRELL II, PIERRE REBOUND (OFF) by HAMPSHIRE, JAMES | 11:27 |
| | | | TURNOVER by HAMPSHIRE, JAMES | 11:08 |
| STEAL by BUGGS, DRE | | | | 11:08 |
| GOOD! JUMPER by STANSBERRY, EDD | V 5 | 44-49 | | 11:00 |
| | V 7 | 44-51 | GOOD! DUNK by HAMPSHIRE, JAMES [PNT] | 10:38 |
| | • / | | ASSIST by TRIPP, JAHLIL | 10:38 |
| | | | FOUL by BAILEY, JEREMIAH | 10:23 |
| GOOD! FT by HEMSLEY, JUST | V 6 | 45-51 | | 10:23 |
| ,,,, | | | SUB OUT: COCKRELL II, PIERRE | 10:23 |
| | | | SUB OUT: BAILEY, JEREMIAH | 10:23 |
| | | | SUB OUT: HAMPSHIRE, JAMES | 10:23 |
| | | | SUB IN: MCCRAY, AMARI | 10:23 |
| | | | SUB IN: JENKINS, DANISS | 10:23 |
| | | | SUB IN: MOORE, JUSTIN | 10:23 |
| GOOD! FT by HEMSLEY, JUST | V 5 | 46-51 | | 10:23 |
| SUB OUT: RAIMO, ZIGMAF | | | | 10:23 |
| SUB IN: COLINA, MAT | | | | 10:23 |
| | V 8 | 46-54 | GOOD! 3PTR by FINSTUEN, BROC | 09:56 |
| | | | ASSIST by MOORE, JUSTIN | 09:56 |
| GOOD! LAYUP by COLINA, MAT | V 6 | 48-54 | | 09:33 |
| | V 8 | 48-56 | GOOD! JUMPER by MCCRAY, AMARI | 9:06 |
| | | | ASSIST by MOORE, JUSTIN | 09:06 |
| TURNOVER by STANSBERRY, EDD | | | | 08:41 |
| | | | STEAL by JENKINS, DANISS | 08:41 |
| SUB OUT: HEMSLEY, JUST | | | | 08:41 |
| SUB IN: RAIMO, ZIGMAF | | | | 08:41 |
| | | | TURNOVER by MCCRAY, AMARI | 08:27 |
| STEAL by RAIMO, ZIGMAR | | | | 08:27 |
| | | | FOUL by JENKINS, DANISS | 08:15 |
| GOOD! JUMPER by STANSBERRY, EDD | V 6 | 50-56 | | 08:02 |
| ASSIST by COLINA, MAT | | | | 08:02 |
| | | | TURNOVER by MCCRAY, AMARI | 07:30 |
| | | | TIMEOUT MEDIA | 07:30 |
| MISSED 3PTR by STANSBERRY, EDD | | | | 07:16 |
| REBOUND (OFF) by COLINA, MAT | | | | 07:13 |
| GOOD! LAYUP by COLINA, MAT | V 4 | 52-56 | | 07:09 |
| | | | TURNOVER by TRIPP, JAHLIL [PNT] | 06:43 |
| STEAL by STANSBERRY, EDD | | | | 06:43 |
| | | | SUB OUT: TRIPP, JAHLIL | 06:43 |
| | | | SUB IN: BAILEY, JEREMIAH | 06:43 |
| | | | FOUL by MCCRAY, AMARI | 06:30 |
| GOOD! JUMPER by BUGGS, DRE | V 2 | 54-56 | | 06:15 |
| | | | TIMEOUT 30SEC | 06:00 |
| FOUL by COLINA, MAT | | | | 05:42 |
| | V 3 | 54-57 | GOOD! FT by FINSTUEN, BROC | 05:42 |
| | V 4 | 54-58 | GOOD! FT by FINSTUEN, BROC | 05:42 |
| MISSED 3PTR by COLINA, MAT | | | | 05:28 |
| | | | REBOUND (DEF) by BAILEY, JEREMIAH | 05:24 |
| | V 6 | 54-60 | GOOD! JUMPER by MCCRAY, AMARI | 05:00 |
| MISSED LAYUP by STANSBERRY, EDD | | | | 04:39 |
| | | | REBOUND (DEF) by MOORE, JUSTIN | 04:36 |
| FOUL by BUGGS, DREW [PN | | | | 04:18 |
| | V 7 | 54-61 | GOOD! FT by JENKINS, DANISS | 04:18 |
| SUB OUT: COLINA, MAT | | | | 04:18 |
| SUB IN: HEMSLEY, JUST | | | | 04:18 |
| | V 8 | 54-62 | GOOD! FT by JENKINS, DANISS | 04:18 |
| GOOD! 3PTR by STANSBERRY, EDD | V 5 | 57-62 | | 03:58 |
| ASSIST by RAIMO, ZIGMAF | | | | 03:58 |
| | | | MISSED 3PTR by BAILEY, JEREMIAH | 03:37 |
| | | | REBOUND (OFF) by MCCRAY, AMARI | 03:34 |
| | | | MISSED JUMPER by MCCRAY, AMARI [PNT] | 03:33 |
| REBOUND (DEF) by BUGGS, DRE | | | | 03:29 |
| | | | FOUL by JENKINS, DANISS | 03:25 |
| | | | TIMEOUT MEDIA | 03:25 |
| SUB OUT: HEMSLEY, JUST | | | | 03:25 |
| SUB IN: COLINA, MAT | | | | 03:25 |
| MISSED FT by BUGGS, DREW [F | | | | 03:25 |
| | | | REBOUND (DEF) by MCCRAY, AMARI | 03:24 |
| FOUL by BUGGS, DRE | | | | 03:04 |
| | | | MISSED JUMPER by MCCRAY, AMARI | 02:44 |
| REBOUND (DEF) by RAIMO, ZIGMAF | | | | 02:41 |
| | V 2 | 60-62 | | 02:16 |
| GOOD! 3PTR by AVEA, SAMUT | | | | 00.40 |
| GOOD! 3PTR by AVEA, SAMU ASSIST by STANSBERRY, EDD | | | MISSED JUMPER by MOORE, JUSTIN [PNT] | 02:16 01:55 |

| Time | VISITORS: Pacific | Score | Margin | HOME: Hawaii |
|-------|-----------------------------------|-------|--------|---|
| 01:48 | | | | TIMEOUT 30SEC |
| 01:37 | | 63-62 | H 1 | GOOD! 3PTR by STANSBERRY, EDDIE |
| 01:37 | | | | ASSIST by AVEA, SAMUTA |
| 01:37 | FOUL by JENKINS, DANISS | | | |
| 01:37 | | 64-62 | H 2 | GOOD! FT by STANSBERRY, EDDIE |
| 01:14 | | | | FOUL by BUGGS, DREW |
| 01:14 | GOOD! FT by MOORE, JUSTIN | 64-63 | H1 | |
| 01:14 | GOOD! FT by MOORE, JUSTIN | 64-64 | Т | |
| 00:45 | | 66-64 | H 2 | GOOD! LAYUP by RAIMO, ZIGMARS |
| 00:45 | | | | ASSIST by BUGGS, DREW |
| 00:40 | TIMEOUT TEAM | | | |
| 00:25 | TURNOVER by MOORE, JUSTIN | | | |
| 00:25 | | | | STEAL by COLINA, MATE |
| 00:22 | | | | TIMEOUT TEAM |
| 00:22 | SUB OUT: MCCRAY, AMARI | | | |
| 00:22 | SUB OUT: MOORE, JUSTIN | | | |
| 00:22 | SUB IN: TRIPP, JAHLIL | | | |
| 00:22 | SUB IN: HAMPSHIRE, JAMES | | | |
| 00:20 | FOUL by TRIPP, JAHLIL | | | |
| 00:20 | SUB OUT: TRIPP, JAHLIL | | | |
| 00:20 | SUB OUT: FINSTUEN, BROC | | | |
| 00:20 | SUB OUT: HAMPSHIRE, JAMES | | | |
| 00:20 | SUB IN: MCCRAY, AMARI | | | |
| 00:20 | SUB IN: CHIVICHYAN, GARY | | | |
| 00:20 | SUB IN: MOORE, JUSTIN | | | |
| 00:20 | | 67-64 | Н3 | GOOD! FT by STANSBERRY, EDDIE [FB] |
| 00:20 | | 68-64 | H 4 | GOOD! FT by STANSBERRY, EDDIE [FB] |
| 00:20 | TIMEOUT 30SEC | | | |
| 00:08 | GOOD! 3PTR by BAILEY, JEREMIAH | 68-67 | H1 | |
| 00:07 | FOUL (TECH) by TEAM | | | |
| 00:07 | | 69-67 | H 2 | GOOD! FT by STANSBERRY, EDDIE [FB] |
| 00:07 | | 70-67 | H 3 | GOOD! FT by STANSBERRY, EDDIE [FB] |
| 00:06 | SUB OUT: MCCRAY, AMARI | | | |
| 00:06 | SUB IN: TRIPP, JAHLIL | | | |
| 00:06 | FOUL by TRIPP, JAHLIL | | | |
| 00:06 | SUB OUT: TRIPP, JAHLIL | | | |
| 00:06 | SUB IN: MCCRAY, AMARI | | | |
| 00:06 | | 71-67 | H 4 | GOOD! FT by BUGGS, DREW [FB] |
| 00:06 | | | | SUB OUT: COLINA, MATE |
| 00:06 | | | | SUB IN: HEMSLEY, JUSTIN |
| 00:06 | | 72-67 | H 5 | GOOD! FT by BUGGS, DREW [FB] |
| 00:00 | MISSED JUMPER by CHIVICHYAN, GARY | | | , |
| 00:00 | REBOUND (DEADB) by TEAM | | | |

Pacific 67, Hawaii 72

| Points from (This Period) | UOP | HAW |
|---------------------------|-----|-----|
| In the Paint | 12 | 6 |
| Off Turns | 4 | 10 |
| 2nd Chance | 2 | 2 |
| Fast Break | 0 | 6 |
| Bench | 15 | 6 |

Official Scoring/Possession Reference Chart Pacific vs Hawaii Period 1 November 12, 2019 at Stan Sheriff Center



Period 1

Starters: Pacific: 0 TRIPP, JAHLIL (F); 1 VEREEN, AUSTIN (G); 2 MCCRAY, AMARI (C); 4 JENKINS, DANISS (G); 25 MOORE, JUSTIN (G); Hawaii: 1 BUGGS, DREW (G); 3 STANSBERRY, EDDIE (G); 14 RAIMO, ZIGMARS (F); 32 AVEA, SAMUTA (F); 44 CARPER, DAWSON (C);

| Time | VISITORS: Pacific | Score | Margin | HOME: Hawaii |
|-------|-------------------------------------|-------|--------|--------------------------------------|
| 18:56 | GOOD! LAYUP by MOORE, JUSTIN [FB] | 0-2 | V 2 | |
| 17:09 | GOOD! 3PTR by MOORE, JUSTIN | 0-5 | V 5 | |
| 16:43 | | 1-5 | V 4 | GOOD! FT by RAIMO, ZIGMARS |
| 16:43 | | 2-5 | V 3 | GOOD! FT by RAIMO, ZIGMARS |
| 15:50 | | 5-5 | Т | GOOD! 3PTR by STANSBERRY, EDDIE |
| 14:27 | | 7-5 | H 2 | GOOD! JUMPER by HEMSLEY, JUSTIN |
| 13:53 | | 8-5 | H 3 | GOOD! FT by STANSBERRY, EDDIE [FB] |
| 13:53 | | 9-5 | H 4 | GOOD! FT by STANSBERRY, EDDIE [FB] |
| 13:53 | | 10-5 | H 5 | GOOD! FT by STANSBERRY, EDDIE [FB] |
| 13:21 | | 12-5 | H 7 | GOOD! LAYUP by HEMSLEY, JUSTIN [PNT] |
| 13:07 | GOOD! JUMPER by COCKRELL II, PIERRE | 12-7 | H 5 | |
| 12:39 | | 15-7 | H 8 | GOOD! 3PTR by NG, KAMERON |
| 12:18 | GOOD! LAYUP by FINSTUEN, BROC | 15-9 | H 6 | |
| 11:26 | GOOD! FT by HAMPSHIRE, JAMES | 15-10 | H 5 | |
| 10:48 | GOOD! 3PTR by CHIVICHYAN, GARY | 15-13 | H 2 | |
| 10:23 | | 17-13 | H 4 | GOOD! LAYUP by CARPER, DAWSON [PNT] |
| 09:34 | GOOD! LAYUP by FINSTUEN, BROC [PNT] | 17-15 | H 2 | |
| 09:34 | GOOD! FT by FINSTUEN, BROC | 17-16 | H 1 | |
| 09:21 | | 20-16 | H 4 | GOOD! 3PTR by HEMSLEY, JUSTIN |
| 07:25 | | 22-16 | H 6 | GOOD! LAYUP by RAIMO, ZIGMARS |
| 07:05 | GOOD! LAYUP by MCCRAY, AMARI | 22-18 | H 4 | |
| 06:17 | GOOD! JUMPER by MCCRAY, AMARI | 22-20 | H 2 | |
| 05:43 | GOOD! LAYUP by MOORE, JUSTIN | 22-22 | Т | |
| 05:03 | GOOD! LAYUP by MCCRAY, AMARI | 22-24 | V 2 | |
| 04:48 | | 25-24 | H 1 | GOOD! 3PTR by AVEA, SAMUTA |
| 03:46 | GOOD! 3PTR by BAILEY, JEREMIAH | 25-27 | V 2 | |
| 03:26 | | 28-27 | H 1 | GOOD! 3PTR by BUGGS, DREW |
| 02:52 | GOOD! LAYUP by MCCRAY, AMARI | 28-29 | V 1 | |
| 02:23 | GOOD! LAYUP by MOORE, JUSTIN | 28-31 | V 3 | |
| 02:05 | | 30-31 | V 1 | GOOD! LAYUP by BUGGS, DREW |
| 01:19 | | 33-31 | H 2 | GOOD! 3PTR by STANSBERRY, EDDIE |
| 01:04 | GOOD! LAYUP by FINSTUEN, BROC | 33-33 | т | |
| 00:22 | | 34-33 | H 1 | GOOD! FT by BUGGS, DREW [FB] |
| 00:22 | | 35-33 | H 2 | GOOD! FT by BUGGS, DREW [FB] |

Pacific 33, Hawaii 35

Official Scoring/Possession Reference Chart Pacific vs Hawaii Period 2 November 12, 2019 at Stan Sheriff Center



Period 2

Starters: Pacific: 0 TRIPP, JAHLIL (F); 1 VEREEN, AUSTIN (G); 2 MCCRAY, AMARI (C); 4 JENKINS, DANISS (G); 25 MOORE, JUSTIN (G); Hawaii: 1 BUGGS, DREW (G); 3 STANSBERRY, EDDIE (G); 14 RAIMO, ZIGMARS (F); 32 AVEA, SAMUTA (F); 44 CARPER, DAWSON (C);

| Time | VISITORS: Pacific | Score | Margin | HOME: Hawaii |
|-------|--------------------------------------|-------|--------|------------------------------------|
| 19:44 | GOOD! JUMPER by MCCRAY, AMARI | 35-35 | Т | |
| 18:22 | GOOD! JUMPER by TRIPP, JAHLIL | 35-37 | V 2 | |
| 17:51 | | 37-37 | Т | GOOD! JUMPER by BUGGS, DREW |
| 17:23 | GOOD! JUMPER by MCCRAY, AMARI | 37-39 | V 2 | |
| 17:06 | | 39-39 | Т | GOOD! JUMPER by STANSBERRY, EDDIE |
| 15:45 | GOOD! LAYUP by TRIPP, JAHLIL [PNT] | 39-41 | V 2 | |
| 14:34 | GOOD! 3PTR by MOORE, JUSTIN | 39-44 | V 5 | |
| 14:03 | | 42-44 | V 2 | GOOD! 3PTR by AVEA, SAMUTA |
| 13:00 | GOOD! 3PTR by BAILEY, JEREMIAH | 42-47 | V 5 | |
| 12:28 | GOOD! JUMPER by BAILEY, JEREMIAH | 42-49 | V 7 | |
| 11:00 | | 44-49 | V 5 | GOOD! JUMPER by STANSBERRY, EDDIE |
| 10:38 | GOOD! DUNK by HAMPSHIRE, JAMES [PNT] | 44-51 | V 7 | |
| 10:23 | | 45-51 | V 6 | GOOD! FT by HEMSLEY, JUSTIN |
| 10:23 | | 46-51 | V 5 | GOOD! FT by HEMSLEY, JUSTIN |
| 09:56 | GOOD! 3PTR by FINSTUEN, BROC | 46-54 | V 8 | |
| 09:33 | | 48-54 | V 6 | GOOD! LAYUP by COLINA, MATE |
| 09:06 | GOOD! JUMPER by MCCRAY, AMARI | 48-56 | V 8 | |
| 08:02 | | 50-56 | V 6 | GOOD! JUMPER by STANSBERRY, EDDIE |
| 07:09 | | 52-56 | V 4 | GOOD! LAYUP by COLINA, MATE |
| 06:15 | | 54-56 | V 2 | GOOD! JUMPER by BUGGS, DREW |
| 05:42 | GOOD! FT by FINSTUEN, BROC | 54-57 | V 3 | |
| 05:42 | GOOD! FT by FINSTUEN, BROC | 54-58 | V 4 | |
| 05:00 | GOOD! JUMPER by MCCRAY, AMARI | 54-60 | V 6 | |
| 04:18 | GOOD! FT by JENKINS, DANISS | 54-61 | V 7 | |
| 04:18 | GOOD! FT by JENKINS, DANISS | 54-62 | V 8 | |
| 03:58 | | 57-62 | V 5 | GOOD! 3PTR by STANSBERRY, EDDIE |
| 02:16 | | 60-62 | V 2 | GOOD! 3PTR by AVEA, SAMUTA |
| 01:37 | | 63-62 | H 1 | GOOD! 3PTR by STANSBERRY, EDDIE |
| 01:37 | | 64-62 | H 2 | GOOD! FT by STANSBERRY, EDDIE |
| 01:14 | GOOD! FT by MOORE, JUSTIN | 64-63 | H 1 | |
| 01:14 | GOOD! FT by MOORE, JUSTIN | 64-64 | Т | |
| 00:45 | | 66-64 | H 2 | GOOD! LAYUP by RAIMO, ZIGMARS |
| 00:20 | | 67-64 | H 3 | GOOD! FT by STANSBERRY, EDDIE [FB] |
| 00:20 | | 68-64 | H 4 | GOOD! FT by STANSBERRY, EDDIE [FB] |
| 00:08 | GOOD! 3PTR by BAILEY, JEREMIAH | 68-67 | H1 | |
| 00:07 | | 69-67 | H 2 | GOOD! FT by STANSBERRY, EDDIE [FB] |
| 00:07 | | 70-67 | H 3 | GOOD! FT by STANSBERRY, EDDIE [FB] |
| 00:06 | | 71-67 | H 4 | GOOD! FT by BUGGS, DREW [FB] |
| 00:06 | | 72-67 | H 5 | GOOD! FT by BUGGS, DREW [FB] |

Pacific 67, Hawaii 72

Official Substitutions Log **Pacific vs Hawaii** Period 1 November 12, 2019 at Stan Sheriff Center



| VISITORS: Pacific | Time | Score | HOME: Hawaii |
|--------------------------------|-------|-------|---|
| 0 TRIPP, JAHLIL | | | 1 BUGGS,DREW |
| 1 VEREEN, AUSTIN | | | 3 STANSBERRY, EDDIE |
| 2 MCCRAY, AMARI | | | 14 RAIMO, ZIGMARS |
| 4 JENKINS, DANISS | | | 32 AVEA, SAMUTA |
| 25 MOORE, JUSTIN | | | 44 CARPER, DAWSON |
| | 18:06 | 2-0 | SUB OUT: CARPER, DAWSON |
| | 18:06 | | SUB IN: COLINA, MATE |
| SUB OUT: 0 TRIPP, JAHLIL | 16:43 | 5-1 | |
| SUB IN: 13 BAILEY, JEREMIAH | 16:43 | | |
| | 16:43 | | SUB OUT: RAIMO, ZIGMARS |
| | 16:43 | | SUB IN: HEMSLEY, JUSTIN |
| | 14:49 | 5-5 | SUB OUT: COLINA, MATE |
| | 14:49 | | SUB IN: DA SILVA, BERNARDO |
| SUB OUT: 2 MCCRAY, AMARI | 14:49 | | |
| SUB OUT: 4 JENKINS, DANISS | 14:49 | | |
| SUB OUT: 25 MOORE, JUSTIN | 14:49 | | |
| SUB IN: 3 COCKRELL II,PIERRE | 14:49 | | |
| SUB IN: 11 CHIVICHYAN,GARY | 14:49 | | |
| SUB IN: 33 HAMPSHIRE, JAMES | 14:49 | | |
| SOB IN. 33 HAW SHINE, JAMES | 13:53 | 5-9 | SUB OUT: BUGGS,DREW |
| | 13:53 | 00 | SUB IN: NG.KAMERON |
| SUB OUT: 1 VEREEN,AUSTIN | 13:53 | | SOD IN. NG, KAWEKON |
| SUB IN: 24 FINSTUEN,BROC | 13:53 | | |
| SUB IN. 24 FINSTOEN, BROC | | 0.45 | |
| | 12:05 | 9-15 | SUB OUT: DA SILVA,BERNARDO SUB OUT: HEMSLEY,JUSTIN |
| | 12:05 | | |
| | 12:05 | | SUB IN: RAIMO,ZIGMARS |
| | 12:05 | 0.45 | SUB IN: CARPER, DAWSON |
| | 11:26 | 9-15 | SUB OUT: AVEA, SAMUTA |
| | 11:26 | | SUB IN: BUGGS,DREW |
| | 09:55 | 13-17 | SUB OUT: CARPER, DAWSON |
| | 09:55 | | SUB OUT: NG,KAMERON |
| | 09:55 | | SUB IN: AVEA, SAMUTA |
| | 09:55 | | SUB IN: HEMSLEY, JUSTIN |
| SUB OUT: 33 HAMPSHIRE, JAMES | 09:49 | 13-17 | |
| SUB IN: 2 MCCRAY, AMARI | 09:49 | | |
| SUB OUT: 11 CHIVICHYAN, GARY | 08:59 | 16-20 | |
| SUB IN: 4 JENKINS, DANISS | 08:59 | | |
| | 08:47 | 16-20 | SUB OUT: HEMSLEY, JUSTIN |
| | 08:47 | | SUB IN: COLINA, MATE |
| SUB OUT: 3 COCKRELL II, PIERRE | 08:47 | | |
| SUB IN: 25 MOORE, JUSTIN | 08:47 | | |
| | 05:56 | 20-22 | SUB OUT: RAIMO, ZIGMARS |
| | 05:56 | | SUB OUT: COLINA, MATE |
| | 05:56 | | SUB IN: DA SILVA, BERNARDO |
| | 05:56 | | SUB IN: CARPER, DAWSON |
| SUB OUT: 24 FINSTUEN, BROC | 05:56 | | |
| SUB IN: 1 VEREEN, AUSTIN | 05:56 | | |
| | 05:16 | 22-22 | SUB OUT: CARPER, DAWSON |
| | 05:16 | | SUB IN: RAIMO, ZIGMARS |
| | 02:22 | 31-28 | SUB OUT: DA SILVA, BERNARDO |
| | 02:22 | | SUB OUT: AVEA, SAMUTA |
| | 02:22 | | SUB IN: COLINA,MATE |
| | 02:22 | | SUB IN: NEDD, ZOAR |
| SUB OUT: 2 MCCRAY, AMARI | 02:22 | | |
| SUB IN: 35 FRITZ, SHAQUILLO | 02:22 | | |
| SUB OUT: 4 JENKINS, DANISS | 01:31 | 31-30 | |
| SUB IN: 24 FINSTUEN,BROC | 01:31 | | |
| COD III. ET HINOTOLIN, DICO | 00:22 | 33-34 | SUB OUT: NEDD,ZOAR |
| | 00:22 | | SUB IN: AVEA, SAMUTA |
| SUB OUT: 1 VEREEN,AUSTIN | 00:22 | | SUB IN. AVEA, SAINUTA |
| SUB IN: 11 CHIVICHYAN,GARY | 00:22 | | |
| OUD IN. IT OHIVIOITAN, GAAT | 00.22 | | |

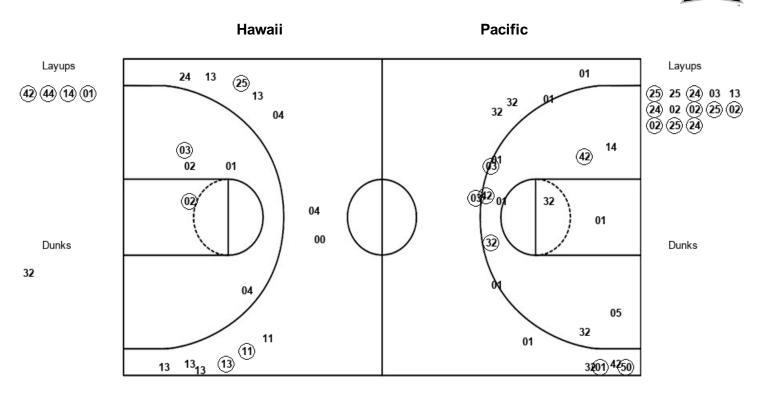
Pacific 33, Hawaii 35

Official Substitutions Log Pacific vs Hawaii Period 2 November 12, 2019 at Stan Sheriff Center



| ORS: Pacific | Time | Score | HOME: Hawaii |
|---------------------------|-------|-------|--------------------------|
| P,JAHLIL | | | 1 BUGGS,DREW |
| EEN,AUSTIN | | | 3 STANSBERRY, EDDIE |
| RAY, AMARI | | | 14 RAIMO, ZIGMARS |
| KINS, DANISS | | | 32 AVEA, SAMUTA |
| ORE, JUSTIN | | | 44 CARPER, DAWSON |
| | 20:00 | - | SUB OUT: COLINA, MATE |
| | 20:00 | | SUB IN: CARPER, DAWSON |
| UT: 11 CHIVICHYAN, GARY | 20:00 | | |
| UT: 13 BAILEY.JEREMIAH | 20:00 | | |
| UT: 24 FINSTUEN,BROC | 20:00 | | |
| UT: 35 FRITZ, SHAQUILLO | 20:00 | | |
| N: 0 TRIPP, JAHLIL | 20:00 | | |
| J: 1 VEREEN, AUSTIN | 20:00 | | |
| 1: 2 MCCRAY, AMARI | 20:00 | | |
| V: 4 JENKINS, DANISS | 20:00 | | |
| A. 4 JENKING, DANIGG | 16:39 | 39-39 | SUB OUT: CARPER, DAWSON |
| | 16:39 | 39-39 | SUB IN: HEMSLEY, JUSTIN |
| | | 41.20 | SOB IN. HEWSLET, JUSTIN |
| | 15:31 | 41-39 | |
| UT: 2 MCCRAY, AMARI | 15:31 | | |
| J: 13 BAILEY, JEREMIAH | 15:31 | | |
| J: 33 HAMPSHIRE, JAMES | 15:31 | | |
| | 13:33 | 44-42 | SUB OUT: BUGGS,DREW |
| | 13:33 | | SUB IN: NG,KAMERON |
| UT: 1 VEREEN,AUSTIN | 13:33 | | |
| N: 24 FINSTUEN, BROC | 13:33 | | |
| | 12:45 | 47-42 | SUB OUT: NG,KAMERON |
| | 12:45 | | SUB IN: BUGGS,DREW |
| UT: 25 MOORE, JUSTIN | 12:45 | | |
| I: 3 COCKRELL II, PIERRE | 12:45 | | |
| UT: 4 JENKINS, DANISS | 11:49 | 49-42 | |
| N: 0 TRIPP, JAHLIL | 11:49 | | |
| UT: 3 COCKRELL II, PIERRE | 10:23 | 51-45 | |
| UT: 13 BAILEY, JEREMIAH | 10:23 | | |
| UT: 33 HAMPSHIRE, JAMES | 10:23 | | |
| N: 2 MCCRAY,AMARI | 10:23 | | |
| N: 4 JENKINS, DANISS | 10:23 | | |
| N: 25 MOORE, JUSTIN | 10:23 | | |
| | 10:23 | | SUB OUT: RAIMO,ZIGMARS |
| | 10:23 | | SUB IN: COLINA,MATE |
| | 08:41 | 56-48 | SUB OUT: HEMSLEY, JUSTIN |
| | 08:41 | 50-48 | SUB IN: RAIMO,ZIGMARS |
| | | FC F2 | SUB IN. RAINO, ZIGIMARS |
| | 06:43 | 56-52 | |
| N: 13 BAILEY, JEREMIAH | 06:43 | 04.54 | |
| | 04:18 | 61-54 | SUB OUT: COLINA, MATE |
| | 04:18 | | SUB IN: HEMSLEY, JUSTIN |
| | 03:25 | 62-57 | SUB OUT: HEMSLEY, JUSTIN |
| | 03:25 | | SUB IN: COLINA, MATE |
| UT: 2 MCCRAY, AMARI | 00:22 | 64-66 | |
| UT: 25 MOORE, JUSTIN | 00:22 | | |
| N: 0 TRIPP, JAHLIL | 00:22 | | |
| N: 33 HAMPSHIRE, JAMES | 00:22 | | |
| UT: 0 TRIPP, JAHLIL | 00:20 | 64-66 | |
| UT: 24 FINSTUEN, BROC | 00:20 | | |
| UT: 33 HAMPSHIRE, JAMES | 00:20 | | |
| J: 2 MCCRAY,AMARI | 00:20 | | |
| N: 11 CHIVICHYAN, GARY | 00:20 | | |
| N: 25 MOORE, JUSTIN | 00:20 | | |
| UT: 2 MCCRAY, AMARI | 00:06 | 67-70 | |
| V: 0 TRIPP, JAHLIL | 00:06 | | |
| UT: 0 TRIPP, JAHLIL | 00:06 | | |
| V: 2 MCCRAY, AMARI | 00:06 | | |
| | 00:08 | | SUB OUT: COLINA, MATE |
| | | | SUB OUT: COLINA.MATE |

Official Shot Chart Pacific vs Hawaii PERIOD 1 Shots November 12, 2019 at Stan Sheriff Center

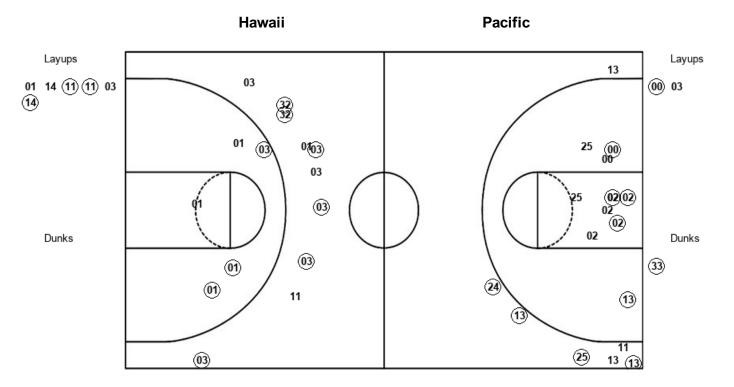


| HAW : Period 1 | Made | Att | Pct |
|-------------------|------|-----|-------|
| Layups | 4 | 4 | 100.0 |
| Dunks | 0 | 1 | 00.0 |
| 2PT Field Goals | 5 | 12 | 41.7 |
| 3PT Field Goals | 6 | 15 | 40.0 |
| Total Field Goals | 11 | 27 | 40.7 |

| UOP : Period 1 | Made | Att | Pct |
|-------------------|------|-----|------|
| Layups | 9 | 13 | 69.2 |
| Dunks | 0 | 0 | 0 |
| 2PT Field Goals | 11 | 19 | 57.9 |
| 3PT Field Goals | 3 | 13 | 23.1 |
| Total Field Goals | 14 | 32 | 43.8 |

Official Shot Chart Pacific vs Hawaii PERIOD 2 Shots November 12, 2019 at Stan Sheriff Center



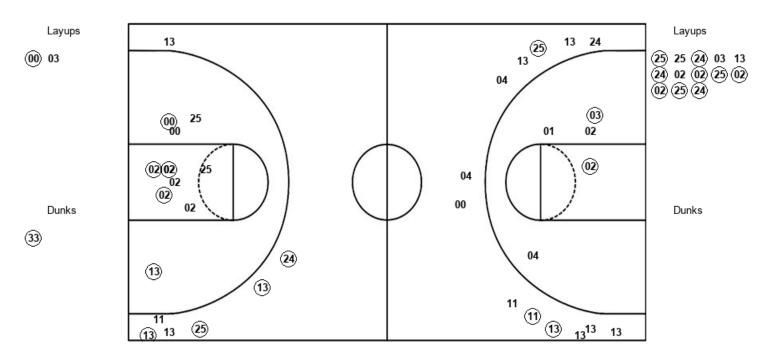


| HAW : Period 2 | Made | Att | Pct |
|-------------------|------|-----|------|
| Layups | 3 | 6 | 50.0 |
| Dunks | 0 | 0 | 0 |
| 2PT Field Goals | 8 | 13 | 61.5 |
| 3PT Field Goals | 4 | 8 | 50.0 |
| Total Field Goals | 12 | 21 | 57.1 |

| UOP : Period 2 | Made | Att | Pct |
|-------------------|------|-----|-------|
| Layups | 1 | 2 | 50.0 |
| Dunks | 1 | 1 | 100.0 |
| 2PT Field Goals | 8 | 15 | 53.3 |
| 3PT Field Goals | 4 | 6 | 66.7 |
| Total Field Goals | 12 | 21 | 57.1 |

Official Shot Chart Pacific vs Hawaii Pacific Team Shots November 12, 2019 at Stan Sheriff Center



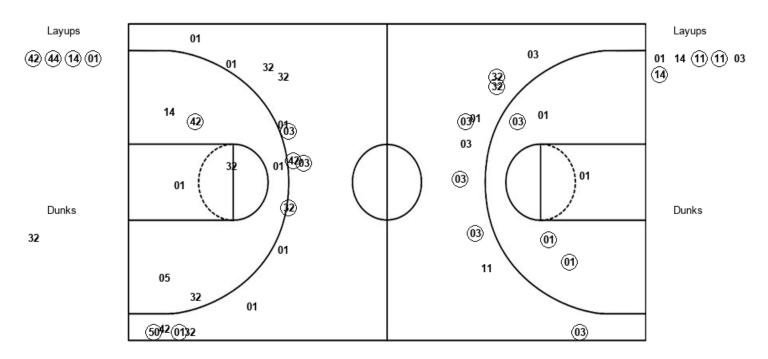


| UOP : Period 1 | Made | Att | Pct |
|-------------------|------|-----|------|
| Layups | 9 | 13 | 69.2 |
| Dunks | 0 | 0 | 0 |
| 2PT Field Goals | 11 | 19 | 57.9 |
| 3PT Field Goals | 3 | 13 | 23.1 |
| Total Field Goals | 14 | 32 | 43.8 |

| UOP : Period 2 | Made | Att | Pct |
|-------------------|------|-----|-------|
| Layups | 1 | 2 | 50.0 |
| Dunks | 1 | 1 | 100.0 |
| 2PT Field Goals | 8 | 15 | 53.3 |
| 3PT Field Goals | 4 | 6 | 66.7 |
| Total Field Goals | 12 | 21 | 57.1 |

Official Shot Chart **Pacific vs Hawaii** Hawaii Team Shots November 12, 2019 at Stan Sheriff Center





| HAW : Period 1 | Made | Att | Pct |
|-------------------|------|-----|-------|
| Layups | 4 | 4 | 100.0 |
| Dunks | 0 | 1 | 00.0 |
| 2PT Field Goals | 5 | 12 | 41.7 |
| 3PT Field Goals | 6 | 15 | 40.0 |
| Total Field Goals | 11 | 27 | 40.7 |

| HAW : Period 2 | Made | Att | Pct |
|-------------------|------|-----|------|
| Layups | 3 | 6 | 50.0 |
| Dunks | 0 | 0 | 0 |
| 2PT Field Goals | 8 | 13 | 61.5 |
| 3PT Field Goals | 4 | 8 | 50.0 |
| Total Field Goals | 12 | 21 | 57.1 |