

March 01, 2020 • Auburn Arena - Auburn

FINAL STATISTICS

Official Box Score Tennessee vs Auburn Game Totals -- Final Statistics March 01, 2020 at Auburn Arena - Auburn



Tennessee 56

| No. | Player | S | Pts | FG | 3FG | FT | OR | DR | TR | PF | Α | ТО | Blk | Stl | Min | +/- |
|-----|-----------------------|---|-----|-------|------|------|----|----|----|----|----|----|-----|-----|-----|-----|
| 00 | DAVIS, RENNIA | F | 22 | 9-18 | 1-4 | 3-4 | 3 | 7 | 10 | 4 | 3 | 3 | 1 | 0 | 37 | 3 |
| 12 | BURRELL, RAE | F | 3 | 1-5 | 0-3 | 1-4 | 0 | 2 | 2 | 1 | 1 | 5 | 0 | 1 | 18 | 7 |
| 13 | MASSENGILL, JAZMINE | G | 5 | 2-7 | 1-3 | 0-0 | 0 | 5 | 5 | 0 | 5 | 1 | 1 | 1 | 38 | 5 |
| 20 | KEY, TAMARI | С | 2 | 1-1 | 0-0 | 0-0 | 3 | 0 | 3 | 3 | 0 | 1 | 0 | 0 | 11 | 7 |
| 21 | BROWN, LOU | F | 9 | 3-6 | 3-6 | 0-0 | 2 | 6 | 8 | 1 | 1 | 0 | 1 | 2 | 32 | 0 |
| 05 | HARRIS, KAMERA | F | 2 | 1-4 | 0-0 | 0-0 | 0 | 2 | 2 | 1 | 1 | 0 | 1 | 0 | 11 | 4 |
| 10 | RENNIE, JESSIE | G | 3 | 1-3 | 1-3 | 0-0 | 0 | 2 | 2 | 1 | 1 | 3 | 0 | 0 | 13 | -9 |
| 11 | KUSHKITUAH, KASIYAHNA | С | 2 | 1-1 | 0-0 | 0-0 | 1 | 5 | 6 | 4 | 0 | 2 | 0 | 0 | 13 | 2 |
| 15 | MCCOY, JAIDEN | F | 2 | 1-1 | 0-0 | 0-0 | 1 | 1 | 2 | 1 | 0 | 1 | 0 | 0 | 10 | -6 |
| 25 | HORSTON, JORDAN | G | 6 | 2-5 | 0-1 | 2-4 | 1 | 3 | 4 | 3 | 1 | 6 | 1 | 1 | 18 | -8 |
| | TEAM | | | | | | 3 | 3 | 6 | 0 | | 2 | | | | |
| | TOTALS | | 56 | 22-51 | 6-20 | 6-12 | 14 | 36 | 50 | 19 | 13 | 24 | 5 | 5 | 200 | |

Shooting By Period

| Period | FG | FG% | 3FG | 3FG% | FT | FT% |
|----------|-------|-------|------|-------|------|-------|
| 1st Qtr | 9-13 | 69% | 5-8 | 63% | 0-2 | 00% |
| 2nd Qtr | 3-10 | 30% | 1-5 | 20% | 2-2 | 100% |
| 3rd Qtr | 7-15 | 47% | 0-3 | 00% | 2-4 | 50% |
| 4th Qtr | 3-13 | 23% | 0-4 | 00% | 2-4 | 50% |
| 1st Half | 12-23 | 52% | 6-13 | 46% | 2-4 | 50% |
| 2nd Half | 10-28 | 36% | 0-7 | 00% | 4-8 | 50% |
| Game | 22-51 | 43.1% | 6-20 | 30.0% | 6-12 | 50.0% |

Deadball Rebounds: 5,0 Last FG: 4th-00:00 Biggest Run: 8-0 Largest lead: By 13 at 2nd-06:15 Technical Fouls: None.

Auburn 55

| No. | Player | S | Pts | FG | 3FG | FT | OR | DR | TR | PF | Α | то | Blk | Stl | Min | +/- |
|-----|-----------------------|---|-----|-------|------|-------|----|----|----|----|---|----|-----|-----|-----|-----|
| 00 | ALEXANDER, DAISA | G | 15 | 5-20 | 0-4 | 5-7 | 0 | 0 | 0 | 3 | 1 | 1 | 0 | 4 | 37 | 0 |
| 01 | BENTON, ROBYN | G | 11 | 3-14 | 1-6 | 4-8 | 0 | 3 | 3 | 3 | 0 | 1 | 0 | 4 | 27 | -20 |
| 10 | WHITE, KIYAE' | F | 6 | 2-3 | 0-0 | 2-2 | 3 | 2 | 5 | 1 | 0 | 0 | 0 | 3 | 29 | 1 |
| 20 | THOMPSON, UNIQUE | F | 6 | 1-3 | 0-0 | 4-4 | 0 | 5 | 5 | 3 | 0 | 1 | 0 | 2 | 28 | -14 |
| 24 | HOWARD, ERIN | F | 8 | 3-6 | 2-4 | 0-0 | 1 | 1 | 2 | 1 | 1 | 2 | 0 | 1 | 32 | 4 |
| 02 | WELLS, SANIA | G | 0 | 0-4 | 0-3 | 0-0 | 0 | 2 | 2 | 0 | 2 | 1 | 0 | 0 | 13 | 14 |
| 03 | HUGHES, ANNIE | G | 7 | 3-4 | 1-2 | 0-0 | 2 | 0 | 2 | 1 | 1 | 0 | 0 | 1 | 19 | 19 |
| 05 | MOORE, BROOKE | G | 0 | 0-5 | 0-3 | 0-0 | 0 | 0 | 0 | 0 | 0 | 0 | 0 | 0 | 11 | -8 |
| 30 | ROBINSON-NWAGWU, MORG | G | 2 | 0-0 | 0-0 | 2-2 | 1 | 0 | 1 | 0 | 0 | 0 | 0 | 0 | 3 | -1 |
| | TEAM | | | | | | 3 | 3 | 6 | 0 | | 0 | | | | |
| | TOTALS | | 55 | 17-59 | 4-22 | 17-23 | 10 | 16 | 26 | 12 | 5 | 6 | 0 | 15 | 200 | |

| Shooting By Pe | riod | | | | | |
|----------------|-------|-------|------|-------|-------|-------|
| Period | FG | FG% | 3FG | 3FG% | FT | FT% |
| 1st Qtr | 5-17 | 29% | 2-5 | 40% | 4-4 | 100% |
| 2nd Qtr | 3-16 | 19% | 0-9 | 00% | 5-8 | 63% |
| 3rd Qtr | 4-14 | 29% | 1-5 | 20% | 2-4 | 50% |
| 4th Qtr | 5-12 | 42% | 1-3 | 33% | 6-7 | 86% |
| 1st Half | 8-33 | 24% | 2-14 | 14% | 9-12 | 75% |
| 2nd Half | 9-26 | 35% | 2-8 | 25% | 8-11 | 73% |
| Game | 17-59 | 28.8% | 4-22 | 18.2% | 17-23 | 73.9% |

Deadball Rebounds: 2,0 .ast FG: 4th-04:14 Biggest Run: 7-0 argest lead: By 0 at 4th-00:03 Technical Fouls: None.

| Game Notes: | Score | 1st | 2nd | 3rd | 4th | тот | Points from | TEN | AUB |
|---|---------------|----------|----------|---------|-----|-----|--------------|-----|-----|
| Officials: Scott Yarbrough, Brian Garland, Angelica Suffren | TEN | 23 | 9 | 16 | 8 | 56 | In the Paint | 30 | 22 |
| Attendance: 2410 | AUB | 16 | 11 | 11 | 17 | 55 | Off Turns | 9 | 22 |
| Start Time: 03:05 PM ET | | | | | | ••• | 2nd Chance | 13 | 14 |
| End Time: 05:14 PM ET | TEN led for 3 | 7:16. AU | B led fo | r 0:00. | | | Fast Break | 12 | 4 |
| Game Duration: 2:09 | Game was ti | | | | | | Bench | 15 | 9 |

Start Time: 03:05 PM ET End Time: 05:14 PM ET Game Duration: 2:09 Conference Game:

Times tied: 2 Lead Changes: 0

Official Box Score Tennessee vs Auburn First Half Statistics Only March 01, 2020 at Auburn Arena - Auburn



Tennessee 32

| No. | Player | S | Pts | FG | 3FG | FT | OR | DR | TR | PF | Α | TO | Blk | Stl | Min | +/- |
|-----|-----------------------|---|-----|-------|------|-----|----|----|----|----|---|----|-----|-----|-----|-----|
| 00 | DAVIS, RENNIA | F | 11 | 4-6 | 1-2 | 2-2 | 1 | 3 | 4 | 1 | 1 | 1 | 1 | 0 | 18 | 5 |
| 05 | HARRIS, KAMERA | F | 2 | 1-2 | 0-0 | 0-0 | 0 | 1 | 1 | 0 | 0 | 0 | 0 | 0 | 6 | 6 |
| 10 | RENNIE, JESSIE | G | 3 | 1-2 | 1-2 | 0-0 | 0 | 2 | 2 | 1 | 1 | 3 | 0 | 0 | 9 | -5 |
| 11 | KUSHKITUAH, KASIYAHNA | С | 0 | 0-0 | 0-0 | 0-0 | 1 | 4 | 5 | 2 | 0 | 1 | 0 | 0 | 6 | 7 |
| 12 | BURRELL, RAE | F | 2 | 1-5 | 0-3 | 0-2 | 0 | 1 | 1 | 1 | 1 | 3 | 0 | 1 | 11 | 10 |
| 13 | MASSENGILL, JAZMINE | G | 5 | 2-4 | 1-2 | 0-0 | 0 | 3 | 3 | 0 | 3 | 0 | 0 | 0 | 18 | 9 |
| 15 | MCCOY, JAIDEN | F | 0 | 0-0 | 0-0 | 0-0 | 1 | 1 | 2 | 1 | 0 | 1 | 0 | 0 | 8 | -11 |
| 20 | KEY, TAMARI | С | 0 | 0-0 | 0-0 | 0-0 | 2 | 0 | 2 | 2 | 0 | 1 | 0 | 0 | 6 | 9 |
| 21 | BROWN, LOU | F | 9 | 3-4 | 3-4 | 0-0 | 0 | 4 | 4 | 0 | 1 | 0 | 1 | 1 | 15 | -1 |
| 25 | HORSTON, JORDAN | G | 0 | 0-0 | 0-0 | 0-0 | 0 | 1 | 1 | 1 | 0 | 3 | 0 | 0 | 4 | -4 |
| | TEAM | | 0 | 0-0 | 0-0 | 0-0 | 0 | 1 | 1 | 0 | 0 | 0 | 0 | 0 | 0 | |
| | TOTALS | | 32 | 12-23 | 6-13 | 2-4 | 5 | 21 | 26 | 9 | 7 | 13 | 2 | 2 | 100 | |

| Shooting By Period Period | FG | FG% | 3FG | 3FG% | FT | FT% |
|-------------------------------------|-------|-------|------|-------|------|-------|
| 1st Qtr | 9-13 | 69% | 5-8 | 63% | 0-2 | 00% |
| 2nd Qtr | 3-10 | 30% | 1-5 | 20% | 2-2 | 100% |
| 1st Half | 12-23 | 52% | 6-13 | 46% | 2-4 | 50% |
| Game | 22-51 | 43.1% | 6-20 | 30.0% | 6-12 | 50.0% |

Deadball Rebounds: 5,0 Last FG Half: TEN 2nd-02:15

Auburn 27

| No. | Player | S | Pts | FG | 3FG | FT | OR | DR | TR | PF | Α | TO | Blk | Stl | Min | +/- |
|-----|-----------------------|---|-----|------|------|------|----|----|----|----|---|----|-----|-----|-----|-----|
| 00 | ALEXANDER, DAISA | G | 5 | 2-9 | 0-2 | 1-2 | 0 | 0 | 0 | 1 | 1 | 0 | 0 | 2 | 17 | -4 |
| 02 | WELLS, SANIA | G | 0 | 0-4 | 0-3 | 0-0 | 0 | 2 | 2 | 0 | 1 | 1 | 0 | 0 | 9 | 7 |
| 03 | HUGHES, ANNIE | G | 2 | 1-2 | 0-1 | 0-0 | 1 | 0 | 1 | 1 | 0 | 0 | 0 | 1 | 9 | 10 |
| 05 | MOORE, BROOKE | G | 0 | 0-3 | 0-1 | 0-0 | 0 | 0 | 0 | 0 | 0 | 0 | 0 | 0 | 7 | -3 |
| 10 | WHITE, KIYAE' | F | 4 | 1-1 | 0-0 | 2-2 | 2 | 0 | 2 | 0 | 0 | 0 | 0 | 3 | 14 | -4 |
| 20 | THOMPSON, UNIQUE | F | 2 | 0-0 | 0-0 | 2-2 | 0 | 2 | 2 | 1 | 0 | 0 | 0 | 1 | 11 | -14 |
| 24 | HOWARD, ERIN | F | 8 | 3-6 | 2-4 | 0-0 | 1 | 0 | 1 | 0 | 0 | 0 | 0 | 1 | 18 | 1 |
| 30 | ROBINSON-NWAGWU, MORG | G | 2 | 0-0 | 0-0 | 2-2 | 1 | 0 | 1 | 0 | 0 | 0 | 0 | 0 | 3 | -1 |
| 01 | BENTON, ROBYN | G | 4 | 1-8 | 0-3 | 2-4 | 0 | 1 | 1 | 2 | 0 | 1 | 0 | 1 | 12 | -17 |
| | TEAM | | 0 | 0-0 | 0-0 | 0-0 | 2 | 2 | 4 | 0 | 0 | 0 | 0 | 0 | 0 | |
| | TOTALS | | 27 | 8-33 | 2-14 | 9-12 | 7 | 7 | 14 | 5 | 2 | 2 | 0 | 9 | 100 | |
| | | | | | | | | | | | | | | | | |

| Shooting By Period Period | FG | FG% | 3FG | 3FG% | FT | FT% |
|-------------------------------------|-------|-------|------|-------|-------|-------|
| 1st Qtr | 5-17 | 29% | 2-5 | 40% | 4-4 | 100% |
| 2nd Qtr | 3-16 | 19% | 0-9 | 00% | 5-8 | 63% |
| 1st Half | 8-33 | 24% | 2-14 | 14% | 9-12 | 75% |
| Game | 17-59 | 28.8% | 4-22 | 18.2% | 17-23 | 73.9% |

Deadball Rebounds: 2,0 Last FG Half: AUB 2nd-01:05

| Game Notes: | Score | 1st | 2nd | 3rd | 4th | TOT | Points from (This Period) | TEN | AUB |
|---|-------|-----|-----|-----|-----|-----|---------------------------|-----|-----|
| Officials: Scott Yarbrough, Brian Garland, Angelica Suffren | TEN | 23 | 9 | 16 | 8 | 56 | In the Paint | 10 | 10 |
| Attendance: 2410 | AUB | 16 | 11 | 11 | 17 | 55 | Off Turns | 3 | 12 |
| Start Time: 03:05 PM ET | | | | | | | 2nd Chance | 5 | 9 |
| End Time: 05:14 PM ET | | | | | | | Fast Break | 4 | 0 |
| Game Duration: 2:09 | | | | | | | Bench | 5 | 4 |

Conference Game;

Official Box Score Tennessee vs Auburn First Quarter Statistics Only March 01, 2020 at Auburn Arena - Auburn



Tennessee 23

| No. | Player | S | Pts | FG | 3FG | FT | OR | DR | TR | PF | Α | TO | Blk | Stl | Min | +/- |
|-----|-----------------------|---|-----|------|-----|-----|----|----|----|----|---|----|-----|-----|-----|-----|
| 00 | DAVIS, RENNIA | F | 7 | 3-4 | 1-2 | 0-0 | 1 | 1 | 2 | 0 | 1 | 0 | 1 | 0 | 10 | 7 |
| 12 | BURRELL, RAE | F | 2 | 1-4 | 0-2 | 0-2 | 0 | 1 | 1 | 0 | 1 | 2 | 0 | 1 | 6 | 5 |
| 13 | MASSENGILL, JAZMINE | G | 2 | 1-1 | 0-0 | 0-0 | 0 | 2 | 2 | 0 | 2 | 0 | 0 | 0 | 8 | 11 |
| 20 | KEY, TAMARI | С | 0 | 0-0 | 0-0 | 0-0 | 2 | 0 | 2 | 1 | 0 | 1 | 0 | 0 | 5 | 9 |
| 21 | BROWN, LOU | F | 9 | 3-3 | 3-3 | 0-0 | 0 | 3 | 3 | 0 | 1 | 0 | 1 | 0 | 10 | 7 |
| 05 | HARRIS, KAMERA | F | 0 | 0-0 | 0-0 | 0-0 | 0 | 0 | 0 | 0 | 0 | 0 | 0 | 0 | 0 | 0 |
| 10 | RENNIE, JESSIE | G | 3 | 1-1 | 1-1 | 0-0 | 0 | 2 | 2 | 1 | 1 | 1 | 0 | 0 | 4 | 2 |
| 11 | KUSHKITUAH, KASIYAHNA | С | 0 | 0-0 | 0-0 | 0-0 | 0 | 0 | 0 | 1 | 0 | 0 | 0 | 0 | 1 | 1 |
| 15 | MCCOY, JAIDEN | F | 0 | 0-0 | 0-0 | 0-0 | 0 | 0 | 0 | 0 | 0 | 0 | 0 | 0 | 5 | -3 |
| 25 | HORSTON, JORDAN | G | 0 | 0-0 | 0-0 | 0-0 | 0 | 1 | 1 | 1 | 0 | 2 | 0 | 0 | 2 | -4 |
| | TEAM | | | | | | 0 | 0 | 0 | 0 | | 0 | | | | |
| | TOTALS | | 23 | 9-13 | 5-8 | 0-2 | 3 | 10 | 13 | 4 | 6 | 6 | 2 | 1 | 50 | |

| Shooting By Period | 50 | 50% | | 0500/ | | FT 0/ | Deadball Rebounds |
|--------------------|-------|-------|------|-------|------|--------------|-------------------|
| Period | FG | FG% | 3FG | 3FG% | FT | FT% | |
| 1st Qtr | 9-13 | 69% | 5-8 | 63% | 0-2 | 00% | |
| 2nd Qtr | 3-10 | 30% | 1-5 | 20% | 2-2 | 100% | |
| 1st Half | 9-13 | 69% | 5-8 | 63% | 0-2 | 00% | |
| 1st Half | 12-23 | 52% | 6-13 | 46% | 2-4 | 50% | |
| Game | 22-51 | 43.1% | 6-20 | 30.0% | 6-12 | 50.0% | |

Auburn 16

| No. | Player | S | Pts | FG | 3FG | FT | OR | DR | TR | PF | Α | TO | Blk | Stl | Min | +/- |
|-----|-----------------------|---|-----|------|-----|-----|----|----|----|----|---|----|-----|-----|-----|-----|
| 00 | ALEXANDER, DAISA | G | 2 | 1-6 | 0-0 | 0-0 | 0 | 0 | 0 | 0 | 1 | 0 | 0 | 2 | 9 | -6 |
| 01 | BENTON, ROBYN | G | 2 | 1-5 | 0-1 | 0-0 | 0 | 0 | 0 | 1 | 0 | 1 | 0 | 0 | 7 | -14 |
| 10 | WHITE, KIYAE' | F | 0 | 0-0 | 0-0 | 0-0 | 0 | 0 | 0 | 0 | 0 | 0 | 0 | 0 | 8 | -6 |
| 20 | THOMPSON, UNIQUE | F | 2 | 0-0 | 0-0 | 2-2 | 0 | 0 | 0 | 1 | 0 | 0 | 0 | 1 | 5 | -8 |
| 24 | HOWARD, ERIN | F | 8 | 3-3 | 2-2 | 0-0 | 0 | 0 | 0 | 0 | 0 | 0 | 0 | 0 | 10 | -7 |
| 02 | WELLS, SANIA | G | 0 | 0-2 | 0-1 | 0-0 | 0 | 1 | 1 | 0 | 1 | 0 | 0 | 0 | 5 | 3 |
| 03 | HUGHES, ANNIE | G | 0 | 0-1 | 0-1 | 0-0 | 0 | 0 | 0 | 1 | 0 | 0 | 0 | 1 | 4 | 5 |
| 05 | MOORE, BROOKE | G | 0 | 0-0 | 0-0 | 0-0 | 0 | 0 | 0 | 0 | 0 | 0 | 0 | 0 | 1 | -1 |
| 30 | ROBINSON-NWAGWU, MORG | G | 2 | 0-0 | 0-0 | 2-2 | 1 | 0 | 1 | 0 | 0 | 0 | 0 | 0 | 1 | -1 |
| | TEAM | | | | | | 1 | 1 | 2 | 0 | | 0 | | | | |
| | TOTALS | | 16 | 5-17 | 2-5 | 4-4 | 2 | 2 | 4 | 3 | 2 | 1 | 0 | 4 | 50 | |

| Shooting By Period | | | | | | |
|--------------------|-------|-------|------|-------|-------|-------|
| Period | FG | FG% | 3FG | 3FG% | FT | FT% |
| 1st Qtr | 5-17 | 29% | 2-5 | 40% | 4-4 | 100% |
| 2nd Qtr | 3-16 | 19% | 0-9 | 00% | 5-8 | 63% |
| 1st Half | 5-17 | 29% | 2-5 | 40% | 4-4 | 100% |
| 1st Half | 8-33 | 24% | 2-14 | 14% | 9-12 | 75% |
| Game | 17-59 | 28.8% | 4-22 | 18.2% | 17-23 | 73.9% |

Deadball Rebounds: 2,0

| Game Notes: | Score | 1st | 2nd | 3rd | 4th | TOT | Points from (This Period) | TEN | AUB |
|---|-------|-----|-----|-----|-----|-----|---------------------------|-----|-----|
| Officials: Scott Yarbrough, Brian Garland, Angelica Suffren | TEN | 23 | 9 | 16 | 8 | 56 | In the Paint | 6 | 4 |
| Attendance: 2410 | AUB | 16 | 11 | 11 | 17 | 55 | Off Turns | 3 | 5 |
| Start Time: 03:05 PM ET | | | | | | | 2nd Chance | 5 | 2 |
| End Time: 05:14 PM ET | | | | | | | Fast Break | 2 | 0 |
| Game Duration: 2:09 Conference Game; | | | | | | | Bench | 3 | 2 |

Official Play-By-Play Tennessee vs Auburn First Quarter March 01, 2020 at Auburn Arena - Auburn



Period 1

Starters: Tennessee: 00 DAVIS,RENNIA (F); 12 BURRELL,RAE (F); 13 MASSENGILL,JAZMINE (G); 20 KEY,TAMARI (C); 21 BROWN,LOU (F); Auburn: 00 ALEXANDER,DAISA (G); 10 WHITE,KIYAE' (F); 20 THOMPSON,UNIQUE (F); 24 HOWARD,ERIN (F); 1 BENTON,ROBYN (G);

| Time | VISITORS: Tennessee | Score | Margin | HOME: Auburn |
|----------------|---|-------|--------|-------------------------------------|
| 09:29 09:29 | BLOCK by BROWN, LOU | | | MISSED LAYUP by ALEXANDER, DAISA |
| 09:29 | BLOCK BY BROWN, LOU | | | REBOUND (OFF) by TEAM |
| 09:26 | | | | MISSED JUMPER by ALEXANDER, DAISA |
| 09:22 | REBOUND (DEF) by DAVIS, RENNIA | | | |
| 09:03 | MISSED 3PTR by DAVIS, RENNIA | | | |
| 09:00 | REBOUND (OFF) by KEY, TAMARI | | | |
| 08:58 | TURNOVER (BADPASS) by KEY, TAMARI | | | |
| 08:58 | | | | STEAL by THOMPSON, UNIQUE |
| 08:37 | | | | TURNOVER (BADPASS) by BENTON, ROBYN |
| 08:37 | STEAL by BURRELL, RAE | | | |
| 08:34 | | | | FOUL (PERSONAL) by BENTON, ROBYN |
| 08:34 | MISSED FT by BURRELL, RAE | | | |
| 08:34 | REBOUND (OFF) by TEAM | | | |
| 08:34 | MISSED FT by BURRELL, RAE | | | |
| 08:32 | REBOUND (OFF) by DAVIS, RENNIA | | | |
| 08:17 | GOOD! 3PTR by BROWN, LOU | 0-3 | V 3 | |
| 08:17 | ASSIST by MASSENGILL, JAZMINE | | | |
| 07:55 | | 2-3 | V 1 | GOOD! JUMPER by BENTON, ROBYN |
| 07:36 | TURNOVER (BADPASS) by BURRELL, RAE | | | |
| 07:36 | | | | STEAL by ALEXANDER, DAISA |
| 07:30 | | | | MISSED LAYUP by ALEXANDER, DAISA |
| 07:27 | REBOUND (DEF) by BURRELL, RAE | | | |
| 07:23 | GOOD! JUMPER by BURRELL, RAE | 2-5 | V 3 | |
| 07:23 | ASSIST by DAVIS, RENNIA | | | |
| 07:09 | | | | MISSED JUMPER by BENTON, ROBYN |
| 07:08 | REBOUND (DEF) by BROWN, LOU | | | |
| 07:08 | | 0.7 | V 5 | FOUL (PERSONAL) by THOMPSON, UNIQUE |
| 06:51 06:51 | GOOD! LAYUP by DAVIS, RENNIA ASSIST by BURRELL, RAE | 2-7 | V D | |
| 06:29 | ASSIST BY BURRELL, RAE | | | MISSED LAYUP by BENTON, ROBYN |
| 06:26 | REBOUND (DEF) by MASSENGILL, JAZMINE | | | MISSED EATOR by BENTON, NOBIN |
| 06:22 | GOOD! JUMPER by DAVIS, RENNIA [FB/PNT] | 2-9 | V 7 | |
| 06:22 | | 20 | | TIMEOUT 30SEC |
| 06:22 | | | | SUB OUT: WHITE, KIYAE' |
| 06:22 | | | | SUB IN: HUGHES, ANNIE |
| 05:51 | | | | MISSED JUMPER by ALEXANDER, DAISA |
| 05:48 | REBOUND (DEF) by MASSENGILL, JAZMINE | | | |
| 05:43 | MISSED LAYUP by BURRELL, RAE | | | |
| 05:39 | REBOUND (OFF) by KEY, TAMARI | | | |
| 05:35 | GOOD! LAYUP by MASSENGILL, JAZMINE [PNT] | 2-11 | V 9 | |
| 05:17 | FOUL (PERSONAL) by KEY, TAMARI | | | |
| 05:17 | SUB OUT: MASSENGILL, JAZMINE | | | |
| 05:17 | SUB OUT: KEY, TAMARI | | | |
| 05:17 | SUB IN: MCCOY, JAIDEN | | | |
| 05:17 | SUB IN: HORSTON, JORDAN | | | |
| 05:17 | | | | SUB OUT: BENTON, ROBYN |
| 05:17 | | | | SUB IN: WELLS, SANIA |
| 05:17 | | 3-11 | V 8 | GOOD! FT by THOMPSON, UNIQUE |
| 05:17 | | 4-11 | V 7 | GOOD! FT by THOMPSON, UNIQUE |
| 05:17 | | | | SUB OUT: THOMPSON, UNIQUE |
| 05:17 | | | | SUB IN: WHITE, KIYAE |
| 05:06 | TURNOVER (BADPASS) by BURRELL, RAE | | | |
| 05:06 | | | | STEAL by ALEXANDER, DAISA |
| 04:52 | | 6-11 | V 5 | GOOD! LAYUP by HOWARD, ERIN [PNT] |
| 04:28 | MISSED 3PTR by BURRELL, RAE | | | |
| 04:25 | | | | REBOUND (DEF) by WELLS, SANIA |
| 04:16 | | | | MISSED 3PTR by HUGHES, ANNIE |
| 04:13 | REBOUND (DEF) by HORSTON, JORDAN | | | |
| 04:08 04:08 | MISSED 3PTR by BURRELL, RAE | | | |
| | | | | REBOUND (DEF) by TEAM |
| 04:08 | SUB OUT: BURRELL, RAE | | | |
| 04:08 | SUB IN: RENNIE, JESSIE | | | |
| 03:44 | | | | MISSED JUMPER by WELLS, SANIA |
| 03:44 03:39 | BLOCK by DAVIS, RENNIA REBOUND (DEF) by RENNIE, JESSIE | | | |
| 03:39 | TURNOVER (BADPASS) by RENNIE, JESSIE | | | |
| 03:23 | TOTATOVEN (BADE ASS) BY REININE, JESSIE | | | STEAL by HUGHES, ANNIE |
| 03:23 | | | | MISSED 3PTR by WELLS, SANIA |
| | | | | |

| Time | VISITORS: Tennessee | Score | Margin | HOME: Auburn |
|-------|--|-------|--------|--|
| 03:07 | FOUL (OFF) by HORSTON, JORDAN | | | |
| 03:07 | TURNOVER (OFFENSIVE) by HORSTON, JORDAN | | | |
| 02:56 | | | | MISSED JUMPER by ALEXANDER, DAISA |
| 02:53 | REBOUND (DEF) by BROWN, LOU | | | |
| 02:51 | TURNOVER (TRAVEL) by HORSTON, JORDAN | | | |
| 02:51 | SUB OUT: HORSTON, JORDAN | | | |
| 02:51 | SUB IN: MASSENGILL, JAZMINE | | | |
| 02:31 | | 9-11 | V 2 | GOOD! 3PTR by HOWARD, ERIN |
| 02:31 | | | | ASSIST by WELLS, SANIA |
| 02:24 | | | | FOUL (PERSONAL) by HUGHES, ANNIE |
| 02:24 | | | | SUB OUT: HUGHES, ANNIE |
| 02:24 | | | | SUB IN: BENTON, ROBYN |
| 02:06 | GOOD! 3PTR by BROWN, LOU | 9-14 | V 5 | |
| 01:57 | | 12-14 | V 2 | GOOD! 3PTR by HOWARD, ERIN |
| 01:57 | | | | ASSIST by ALEXANDER, DAISA |
| 01:40 | GOOD! 3PTR by DAVIS, RENNIA | 12-17 | V 5 | |
| 01:40 | ASSIST by BROWN, LOU | | | |
| 01:30 | | 14-17 | V 3 | GOOD! LAYUP by ALEXANDER, DAISA [PNT] |
| 01:14 | GOOD! 3PTR by BROWN, LOU | 14-20 | V 6 | |
| 01:14 | ASSIST by RENNIE, JESSIE | | | |
| 00:53 | | | | MISSED 3PTR by BENTON, ROBYN |
| 00:49 | REBOUND (DEF) by RENNIE, JESSIE | | | |
| 00:40 | | | | SUB OUT: ALEXANDER, DAISA |
| 00:40 | | | | SUB OUT: WELLS, SANIA |
| 00:40 | | | | SUB OUT: WHITE, KIYAE' |
| 00:40 | | | | SUB IN: MOORE, BROOKE |
| 00:40 | | | | SUB IN: THOMPSON, UNIQUE |
| 00:40 | | | | SUB IN: ROBINSON-NWAGWU, MORGAN |
| 00:40 | SUB OUT: MCCOY, JAIDEN | | | |
| 00:40 | SUB IN: KUSHKITUAH, KASIYAHNA | | | |
| 00:36 | GOOD! 3PTR by RENNIE, JESSIE | 14-23 | V 9 | |
| 00:36 | ASSIST by MASSENGILL, JAZMINE | | | |
| 00:05 | FOUL (PERSONAL) by RENNIE, JESSIE | | | |
| 00:02 | | | | MISSED JUMPER by BENTON, ROBYN |
| 00:01 | | | | REBOUND (OFF) by ROBINSON-NWAGWU, MORGAN |
| 00:01 | FOUL (PERSONAL) by KUSHKITUAH, KASIYAHNA | | | |
| 00:01 | | 15-23 | V 8 | GOOD! FT by ROBINSON-NWAGWU, MORGAN |
| 00:01 | | 16-23 | V 7 | GOOD! FT by ROBINSON-NWAGWU, MORGAN |

Tennessee 23, Auburn 16

| Points from (This Period) | TEN | AUB |
|---------------------------|-----|-----|
| In the Paint | 6 | 4 |
| Off Turns | 3 | 5 |
| 2nd Chance | 5 | 2 |
| Fast Break | 2 | 0 |
| Bench | 3 | 2 |

Official Box Score Tennessee vs Auburn Second Quarter Statistics Only March 01, 2020 at Auburn Arena - Auburn



Tennessee 9

| No. | Player | S | Pts | FG | 3FG | FT | OR | DR | TR | PF | Α | TO | Blk | Stl | Min | +/- |
|-----|-----------------------|---|-----|------|-----|-----|----|----|----|----|---|----|-----|-----|-----|-----|
| 00 | DAVIS, RENNIA | F | 4 | 1-2 | 0-0 | 2-2 | 0 | 2 | 2 | 1 | 0 | 1 | 0 | 0 | 8 | -2 |
| 12 | BURRELL, RAE | F | 0 | 0-1 | 0-1 | 0-0 | 0 | 0 | 0 | 1 | 0 | 1 | 0 | 0 | 5 | 5 |
| 13 | MASSENGILL, JAZMINE | G | 3 | 1-3 | 1-2 | 0-0 | 0 | 1 | 1 | 0 | 1 | 0 | 0 | 0 | 10 | -2 |
| 20 | KEY, TAMARI | С | 0 | 0-0 | 0-0 | 0-0 | 0 | 0 | 0 | 1 | 0 | 0 | 0 | 0 | 1 | 0 |
| 21 | BROWN, LOU | F | 0 | 0-1 | 0-1 | 0-0 | 0 | 1 | 1 | 0 | 0 | 0 | 0 | 1 | 5 | -8 |
| 05 | HARRIS, KAMERA | F | 2 | 1-2 | 0-0 | 0-0 | 0 | 1 | 1 | 0 | 0 | 0 | 0 | 0 | 6 | 6 |
| 10 | RENNIE, JESSIE | G | 0 | 0-1 | 0-1 | 0-0 | 0 | 0 | 0 | 0 | 0 | 2 | 0 | 0 | 5 | -7 |
| 11 | KUSHKITUAH, KASIYAHNA | С | 0 | 0-0 | 0-0 | 0-0 | 1 | 4 | 5 | 1 | 0 | 1 | 0 | 0 | 5 | 6 |
| 15 | MCCOY, JAIDEN | F | 0 | 0-0 | 0-0 | 0-0 | 1 | 1 | 2 | 1 | 0 | 1 | 0 | 0 | 3 | -8 |
| 25 | HORSTON, JORDAN | G | 0 | 0-0 | 0-0 | 0-0 | 0 | 0 | 0 | 0 | 0 | 1 | 0 | 0 | 2 | 0 |
| | TEAM | | | | | | 0 | 1 | 1 | 0 | | 0 | | | | |
| | TOTALS | | 9 | 3-10 | 1-5 | 2-2 | 2 | 11 | 13 | 5 | 1 | 7 | 0 | 1 | 50 | |

| Shooting By Period | | | | | | |
|--------------------|-------|-------|------|-------|------|-------|
| Period | FG | FG% | 3FG | 3FG% | FT | FT% |
| 3rd Qtr | 7-15 | 47% | 0-3 | 00% | 2-4 | 50% |
| 4th Qtr | 3-13 | 23% | 0-4 | 00% | 2-4 | 50% |
| 2nd Half | 3-10 | 30% | 1-5 | 20% | 2-2 | 100% |
| 2nd Half | 10-28 | 36% | 0-7 | 00% | 4-8 | 50% |
| Game | 22-51 | 43.1% | 6-20 | 30.0% | 6-12 | 50.0% |

Deadball Rebounds: 5,0

Auburn 11

| No. | Player | S | Pts | FG | 3FG | FT | OR | DR | TR | PF | Α | TO | Blk | Stl | Min | +/- |
|-----|-----------------------|---|-----|------|-----|-----|----|----|----|----|---|----|-----|-----|-----|-----|
| 00 | ALEXANDER, DAISA | G | 3 | 1-3 | 0-2 | 1-2 | 0 | 0 | 0 | 1 | 0 | 0 | 0 | 0 | 8 | 2 |
| 01 | BENTON, ROBYN | G | 2 | 0-3 | 0-2 | 2-4 | 0 | 1 | 1 | 1 | 0 | 0 | 0 | 1 | 5 | -3 |
| 10 | WHITE, KIYAE' | F | 4 | 1-1 | 0-0 | 2-2 | 2 | 0 | 2 | 0 | 0 | 0 | 0 | 3 | 6 | 2 |
| 20 | THOMPSON, UNIQUE | F | 0 | 0-0 | 0-0 | 0-0 | 0 | 2 | 2 | 0 | 0 | 0 | 0 | 0 | 6 | -6 |
| 24 | HOWARD, ERIN | F | 0 | 0-3 | 0-2 | 0-0 | 1 | 0 | 1 | 0 | 0 | 0 | 0 | 1 | 8 | 8 |
| 02 | WELLS, SANIA | G | 0 | 0-2 | 0-2 | 0-0 | 0 | 1 | 1 | 0 | 0 | 1 | 0 | 0 | 4 | 4 |
| 03 | HUGHES, ANNIE | G | 2 | 1-1 | 0-0 | 0-0 | 1 | 0 | 1 | 0 | 0 | 0 | 0 | 0 | 5 | 5 |
| 05 | MOORE, BROOKE | G | 0 | 0-3 | 0-1 | 0-0 | 0 | 0 | 0 | 0 | 0 | 0 | 0 | 0 | 6 | -2 |
| 30 | ROBINSON-NWAGWU, MORG | G | 0 | 0-0 | 0-0 | 0-0 | 0 | 0 | 0 | 0 | 0 | 0 | 0 | 0 | 2 | 0 |
| | TEAM | | | | | | 1 | 1 | 2 | 0 | | 0 | | | | |
| | TOTALS | | 11 | 3-16 | 0-9 | 5-8 | 5 | 5 | 10 | 2 | 0 | 1 | 0 | 5 | 50 | |

| Shooting By Period | | | | | | |
|--------------------|-------|-------|------|-------|-------|-------|
| Period | FG | FG% | 3FG | 3FG% | FT | FT% |
| 3rd Qtr | 4-14 | 29% | 1-5 | 20% | 2-4 | 50% |
| 4th Qtr | 5-12 | 42% | 1-3 | 33% | 6-7 | 86% |
| 2nd Half | 3-16 | 19% | 0-9 | 00% | 5-8 | 63% |
| 2nd Half | 9-26 | 35% | 2-8 | 25% | 8-11 | 73% |
| Game | 17-59 | 28.8% | 4-22 | 18.2% | 17-23 | 73.9% |

Deadball Rebounds: 2,0

| <u>Game Notes:</u> | Score | 1st | 2nd | 3rd | 4th | TOT | Points from (This Period) | TEN | AUB |
|---|-------|-----|-----|-----|-----|-----|---------------------------|-----|-----|
| Officials: Scott Yarbrough, Brian Garland, Angelica Suffren | TEN | 23 | 9 | 16 | 8 | 56 | In the Paint | 4 | 6 |
| Attendance: 2410 | AUB | 16 | 11 | 11 | 17 | 55 | Off Turns | 0 | 7 |
| Start Time: 03:05 PM ET | | | | | | | 2nd Chance | 0 | 7 |
| End Time: 05:14 PM ET | | | | | | | Fast Break | 2 | 0 |
| Game Duration: 2:09 Conference Game; | | | | | | | Bench | 2 | 2 |

Official Play-By-Play Tennessee vs Auburn Second Quarter March 01, 2020 at Auburn Arena - Auburn



Period 2

Starters: Tennessee: 00 DAVIS,RENNIA (F); 12 BURRELL,RAE (F); 13 MASSENGILL,JAZMINE (G); 20 KEY,TAMARI (C); 21 BROWN,LOU (F); Auburn: 00 ALEXANDER,DAISA (G); 10 WHITE,KIYAE' (F); 20 THOMPSON,UNIQUE (F); 24 HOWARD,ERIN (F); 1 BENTON,ROBYN (G);

| Time | VISITORS: Tennessee | Score | Margin | HOME: Auburn |
|----------------|---|-------|--------------|--|
| 10:00 | SUB OUT: DAVIS, RENNIA | | | |
| 10:00 | SUB OUT: BROWN, LOU | | | |
| 10:00 | SUB IN: HARRIS, KAMERA | | | |
| 10:00 | SUB IN: HORSTON, JORDAN | | | |
| 09:35 | MISSED JUMPER by HARRIS, KAMERA | | | |
| 09:32 | | | | REBOUND (DEF) by THOMPSON, UNIQUE |
| 09:14 | | | | MISSED 3PTR by MOORE, BROOKE |
| 09:11 | | | | REBOUND (OFF) by HOWARD, ERIN |
| 09:01 | | | | MISSED 3PTR by HOWARD, ERIN |
| 08:58 | REBOUND (DEF) by MASSENGILL, JAZMINE | | | |
| 08:33 | TURNOVER (LOSTBALL) by HORSTON, JORDAN | | | |
| 08:33 | | | | STEAL by BENTON, ROBYN |
| 08:07 | | | | MISSED 3PTR by BENTON, ROBYN |
| 08:07 | | | | REBOUND (OFF) by TEAM |
| 08:07 | | | | SUB OUT: HOWARD, ERIN |
| 08:07 | | | | SUB OUT: ROBINSON-NWAGWU, MORGAN |
| 08:07 | | | | SUB IN: ALEXANDER, DAISA |
| 08:07 | | | | SUB IN: WHITE, KIYAE' |
| 08:07 | SUB OUT: RENNIE, JESSIE | | | |
| 08:07 | SUB OUT: HORSTON, JORDAN | | | |
| 08:07 | SUB IN: DAVIS, RENNIA | | | |
| 08:07 | SUB IN: BURRELL, RAE | | | |
| 07:54 | FOUL (PERSONAL) by DAVIS, RENNIA | 17.00 | | |
| 07:54 | | 17-23 | V 6 | GOOD! FT by BENTON, ROBYN |
| 07:54 | | | | MISSED FT by BENTON, ROBYN |
| 07:52 | REBOUND (DEF) by KUSHKITUAH, KASIYAHNA | 17.05 | | |
| 07:31 | GOOD! LAYUP by HARRIS, KAMERA | 17-25 | V 8 | |
| 07:31 | ASSIST by MASSENGILL, JAZMINE | | | |
| 07:11 | | | | MISSED 3PTR by BENTON, ROBYN |
| 07:06 | REBOUND (DEF) by KUSHKITUAH, KASIYAHNA | 17.00 | N/44 | |
| 06:40 | GOOD! 3PTR by MASSENGILL, JAZMINE | 17-28 | V 11 | |
| 06:29 | | | | MISSED JUMPER by MOORE, BROOKE |
| 06:26 | REBOUND (DEF) by KUSHKITUAH, KASIYAHNA | | | |
| 06:15 | | | | FOUL (PERSONAL) by ALEXANDER, DAISA |
| 06:15 | | | | SUB OUT: BENTON, ROBYN |
| 06:15 | | | | SUB OUT: MOORE, BROOKE |
| 06:15 | | | | SUB IN: WELLS, SANIA |
| 06:15 | | 17.00 | V 10 | SUB IN: HUGHES, ANNIE |
| 06:15 06:15 | GOOD! FT by DAVIS, RENNIA | 17-29 | V 12 V 13 | |
| 05:49 | GOOD! FT by DAVIS, RENNIA | 17-30 | V 13 | MISSED 3PTR by ALEXANDER, DAISA |
| 05:45 | REBOUND (DEF) by KUSHKITUAH, KASIYAHNA | | | MISSED SFIR BY ALEXANDER, DAISA |
| 05:40 | MISSED 3PTR by BURRELL, RAE | | | |
| 05:38 | REBOUND (OFF) by KUSHKITUAH, KASIYAHNA | | | |
| 05:38 | | | | |
| 05:38 | TURNOVER (LOSTBALL) by KUSHKITUAH, KASIYAHNA | | | STEAL by WHITE, KIYAE' |
| 05:38 | | | | SUB OUT: WHITE, KIYAE |
| 05:38 | | | | SUB OUT. WHITE, KITAE SUB IN: HOWARD, ERIN |
| 05:16 | | | | MISSED 3PTR by WELLS, SANIA |
| 05:16 | REBOUND (DEF) by HARRIS, KAMERA | | | WISSED OF IT DY WELLS, SANIA |
| 05:02 | MISSED LAYUP by DAVIS, RENNIA | | | |
| 05:02 | FOUL (PERSONAL) by KUSHKITUAH, KASIYAHNA | | | |
| 05:00 | I COL (FENGUINE) BY RUGHRI IUAH, RAGITAHNA | | | |
| 05:00 | | | | SUB OUT: THOMPSON, UNIQUE |
| | | | | |
| 05:00 | | | | SUB IN: WHITE, KIYAE' |
| 05:00 | SUB OUT: KUSHKITUAH, KASIYAHNA SUB IN: KEY, TAMARI | | | |
| 05:00 04:59 | | | | REBOUND (DEF) by TEAM |
| 04:59 | | | | MISSED 3PTR by HOWARD, ERIN |
| | | | | IVIISSED SPIR DY HOWARD, ERIN |
| 04:39 04:39 | REBOUND (DEF) by TEAM | | | |
| | | | | SUB OUT: WELLS, SANIA |
| 04:39 | | | | SUB OUT: HUGHES, ANNIE |
| 04:39 | | | | SUB IN: BENTON, ROBYN |
| 04:39 | | | | SUB IN: MOORE, BROOKE |
| 04:39 | SUB OUT: HARRIS, KAMERA | | | |
| 04:39 | SUB IN: BROWN, LOU | | | |
| 04:21 | MISSED 3PTR by BROWN, LOU | | | |
| 04:18 | | | | REBOUND (DEF) by BENTON, ROBYN MISSED JUMPER by BENTON, ROBYN |
| 04:11 | | | | |

| Time | VISITORS: Tennessee | Score | Margin | HOME: Auburn |
|-------|---|-------|--------|--|
| 04:07 | TURNOVER (BADPASS) by DAVIS, RENNIA | | | |
| 03:53 | FOUL (PERSONAL) by KEY, TAMARI | | | |
| 03:53 | SUB OUT: KEY, TAMARI | | | |
| 03:53 | SUB IN: MCCOY, JAIDEN | | | |
| 03:53 | | 18-30 | V 12 | GOOD! FT by BENTON, ROBYN |
| 03:52 | | | | MISSED FT by BENTON, ROBYN |
| 03:50 | REBOUND (DEF) by BROWN, LOU | | | |
| 03:49 | | | | FOUL (PERSONAL) by BENTON, ROBYN |
| 03:49 | | | | SUB OUT: BENTON, ROBYN |
| 03:49 | | | | SUB IN: HUGHES, ANNIE |
| 03:38 | TURNOVER (BADPASS) by BURRELL, RAE | | | |
| 03:38 | | | | STEAL by HOWARD, ERIN |
| 03:17 | FOUL (PERSONAL) by BURRELL, RAE | | | |
| 03:17 | SUB OUT: BURRELL, RAE | | | |
| 03:17 | SUB IN: RENNIE, JESSIE | | | |
| 03:17 | | 19-30 | V 11 | GOOD! FT by ALEXANDER, DAISA |
| 03:16 | | | | MISSED FT by ALEXANDER, DAISA |
| 03:14 | REBOUND (DEF) by MCCOY, JAIDEN | | | |
| 02:59 | TURNOVER (BADPASS) by RENNIE, JESSIE | | | |
| 02:59 | | | | STEAL by WHITE, KIYAE' |
| 02:52 | | 21-30 | V 9 | GOOD! LAYUP by ALEXANDER, DAISA |
| 02:39 | TURNOVER (TRAVEL) by RENNIE, JESSIE | 2100 | | |
| 02:20 | | | | MISSED JUMPER by MOORE, BROOKE |
| 02:20 | REBOUND (DEF) by DAVIS, RENNIA | | | |
| 02:17 | GOOD! JUMPER by DAVIS, RENNIA [FB/PNT] | 21-32 | V 11 | |
| 02:05 | GOOD! JOWFER BY DAVIS, RENNIA [I D/FIN] | 21-52 | VII | MISSED 3PTR by ALEXANDER, DAISA |
| 02:05 | | | | REBOUND (OFF) by WHITE, KIYAE' |
| 02:05 | FOUL (PERSONAL) by MCCOY, JAIDEN | | | REBOOND (OFF) by WHITE, KITAE |
| 02:05 | FOOL (FERSONAL) by MCCOT, JAIDEN | | | SUB OUT: MOORE, BROOKE |
| 02:05 | | | | SUB OUT. MOORE, BROOKE SUB IN: WELLS, SANIA |
| | | 20.20 | V 10 | |
| 02:05 | | 22-32 | V 9 | GOOD! FT by WHITE, KIYAE' |
| 02:05 | | 23-32 | V 9 | GOOD! FT by WHITE, KIYAE' |
| 01:53 | TURNOVER (LOSTBALL) by MCCOY, JAIDEN | | | |
| 01:53 | | | | STEAL by WHITE, KIYAE' |
| 01:45 | | | | MISSED JUMPER by HOWARD, ERIN |
| 01:41 | | | | REBOUND (OFF) by WHITE, KIYAE' |
| 01:40 | | 25-32 | V 7 | GOOD! LAYUP by WHITE, KIYAE' |
| 01:25 | MISSED 3PTR by RENNIE, JESSIE | | | |
| 01:22 | REBOUND (OFF) by MCCOY, JAIDEN | | | |
| 01:20 | MISSED JUMPER by MASSENGILL, JAZMINE | | | |
| 01:18 | | | | REBOUND (DEF) by WELLS, SANIA |
| 01:09 | | | | MISSED 3PTR by WELLS, SANIA |
| 01:06 | | | | REBOUND (OFF) by HUGHES, ANNIE |
| 01:05 | | 27-32 | V 5 | GOOD! LAYUP by HUGHES, ANNIE |
| 01:05 | TIMEOUT 30SEC | | | |
| 01:05 | | | | SUB OUT: WHITE, KIYAE' |
| 01:05 | | | | SUB IN: THOMPSON, UNIQUE |
| 01:05 | SUB OUT: MCCOY, JAIDEN | | | |
| 01:05 | SUB IN: HARRIS, KAMERA | | | |
| 00:38 | MISSED 3PTR by MASSENGILL, JAZMINE | | | |
| 00:33 | | | | REBOUND (DEF) by THOMPSON, UNIQUE |
| 00:19 | | | | TURNOVER (LOSTBALL) by WELLS, SANIA |
| 00:19 | STEAL by BROWN, LOU | | | |

Tennessee 32, Auburn 27

| Points from (This Period) | TEN | AUB |
|---------------------------|-----|-----|
| In the Paint | 4 | 6 |
| Off Turns | 0 | 7 |
| 2nd Chance | 0 | 7 |
| Fast Break | 2 | 0 |
| Bench | 2 | 2 |

Official Box Score Tennessee vs Auburn Second Half Statistics Only March 01, 2020 at Auburn Arena - Auburn



Tennessee 24

| No. | Player | S | Pts | FG | 3FG | FT | OR | DR | TR | PF | Α | TO | Blk | Stl | Min | +/- |
|-----|-----------------------|---|-----|-------|-----|-----|----|----|----|----|---|----|-----|-----|-----|-----|
| 00 | DAVIS, RENNIA | F | 11 | 5-12 | 0-2 | 1-2 | 2 | 4 | 6 | 3 | 2 | 2 | 0 | 0 | 18 | -2 |
| 05 | HARRIS, KAMERA | F | 0 | 0-2 | 0-0 | 0-0 | 0 | 1 | 1 | 1 | 1 | 0 | 1 | 0 | 5 | -2 |
| 10 | RENNIE, JESSIE | G | 0 | 0-1 | 0-1 | 0-0 | 0 | 0 | 0 | 0 | 0 | 0 | 0 | 0 | 3 | -4 |
| 11 | KUSHKITUAH, KASIYAHNA | С | 2 | 1-1 | 0-0 | 0-0 | 0 | 1 | 1 | 2 | 0 | 1 | 0 | 0 | 8 | -5 |
| 12 | BURRELL, RAE | F | 1 | 0-0 | 0-0 | 1-2 | 0 | 1 | 1 | 0 | 0 | 2 | 0 | 0 | 7 | -3 |
| 13 | MASSENGILL, JAZMINE | G | 0 | 0-3 | 0-1 | 0-0 | 0 | 2 | 2 | 0 | 2 | 1 | 1 | 1 | 20 | -4 |
| 15 | MCCOY, JAIDEN | F | 2 | 1-1 | 0-0 | 0-0 | 0 | 0 | 0 | 0 | 0 | 0 | 0 | 0 | 3 | 5 |
| 20 | KEY, TAMARI | С | 2 | 1-1 | 0-0 | 0-0 | 1 | 0 | 1 | 1 | 0 | 0 | 0 | 0 | 5 | -2 |
| 21 | BROWN, LOU | F | 0 | 0-2 | 0-2 | 0-0 | 2 | 2 | 4 | 1 | 0 | 0 | 0 | 1 | 17 | 1 |
| 25 | HORSTON, JORDAN | G | 6 | 2-5 | 0-1 | 2-4 | 1 | 2 | 3 | 2 | 1 | 3 | 1 | 1 | 14 | -4 |
| | TEAM | | 0 | 0-0 | 0-0 | 0-0 | 3 | 2 | 5 | 0 | 0 | 2 | 0 | 0 | 0 | |
| | TOTALS | | 24 | 10-28 | 0-7 | 4-8 | 9 | 15 | 24 | 10 | 6 | 11 | 3 | 3 | 100 | |

Shooting By Period

| Period | FG | FG% | 3FG | 3FG% | FT | FT% |
|----------|-------|-------|------|-------|------|-------|
| 3rd Qtr | 7-15 | 47% | 0-3 | 00% | 2-4 | 50% |
| 4th Qtr | 3-13 | 23% | 0-4 | 00% | 2-4 | 50% |
| 2nd Half | 10-28 | 36% | 0-7 | 00% | 4-8 | 50% |
| Game | 22-51 | 43.1% | 6-20 | 30.0% | 6-12 | 50.0% |

Deadball Rebounds: 5,0 Last FG Half: TEN 4th-00:00

Auburn 28

| No. | Player | S | Pts | FG | 3FG | FT | OR | DR | TR | PF | Α | TO | Blk | Stl | Min | +/- |
|-----|------------------------|---|-----|------|-----|------|----|----|----|----|---|----|-----|-----|-----|-----|
| 00 | ALEXANDER, DAISA | G | 10 | 3-11 | 0-2 | 4-5 | 0 | 0 | 0 | 2 | 0 | 1 | 0 | 2 | 20 | 4 |
| 02 | WELLS, SANIA | G | 0 | 0-0 | 0-0 | 0-0 | 0 | 0 | 0 | 0 | 1 | 0 | 0 | 0 | 4 | 7 |
| 03 | HUGHES, ANNIE | G | 5 | 2-2 | 1-1 | 0-0 | 1 | 0 | 1 | 0 | 1 | 0 | 0 | 0 | 10 | 9 |
| 05 | MOORE, BROOKE | G | 0 | 0-2 | 0-2 | 0-0 | 0 | 0 | 0 | 0 | 0 | 0 | 0 | 0 | 4 | -5 |
| 10 | WHITE, KIYAE' | F | 2 | 1-2 | 0-0 | 0-0 | 1 | 2 | 3 | 1 | 0 | 0 | 0 | 0 | 15 | 5 |
| 20 | THOMPSON, UNIQUE | F | 4 | 1-3 | 0-0 | 2-2 | 0 | 3 | 3 | 2 | 0 | 1 | 0 | 1 | 17 | 0 |
| 24 | HOWARD, ERIN | F | 0 | 0-0 | 0-0 | 0-0 | 0 | 1 | 1 | 1 | 1 | 2 | 0 | 0 | 15 | 3 |
| 30 | ROBINSON-NWAGWU, MORG/ | G | 0 | 0-0 | 0-0 | 0-0 | 0 | 0 | 0 | 0 | 0 | 0 | 0 | 0 | 0 | 0 |
| 01 | BENTON, ROBYN | G | 7 | 2-6 | 1-3 | 2-4 | 0 | 2 | 2 | 1 | 0 | 0 | 0 | 3 | 16 | -3 |
| | TEAM | | 0 | 0-0 | 0-0 | 0-0 | 1 | 1 | 2 | 0 | 0 | 0 | 0 | 0 | 0 | |
| | TOTALS | | 28 | 9-26 | 2-8 | 8-11 | 3 | 9 | 12 | 7 | 3 | 4 | 0 | 6 | 100 | |

| Shooting By Period Period | FG | FG% | 3FG | 3FG% | FT | FT% |
|-------------------------------------|-------|-------|------|-------|-------|-------|
| 3rd Qtr | 4-14 | 29% | 1-5 | 20% | 2-4 | 50% |
| 4th Qtr | 5-12 | 42% | 1-3 | 33% | 6-7 | 86% |
| 2nd Half | 9-26 | 35% | 2-8 | 25% | 8-11 | 73% |
| Game | 17-59 | 28.8% | 4-22 | 18.2% | 17-23 | 73.9% |

Deadball Rebounds: 2,0 Last FG Half: AUB 4th-04:14

| Game Notes: | Score | 1st | 2nd | 3rd | 4th | TOT | Points from (This Period) | TEN | AUB |
|---|-------|-----|-----|-----|-----|-----|---------------------------|-----|-----|
| Officials: Scott Yarbrough, Brian Garland, Angelica Suffren | TEN | 23 | 9 | 16 | 8 | 56 | In the Paint | 20 | 12 |
| Attendance: 2410 | AUB | 16 | 11 | 11 | 17 | 55 | Off Turns | 6 | 10 |
| Start Time: 03:05 PM ET | | | | | | | 2nd Chance | 8 | 5 |
| End Time: 05:14 PM ET | | | | | | | Fast Break | 8 | 4 |
| Game Duration: 2:09 | | | | | | | Bench | 10 | 5 |
| Conference Game; | | | | | | | | | |

Official Box Score Tennessee vs Auburn Third Quarter Statistics Only March 01, 2020 at Auburn Arena - Auburn



Tennessee 24

| No. | Player | S | Pts | FG | 3FG | FT | OR | DR | TR | PF | Α | TO | Blk | Stl | Min | +/- |
|-----|-----------------------|---|-----|------|-----|-----|----|----|----|----|---|----|-----|-----|-----|-----|
| 00 | DAVIS, RENNIA | F | 9 | 4-7 | 0-1 | 1-2 | 1 | 3 | 4 | 1 | 2 | 1 | 0 | 0 | 10 | 5 |
| 12 | BURRELL, RAE | F | 0 | 0-0 | 0-0 | 0-0 | 0 | 1 | 1 | 0 | 0 | 2 | 0 | 0 | 4 | 1 |
| 13 | MASSENGILL, JAZMINE | G | 0 | 0-1 | 0-1 | 0-0 | 0 | 0 | 0 | 0 | 1 | 1 | 0 | 0 | 10 | 5 |
| 20 | KEY, TAMARI | С | 2 | 1-1 | 0-0 | 0-0 | 0 | 0 | 0 | 1 | 0 | 0 | 0 | 0 | 2 | 2 |
| 21 | BROWN, LOU | F | 0 | 0-0 | 0-0 | 0-0 | 1 | 2 | 3 | 1 | 0 | 0 | 0 | 1 | 10 | 5 |
| 05 | HARRIS, KAMERA | F | 0 | 0-2 | 0-0 | 0-0 | 0 | 1 | 1 | 1 | 1 | 0 | 1 | 0 | 5 | -2 |
| 10 | RENNIE, JESSIE | G | 0 | 0-0 | 0-0 | 0-0 | 0 | 0 | 0 | 0 | 0 | 0 | 0 | 0 | 0 | 0 |
| 11 | KUSHKITUAH, KASIYAHNA | С | 0 | 0-0 | 0-0 | 0-0 | 0 | 0 | 0 | 1 | 0 | 0 | 0 | 0 | 1 | 0 |
| 15 | MCCOY, JAIDEN | F | 2 | 1-1 | 0-0 | 0-0 | 0 | 0 | 0 | 0 | 0 | 0 | 0 | 0 | 3 | 5 |
| 25 | HORSTON, JORDAN | G | 3 | 1-3 | 0-1 | 1-2 | 1 | 1 | 2 | 0 | 1 | 1 | 0 | 1 | 6 | 4 |
| | TEAM | | | | | | 0 | 1 | 1 | 0 | | 1 | | | | |
| | TOTALS | | 16 | 7-15 | 0-3 | 2-4 | 3 | 9 | 12 | 5 | 5 | 6 | 1 | 2 | 50 | |

| Shooting By Period Period | FG | FG% | 3FG | 3FG% | FT | FT% | Deadball Rebounds: 5,0 |
|-------------------------------------|-------|-------|------|-------|------|-------|------------------------|
| 2nd Half | 0-0 | 0% | 0-0 | 0% | 0-0 | 0% | |
| Game | 22-51 | 43.1% | 6-20 | 30.0% | 6-12 | 50.0% | |

Auburn 28

| No. | Player | S | Pts | FG | 3FG | FT | OR | DR | TR | PF | Α | TO | Blk | Stl | Min | +/- |
|-----|-----------------------|---|-----|------|-----|-----|----|----|----|----|---|----|-----|-----|-----|-----|
| 00 | ALEXANDER, DAISA | G | 2 | 1-5 | 0-1 | 0-0 | 0 | 0 | 0 | 1 | 0 | 1 | 0 | 1 | 10 | -5 |
| 01 | BENTON, ROBYN | G | 7 | 2-5 | 1-2 | 2-4 | 0 | 2 | 2 | 0 | 0 | 0 | 0 | 3 | 10 | -5 |
| 10 | WHITE, KIYAE' | F | 0 | 0-1 | 0-0 | 0-0 | 1 | 1 | 2 | 0 | 0 | 0 | 0 | 0 | 6 | 0 |
| 20 | THOMPSON, UNIQUE | F | 2 | 1-1 | 0-0 | 0-0 | 0 | 1 | 1 | 1 | 0 | 1 | 0 | 0 | 10 | -5 |
| 24 | HOWARD, ERIN | F | 0 | 0-0 | 0-0 | 0-0 | 0 | 0 | 0 | 0 | 1 | 1 | 0 | 0 | 10 | -5 |
| 02 | WELLS, SANIA | G | 0 | 0-0 | 0-0 | 0-0 | 0 | 0 | 0 | 0 | 0 | 0 | 0 | 0 | 0 | 0 |
| 03 | HUGHES, ANNIE | G | 0 | 0-0 | 0-0 | 0-0 | 0 | 0 | 0 | 0 | 0 | 0 | 0 | 0 | 0 | 0 |
| 05 | MOORE, BROOKE | G | 0 | 0-2 | 0-2 | 0-0 | 0 | 0 | 0 | 0 | 0 | 0 | 0 | 0 | 4 | -5 |
| 30 | ROBINSON-NWAGWU, MORG | G | 0 | 0-0 | 0-0 | 0-0 | 0 | 0 | 0 | 0 | 0 | 0 | 0 | 0 | 0 | 0 |
| | TEAM | | | | | | 0 | 1 | 1 | 0 | | 0 | | | | |
| | TOTALS | | 11 | 4-14 | 1-5 | 2-4 | 1 | 5 | 6 | 2 | 1 | 3 | 0 | 4 | 50 | |

| Shooting By Period Period | FG | FG% | 3FG | 3FG% | FT | FT% |
|-------------------------------------|-------|-------|------|-------|-------|-------|
| 2nd Half | 0-0 | 0% | 0-0 | 0% | 0-0 | 0% |
| Game | 17-59 | 28.8% | 4-22 | 18.2% | 17-23 | 73.9% |

Deadball Rebounds: 2,0

| Game Notes: | Score | 1st | 2nd | 3rd | 4th | TOT | Points from (This Period) | TEN | AUB |
|---|-------|-----|-----|-----|-----|-----|---------------------------|-----|-----|
| Officials: Scott Yarbrough, Brian Garland, Angelica Suffren | TEN | 23 | 9 | 16 | 8 | 56 | In the Paint | 14 | 6 |
| Attendance: 2410 | AUB | 16 | 11 | 11 | 17 | 55 | Off Turns | 4 | 5 |
| Start Time: 03:05 PM ET | | | | | | | 2nd Chance | 4 | 0 |
| End Time: 05:14 PM ET | | | | | | | Fast Break | 8 | 3 |
| Game Duration: 2:09 | | | | | | | Bench | 5 | 0 |

Game Duration: 2:09 Conference Game;

Official Play-By-Play Tennessee vs Auburn Third Quarter March 01, 2020 at Auburn Arena - Auburn



Period 3

Starters: Tennessee: 00 DAVIS,RENNIA (F); 12 BURRELL,RAE (F); 13 MASSENGILL,JAZMINE (G); 20 KEY,TAMARI (C); 21 BROWN,LOU (F); Auburn: 00 ALEXANDER,DAISA (G); 10 WHITE,KIYAE' (F); 20 THOMPSON,UNIQUE (F); 24 HOWARD,ERIN (F); 1 BENTON,ROBYN (G);

| | VISITORS: Tennessee | Score | Margin | HOME: Auburn |
|-------|--|-------|--------|--|
| 10:00 | | | | SUB OUT: WELLS, SANIA |
| 10:00 | | | | SUB OUT: HUGHES, ANNIE |
| 10:00 | | | | SUB IN: BENTON, ROBYN |
| 10:00 | SUB OUT: HARRIS, KAMERA | | | SUB IN: WHITE, KIYAE' |
| | SUB OUT: RENNIE, JESSIE | | | |
| | SUB IN: BURRELL, RAE | | | |
| | SUB IN: KEY, TAMARI | | | |
| | MISSED 3PTR by DAVIS, RENNIA | | | |
| 09:33 | | | | REBOUND (DEF) by WHITE, KIYAE' |
| 09:08 | | | | MISSED JUMPER by ALEXANDER, DAISA |
| 09:05 | REBOUND (DEF) by BURRELL, RAE | | | |
| 08:46 | GOOD! LAYUP by KEY, TAMARI | 27-34 | V 7 | |
| 08:46 | ASSIST by DAVIS, RENNIA | | | |
| | FOUL (PERSONAL) by KEY, TAMARI | | | |
| | SUB OUT: KEY, TAMARI | | | |
| | SUB IN: KUSHKITUAH, KASIYAHNA | | | |
| 08:18 | | | | MISSED LAYUP by ALEXANDER, DAISA |
| | REBOUND (DEF) by DAVIS, RENNIA | | | |
| | TURNOVER (SHOTCLOCK) by TEAM FOUL (PERSONAL) by KUSHKITUAH, KASIYAHNA | | | |
| 07:32 | TOOL (TENSONAL) BY RUSHINT DAR, MOTARINA | | | FOUL (UNSPORTSMANLIKE) by THOMPSON, UNIQUE |
| 07:32 | | | | TURNOVER (OFFENSIVE) by THOMPSON, UNIQUE |
| | GOOD! FT by DAVIS, RENNIA [FB] | 27-35 | V 8 | |
| | MISSED FT by DAVIS, RENNIA | | | |
| | REBOUND (OFF) by TEAM | | | |
| | SUB OUT: KUSHKITUAH, KASIYAHNA | | | |
| 07:31 | SUB IN: HARRIS, KAMERA | | | |
| 07:16 | GOOD! LAYUP by DAVIS, RENNIA | 27-37 | V 10 | |
| 06:54 | | 29-37 | V 8 | GOOD! LAYUP by THOMPSON, UNIQUE |
| 06:40 | MISSED JUMPER by HARRIS, KAMERA | | | |
| 06:37 | | | | REBOUND (DEF) by BENTON, ROBYN |
| 06:32 | | | | MISSED JUMPER by ALEXANDER, DAISA |
| 06:32 | REBOUND (DEF) by TEAM | | | |
| | TURNOVER (BADPASS) by BURRELL, RAE | | | |
| 06:21 | | | | STEAL by ALEXANDER, DAISA |
| 06:15 | | 31-37 | V 6 | GOOD! LAYUP by ALEXANDER, DAISA [FB] |
| | TURNOVER (BADPASS) by BURRELL, RAE | | | |
| | SUB OUT: BURRELL, RAE | | | |
| 05:47 | SUB IN: HORSTON, JORDAN | 34-37 | V 3 | GOOD! 3PTR by BENTON, ROBYN |
| 05:41 | | 04.01 | 10 | ASSIST by HOWARD, ERIN |
| | TURNOVER (LOSTBALL) by MASSENGILL, JAZMINE | | | |
| 05:32 | ······································ | | | STEAL by BENTON, ROBYN |
| 05:27 | | | | MISSED LAYUP by BENTON, ROBYN |
| 05:23 | | | | REBOUND (OFF) by WHITE, KIYAE' |
| 05:22 | | | | MISSED LAYUP by WHITE, KIYAE' |
| 05:22 | BLOCK by HARRIS, KAMERA | | | |
| 05:17 | REBOUND (DEF) by HARRIS, KAMERA | | | |
| 05:15 | GOOD! LAYUP by DAVIS, RENNIA [FB] | 34-39 | V 5 | |
| | ASSIST by HARRIS, KAMERA | | | |
| 04:57 | | 36-39 | V 3 | GOOD! LAYUP by BENTON, ROBYN |
| | MISSED LAYUP by HARRIS, KAMERA | | | |
| 04:36 | | | | REBOUND (DEF) by THOMPSON, UNIQUE |
| 04:32 | | | | TURNOVER (BADPASS) by ALEXANDER, DAISA |
| | STEAL by BROWN, LOU | 00.44 | N/F | |
| | GOOD! LAYUP by DAVIS, RENNIA [FB] | 36-41 | V 5 | |
| | ASSIST by MASSENGILL, JAZMINE | | | |
| 04:02 | FOUL (PERSONAL) by DAVIS, RENNIA | | | |
| 04:02 | | | | SUB OUT: WHITE, KIYAE' |
| 04:01 | | | | SUB IN: MOORE, BROOKE |
| 03:48 | | | | TURNOVER (LOSTBALL) by HOWARD, ERIN |
| | STEAL by HORSTON, JORDAN | | | |
| 03:46 | | | | FOUL (PERSONAL) by ALEXANDER, DAISA |
| | GOOD! FT by HORSTON, JORDAN [FB] | 36-42 | V 6 | |
| | MISSED FT by HORSTON, JORDAN | | | |
| 03:45 | · · · · · · | | | REBOUND (DEF) by TEAM |
| | FOUL (PERSONAL) by BROWN, LOU | | | |
| 03:31 | | | | MISSED FT by BENTON, ROBYN |

| Time | VISITORS: Tennessee | Score | Margin | HOME: Auburn |
|-------|--|-------|--------|---------------------------------|
| 03:31 | | | | REBOUND (OFF) by TEAM |
| 03:31 | | 37-42 | V 5 | GOOD! FT by BENTON, ROBYN |
| 03:03 | MISSED JUMPER by DAVIS, RENNIA | | | |
| 03:00 | REBOUND (OFF) by HORSTON, JORDAN | | | |
| 03:00 | MISSED JUMPER by HORSTON, JORDAN | | | |
| 03:00 | | | | REBOUND (DEF) by BENTON, ROBYN |
| 03:00 | FOUL (PERSONAL) by HARRIS, KAMERA | | | |
| 03:00 | SUB OUT: HARRIS, KAMERA | | | |
| 03:00 | SUB IN: MCCOY, JAIDEN | | | |
| 03:00 | | | | MISSED FT by BENTON, ROBYN |
| 03:00 | | | | REBOUND (OFF) by TEAM |
| 03:00 | | 38-42 | V 4 | GOOD! FT by BENTON, ROBYN [FB] |
| 02:56 | TURNOVER (BADPASS) by DAVIS, RENNIA | | | |
| 02:56 | | | | STEAL by BENTON, ROBYN |
| 02:49 | | | | MISSED JUMPER by BENTON, ROBYN |
| 02:45 | REBOUND (DEF) by BROWN, LOU | | | |
| 02:31 | TURNOVER (LOSTBALL) by HORSTON, JORDAN | | | |
| 02:31 | | | | STEAL by BENTON, ROBYN |
| 02:16 | | | | MISSED 3PTR by MOORE, BROOKE |
| 02:13 | REBOUND (DEF) by HORSTON, JORDAN | | | |
| 01:55 | GOOD! LAYUP by MCCOY, JAIDEN | 38-44 | V 6 | |
| 01:55 | ASSIST by HORSTON, JORDAN | | | |
| 01:42 | | | | MISSED 3PTR by ALEXANDER, DAISA |
| 01:38 | REBOUND (DEF) by DAVIS, RENNIA | | | |
| 01:37 | GOOD! LAYUP by HORSTON, JORDAN [FB] | 38-46 | V 8 | |
| 01:37 | ASSIST by DAVIS, RENNIA | | | |
| 01:05 | | | | MISSED 3PTR by MOORE, BROOKE |
| 01:01 | REBOUND (DEF) by DAVIS, RENNIA | | | |
| 00:54 | MISSED 3PTR by HORSTON, JORDAN | | | |
| 00:51 | REBOUND (OFF) by BROWN, LOU | | | |
| 00:41 | MISSED LAYUP by DAVIS, RENNIA | | | |
| 00:36 | REBOUND (OFF) by DAVIS, RENNIA | | | |
| 00:35 | GOOD! LAYUP by DAVIS, RENNIA | 38-48 | V 10 | |
| 00:19 | | | | MISSED 3PTR by BENTON, ROBYN |
| 00:16 | REBOUND (DEF) by BROWN, LOU | | | |
| 00:02 | MISSED 3PTR by MASSENGILL, JAZMINE | | | |
| 00:00 | REBOUND (OFF) by TEAM | | | |

Tennessee 48, Auburn 38

| Points from (This Period) | TEN | AUB |
|---------------------------|-----|-----|
| In the Paint | 14 | 6 |
| Off Turns | 4 | 5 |
| 2nd Chance | 4 | 0 |
| Fast Break | 8 | 3 |
| Bench | 5 | 0 |

Official Box Score Tennessee vs Auburn Fourth Quarter Statistics Only March 01, 2020 at Auburn Arena - Auburn



Tennessee 8

| No. | Player | S | Pts | FG | 3FG | FT | OR | DR | TR | PF | Α | TO | Blk | Stl | Min | +/- |
|-----|-----------------------|---|-----|------|-----|-----|----|----|----|----|---|----|-----|-----|-----|-----|
| 00 | DAVIS, RENNIA | F | 2 | 1-5 | 0-1 | 0-0 | 1 | 1 | 2 | 2 | 0 | 1 | 0 | 0 | 8 | -7 |
| 12 | BURRELL, RAE | F | 1 | 0-0 | 0-0 | 1-2 | 0 | 0 | 0 | 0 | 0 | 0 | 0 | 0 | 3 | -4 |
| 13 | MASSENGILL, JAZMINE | G | 0 | 0-2 | 0-0 | 0-0 | 0 | 2 | 2 | 0 | 1 | 0 | 1 | 1 | 10 | -9 |
| 20 | KEY, TAMARI | С | 0 | 0-0 | 0-0 | 0-0 | 1 | 0 | 1 | 0 | 0 | 0 | 0 | 0 | 3 | -4 |
| 21 | BROWN, LOU | F | 0 | 0-2 | 0-2 | 0-0 | 1 | 0 | 1 | 0 | 0 | 0 | 0 | 0 | 7 | -4 |
| 05 | HARRIS, KAMERA | F | 0 | 0-0 | 0-0 | 0-0 | 0 | 0 | 0 | 0 | 0 | 0 | 0 | 0 | 0 | 0 |
| 10 | RENNIE, JESSIE | G | 0 | 0-1 | 0-1 | 0-0 | 0 | 0 | 0 | 0 | 0 | 0 | 0 | 0 | 3 | -4 |
| 11 | KUSHKITUAH, KASIYAHNA | С | 2 | 1-1 | 0-0 | 0-0 | 0 | 1 | 1 | 1 | 0 | 1 | 0 | 0 | 7 | -5 |
| 15 | MCCOY, JAIDEN | F | 0 | 0-0 | 0-0 | 0-0 | 0 | 0 | 0 | 0 | 0 | 0 | 0 | 0 | 0 | 0 |
| 25 | HORSTON, JORDAN | G | 3 | 1-2 | 0-0 | 1-2 | 0 | 1 | 1 | 2 | 0 | 2 | 1 | 0 | 8 | -8 |
| | TEAM | | | | | | 3 | 1 | 4 | 0 | | 1 | | | | |
| | TOTALS | | 8 | 3-13 | 0-4 | 2-4 | 6 | 6 | 12 | 5 | 1 | 5 | 2 | 1 | 50 | |
| | | | | | | | | | | | | | | | | |

| Shooting By Period Period | FG | FG% | 3FG | 3FG% | FT | FT% | Deadball Rebounds: 5,0 |
|-------------------------------------|-------|-------|------|-------|------|-------|------------------------|
| Game | 22-51 | 43.1% | 6-20 | 30.0% | 6-12 | 50.0% | |

Auburn 17

| No. | Player | S | Pts | FG | 3FG | FT | OR | DR | TR | PF | Α | TO | Blk | Stl | Min | +/- |
|-----|-----------------------|---|-----|------|-----|-----|----|----|----|----|---|----|-----|-----|-----|-----|
| 00 | ALEXANDER, DAISA | G | 8 | 2-6 | 0-1 | 4-5 | 0 | 0 | 0 | 1 | 0 | 0 | 0 | 1 | 10 | 9 |
| 01 | BENTON, ROBYN | G | 0 | 0-1 | 0-1 | 0-0 | 0 | 0 | 0 | 1 | 0 | 0 | 0 | 0 | 6 | 2 |
| 10 | WHITE, KIYAE' | F | 2 | 1-1 | 0-0 | 0-0 | 0 | 1 | 1 | 1 | 0 | 0 | 0 | 0 | 9 | 5 |
| 20 | THOMPSON, UNIQUE | F | 2 | 0-2 | 0-0 | 2-2 | 0 | 2 | 2 | 1 | 0 | 0 | 0 | 1 | 7 | 5 |
| 24 | HOWARD, ERIN | F | 0 | 0-0 | 0-0 | 0-0 | 0 | 1 | 1 | 1 | 0 | 1 | 0 | 0 | 5 | 8 |
| 02 | WELLS, SANIA | G | 0 | 0-0 | 0-0 | 0-0 | 0 | 0 | 0 | 0 | 1 | 0 | 0 | 0 | 4 | 7 |
| 03 | HUGHES, ANNIE | G | 5 | 2-2 | 1-1 | 0-0 | 1 | 0 | 1 | 0 | 1 | 0 | 0 | 0 | 10 | 9 |
| 05 | MOORE, BROOKE | G | 0 | 0-0 | 0-0 | 0-0 | 0 | 0 | 0 | 0 | 0 | 0 | 0 | 0 | 0 | 0 |
| 30 | ROBINSON-NWAGWU, MORG | G | 0 | 0-0 | 0-0 | 0-0 | 0 | 0 | 0 | 0 | 0 | 0 | 0 | 0 | 0 | 0 |
| | TEAM | | | | | | 1 | 0 | 1 | 0 | | 0 | | | | |
| | TOTALS | | 17 | 5-12 | 1-3 | 6-7 | 2 | 4 | 6 | 5 | 2 | 1 | 0 | 2 | 50 | |
| | | | | | | | | | | | | | | | | |

| Shooting By Period Period | FG | FG% | 3FG | 3FG% | FT | FT% | Deadball Rebounds: 2,0 |
|-------------------------------------|-------|-------|------|-------|-------|-------|------------------------|
| Game | 17-59 | 28.8% | 4-22 | 18.2% | 17-23 | 73.9% | |

| Game Notes: | Score | 1st | 2nd | 3rd | 4th | TOT | Points from (This Period) | TEN | AUB |
|---|-------|-----|-----|-----|-----|-----|---------------------------|-----|-----|
| Officials: Scott Yarbrough, Brian Garland, Angelica Suffren | TEN | 23 | 9 | 16 | 8 | 56 | In the Paint | 6 | 6 |
| Attendance: 2410 | AUB | 16 | 11 | 11 | 17 | 55 | Off Turns | 2 | 5 |
| Start Time: 03:05 PM ET | | | | | | | 2nd Chance | 4 | 5 |
| End Time: 05:14 PM ET | | | | | | | Fast Break | 0 | 1 |
| Game Duration: 2:09 Conference Game; | | | | | | | Bench | 5 | 5 |

Official Play-By-Play Tennessee vs Auburn Fourth Quarter March 01, 2020 at Auburn Arena - Auburn



Period 4

Starters: Tennessee: 00 DAVIS,RENNIA (F); 12 BURRELL,RAE (F); 13 MASSENGILL,JAZMINE (G); 20 KEY,TAMARI (C); 21 BROWN,LOU (F); Auburn: 00 ALEXANDER,DAISA (G); 10 WHITE,KIYAE' (F); 20 THOMPSON,UNIQUE (F); 24 HOWARD,ERIN (F); 1 BENTON,ROBYN (G);

| HOME: Aubi | Margin | Score | VISITORS: Tennessee | Time |
|---|--------|-------|--|-------|
| SUB OUT: BENTON, RO | | | | 10:00 |
| SUB OUT: MOORE, BRO | | | | 10:00 |
| SUB OUT: THOMPSON, UNI | | | | 10:00 |
| SUB IN: WELLS, SA | | | | 10:00 |
| SUB IN: HUGHES, AN | | | | 10:00 |
| SUB IN: WHITE, KI | | | SUB OUT: DAVIS, RENNIA | 10:00 |
| | | | SUB OUT. DAVIS, REINIA SUB IN: RENNIE, JESSIE | 10:00 |
| | | | SUB OUT: MASSENGILL, JAZMINE | 10:00 |
| | | | SUB IN: KEY, TAMARI | 10:00 |
| | | | SUB OUT: MCCOY, JAIDEN | 09:58 |
| | | | SUB IN: MASSENGILL, JAZMINE | 09:58 |
| | | | MISSED JUMPER by HORSTON, JORDAN | 09:46 |
| REBOUND (DEF) by WHITE, KI | | | | 09:42 |
| GOOD! JUMPER by ALEXANDER, DA | V 8 | 40-48 | | 09:18 |
| | | | MISSED 3PTR by BROWN, LOU | 08:52 |
| | | | REBOUND (OFF) by TEAM | 08:52 |
| | | | MISSED 3PTR by RENNIE, JESSIE | 08:32 |
| | | | REBOUND (OFF) by KEY, TAMARI | 08:28 |
| | | | SUB OUT: BROWN, LOU | 08:24 |
| | | | SUB IN: DAVIS, RENNIA | 08:24 |
| | | | MISSED JUMPER by DAVIS, RENNIA | 08:13 |
| REBOUND (DEF) by HOWARD, E | | | | 08:08 |
| GOOD! LAYUP by ALEXANDER, DA | V 6 | 42-48 | | 08:03 |
| | | | FOUL (OFF) by HORSTON, JORDAN | 07:54 |
| | | | TURNOVER (OFFENSIVE) by HORSTON, JORDAN | 07:54 |
| TURNOVER (BADPASS) by HOWARD, E | | | | 07:42 |
| | | | STEAL by MASSENGILL, JAZMINE | 07:42 |
| | | | MISSED LAYUP by MASSENGILL, JAZMINE | 07:37 |
| | | | REBOUND (OFF) by DAVIS, RENNIA | 07:34 |
| | V 8 | 42-50 | GOOD! LAYUP by DAVIS, RENNIA | 07:33 |
| MISSED 3PTR by ALEXANDER, DA | | | | 07:18 |
| REBOUND (OFF) by HUGHES, AN | V 6 | 44.50 | | 07:15 |
| GOOD! LAYUP by WHITE, KI | VO | 44-50 | | 07:14 |
| ASSIST by HUGHES, AN | | | | 07:14 |
| STEAL by ALEXANDER, DA | | | TURNOVER (BADPASS) by DAVIS, RENNIA | 06:46 |
| MISSED LAYUP by ALEXANDER, DA | | | | 06:42 |
| | | | BLOCK by MASSENGILL, JAZMINE | 06:42 |
| REBOUND (OFF) by TI | | | | 06:42 |
| SUB OUT: HOWARD, E | | | | 06:42 |
| SUB IN: THOMPSON, UNI | | | | 06:42 |
| | | | SUB OUT: RENNIE, JESSIE | 06:42 |
| | | | SUB OUT: KEY, TAMARI | 06:42 |
| | | | SUB IN: KUSHKITUAH, KASIYAHNA | 06:42 |
| | | | SUB IN: BURRELL, RAE | 06:42 |
| GOOD! 3PTR by HUGHES, AN | V 3 | 47-50 | | 06:37 |
| ASSIST by WELLS, SA | | | | 06:37 |
| | | | MISSED 3PTR by DAVIS, RENNIA | 06:10 |
| | | | REBOUND (OFF) by TEAM | 06:07 |
| | | | MISSED LAYUP by DAVIS, RENNIA | 05:50 |
| | | | REBOUND (OFF) by TEAM | 05:47 |
| | | | SUB OUT: HORSTON, JORDAN | 05:47 |
| | | | SUB IN: BROWN, LOU | 05:47 |
| SUB OUT: WELLS, SA | | | | 05:47 |
| SUB IN: BENTON, RO | | | | 05:47 |
| FOUL (PERSONAL) by WHITE, KI | | | | 05:34 |
| | | | MISSED FT by BURRELL, RAE | 05:34 |
| | | | REBOUND (OFF) by TEAM | 05:34 |
| | V 4 | 47-51 | GOOD! FT by BURRELL, RAE | 05:34 |
| MISSED JUMPER by THOMPSON, UNI | | | | 05:07 |
| | | | REBOUND (DEF) by TEAM | 05:05 |
| | | | | 04:55 |
| | | | MISSED JUMPER by DAVIS, RENNIA | 04:42 |
| REBOUND (DEF) by THOMPSON, UNIO GOOD! JUMPER by HUGHES, ANNIE [F | V 2 | 49-51 | | 04:38 |
| GOOD: JOINIER BY HUGHES, ANNIE [| V 2 | 49-01 | TURNOVER (SHOTCLOCK) by TEAM | 04:14 |
| | | | SUB OUT: BURRELL, RAE | 03:40 |
| | | | SUB IN: HORSTON, JORDAN | 03:40 |
| | | | FOUL (PERSONAL) by KUSHKITUAH, KASIYAHNA | 03:19 |

| Time | VISITORS: Tennessee | Score | Margin | HOME: Auburn |
|-------|--|-------|--------|--|
| 03:19 | | 50-51 | V 1 | GOOD! FT by THOMPSON, UNIQUE |
| 03:19 | | 51-51 | Т | GOOD! FT by THOMPSON, UNIQUE |
| 02:52 | TURNOVER (LOSTBALL) by KUSHKITUAH, KASIYAHNA | | | |
| 02:52 | | | | STEAL by THOMPSON, UNIQUE |
| 02:32 | | | | MISSED JUMPER by ALEXANDER, DAISA |
| 02:29 | REBOUND (DEF) by DAVIS, RENNIA | | | |
| 02:21 | GOOD! LAYUP by KUSHKITUAH, KASIYAHNA [PNT] | 51-53 | V 2 | |
| 02:21 | ASSIST by MASSENGILL, JAZMINE | | | |
| 02:01 | | | | TIMEOUT 30SEC |
| 02:01 | | | | SUB OUT: WHITE, KIYAE' |
| 02:01 | | | | SUB IN: HOWARD, ERIN |
| 01:50 | | | | MISSED JUMPER by ALEXANDER, DAISA |
| 01:50 | BLOCK by HORSTON, JORDAN | | | · · · · · · · · · · · · · · · · · · · |
| 01:47 | REBOUND (DEF) by HORSTON, JORDAN | | | |
| 01:47 | TURNOVER (BADPASS) by HORSTON, JORDAN | | | |
| 01:30 | | | | MISSED LAYUP by THOMPSON, UNIQUE |
| 01:26 | REBOUND (DEF) by KUSHKITUAH, KASIYAHNA | | | ······································ |
| 01:19 | MISSED LAYUP by MASSENGILL, JAZMINE | | | |
| 01:16 | | | | REBOUND (DEF) by THOMPSON, UNIQUE |
| 01:09 | | | | MISSED 3PTR by BENTON, ROBYN |
| 01:05 | REBOUND (DEF) by MASSENGILL, JAZMINE | | | |
| 00:40 | NEBOOND (DEI) BY MAGGENGIEL, SAZMINE | | | FOUL (PERSONAL) by HOWARD, ERIN |
| 00:40 | | | | SUB OUT: HOWARD, ERIN |
| 00:40 | | | | SUB IN: WHITE, KIYAE |
| 00:40 | MISSED 3PTR by BROWN, LOU | | | SOB IN. WHITE, KITAL |
| 00:20 | TIMEOUT 30SEC | | | |
| 00:18 | REBOUND (OFF) by BROWN, LOU | | | |
| 00:17 | REBOUND (OFF) by BROWN, LOO | | | |
| 00:14 | | | | FOUL (PERSONAL) by ALEXANDER, DAISA |
| | | | | FOUL (PERSONAL) by BENTON, ROBYN |
| 00:13 | SUB OUT: KUSHKITUAH, KASIYAHNA | | | |
| 00:13 | SUB IN: RENNIE, JESSIE | | | |
| 00:13 | | | | FOUL (PERSONAL) by THOMPSON, UNIQUE |
| 00:13 | SUB OUT: RENNIE, JESSIE | | | |
| 00:13 | SUB IN: KUSHKITUAH, KASIYAHNA | | | |
| 00:13 | MISSED FT by HORSTON, JORDAN | | | |
| 00:13 | REBOUND (OFF) by TEAM | | | |
| 00:13 | GOOD! FT by HORSTON, JORDAN | 51-54 | V 3 | |
| 00:13 | | | | TIMEOUT TEAM |
| 00:13 | | | | SUB OUT: WHITE, KIYAE' |
| 00:13 | | | | SUB IN: HOWARD, ERIN |
| 00:06 | FOUL (PERSONAL) by DAVIS, RENNIA | | | |
| 00:03 | FOUL (PERSONAL) by HORSTON, JORDAN | | | |
| 00:03 | | 52-54 | V 2 | GOOD! FT by ALEXANDER, DAISA |
| 00:03 | | 53-54 | V 1 | GOOD! FT by ALEXANDER, DAISA |
| 00:03 | | 54-54 | Т | GOOD! FT by ALEXANDER, DAISA |
| 00:03 | TIMEOUT TEAM | | | |
| 00:03 | | | | SUB OUT: HOWARD, ERIN |
| 00:03 | | | | SUB IN: WHITE, KIYAE |
| 00:00 | GOOD! JUMPER by HORSTON, JORDAN [PNT] | 54-56 | V 2 | |
| 00:00 | | | | TIMEOUT 30SEC |
| 00:00 | SUB OUT: KUSHKITUAH, KASIYAHNA | | | |
| 00:00 | SUB IN: KEY, TAMARI | | | |
| 00:00 | TIMEOUT 30SEC | | | |
| 00:00 | FOUL (PERSONAL) by DAVIS, RENNIA | | | |
| 00:00 | SUB OUT: KEY, TAMARI | | | |
| 00:00 | SUB IN: KUSHKITUAH, KASIYAHNA | | | |
| 00:00 | | 55-56 | V 1 | GOOD! FT by ALEXANDER, DAISA [FB] |
| 00:00 | | | | SUB OUT: WHITE, KIYAE |
| 00:00 | | | | SUB IN: HOWARD, ERIN |
| 00:00 | | | | MISSED FT by ALEXANDER, DAISA |
| | REBOUND (DEF) by MASSENGILL, JAZMINE | | | |

Tennessee 56, Auburn 55

| Points from (This Period) | TEN | AUB |
|---------------------------|-----|-----|
| In the Paint | 6 | 6 |
| Off Turns | 2 | 5 |
| 2nd Chance | 4 | 5 |
| Fast Break | 0 | 1 |
| Bench | 5 | 5 |

Official Scoring/Possession Reference Chart Tennessee vs Auburn Period 1 March 01, 2020 at Auburn Arena - Auburn



Period 1 <u>Starters:</u>

Tennessee: 00 DAVIS,RENNIA (F); 12 BURRELL,RAE (F); 13 MASSENGILL,JAZMINE (G); 20 KEY,TAMARI (C); 21 BROWN,LOU (F); Auburn: 00 ALEXANDER,DAISA (G); 10 WHITE,KIYAE' (F); 20 THOMPSON,UNIQUE (F); 24 HOWARD,ERIN (F); 1 BENTON,ROBYN (G);

| Time | VISITORS: Tennessee | Score | Margin | HOME: Auburn |
|-------|--|-------|--------|---------------------------------------|
| 08:17 | GOOD! 3PTR by BROWN, LOU | 0-3 | V 3 | |
| 07:55 | | 2-3 | V 1 | GOOD! JUMPER by BENTON, ROBYN |
| 07:23 | GOOD! JUMPER by BURRELL, RAE | 2-5 | V 3 | |
| 06:51 | GOOD! LAYUP by DAVIS, RENNIA | 2-7 | V 5 | |
| 06:22 | GOOD! JUMPER by DAVIS, RENNIA [FB/PNT] | 2-9 | V 7 | |
| 05:35 | GOOD! LAYUP by MASSENGILL, JAZMINE [PNT] | 2-11 | V 9 | |
| 05:17 | | 3-11 | V 8 | GOOD! FT by THOMPSON, UNIQUE |
| 05:17 | | 4-11 | V 7 | GOOD! FT by THOMPSON, UNIQUE |
| 04:52 | | 6-11 | V 5 | GOOD! LAYUP by HOWARD, ERIN [PNT] |
| 02:31 | | 9-11 | V 2 | GOOD! 3PTR by HOWARD, ERIN |
| 02:06 | GOOD! 3PTR by BROWN, LOU | 9-14 | V 5 | |
| 01:57 | | 12-14 | V 2 | GOOD! 3PTR by HOWARD, ERIN |
| 01:40 | GOOD! 3PTR by DAVIS, RENNIA | 12-17 | V 5 | |
| 01:30 | | 14-17 | V 3 | GOOD! LAYUP by ALEXANDER, DAISA [PNT] |
| 01:14 | GOOD! 3PTR by BROWN, LOU | 14-20 | V 6 | |
| 00:36 | GOOD! 3PTR by RENNIE, JESSIE | 14-23 | V 9 | |
| 00:01 | | 15-23 | V 8 | GOOD! FT by ROBINSON-NWAGWU, MORGAN |
| 00:01 | | 16-23 | V 7 | GOOD! FT by ROBINSON-NWAGWU, MORGAN |

Tennessee 23, Auburn 16

Official Scoring/Possession Reference Chart Tennessee vs Auburn Period 2 March 01, 2020 at Auburn Arena - Auburn



Period 2 Starters:

Tennessee: 00 DAVIS,RENNIA (F); 12 BURRELL,RAE (F); 13 MASSENGILL,JAZMINE (G); 20 KEY,TAMARI (C); 21 BROWN,LOU (F); Auburn: 00 ALEXANDER,DAISA (G); 10 WHITE,KIYAE' (F); 20 THOMPSON,UNIQUE (F); 24 HOWARD,ERIN (F); 1 BENTON,ROBYN (G);

| Time | VISITORS: Tennessee | Score | Margin | HOME: Auburn |
|-------|--|-------|--------|---------------------------------|
| 07:54 | | 17-23 | V 6 | GOOD! FT by BENTON, ROBYN |
| 07:31 | GOOD! LAYUP by HARRIS, KAMERA | 17-25 | V 8 | |
| 06:40 | GOOD! 3PTR by MASSENGILL, JAZMINE | 17-28 | V 11 | |
| 06:15 | GOOD! FT by DAVIS, RENNIA | 17-29 | V 12 | |
| 06:15 | GOOD! FT by DAVIS, RENNIA | 17-30 | V 13 | |
| 03:53 | | 18-30 | V 12 | GOOD! FT by BENTON, ROBYN |
| 03:17 | | 19-30 | V 11 | GOOD! FT by ALEXANDER, DAISA |
| 02:52 | | 21-30 | V 9 | GOOD! LAYUP by ALEXANDER, DAISA |
| 02:15 | GOOD! JUMPER by DAVIS, RENNIA [FB/PNT] | 21-32 | V 11 | |
| 02:05 | | 22-32 | V 10 | GOOD! FT by WHITE, KIYAE' |
| 02:05 | | 23-32 | V 9 | GOOD! FT by WHITE, KIYAE' |
| 01:40 | | 25-32 | V 7 | GOOD! LAYUP by WHITE, KIYAE' |
| 01:05 | | 27-32 | V 5 | GOOD! LAYUP by HUGHES, ANNIE |

Tennessee 32, Auburn 27

Official Scoring/Possession Reference Chart Tennessee vs Auburn Period 3 March 01, 2020 at Auburn Arena - Auburn



Period 3 Starters:

Tennessee: 00 DAVIS,RENNIA (F); 12 BURRELL,RAE (F); 13 MASSENGILL,JAZMINE (G); 20 KEY,TAMARI (C); 21 BROWN,LOU (F); Auburn: 00 ALEXANDER,DAISA (G); 10 WHITE,KIYAE' (F); 20 THOMPSON,UNIQUE (F); 24 HOWARD,ERIN (F); 1 BENTON,ROBYN (G);

| Time | VISITORS: Tennessee | Score | Margin | HOME: Auburn |
|-------|-------------------------------------|-------|--------|--------------------------------------|
| 08:46 | GOOD! LAYUP by KEY, TAMARI | 27-34 | V 7 | |
| 07:32 | GOOD! FT by DAVIS, RENNIA [FB] | 27-35 | V 8 | |
| 07:16 | GOOD! LAYUP by DAVIS, RENNIA | 27-37 | V 10 | |
| 06:54 | | 29-37 | V 8 | GOOD! LAYUP by THOMPSON, UNIQUE |
| 06:15 | | 31-37 | V 6 | GOOD! LAYUP by ALEXANDER, DAISA [FB] |
| 05:41 | | 34-37 | V 3 | GOOD! 3PTR by BENTON, ROBYN |
| 05:15 | GOOD! LAYUP by DAVIS, RENNIA [FB] | 34-39 | V 5 | |
| 04:57 | | 36-39 | V 3 | GOOD! LAYUP by BENTON, ROBYN |
| 04:27 | GOOD! LAYUP by DAVIS, RENNIA [FB] | 36-41 | V 5 | |
| 03:46 | GOOD! FT by HORSTON, JORDAN [FB] | 36-42 | V 6 | |
| 03:31 | | 37-42 | V 5 | GOOD! FT by BENTON, ROBYN |
| 03:00 | | 38-42 | V 4 | GOOD! FT by BENTON, ROBYN [FB] |
| 01:55 | GOOD! LAYUP by MCCOY, JAIDEN | 38-44 | V 6 | |
| 01:37 | GOOD! LAYUP by HORSTON, JORDAN [FB] | 38-46 | V 8 | |
| 00:35 | GOOD! LAYUP by DAVIS, RENNIA | 38-48 | V 10 | |

Tennessee 48, Auburn 38

Official Scoring/Possession Reference Chart Tennessee vs Auburn Period 4 March 01, 2020 at Auburn Arena - Auburn



Period 4 Starters:

Tennessee: 00 DAVIS,RENNIA (F); 12 BURRELL,RAE (F); 13 MASSENGILL,JAZMINE (G); 20 KEY,TAMARI (C); 21 BROWN,LOU (F); Auburn: 00 ALEXANDER,DAISA (G); 10 WHITE,KIYAE' (F); 20 THOMPSON,UNIQUE (F); 24 HOWARD,ERIN (F); 1 BENTON,ROBYN (G);

| Time | VISITORS: Tennessee | Score | Margin | HOME: Auburn |
|-------|--|-------|--------|-------------------------------------|
| 09:18 | | 40-48 | V 8 | GOOD! JUMPER by ALEXANDER, DAISA |
| 08:03 | | 42-48 | V 6 | GOOD! LAYUP by ALEXANDER, DAISA |
| 07:33 | GOOD! LAYUP by DAVIS, RENNIA | 42-50 | V 8 | |
| 07:14 | | 44-50 | V 6 | GOOD! LAYUP by WHITE, KIYAE' |
| 06:37 | | 47-50 | V 3 | GOOD! 3PTR by HUGHES, ANNIE |
| 05:34 | GOOD! FT by BURRELL, RAE | 47-51 | V 4 | |
| 04:14 | | 49-51 | V 2 | GOOD! JUMPER by HUGHES, ANNIE [PNT] |
| 03:19 | | 50-51 | V 1 | GOOD! FT by THOMPSON, UNIQUE |
| 03:19 | | 51-51 | Т | GOOD! FT by THOMPSON, UNIQUE |
| 02:21 | GOOD! LAYUP by KUSHKITUAH, KASIYAHNA [PNT] | 51-53 | V 2 | |
| 00:13 | GOOD! FT by HORSTON, JORDAN | 51-54 | V 3 | |
| 00:03 | | 52-54 | V 2 | GOOD! FT by ALEXANDER, DAISA |
| 00:03 | | 53-54 | V 1 | GOOD! FT by ALEXANDER, DAISA |
| 00:03 | | 54-54 | Т | GOOD! FT by ALEXANDER, DAISA |
| 00:00 | GOOD! JUMPER by HORSTON, JORDAN [PNT] | 54-56 | V 2 | |
| 00:00 | | 55-56 | V 1 | GOOD! FT by ALEXANDER, DAISA [FB] |

Tennessee 56, Auburn 55



Official Substitutions Log Tennessee vs Auburn Period 1 March 01, 2020 at Auburn Arena - Auburn

| VISITORS: Tennessee | Time | Score | HOME: Auburn |
|----------------------------------|-------|-------|---------------------------------|
| 00 DAVIS, RENNIA | | | 00 ALEXANDER, DAISA |
| 12 BURRELL, RAE | | | 10 WHITE,KIYAE' |
| 13 MASSENGILL, JAZMINE | | | 20 THOMPSON, UNIQUE |
| 20 KEY, TAMARI | | | 24 HOWARD, ERIN |
| 21 BROWN,LOU | | | 1 BENTON, ROBYN |
| | 06:22 | 9-2 | SUB OUT: WHITE, KIYAE' |
| | 06:22 | | SUB IN: HUGHES, ANNIE |
| SUB OUT: 13 MASSENGILL, JAZMINE | 05:17 | 11-2 | |
| SUB OUT: 20 KEY, TAMARI | 05:17 | | |
| SUB IN: 15 MCCOY, JAIDEN | 05:17 | | |
| SUB IN: 25 HORSTON, JORDAN | 05:17 | | |
| | 05:17 | | SUB OUT: BENTON, ROBYN |
| | 05:17 | | SUB IN: WELLS, SANIA |
| | 05:17 | | SUB OUT: THOMPSON, UNIQUE |
| | 05:17 | | SUB IN: WHITE, KIYAE' |
| SUB OUT: 12 BURRELL, RAE | 04:08 | 11-6 | |
| SUB IN: 10 RENNIE, JESSIE | 04:08 | | |
| SUB OUT: 25 HORSTON, JORDAN | 02:51 | 11-6 | |
| SUB IN: 13 MASSENGILL, JAZMINE | 02:51 | | |
| | 02:24 | 11-9 | SUB OUT: HUGHES, ANNIE |
| | 02:24 | | SUB IN: BENTON, ROBYN |
| | 00:40 | 20-14 | SUB OUT: ALEXANDER, DAISA |
| | 00:40 | | SUB OUT: WELLS, SANIA |
| | 00:40 | | SUB OUT: WHITE, KIYAE' |
| | 00:40 | | SUB IN: MOORE, BROOKE |
| | 00:40 | | SUB IN: THOMPSON, UNIQUE |
| | 00:40 | | SUB IN: ROBINSON-NWAGWU, MORGAN |
| SUB OUT: 15 MCCOY, JAIDEN | 00:40 | | |
| SUB IN: 11 KUSHKITUAH, KASIYAHNA | 00:40 | | |

Tennessee 23, Auburn 16

A

Official Substitutions Log Tennessee vs Auburn Period 2 March 01, 2020 at Auburn Arena - Auburn

| VISITORS: Tennessee | Time | Score | HOME: Auburn |
|----------------------------------|-------|-------|----------------------------------|
| 00 DAVIS,RENNIA | | | 00 ALEXANDER, DAISA |
| 12 BURRELL,RAE | | | 10 WHITE, KIYAE' |
| 13 MASSENGILL, JAZMINE | | | 20 THOMPSON, UNIQUE |
| 20 KEY, TAMARI | | | 24 HOWARD, ERIN |
| 21 BROWN,LOU | | | 1 BENTON, ROBYN |
| SUB OUT: 00 DAVIS, RENNIA | 10:00 | - | |
| SUB OUT: 21 BROWN,LOU | 10:00 | | |
| SUB IN: 5 HARRIS, KAMERA | 10:00 | | |
| SUB IN: 25 HORSTON, JORDAN | 10:00 | | |
| | 08:07 | - | SUB OUT: HOWARD, ERIN |
| | 08:07 | | SUB OUT: ROBINSON-NWAGWU, MORGAN |
| | 08:07 | | SUB IN: ALEXANDER, DAISA |
| | 08:07 | | SUB IN: WHITE, KIYAE' |
| SUB OUT: 10 RENNIE, JESSIE | 08:07 | | |
| SUB OUT: 25 HORSTON, JORDAN | 08:07 | | |
| SUB IN: 00 DAVIS, RENNIA | 08:07 | | |
| SUB IN: 12 BURRELL, RAE | 08:07 | | |
| | 06:15 | 28-17 | SUB OUT: BENTON, ROBYN |
| | 06:15 | | SUB OUT: MOORE, BROOKE |
| | 06:15 | | SUB IN: WELLS, SANIA |
| | 06:15 | | SUB IN: HUGHES, ANNIE |
| | 05:38 | 30-17 | SUB OUT: WHITE, KIYAE' |
| | 05:38 | | SUB IN: HOWARD, ERIN |
| | 05:00 | 30-17 | SUB OUT: THOMPSON, UNIQUE |
| | 05:00 | | SUB IN: WHITE, KIYAE' |
| SUB OUT: 11 KUSHKITUAH,KASIYAHNA | 05:00 | | |
| SUB IN: 20 KEY, TAMARI | 05:00 | | |
| | 04:39 | 30-17 | SUB OUT: WELLS, SANIA |
| | 04:39 | | SUB OUT: HUGHES, ANNIE |
| | 04:39 | | SUB IN: BENTON, ROBYN |
| | 04:39 | | SUB IN: MOORE, BROOKE |
| SUB OUT: 5 HARRIS, KAMERA | 04:39 | | , |
| SUB IN: 21 BROWN, LOU | 04:39 | | |
| SUB OUT: 20 KEY, TAMARI | 03:53 | 30-17 | |
| SUB IN: 15 MCCOY, JAIDEN | 03:53 | | |
| | 03:49 | 30-18 | SUB OUT: BENTON, ROBYN |
| | 03:49 | | SUB IN: HUGHES, ANNIE |
| SUB OUT: 12 BURRELL.RAE | 03:17 | 30-18 | |
| SUB IN: 10 RENNIE, JESSIE | 03:17 | | |
| | 02:05 | 32-21 | SUB OUT: MOORE, BROOKE |
| | 02:05 | | SUB IN: WELLS, SANIA |
| | 01:05 | 32-27 | SUB OUT: WHITE,KIYAE' |
| | 01:05 | | SUB IN: THOMPSON, UNIQUE |
| SUB OUT: 15 MCCOY, JAIDEN | 01:05 | | |
| SUB IN: 5 HARRIS, KAMERA | 01:05 | | |
| | 01.00 | | |

Tennessee 32, Auburn 27

Official Substitutions Log Tennessee vs Auburn Period 3 March 01, 2020 at Auburn Arena - Auburn



| VISITORS: Tennessee | Time | Score | HOME: Auburn |
|-----------------------------------|-------|-------|------------------------|
| 00 DAVIS, RENNIA | | | 00 ALEXANDER, DAISA |
| 12 BURRELL, RAE | | | 10 WHITE,KIYAE' |
| 13 MASSENGILL, JAZMINE | | | 20 THOMPSON, UNIQUE |
| 20 KEY, TAMARI | | | 24 HOWARD, ERIN |
| 21 BROWN,LOU | | | 1 BENTON, ROBYN |
| | 10:00 | - | SUB OUT: WELLS, SANIA |
| | 10:00 | | SUB OUT: HUGHES,ANNIE |
| | 10:00 | | SUB IN: BENTON, ROBYN |
| | 10:00 | | SUB IN: WHITE, KIYAE' |
| SUB OUT: 5 HARRIS, KAMERA | 10:00 | | |
| SUB OUT: 10 RENNIE, JESSIE | 10:00 | | |
| SUB IN: 12 BURRELL, RAE | 10:00 | | |
| SUB IN: 20 KEY, TAMARI | 10:00 | | |
| SUB OUT: 20 KEY, TAMARI | 08:29 | 34-27 | |
| SUB IN: 11 KUSHKITUAH, KASIYAHNA | 08:29 | | |
| SUB OUT: 11 KUSHKITUAH, KASIYAHNA | 07:31 | 35-27 | |
| SUB IN: 5 HARRIS, KAMERA | 07:31 | | |
| SUB OUT: 12 BURRELL,RAE | 05:47 | 37-31 | |
| SUB IN: 25 HORSTON, JORDAN | 05:47 | | |
| | 04:01 | 41-36 | SUB OUT: WHITE, KIYAE' |
| | 04:01 | | SUB IN: MOORE, BROOKE |
| SUB OUT: 5 HARRIS, KAMERA | 03:00 | 42-37 | |
| SUB IN: 15 MCCOY, JAIDEN | 03:00 | | |

Tennessee 48, Auburn 38

Official Substitutions Log Tennessee vs Auburn Period 4 March 01, 2020 at Auburn Arena - Auburn

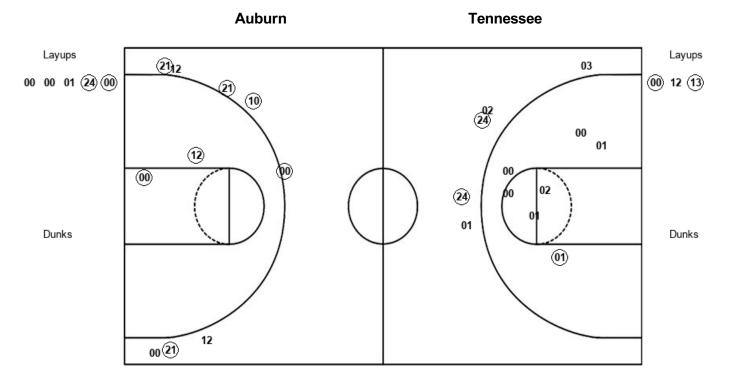


| VISITORS: Tennessee | Time | Score | HOME: Auburn |
|---------------------------------------|-------|-------|---------------------------------------|
| 00 DAVIS,RENNIA | | | 00 ALEXANDER, DAISA |
| 12 BURRELL,RAE | | | 10 WHITE,KIYAE' |
| 13 MASSENGILL, JAZMINE | | | 20 THOMPSON, UNIQUE |
| 20 KEY, TAMARI | | | 24 HOWARD, ERIN |
| 21 BROWN,LOU | | | 1 BENTON, ROBYN |
| | 10:00 | - | SUB OUT: BENTON, ROBYN |
| | 10:00 | | SUB OUT: MOORE, BROOKE |
| | 10:00 | | SUB OUT: THOMPSON, UNIQUE |
| | 10:00 | | SUB IN: WELLS, SANIA |
| | 10:00 | | SUB IN: HUGHES, ANNIE |
| | 10:00 | | SUB IN: WHITE, KIYAE' |
| SUB OUT: 00 DAVIS,RENNIA | 10:00 | | |
| SUB IN: 10 RENNIE, JESSIE | 10:00 | | |
| SUB OUT: 13 MASSENGILL, JAZMINE | 10:00 | | |
| SUB IN: 20 KEY, TAMARI | 10:00 | | |
| SUB OUT: 15 MCCOY, JAIDEN | 09:58 | - | |
| SUB IN: 13 MASSENGILL, JAZMINE | 09:58 | | |
| SUB OUT: 21 BROWN, LOU | 08:24 | 48-40 | |
| SUB IN: 00 DAVIS, RENNIA | 08:24 | | |
| | 06:42 | 50-44 | SUB OUT: HOWARD, ERIN |
| | 06:42 | | SUB IN: THOMPSON, UNIQUE |
| SUB OUT: 10 RENNIE, JESSIE | 06:42 | | |
| SUB OUT: 20 KEY, TAMARI | 06:42 | | |
| SUB IN: 11 KUSHKITUAH, KASIYAHNA | 06:42 | | |
| SUB IN: 12 BURRELL, RAE | 06:42 | | |
| SUB OUT: 25 HORSTON, JORDAN | 05:47 | 50-47 | |
| SUB IN: 21 BROWN, LOU | 05:47 | | |
| · · · · · · · · · · · · · · · · · · · | 05:47 | | SUB OUT: WELLS, SANIA |
| | 05:47 | | SUB IN: BENTON, ROBYN |
| SUB OUT: 12 BURRELL, RAE | 03:40 | 51-49 | |
| SUB IN: 25 HORSTON, JORDAN | 03:40 | | |
| | 02:01 | 53-51 | SUB OUT: WHITE, KIYAE' |
| | 02:01 | | SUB IN: HOWARD, ERIN |
| | 00:40 | 53-51 | SUB OUT: HOWARD,ERIN |
| | 00:40 | | SUB IN: WHITE,KIYAE' |
| SUB OUT: 11 KUSHKITUAH,KASIYAHNA | 00:13 | 53-51 | · · · · · · · · · · · · · · · · · · · |
| SUB IN: 10 RENNIE, JESSIE | 00:13 | | |
| SUB OUT: 10 RENNIE, JESSIE | 00:13 | | |
| SUB IN: 11 KUSHKITUAH, KASIYAHNA | 00:13 | | |
| | 00:13 | | SUB OUT: WHITE, KIYAE' |
| | 00:13 | | SUB IN: HOWARD, ERIN |
| | 00:03 | 54-54 | SUB OUT: HOWARD, ERIN |
| | 00:03 | | SUB IN: WHITE,KIYAE' |
| SUB OUT: 11 KUSHKITUAH,KASIYAHNA | 00:00 | 56-54 | |
| SUB IN: 20 KEY, TAMARI | 00:00 | | |
| SUB OUT: 20 KEY.TAMARI | 00:00 | | |
| SUB IN: 11 KUSHKITUAH, KASIYAHNA | 00:00 | | |
| | 00:00 | | SUB OUT: WHITE,KIYAE' |
| | 00:00 | | SUB IN: HOWARD, ERIN |

Tennessee 56, Auburn 55

Official Shot Chart **Tennessee vs Auburn** PERIOD 1 Shots March 01, 2020 at Auburn Arena - Auburn






| AUB : Period 1 | Made | Att | Pct |
|-------------------|------|-----|------|
| Layups | 2 | 5 | 40.0 |
| Dunks | 0 | 0 | 0 |
| 2PT Field Goals | 3 | 12 | 25.0 |
| 3PT Field Goals | 2 | 5 | 40.0 |
| Total Field Goals | 5 | 17 | 29.4 |

| TEN : Period 1 | Made | Att | Pct |
|-------------------|------|-----|------|
| Layups | 2 | 3 | 66.7 |
| Dunks | 0 | 0 | 0 |
| 2PT Field Goals | 4 | 5 | 80.0 |
| 3PT Field Goals | 5 | 8 | 62.5 |
| Total Field Goals | 9 | 13 | 69.2 |

Official Shot Chart **Tennessee vs Auburn** PERIOD 2 Shots March 01, 2020 at Auburn Arena - Auburn



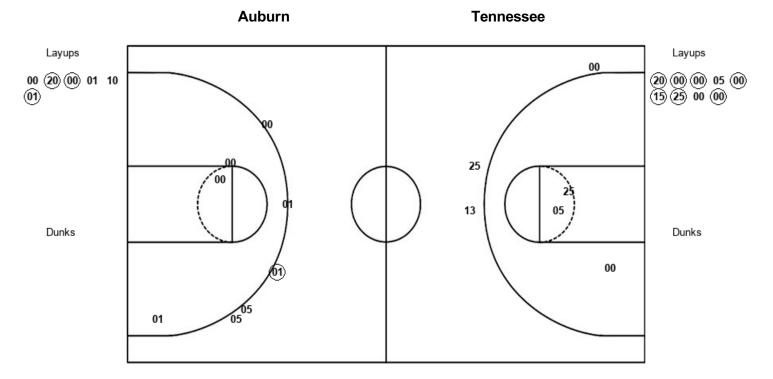


| AUB : Period 2 | Made | Att | Pct |
|-------------------|------|-----|-------|
| Layups | 3 | 3 | 100.0 |
| Dunks | 0 | 0 | 0 |
| 2PT Field Goals | 3 | 7 | 42.9 |
| 3PT Field Goals | 0 | 9 | 00.0 |
| Total Field Goals | 3 | 16 | 18.8 |

| TEN : Period 2 | Made | Att | Pct |
|-------------------|------|-----|------|
| Layups | 1 | 2 | 50.0 |
| Dunks | 0 | 0 | 0 |
| 2PT Field Goals | 2 | 5 | 40.0 |
| 3PT Field Goals | 1 | 5 | 20.0 |
| Total Field Goals | 3 | 10 | 30.0 |

Official Shot Chart Tennessee vs Auburn PERIOD 3 Shots March 01, 2020 at Auburn Arena - Auburn



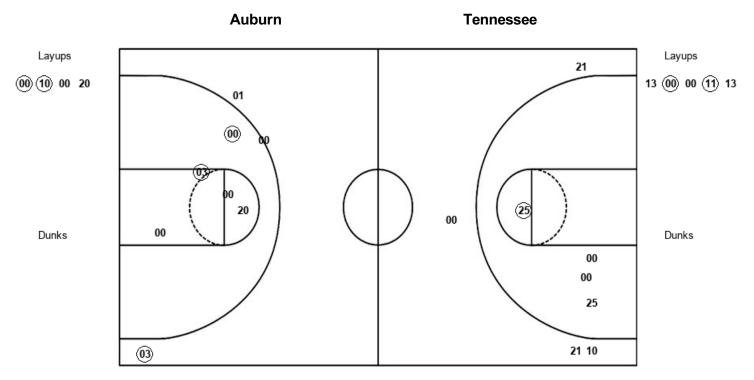


| AUB : Period 3 | Made | Att | Pct |
|-------------------|------|-----|------|
| Layups | 3 | 6 | 50.0 |
| Dunks | 0 | 0 | 0 |
| 2PT Field Goals | 3 | 9 | 33.3 |
| 3PT Field Goals | 1 | 5 | 20.0 |
| Total Field Goals | 4 | 14 | 28.6 |

| TEN : Period 3 | Made | Att | Pct |
|-------------------|------|-----|------|
| Layups | 7 | 9 | 77.8 |
| Dunks | 0 | 0 | 0 |
| 2PT Field Goals | 7 | 12 | 58.3 |
| 3PT Field Goals | 0 | 3 | 00.0 |
| Total Field Goals | 7 | 15 | 46.7 |

Official Shot Chart **Tennessee vs Auburn** PERIOD 4 Shots March 01, 2020 at Auburn Arena - Auburn



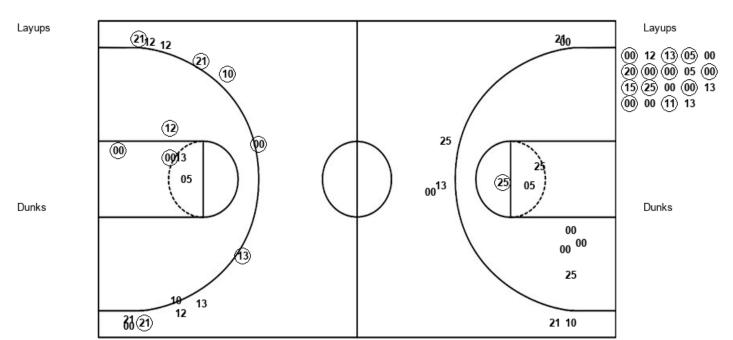


| AUB : Period 4 | Made | Att | Pct |
|-------------------|------|-----|------|
| Layups | 2 | 4 | 50.0 |
| Dunks | 0 | 0 | 0 |
| 2PT Field Goals | 4 | 9 | 44.4 |
| 3PT Field Goals | 1 | 3 | 33.3 |
| Total Field Goals | 5 | 12 | 41.7 |

| TEN : Period 4 | Made | Att | Pct |
|-------------------|------|-----|------|
| Layups | 2 | 5 | 40.0 |
| Dunks | 0 | 0 | 0 |
| 2PT Field Goals | 3 | 9 | 33.3 |
| 3PT Field Goals | 0 | 4 | 00.0 |
| Total Field Goals | 3 | 13 | 23.1 |

Official Shot Chart Tennessee vs Auburn Tennessee Team Shots March 01, 2020 at Auburn Arena - Auburn



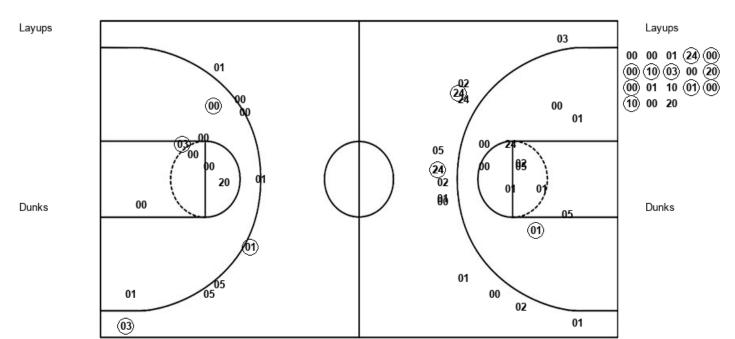


| TEN : Period 1 | Made | Att | Pct |
|--------------------------|-----------------------|-----------------|-----------------|
| Layups | 2 | 3 | 66.7 |
| Dunks | 0 | 0 | 0 |
| 2PT Field Goals | 4 | 5 | 80.0 |
| 3PT Field Goals | 5 | 8 | 62.5 |
| Total Field Goals | 9 | 13 | 69.2 |
| | | | |
| | | | |
| TEN : Period 3 | Made | Att | Pct |
| TEN : Period 3 Layups | Made 7 | Att 9 | Pct 77.8 |
| | Made 7 0 | | |
| Layups | 7 | 9 | 77.8 |
| Layups Dunks | 7 | 9 0 | 77.8 0 |

| TEN : Period 2 | Made | Att | Pct |
|--------------------------|-----------|----------|-----------------|
| Layups | 1 | 2 | 50.0 |
| Dunks | 0 | 0 | 0 |
| 2PT Field Goals | 2 | 5 | 40.0 |
| 3PT Field Goals | 1 | 5 | 20.0 |
| Total Field Goals | 3 | 10 | 30.0 |
| | | | |
| | | | |
| TEN : Period 4 | Made | Att | Pct |
| TEN : Period 4 Layups | Made 2 | Att 5 | Pct 40.0 |
| | | | |
| Layups | 2 | 5 | 40.0 |
| Layups Dunks | 2 | 5 | 40.0 0 |

Official Shot Chart Tennessee vs Auburn Auburn Team Shots March 01, 2020 at Auburn Arena - Auburn





| AUB : Period 1 | Made | Att | Pct |
|--------------------------|-----------|----------|-------------|
| Layups | 2 | 5 | 40.0 |
| Dunks | 0 | 0 | 0 |
| 2PT Field Goals | 3 | 12 | 25.0 |
| 3PT Field Goals | 2 | 5 | 40.0 |
| Total Field Goals | 5 | 17 | 29.4 |
| | | | |
| | | | |
| AUB : Period 3 | Made | Att | Pct |
| AUB : Period 3 Layups | Made 3 | Att 6 | Pct 50.0 |
| | | | |
| Layups | 3 | 6 | 50.0 |
| Layups Dunks | 3 | 6 0 | 50.0 0 |

| AUB : Period 2 | Made | Att | Pct |
|--------------------------|-----------|-----------------|-------------|
| Layups | 3 | 3 | 100.0 |
| Dunks | 0 | 0 | 0 |
| 2PT Field Goals | 3 | 7 | 42.9 |
| 3PT Field Goals | 0 | 9 | 00.0 |
| Total Field Goals | 3 | 16 | 18.8 |
| | | | |
| | | | |
| AUB : Period 4 | Made | Att | Pct |
| AUB : Period 4 Layups | Made 2 | Att 4 | Pct 50.0 |
| | | | |
| Layups | 2 | 4 | 50.0 |
| Layups Dunks | 2 | 4 | 50.0 0 |