

January 11, 2020 • Donald W. Reynolds Center - Tulsa, Okla.

FINAL STATISTICS

Official Box Score Houston vs Tulsa Game Totals -- Final Statistics January 11, 2020 at Donald W. Reynolds Center - Tulsa, Okla.

Houston 61



ΠΟι	uston of																	
No.	Player			S	Pts	FG	3FG	FT	OR	DR	TR	PF	Α	то	Blk	Stl	Min	+/-
02	MILLS, CA	LEB		G	22	8-17	3-9	3-4	1	2	3	3	0	4	0	1	29	-7
11	HINTON, N	NATE		G	2	1-8	0-2	0-0	5	5	10	1	3	1	0	1	28	-13
24	GRIMES, (QUENTIN		G	5	1-7	1-5	2-4	0	1	1	1	2	2	0	0	27	11
35	WHITE JR	, FABIAN		F	0	0-2	0-0	0-0	3	2	5	3	1	1	1	1	31	-1
55	GRESHAM	I, BRISON		F	0	0-0	0-0	0-0	0	2	2	3	0	0	1	0	26	-9
00	SASSER,	MARCUS		G	14	5-9	4-8	0-0	0	2	2	0	0	2	0	0	14	8
01	HARRIS JI	R., CHRIS		С	2	1-1	0-0	0-0	3	1	4	4	1	1	1	0	14	7
03	JARREAU	, DEJON		G	16	6-11	1-3	3-3	0	2	2	3	1	3	1	1	23	-5
04	GORHAM,	JUSTIN		F	0	0-1	0-1	0-0	0	0	0	1	0	0	0	1	9	-1
	TEAM								2	1	3	0		1				
	TOTALS				61	22-56	9-28	8-11	14	18	32	19	8	15	4	5	200	
Shoot	ting By Period																	
Perio		FG	FG%	31	G	3FG%	FT	FT%		eadball R		,						
1st I	Half	14-28	50%	7-'		44%	2-3	67%	- La	ast FG: 2r iggest Rui								
2nd	Half	8-28	29%	2-1	12	17%	6-8	75%		argest lea		at 2nd-	17:55					
Gan	ne	22-56	39.3%	9-2	28	32.1%	8-11	72.7%	-	echnical F	ouls: No	ne.						
No.	sa 63 _{Player}			S	Pts	FG	3FG	FT	OR	DR	TR	PF	А	то	Blk	Stl	Min	+/-
00	RACHAL, I	BRANDON		G	18	5-9	1-2	7-7	2	4	6	3	2	0	1	3	37	3
03	JOINER, E			G	2	1-4	0-2	0-1	0	0	0	3	2	1	0	1	22	1
05	KORITA, L	AWSON		G	5	1-4	1-3	2-2	1	2	3	1	0	3	0	0	22	-9
12	UGBOH, E	MMANUEL		С	0	0-0	0-0	0-0	0	0	0	1	0	1	1	0	4	1
41	HORNE, J			F	10	2-4	2-3	4-4	0	6	6	0	3	2	2	0	36	9
01	IGBANU, N	MARTINS		F	6	2-4	0-0	2-4	0	2	2	2	0	4	0	0	33	-3
04	HILL, ISAL	АН		G	3	1-2	1-2	0-0	0	0	0	0	2	3	0	1	18	1
11	JACKSON	, DARIEN		G	19	7-13	3-7	2-2	1	2	3	3	1	0	0	3	25	14
22	JONES, R	EGGIE		G	0	0-1	0-1	0-0	0	0	0	0	0	0	0	0	4	-7
	TEAM								1	4	5	0		2				
	TOTALS				63	19-41	8-20	17-20	5	20	25	13	10	16	4	8	200	
Shoot	ting By Period																	
Perio		FG	FG%	3FC	3	3FG%	FT	FT%		eadball R		,						
1st I	Half	10-22	45%	3-1	1	27%	11-12	92%	- La	ast FG: 2r iggest Rui		•						
2nd	Half	9-19	47%	5-9	9	56%	6-8	75%		argest lea		at 1st-0	6:41					
Gan	ne	19-41	46.3%	8-2)	40.0%	17-20	85.0%	, Te	echnical F	ouls: No	ne.						
							-											

2nd Half	9-19	47%	5-9	56%	6-8	75%		Largest lead: By 6 at 1st-06:41		
Game	19-41	46.3%	8-20	40.0%	17-20	85	5.0%	Technical Fouls: None.		
Game Notes:				Score	1st	2nd	тот	Points from	HOU	TLS
Officials: Byron Jarret	tt, Rick Crawford, G	Sarrick Shannon		HOU	37	24	61	In the Paint	22	18
01				TLS	34	29	63	Off Turns	14	9
Start Time: 04:00 PM E Conference Game:	=1							2nd Chance	14	10
Comprehence Came,				HOU led for 18:0	5. TLS led for	15:34.		Fast Break	3	9
				Game was tied for Times tied: 9	br 6:21. Lead Chang	jes: 8		Bench	32	28

Official Box Score Houston vs Tulsa First Half Statistics Only January 11, 2020 at Donald W. Reynolds Center - Tulsa, Okla.



Houston 37

No.	Player	S	Pts	FG	3FG	FT	OR	DR	TR	PF	Α	TO	Blk	Stl	Min	+/-
02	MILLS, CALEB	G	13	5-8	3-6	0-0	1	1	2	2	0	0	0	0	12	2
11	HINTON, NATE	G	2	1-5	0-2	0-0	1	2	3	1	3	1	0	0	15	-6
24	GRIMES, QUENTIN	G	4	1-4	1-3	1-2	0	1	1	1	2	2	0	0	18	8
35	WHITE JR, FABIAN	F	0	0-1	0-0	0-0	0	1	1	1	1	0	0	1	13	2
55	GRESHAM, BRISON	F	0	0-0	0-0	0-0	0	2	2	1	0	0	1	0	15	3
00	SASSER, MARCUS	G	6	2-3	2-3	0-0	0	2	2	0	0	1	0	0	7	5
01	HARRIS JR., CHRIS	С	2	1-1	0-0	0-0	0	1	1	2	0	1	0	0	5	0
03	JARREAU, DEJON	G	10	4-5	1-1	1-1	0	0	0	1	0	2	0	0	8	0
04	GORHAM, JUSTIN	F	0	0-1	0-1	0-0	0	0	0	1	0	0	0	1	7	1
	TEAM						1	1	2	0		1				
	TOTALS		37	14-28	7-16	2-3	3	11	14	10	6	8	1	2	100	

Shooting By Period Period	FG	FG%	3FG	3FG%	FT	FT%	Deadball Rebounds: 3,0 Last FG Half: HOU 2nd-05:32
1st Half	14-28	50%	7-16	44%	2-3	67%	Last FG Hall. HOU 2110-05.32
Game	22-56	39.3%	9-28	32.1%	8-11	72.7%	

Tulsa 34

No.	Player	S	Pts	FG	3FG	FT	OR	DR	TR	PF	Α	TO	Blk	Stl	Min	+/-
00	RACHAL, BRANDON	G	12	4-6	1-2	3-3	0	2	2	1	0	0	1	2	17	-2
03	JOINER, ELIJAH	G	2	1-3	0-1	0-0	0	0	0	2	1	0	0	0	11	0
05	KORITA, LAWSON	G	5	1-3	1-3	2-2	0	2	2	0	0	3	0	0	15	-2
12	UGBOH, EMMANUEL	С	0	0-0	0-0	0-0	0	0	0	0	0	1	0	0	2	3
41	HORNE, JERIAH	F	4	0-1	0-0	4-4	0	5	5	0	3	1	1	0	16	4
01	IGBANU, MARTINS	F	1	0-1	0-0	1-2	0	0	0	1	0	2	0	0	14	-10
04	HILL, ISAIAH	G	3	1-2	1-2	0-0	0	0	0	0	0	1	0	1	9	-3
11	JACKSON, DARIEN	G	7	3-5	0-2	1-1	1	0	1	1	0	0	0	1	11	2
22	JONES, REGGIE	G	0	0-1	0-1	0-0	0	0	0	0	0	0	0	0	4	-7
	TEAM						0	2	2	0		0				
	TOTALS		34	10-22	3-11	11-12	1	11	12	5	4	8	2	4	100	

Shooting By Period Period	FG	FG%	3FG	3FG%	FT	FT%	Deadball Rebounds: 2,0 Last FG Half: TLS 2nd-01:38
1st Half	10-22	45%	3-11	27%	11-12	92%	Last FG Hall. ILS 2110-01.36
Game	19-41	46.3%	8-20	40.0%	17-20	85.0%	

Game Notes:	Score	1st	2nd	TOT	Points from (This Period)	HOU	TLS
Officials: Byron Jarrett, Rick Crawford, Garrick Shannon	HOU	37	24	61	In the Paint	14	10
	TLS	34	29	63	Off Turns	5	4
Start Time: 04:00 PM ET Conference Game;					2nd Chance	6	2
Conference Game,					Fast Break	2	6
					Bench	18	11

Official Play-By-Play Houston vs Tulsa First Half January 11, 2020 at Donald W. Reynolds Center - Tulsa, Okla.



Period 1 <u>Starters:</u>

Houston: 2 MILLS,CALEB (G); 11 HINTON,NATE (G); 24 GRIMES,QUENTIN (G); 35 WHITE JR,FABIAN (F); 55 GRESHAM,BRISON (F); Tulsa: 0 RACHAL,BRANDON (G); 3 JOINER,ELIJAH (G); 5 KORITA,LAWSON (G); 12 UGBOH,EMMANUEL (C); 41 HORNE,JERIAH (F);

Time	VISITORS: Houston	Score	Margin	HOME: Tulsa
19:35 19:35	BLOCK by GRESHAM, BRISON			MISSED JUMPER by JOINER, ELIJAH
19:35	REBOUND (DEF) by HINTON, NATE			
19:11	MISSED 3PTR by HINTON, NATE			
19:07				REBOUND (DEF) by RACHAL, BRANDON
18:56				TURNOVER (3SEC) by UGBOH, EMMANUEL
18:49	MISSED LAYUP by GRIMES, QUENTIN			
18:47				REBOUND (DEF) by HORNE, JERIAH
18:34				TURNOVER (BADPASS) by HORNE, JERIAH
18:34	STEAL by WHITE JR, FABIAN			
18:29	MISSED 3PTR by MILLS, CALEB			
18:24				REBOUND (DEF) by HORNE, JERIAH
18:12		3-0	H 3	GOOD! 3PTR by KORITA, LAWSON
18:12				ASSIST by JOINER, ELIJAH
17:53	MISSED JUMPER by HINTON, NATE			
17:49				REBOUND (DEF) by TEAM
17:49 17:49				SUB OUT: UGBOH, EMMANUEL
17:37				SUB IN: IGBANU, MARTINS TURNOVER (TRAVEL) by IGBANU, MARTINS
17:24	TURNOVER (BADPASS) by GRIMES, QUENTIN			
17:24				STEAL by RACHAL, BRANDON
17:19		5-0	H 5	GOOD! JUMPER by RACHAL, BRANDON [FB]
17:00	GOOD! 3PTR by MILLS, CALEB	5-3	H 2	
17:00	ASSIST by GRIMES, QUENTIN			
16:34		8-3	H 5	GOOD! 3PTR by RACHAL, BRANDON
16:19	GOOD! 3PTR by GRIMES, QUENTIN	8-6	H 2	
16:19	ASSIST by HINTON, NATE			
16:02	FOUL (PERSONAL) by WHITE JR, FABIAN			
16:02				SUB OUT: KORITA, LAWSON
16:02				SUB IN: JACKSON, DARIEN
15:49		10-6	H 4	GOOD! JUMPER by JOINER, ELIJAH
15:32	TURNOVER (TRAVEL) by HINTON, NATE			
15:32				
15:05				MISSED LAYUP by IGBANU, MARTINS
15:03	REBOUND (DEF) by GRESHAM, BRISON			
14:55	MISSED 3PTR by GRIMES, QUENTIN			
14:51 14:39	FOUL (PERSONAL) by MILLS, CALEB			REBOUND (DEF) by RACHAL, BRANDON
14:39				MISSED FT by IGBANU, MARTINS
14:39				REBOUND (OFF) by TEAN
14:39				SUB OUT: RACHAL, BRANDON
14:39				SUB OUT: JOINER, ELIJAH
14:39				SUB IN: HILL, ISAIAH
14:39				SUB IN: KORITA, LAWSON
14:39	SUB OUT: WHITE JR, FABIAN			
14:39	SUB OUT: GRESHAM, BRISON			
14:39	SUB IN: HARRIS JR., CHRIS			
14:39	SUB IN: GORHAM, JUSTIN			
14:39		11-6	H 5	GOOD! FT by IGBANU, MARTINS
14:23	GOOD! LAYUP by MILLS, CALEB [PNT]	11-8	H 3	
14:02		13-8	H 5	GOOD! LAYUP by JACKSON, DARIEN
14:02 13:41	MISSED 3PTR by GORHAM, JUSTIN			ASSIST by HORNE, JERIAH
13:36	REBOUND (OFF) by HINTON, NATE			
13:36	GOOD! LAYUP by HINTON, NATE	13-10	Н 3	
13:23		1010	110	TURNOVER (LOSTBALL) by KORITA, LAWSON
13:23				SUB OUT: HILL, ISAIAH
13:23				SUB OUT: JACKSON, DARIEN
13:23				SUB OUT: HORNE, JERIAH
13:23				SUB IN: RACHAL, BRANDON
13:23				SUB IN: JOINER, ELIJAH
13:23				SUB IN: JONES, REGGIE
13:12	GOOD! 3PTR by MILLS, CALEB	13-13	Т	
13:12	ASSIST by HINTON, NATE			
12:55				TURNOVER (BADPASS) by KORITA, LAWSON
12:55	STEAL by GORHAM, JUSTIN			
12:47	TURNOVER (LOSTBALL) by HARRIS JR., CHRIS			
12:47				STEAL by RACHAL, BRANDON
12:42			1 I I I I I I I I I I I I I I I I I I I	MISSED 3PTR by KORITA, LAWSON

HOME: Tulsa	Margin	Score	VISITORS: Houston	Time
SUB OUT: JONES, REGGI				12:38
SUB IN: JACKSON, DARIE				12:38
			SUB OUT: HINTON, NATE	12:38
			SUB IN: JARREAU, DEJON	12:38
			TURNOVER (SHOTCLOCK) by TEAM	12:08
MISSED 3PTR by JOINER, ELIJA				11:57
			REBOUND (DEF) by HARRIS JR., CHRIS	11:53
BLOCK by RACHAL, BRANDO			MISSED 3PTR by MILLS, CALEB	11:49 11:49
BEOCK BY RACHAE, BRANDO			REBOUND (OFF) by MILLS, CALEB	11:49
FOUL (PERSONAL) by JOINER, ELIJA			REBOOIND (OTT) BY WILLO, OALED	11:38
				11:38
	V 3	13-16	GOOD! 3PTR by MILLS, CALEB	11:24
			ASSIST by GRIMES, QUENTIN	11:24
GOOD! JUMPER by RACHAL, BRANDON [PN	V 1	15-16		11:05
			FOUL (PERSONAL) by GRIMES, QUENTIN	11:05
SUB OUT: IGBANU, MARTIN				11:05
SUB IN: HORNE, JERIA				11:05
			SUB OUT: GRIMES, QUENTIN	11:05
			SUB IN: HINTON, NATE	11:05
GOOD! FT by RACHAL, BRANDO	Т	16-16		11:05
			MISSED 3PTR by MILLS, CALEB	10:49
REBOUND (DEF) by HORNE, JERIA				10:46
			FOUL (PERSONAL) by GORHAM, JUSTIN	10:39
GOOD! FT by RACHAL, BRANDO	H 1	17-16		10:39
GOOD! FT by RACHAL, BRANDO	H 2	18-16		10:39
			TURNOVER (BADPASS) by JARREAU, DEJON	10:30
STEAL by JACKSON, DARIE				10:30
GOOD! LAYUP by JACKSON, DARIEN [FE	H 4	20-16		10:24
	H 2	20-18	GOOD! DUNK by HARRIS JR., CHRIS [PNT]	10:13
			ASSIST by HINTON, NATE	10:13
MISSED JUMPER by HORNE, JERIA				09:51
REBOUND (OFF) by JACKSON, DARIE				09:48
			FOUL (PERSONAL) by HARRIS JR., CHRIS	09:44
GOOD! FT by HORNE, JERIA	H 3	21-18		09:44
SUB OUT: JOINER, ELIJA				09:44
SUB IN: HILL, ISAIA				09:44
			SUB OUT: MILLS, CALEB	09:44
		00.40	SUB IN: SASSER, MARCUS	09:44
GOOD! FT by HORNE, JERIA	H 4	22-18		09:44
			MISSED LAYUP by JARREAU, DEJON	09:18
REBOUND (DEF) by KORITA, LAWSO				09:17
			FOUL (PERSONAL) by HARRIS JR., CHRIS	09:17
			SUB OUT: HARRIS JR., CHRIS	09:17
			SUB OUT: JARREAU, DEJON	
			SUB IN: GRIMES, QUENTIN SUB IN: GRESHAM, BRISON	09:17 09:17
			FOUL (PERSONAL) by GRESHAM, BRISON	09:01
GOOD! FT by HORNE, JERIA	H 5	23-18		09:01
GOOD! FT by HORNE, JERIA	H 6	24-18		09:01
	H 3	24-21	GOOD! 3PTR by SASSER, MARCUS	08:32
MISSED JUMPER by RACHAL, BRANDO				07:58
			REBOUND (DEF) by GRESHAM, BRISON	07:54
			MISSED 3PTR by GRIMES, QUENTIN	07:46
REBOUND (DEF) by TEA			,	07:41
				07:41
SUB OUT: RACHAL, BRANDO				07:41
SUB OUT: JACKSON, DARIE				07:41
SUB IN: IGBANU, MARTIN				07:41
SUB IN: JONES, REGGI				07:41
			SUB OUT: GORHAM, JUSTIN	07:41
			SUB IN: WHITE JR, FABIAN	07:41
TURNOVER (3SEC) by IGBANU, MARTIN				07:26
			MISSED JUMPER by HINTON, NATE	06:59
REBOUND (DEF) by HORNE, JERIA				06:52
GOOD! 3PTR by HILL, ISAIA	H 6	27-21		06:41
ASSIST by HORNE, JERIA				06:41
	H 3	27-24	GOOD! 3PTR by SASSER, MARCUS	06:28
MISSED 3PTR by JONES, REGGI				06:05
			REBOUND (DEF) by SASSER, MARCUS	06:01
			MISSED JUMPER by WHITE JR, FABIAN	05:51
BLOCK by HORNE, JERIA				05:51
REBOUND (DEF) by KORITA, LAWSO				05:47
TURNOVER (LOSTBALL) by KORITA, LAWSO				05:43
SUB OUT: HILL, ISAIA				05:42
SUB OUT: KORITA, LAWSO				05:42
SUB OUT: HORNE, JERIA				05:42
				05:42
SUB IN: RACHAL, BRANDO				
SUB IN: RACHAL, BRANDO SUB IN: JOINER, ELIJA				05:42

Time	VISITORS: Houston	Score	Margin	HOME: Tulsa
05:42	SUB OUT: HINTON, NATE			
05:42	SUB IN: MILLS, CALEB			
05:28				FOUL (PERSONAL) by RACHAL, BRANDON
05:16	GOOD! JUMPER by MILLS, CALEB [PNT]	27-26	H 1	
04:55				MISSED 3PTR by JACKSON, DARIEN
04:52	REBOUND (DEF) by MILLS, CALEB			
04:45	TURNOVER (LOSTBALL) by SASSER, MARCUS			
04:21	SUB OUT: SASSER, MARCUS			
04:21	SUB IN: JARREAU, DEJON			
04:18				MISSED 3PTR by RACHAL, BRANDON
04:14	REBOUND (DEF) by WHITE JR, FABIAN			
04:14				FOUL (PERSONAL) by JACKSON, DARIEN
04:03	GOOD! LAYUP by JARREAU, DEJON [PNT]	27-28	V 1	
04:03				FOUL (PERSONAL) by JOINER, ELIJAH
04:03				SUB OUT: JONES, REGGIE
04:03				SUB IN: KORITA, LAWSON
04:03				SUB OUT: JOINER, ELIJAH
04:03				SUB IN: HILL, ISAIAH
04:03	GOOD! FT by JARREAU, DEJON	27-29	V 2	
03:56	FOUL (PERSONAL) by MILLS, CALEB			
03:56	SUB OUT: MILLS, CALEB			
03:56	SUB IN: HINTON, NATE			
03:56		28-29	V 1	GOOD! FT by KORITA, LAWSON [FB]
03:56		29-29	T	GOOD! FT by KORITA, LAWSON [FB]
03:56				SUB OUT: KORITA, LAWSON
03:56				SUB IN: HORNE, JERIAH
03:37	GOOD! JUMPER by JARREAU, DEJON [PNT]	29-31	V 2	
03:22		2001		TURNOVER (OTHER) by HILL, ISAIAH
03:04	FOUL (OFF) by JARREAU, DEJON			
03:04	TURNOVER (OFFENSIVE) by JARREAU, DEJON			
02:46				MISSED 3PTR by JACKSON, DARIEN
02:43	REBOUND (DEF) by TEAM			
02:24	MISSED 3PTR by HINTON, NATE			
02:20				REBOUND (DEF) by HORNE, JERIAH
01:55		31-31	T	GOOD! LAYUP by JACKSON, DARIEN [PNT]
01:55		51-51		ASSIST by HORNE, JERIAH
01:55	FOUL (PERSONAL) by HINTON, NATE			ASSIST BY HORNE, JERAH
01:55	SUB OUT: HINTON, NATE			
01:55	SUB OUT: HINTON, NATE SUB IN: SASSER, MARCUS			
01:55	SOB IN. SASSEN, MANCOS	32-31	H1	
		32-31		GOOD! FT by JACKSON, DARIEN
01:55 01:55				SUB OUT: JACKSON, DARIEN
		00.04	N/0	SUB IN: KORITA, LAWSON
01:39 01:39	GOOD! 3PTR by JARREAU, DEJON	32-34	V 2	
	ASSIST by WHITE JR, FABIAN			
01:21				MISSED 3PTR by KORITA, LAWSON
01:18	REBOUND (DEF) by SASSER, MARCUS	00.07		
01:15	GOOD! LAYUP by JARREAU, DEJON [FB/PNT]	32-36	V 4	
00:59		34-36	V 2	GOOD! LAYUP by RACHAL, BRANDON [PNT]
00:45	MISSED 3PTR by SASSER, MARCUS			
00:41	REBOUND (OFF) by TEAM			
00:30				FOUL (PERSONAL) by IGBANU, MARTINS
00:30	MISSED FT by GRIMES, QUENTIN			
00:30	REBOUND (OFF) by TEAM			
00:30	GOOD! FT by GRIMES, QUENTIN	34-37	V 3	
00:27				TIMEOUT 30SEC
00:07				MISSED 3PTR by HILL, ISAIAH
00:00	REBOUND (DEF) by GRIMES, QUENTIN			
00:00	TURNOVER (LOSTBALL) by GRIMES, QUENTIN			
				STEAL by HILL, ISAIAH

Houston 37, Tulsa 34

Points from (This Period)	HOU	TLS
In the Paint	14	10
Off Turns	5	4
2nd Chance	6	2
Fast Break	2	6
Bench	18	11

Official Box Score Houston vs Tulsa Second Half Statistics Only January 11, 2020 at Donald W. Reynolds Center - Tulsa, Okla.



Houston 24

No.	Player	S	Pts	FG	3FG	FT	OR	DR	TR	PF	Α	TO	Blk	Stl	Min	+/-
02	MILLS, CALEB	G	9	3-9	0-3	3-4	0	1	1	1	0	4	0	1	17	-9
11	HINTON, NATE	G	0	0-3	0-0	0-0	4	3	7	0	0	0	0	1	13	-7
24	GRIMES, QUENTIN	G	1	0-3	0-2	1-2	0	0	0	0	0	0	0	0	8	3
35	WHITE JR, FABIAN	F	0	0-1	0-0	0-0	3	1	4	2	0	1	1	0	18	-3
55	GRESHAM, BRISON	F	0	0-0	0-0	0-0	0	0	0	2	0	0	0	0	11	-12
00	SASSER, MARCUS	G	8	3-6	2-5	0-0	0	0	0	0	0	1	0	0	7	3
01	HARRIS JR., CHRIS	С	0	0-0	0-0	0-0	3	0	3	2	1	0	1	0	9	7
03	JARREAU, DEJON	G	6	2-6	0-2	2-2	0	2	2	2	1	1	1	1	15	-5
04	GORHAM, JUSTIN	F	0	0-0	0-0	0-0	0	0	0	0	0	0	0	0	2	-2
	TEAM						1	0	1	0		0				
	TOTALS		24	8-28	2-12	6-8	11	7	18	9	2	7	3	3	100	

Shooting By Period

Period	FG	FG%	3FG	3FG%	FT	FT%
2nd Half	8-28	29%	2-12	17%	6-8	75%
Game	22-56	39.3%	9-28	32.1%	8-11	72.7%

Deadball Rebounds: 3,0 *Last FG Half:* HOU -

Tulsa 29

No.	Player	S	Pts	FG	3FG	FT	OR	DR	TR	PF	Α	TO	Blk	Stl	Min	+/-
00	RACHAL, BRANDON	G	6	1-3	0-0	4-4	2	2	4	2	2	0	0	1	20	5
03	JOINER, ELIJAH	G	0	0-1	0-1	0-1	0	0	0	1	1	1	0	1	12	1
05	KORITA, LAWSON	G	0	0-1	0-0	0-0	1	0	1	1	0	0	0	0	7	-7
12	UGBOH, EMMANUEL	С	0	0-0	0-0	0-0	0	0	0	1	0	0	1	0	2	-2
41	HORNE, JERIAH	F	6	2-3	2-3	0-0	0	1	1	0	0	1	1	0	20	5
01	IGBANU, MARTINS	F	5	2-3	0-0	1-2	0	2	2	1	0	2	0	0	19	7
04	HILL, ISAIAH	G	0	0-0	0-0	0-0	0	0	0	0	2	2	0	0	8	4
11	JACKSON, DARIEN	G	12	4-8	3-5	1-1	0	2	2	2	1	0	0	2	13	12
22	JONES, REGGIE	G	0	0-0	0-0	0-0	0	0	0	0	0	0	0	0	0	0
	TEAM						1	2	3	0		2				
	TOTALS		29	9-19	5-9	6-8	4	9	13	8	6	8	2	4	100	

Shooting By Period Period	FG	FG%	3FG	3FG%	FT	FT%	Deadball Rebounds: 2,0 Last FG Half: TLS -
2nd Half	9-19	47%	5-9	56%	6-8	75%	Last FG Hall. 113 -
Game	19-41	46.3%	8-20	40.0%	17-20	85.0%	

Game Notes:	Score	1st	2nd	TOT	Points from (This Period)	HOU	TLS
Officials: Byron Jarrett, Rick Crawford, Garrick Shannon	HOU	37	24	61	In the Paint	8	8
	TLS	34	29	63	Off Turns	9	5
Start Time: 04:00 PM ET Conference Game:					2nd Chance	8	8
Conference Game,					Fast Break	1	3

Fast Break13Bench1417

Official Play-By-Play Houston vs Tulsa Second Half January 11, 2020 at Donald W. Reynolds Center - Tulsa, Okla.



Period 2 Starters:

Houston: 2 MILLS, CALEB (G); 11 HINTON, NATE (G); 24 GRIMES, QUENTIN (G); 35 WHITE JR, FABIAN (F); 55 GRESHAM, BRISON (F); Tulsa: 0 RACHAL, BRANDON (G); 3 JOINER, ELIJAH (G); 5 KORITA, LAWSON (G); 12 UGBOH, EMMANUEL (C); 41 HORNE, JERIAH (F);

HOME: Tu	Margin	Score	VISITORS: Houston	Time
SUB OUT: IGBANU, MAR				20:00
SUB OUT: HILL, IS/				20:00
SUB IN: JOINER, EL				20:00
SUB IN: UGBOH, EMMAN				20:00
			SUB OUT: SASSER, MARCUS	20:00
			SUB OUT: JARREAU, DEJON	20:00
			SUB IN: MILLS, CALEB	20:00
			SUB IN: HINTON, NATE	20:00
	V 5	34-39	GOOD! LAYUP by MILLS, CALEB [PNT]	19:43
MISSED LAYUP by KORITA, LAW				19:15
			BLOCK by WHITE JR, FABIAN	19:15
REBOUND (OFF) by KORITA, LAW				19:11
TURNOVER (SHOTCLOCK) by T				19:07
			MISSED JUMPER by MILLS, CALEB	18:51
			REBOUND (OFF) by HINTON, NATE	18:47
			MISSED LAYUP by HINTON, NATE	18:45
BLOCK by UGBOH, EMMAN				18:45
			REBOUND (OFF) by HINTON, NATE	18:44
FOUL (PERSONAL) by UGBOH, EMMAN				18:44
SUB OUT: UGBOH, EMMAN				18:44
SUB IN: IGBANU, MAR				18:44
	V 7	34-41	GOOD! JUMPER by MILLS, CALEB	18:24
MISSED JUMPER by RACHAL, BRAN				18:01
			REBOUND (DEF) by HINTON, NATE	17:58
FOUL (PERSONAL) by JOINER, EL				17:55
			MISSED FT by GRIMES, QUENTIN	17:55
			REBOUND (OFF) by TEAM	17:55
SUB OUT: JOINER, EL				17:55
SUB OUT: KORITA, LAW				17:55
SUB IN: HILL, IS/				17:55
SUB IN: JACKSON, DAI				17:55
	V 8	34-42	GOOD! FT by GRIMES, QUENTIN [FB]	17:55
GOOD! 3PTR by JACKSON, DAI	V 5	37-42		17:27
ASSIST by HILL, IS/				17:27
			FOUL (PERSONAL) by WHITE JR, FABIAN	17:26
GOOD! FT by JACKSON, DAI	V 4	38-42		17:26
			MISSED 3PTR by MILLS, CALEB	17:07
			REBOUND (OFF) by HINTON, NATE	17:02
FOUL (PERSONAL) by JACKSON, DAI				17:02
			MISSED JUMPER by GRIMES, QUENTIN	16:50
			REBOUND (OFF) by WHITE JR, FABIAN	16:48
			TURNOVER (BADPASS) by MILLS, CALEB	16:45
STEAL by RACHAL, BRAN				16:45
MISSED JUMPER by RACHAL, BRAN				16:26
REBOUND (OFF) by RACHAL, BRAN				16:23
GOOD! 3PTR by JACKSON, DAI	V 1	41-42		16:19
ASSIST by RACHAL, BRAN				16:19
FOUL (PERSONAL) by IGBANU, MAR				16:16
			SUB OUT: GRIMES, QUENTIN	16:16
			SUB IN: JARREAU, DEJON	16:16
			MISSED 3PTR by MILLS, CALEB	15:58
REBOUND (DEF) by JACKSON, DAI				15:53
TURNOVER (BADPASS) by HILL, IS/				15:41
			STEAL by MILLS, CALEB	15:41
			MISSED LAYUP by WHITE JR, FABIAN	15:36
REBOUND (DEF) by JACKSON, DAI				15:32
GOOD! 3PTR by HORNE, JERIAH	H 2	44-42		15:30
ASSIST by JACKSON, DAI				15:30
			TIMEOUT 30SEC	15:23
				15:23
SUB OUT: IGBANU, MAR				15:23
SUB IN: UGBOH, EMMAN				15:23
			SUB OUT: GRESHAM, BRISON	15:23
			SUB IN: HARRIS JR., CHRIS	15:23
			TURNOVER (TRAVEL) by MILLS, CALEB	15:09
				15:09
SUB OUT: UGBOH, EMMAN				15:09
SUB OUT: UGBOH, EMIMAN SUB IN: IGBANU, MAR				15:09
SOD IN. ISBANO, MAR				14:50
			FOUL (PERSONAL) by JARREAU, DEJON FOUL (PERSONAL) by JARREAU, DEJON	14:50

Time	VISITORS: Houston	Score	Margin	HOME: Tulsa
14:32				TURNOVER (BADPASS) by HILL, ISAIAH
14:32	STEAL by HINTON, NATE			
14:27	MISSED LAYUP by HINTON, NATE			
14:27				REBOUND (DEF) by TEAM
14:24 14:24	SUB OUT: JARREAU, DEJON			
14:09	SUB IN: GRIMES, QUENTIN			MISSED 3PTR by JACKSON, DARIEN
14:05	REBOUND (DEF) by HINTON, NATE			
13:52	GOOD! LAYUP by MILLS, CALEB	44-44	T	
13:36				MISSED LAYUP by JACKSON, DARIEN
13:36	BLOCK by HARRIS JR., CHRIS			
13:35				REBOUND (OFF) by TEAM
13:35	SUB OUT: HINTON, NATE			
13:35	SUB IN: JARREAU, DEJON			
13:34		47-44	H 3	GOOD! 3PTR by HORNE, JERIAH
13:34				ASSIST by HILL, ISAIAH
13:09	GOOD! LAYUP by JARREAU, DEJON [PNT]	47-46	H 1	
12:57	SUB OUT: MILLS, CALEB			
12:57	SUB IN: SASSER, MARCUS			
12:46				TURNOVER (BADPASS) by IGBANU, MARTINS
12:19	MISSED 3PTR by GRIMES, QUENTIN			
12:15	REBOUND (OFF) by HARRIS JR., CHRIS			
12:06 12:06				FOUL (PERSONAL) by RACHAL, BRANDON
12:06				SUB OUT: JACKSON, DARIEN SUB IN: KORITA, LAWSON
12:05	GOOD! 3PTR by SASSER, MARCUS	47-49	V 2	SUB IN. KONTA, LAWSON
12:05	ASSIST by JARREAU, DEJON	47-49	V 2	
11:38	ACCION BY CHARLENCE, DEUCIN	49-49	т	GOOD! LAYUP by IGBANU, MARTINS [PNT]
11:19	GOOD! JUMPER by SASSER, MARCUS	49-51	V 2	GOOD: LATOF BY IGDANO, MARTING [FIN]
10:57		1001		MISSED JUMPER by IGBANU, MARTINS
10:51				REBOUND (OFF) by RACHAL, BRANDON
10:51		51-51	т	GOOD! DUNK by RACHAL, BRANDON
10:39	MISSED 3PTR by SASSER, MARCUS			
10:35	REBOUND (OFF) by WHITE JR, FABIAN			
10:27	MISSED 3PTR by GRIMES, QUENTIN			
10:23	REBOUND (OFF) by HARRIS JR., CHRIS			
10:22	GOOD! 3PTR by SASSER, MARCUS	51-54	V 3	
10:22	ASSIST by HARRIS JR., CHRIS			
09:45	FOUL (PERSONAL) by WHITE JR, FABIAN			
09:45				
09:45	SUB OUT: WHITE JR, FABIAN			
09:45	SUB IN: GORHAM, JUSTIN			
09:45				SUB OUT: HILL, ISAIAH
09:45				SUB IN: JOINER, ELIJAH
09:45	SUB OUT: GRIMES, QUENTIN			
09:45	SUB IN: MILLS, CALEB			
09:45				MISSED FT by IGBANU, MARTINS
09:45		50.51		REBOUND (OFF) by TEAM
09:45		52-54	V 2	GOOD! FT by IGBANU, MARTINS
09:19	MISSED 3PTR by JARREAU, DEJON			
09:12	REBOUND (OFF) by HARRIS JR., CHRIS			
09:11	MISSED 3PTR by SASSER, MARCUS			
09:05 08:43	FOUL (PERSONAL) by HARRIS JR., CHRIS			REBOUND (DEF) by HORNE, JERIAH
08:23	FOUL (FERSONAL) BY HARRIS JR., CHRIS	54-54	T	GOOD! JUMPER by IGBANU, MARTINS
08:04		54-54		FOUL (PERSONAL) by KORITA, LAWSON
08:03	GOOD! FT by MILLS, CALEB	54-55	V 1	
08:03	SUB OUT: HARRIS JR., CHRIS	0400		
08:03	SUB OUT: GORHAM, JUSTIN			
08:03	SUB IN: WHITE JR, FABIAN			
08:03	SUB IN: GRESHAM, BRISON			
08:03	GOOD! FT by MILLS, CALEB	54-56	V 2	
07:41	-			
07:41				SUB OUT: KORITA, LAWSON
07:41				SUB IN: JACKSON, DARIEN
07:35				TURNOVER (SHOTCLOCK) by TEAM
07:13	TURNOVER (BADPASS) by SASSER, MARCUS			
07:13				STEAL by JOINER, ELIJAH
07:08				MISSED 3PTR by HORNE, JERIAH
07:03	REBOUND (DEF) by MILLS, CALEB			
06:49	MISSED JUMPER by MILLS, CALEB			
06:46	REBOUND (OFF) by TEAM			
06:39	TURNOVER (BADPASS) by JARREAU, DEJON			
06:39	SUB OUT: SASSER, MARCUS			
06:39	SUB IN: HINTON, NATE			
06:28				TURNOVER (BADPASS) by JOINER, ELIJAH
06:28	SUB OUT: GRESHAM, BRISON			
	SUB IN: HARRIS JR., CHRIS			
06:28				
06:28 06:02 06:02	GOOD! FT by JARREAU, DEJON	54-57	V 3	FOUL (PERSONAL) by JACKSON, DARIEN

Time	VISITORS: Houston	Score	Margin	HOME: Tulsa
06:02	GOOD! FT by JARREAU, DEJON	54-58	V 4	
05:36				TURNOVER (LOSTBALL) by HORNE, JERIAH
05:36	STEAL by JARREAU, DEJON			
05:32	GOOD! LAYUP by JARREAU, DEJON	54-60	V 6	
05:20				MISSED 3PTR by JACKSON, DARIEN
05:15	REBOUND (DEF) by JARREAU, DEJON			
05:03	MISSED LAYUP by HINTON, NATE			
05:03				BLOCK by HORNE, JERIAH
04:58	REBOUND (OFF) by WHITE JR, FABIAN			
04:57	MISSED 3PTR by MILLS, CALEB			
04:55	REBOUND (OFF) by HINTON, NATE			
04:46	MISSED JUMPER by JARREAU, DEJON			
04:43				REBOUND (DEF) by IGBANU, MARTINS
04:43	FOUL (PERSONAL) by HARRIS JR., CHRIS			
04:43	SUB OUT: HARRIS JR., CHRIS			
04:43	SUB IN: GRESHAM, BRISON			
04:23		56-60	V 4	GOOD! DUNK by JACKSON, DARIEN
04:23				ASSIST by RACHAL, BRANDON
03:54				
03:52	MISSED 3PTR by JARREAU, DEJON			
03:48				REBOUND (DEF) by IGBANU, MARTINS
03:34				TURNOVER (TRAVEL) by IGBANU, MARTINS
03:07	MISSED JUMPER by MILLS, CALEB			
03:04				REBOUND (DEF) by RACHAL, BRANDON
02:46				MISSED 3PTR by JOINER, ELIJAH
02:43	REBOUND (DEF) by HINTON, NATE			
02:39	TIMEOUT TEAM			
02:18	TURNOVER (BADPASS) by WHITE JR, FABIAN			
02:18				STEAL by JACKSON, DARIEN
02:14				MISSED LAYUP by JACKSON, DARIEN
02:14	BLOCK by JARREAU, DEJON			
02:08	REBOUND (DEF) by WHITE JR, FABIAN			
01:48				FOUL (PERSONAL) by RACHAL, BRANDON
01:48	MISSED FT by MILLS, CALEB			
01:48	REBOUND (OFF) by TEAM			
01:48	GOOD! FT by MILLS, CALEB	56-61	V 5	
01:38		59-61	V 2	GOOD! 3PTR by JACKSON, DARIEN
01:38				ASSIST by JOINER, ELIJAH
01:18	TURNOVER (LOSTBALL) by MILLS, CALEB			
01:18				STEAL by JACKSON, DARIEN
01:09	FOUL (PERSONAL) by GRESHAM, BRISON			
01:09		60-61	V 1	GOOD! FT by RACHAL, BRANDON
01:09		61-61	Т	GOOD! FT by RACHAL, BRANDON
00:57	MISSED JUMPER by JARREAU, DEJON			
00:54				REBOUND (DEF) by RACHAL, BRANDON
00:38				TIMEOUT TEAM
00:34	FOUL (PERSONAL) by GRESHAM, BRISON			
00:34		62-61	H1	GOOD! FT by RACHAL, BRANDON
00:34		63-61	H 2	GOOD! FT by RACHAL, BRANDON
00:34	TIMEOUT 30SEC			
00:23	TURNOVER (OTHER) by MILLS, CALEB			
00:23				SUB OUT: JACKSON, DARIEN
00:23				SUB IN: KORITA, LAWSON
00:23	SUB OUT: WHITE JR, FABIAN			
00:23	SUB IN: SASSER, MARCUS			
00:16				TIMEOUT 30SEC
00:13	FOUL (PERSONAL) by MILLS, CALEB			
00:13				SUB OUT: KORITA, LAWSO
00:13				SUB IN: JACKSON, DARIEN
00:13				MISSED FT by JOINER, ELIJAH
00:10	REBOUND (DEF) by JARREAU, DEJON			
00:03	MISSED 3PTR by SASSER, MARCUS			
00:00	· · · · ·			REBOUND (DEF) by TEAN

Houston 61, Tulsa 63

Points from (This Period)	HOU	TLS
In the Paint	8	8
Off Turns	9	5
2nd Chance	8	8
Fast Break	1	3
Bench	14	17

Official Scoring/Possession Reference Chart Houston vs Tulsa Period 1 January 11, 2020 at Donald W. Reynolds Center - Tulsa, Okla.



Period 1 <u>Starters:</u>

Houston: 2 MILLS, CALEB (G); 11 HINTON, NATE (G); 24 GRIMES, QUENTIN (G); 35 WHITE JR, FABIAN (F); 55 GRESHAM, BRISON (F); Tulsa: 0 RACHAL, BRANDON (G); 3 JOINER, ELIJAH (G); 5 KORITA, LAWSON (G); 12 UGBOH, EMMANUEL (C); 41 HORNE, JERIAH (F);

Time	VISITORS: Houston	Score	Margin	HOME: Tulsa
18:12		3-0	H 3	GOOD! 3PTR by KORITA, LAWSON
17:19		5-0	H 5	GOOD! JUMPER by RACHAL, BRANDON [FB]
17:00	GOOD! 3PTR by MILLS, CALEB	5-3	H 2	
16:34		8-3	H 5	GOOD! 3PTR by RACHAL, BRANDON
16:19	GOOD! 3PTR by GRIMES, QUENTIN	8-6	H 2	
15:49		10-6	H 4	GOOD! JUMPER by JOINER, ELIJAH
14:39		11-6	H 5	GOOD! FT by IGBANU, MARTINS
14:23	GOOD! LAYUP by MILLS, CALEB [PNT]	11-8	H 3	
14:02		13-8	H 5	GOOD! LAYUP by JACKSON, DARIEN
13:36	GOOD! LAYUP by HINTON, NATE	13-10	Н 3	
13:12	GOOD! 3PTR by MILLS, CALEB	13-13	Т	
11:24	GOOD! 3PTR by MILLS, CALEB	13-16	V 3	
11:05		15-16	V 1	GOOD! JUMPER by RACHAL, BRANDON [PNT]
11:05		16-16	Т	GOOD! FT by RACHAL, BRANDON
10:39		17-16	H 1	GOOD! FT by RACHAL, BRANDON
10:39		18-16	H 2	GOOD! FT by RACHAL, BRANDON
10:24		20-16	H 4	GOOD! LAYUP by JACKSON, DARIEN [FB]
10:13	GOOD! DUNK by HARRIS JR., CHRIS [PNT]	20-18	H 2	
09:44		21-18	Н 3	GOOD! FT by HORNE, JERIAH
09:44		22-18	H 4	GOOD! FT by HORNE, JERIAH
09:01		23-18	H 5	GOOD! FT by HORNE, JERIAH
09:01		24-18	H 6	GOOD! FT by HORNE, JERIAH
08:32	GOOD! 3PTR by SASSER, MARCUS	24-21	Н 3	
06:41		27-21	H 6	GOOD! 3PTR by HILL, ISAIAH
06:28	GOOD! 3PTR by SASSER, MARCUS	27-24	Н 3	
05:16	GOOD! JUMPER by MILLS, CALEB [PNT]	27-26	H 1	
04:03	GOOD! LAYUP by JARREAU, DEJON [PNT]	27-28	V 1	
04:03	GOOD! FT by JARREAU, DEJON	27-29	V 2	
03:56		28-29	V 1	GOOD! FT by KORITA, LAWSON [FB]
03:56		29-29	Т	GOOD! FT by KORITA, LAWSON [FB]
03:37	GOOD! JUMPER by JARREAU, DEJON [PNT]	29-31	V 2	
01:55		31-31	Т	GOOD! LAYUP by JACKSON, DARIEN [PNT]
01:55		32-31	H 1	GOOD! FT by JACKSON, DARIEN
01:39	GOOD! 3PTR by JARREAU, DEJON	32-34	V 2	
01:15	GOOD! LAYUP by JARREAU, DEJON [FB/PNT]	32-36	V 4	
00:59		34-36	V 2	GOOD! LAYUP by RACHAL, BRANDON [PNT]
00:30	GOOD! FT by GRIMES, QUENTIN	34-37	V 3	

Houston 37, Tulsa 34

Official Scoring/Possession Reference Chart Houston vs Tulsa Period 2 January 11, 2020 at Donald W. Reynolds Center - Tulsa, Okla.



Period 2 Starters:

Houston: 2 MILLS, CALEB (G); 11 HINTON, NATE (G); 24 GRIMES, QUENTIN (G); 35 WHITE JR, FABIAN (F); 55 GRESHAM, BRISON (F); Tulsa: 0 RACHAL, BRANDON (G); 3 JOINER, ELIJAH (G); 5 KORITA, LAWSON (G); 12 UGBOH, EMMANUEL (C); 41 HORNE, JERIAH (F);

Time	VISITORS: Houston	Score	Margin	HOME: Tulsa
19:43	GOOD! LAYUP by MILLS, CALEB [PNT]	34-39	V 5	
18:24	GOOD! JUMPER by MILLS, CALEB	34-41	V 7	
17:55	GOOD! FT by GRIMES, QUENTIN [FB]	34-42	V 8	
17:27		37-42	V 5	GOOD! 3PTR by JACKSON, DARIEN
17:26		38-42	V 4	GOOD! FT by JACKSON, DARIEN
16:19		41-42	V 1	GOOD! 3PTR by JACKSON, DARIEN
15:30		44-42	H 2	GOOD! 3PTR by HORNE, JERIAH [FB]
13:52	GOOD! LAYUP by MILLS, CALEB	44-44	Т	
13:34		47-44	H 3	GOOD! 3PTR by HORNE, JERIAH
13:09	GOOD! LAYUP by JARREAU, DEJON [PNT]	47-46	H 1	
12:05	GOOD! 3PTR by SASSER, MARCUS	47-49	V 2	
11:38		49-49	Т	GOOD! LAYUP by IGBANU, MARTINS [PNT]
11:19	GOOD! JUMPER by SASSER, MARCUS	49-51	V 2	
10:51		51-51	Т	GOOD! DUNK by RACHAL, BRANDON
10:22	GOOD! 3PTR by SASSER, MARCUS	51-54	V 3	
09:45		52-54	V 2	GOOD! FT by IGBANU, MARTINS
08:23		54-54	т	GOOD! JUMPER by IGBANU, MARTINS
08:03	GOOD! FT by MILLS, CALEB	54-55	V 1	
08:03	GOOD! FT by MILLS, CALEB	54-56	V 2	
06:02	GOOD! FT by JARREAU, DEJON	54-57	V 3	
06:02	GOOD! FT by JARREAU, DEJON	54-58	V 4	
05:32	GOOD! LAYUP by JARREAU, DEJON	54-60	V 6	
04:23		56-60	V 4	GOOD! DUNK by JACKSON, DARIEN
01:48	GOOD! FT by MILLS, CALEB	56-61	V 5	
01:38		59-61	V 2	GOOD! 3PTR by JACKSON, DARIEN
01:09		60-61	V 1	GOOD! FT by RACHAL, BRANDON
01:09		61-61	т	GOOD! FT by RACHAL, BRANDON
00:34		62-61	H 1	GOOD! FT by RACHAL, BRANDON
00:34		63-61	H 2	GOOD! FT by RACHAL, BRANDON

Houston 61, Tulsa 63



Official Substitutions Log Houston vs Tulsa Period 1 January 11, 2020 at Donald W. Reynolds Center - Tulsa, Okla.

VISITORS: Houston	Time	Score	HOME: Tulsa
2 MILLS,CALEB			0 RACHAL, BRANDON
11 HINTON,NATE			3 JOINER, ELIJAH
24 GRIMES,QUENTIN			5 KORITA, LAWSON
35 WHITE JR,FABIAN 55 GRESHAM,BRISON			12 UGBOH,EMMANUEL 41 HORNE,JERIAH
55 GRESHAW, BRISON	17:49	0-3	SUB OUT: UGBOH,EMMANUEL
	17:49	0-0	SUB IN: IGBANU, MARTINS
	16:02	6-8	SUB OUT: KORITA, LAWSON
	16:02		SUB IN: JACKSON, DARIEN
	14:39	6-10	SUB OUT: RACHAL, BRANDON
	14:39		SUB OUT: JOINER, ELIJAH
	14:39		SUB IN: HILL,ISAIAH
	14:39		SUB IN: KORITA, LAWSON
SUB OUT: 35 WHITE JR, FABIAN	14:39		
SUB OUT: 55 GRESHAM, BRISON	14:39		
SUB IN: 1 HARRIS JR., CHRIS	14:39		
SUB IN: 4 GORHAM, JUSTIN	14:39	10.10	
	13:23	10-13	SUB OUT: HILL, ISAIAH
	13:23 13:23		SUB OUT: JACKSON,DARIEN SUB OUT: HORNE,JERIAH
	13:23		SUB IN: RACHAL, BRANDON
	13:23		SUB IN: TOO IAL, BIONDON
	13:23		SUB IN: JONES, REGGIE
	12:38	13-13	SUB OUT: JONES, REGGIE
	12:38		SUB IN: JACKSON, DARIEN
SUB OUT: 11 HINTON,NATE	12:38		
SUB IN: 3 JARREAU, DEJON	12:38		
	11:05	16-15	SUB OUT: IGBANU, MARTINS
	11:05		SUB IN: HORNE, JERIAH
SUB OUT: 24 GRIMES, QUENTIN	11:05		
SUB IN: 11 HINTON,NATE	11:05		
	09:44	18-21	SUB OUT: JOINER, ELIJAH
	09:44		SUB IN: HILL,ISAIAH
SUB OUT: 2 MILLS,CALEB	09:44		
SUB IN: 00 SASSER, MARCUS	09:44	40.00	
SUB OUT: 1 HARRIS JR., CHRIS	09:17	18-22	
SUB OUT: 3 JARREAU, DEJON SUB IN: 24 GRIMES, QUENTIN	09:17		
SUB IN: 55 GRESHAM, BRISON	09:17		
SOB IN. 35 CRECHAW, BRICON	07:41	21-24	SUB OUT: RACHAL, BRANDON
	07:41		SUB OUT: JACKSON,DARIEN
	07:41		SUB IN: IGBANU, MARTINS
	07:41		SUB IN: JONES, REGGIE
SUB OUT: 4 GORHAM, JUSTIN	07:41		
SUB IN: 35 WHITE JR, FABIAN	07:41		
	05:42	24-27	SUB OUT: HILL, ISAIAH
	05:42		SUB OUT: KORITA, LAWSON
	05:42		SUB OUT: HORNE, JERIAH
	05:42		SUB IN: RACHAL, BRANDON
	05:42		SUB IN: JOINER, ELIJAH
	05:42		SUB IN: JACKSON, DARIEN
SUB OUT: 11 HINTON, NATE	05:42		
SUB IN: 2 MILLS, CALEB	05:42	00.07	
SUB OUT: 00 SASSER, MARCUS	04:21	26-27	
SUB IN: 3 JARREAU, DEJON	04:21	28-27	SUB OUT: JONES, REGGIE
	04:03	20-21	SUB OUT. JOINES, REGGIE SUB IN: KORITA, LAWSON
	04:03		SUB IN: KORITA, LAWSON SUB OUT: JOINER, ELIJAH
	04:03		SUB IN: HILL, ISAIAH
SUB OUT: 2 MILLS,CALEB	03:56	29-27	
SUB IN: 11 HINTON,NATE	03:56		
	03:56		SUB OUT: KORITA,LAWSON
	03:56		SUB IN: HORNE, JERIAH
SUB OUT: 11 HINTON,NATE	01:55	31-31	
SUB IN: 00 SASSER,MARCUS	01:55		
	01:55		SUB OUT: JACKSON, DARIEN

Official Substitutions Log Houston vs Tulsa Period 2 January 11, 2020 at Donald W. Reynolds Center - Tulsa, Okla.

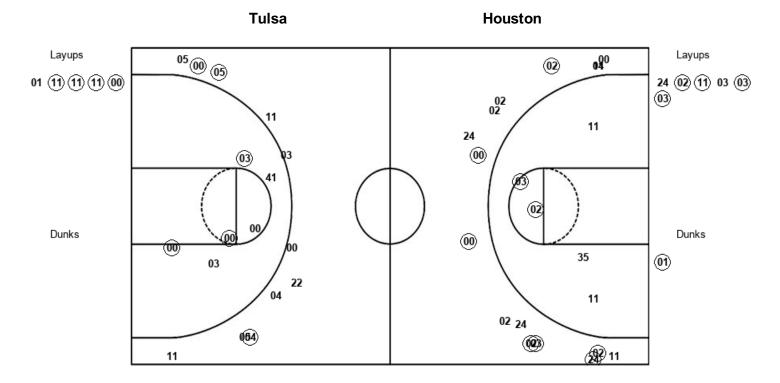


VISITORS: Houston	Time	Score	HOME: Tulsa
2 MILLS,CALEB			0 RACHAL, BRANDON
11 HINTON, NATE			3 JOINER, ELIJAH
24 GRIMES,QUENTIN			5 KORITA,LAWSON
35 WHITE JR,FABIAN			12 UGBOH, EMMANUEL
55 GRESHAM, BRISON			41 HORNE, JERIAH
	20:00	-	SUB OUT: IGBANU, MARTINS
	20:00		SUB OUT: HILL, ISAIAH
	20:00		SUB IN: JOINER, ELIJAH
	20:00		SUB IN: UGBOH, EMMANUEL
SUB OUT: 00 SASSER, MARCUS	20:00		
SUB OUT: 3 JARREAU, DEJON	20:00		
SUB IN: 2 MILLS,CALEB	20:00		
SUB IN: 11 HINTON, NATE	20:00		
	18:44	39-34	SUB OUT: UGBOH, EMMANUEL
	18:44		SUB IN: IGBANU, MARTINS
	17:55	41-34	SUB OUT: JOINER, ELIJAH
	17:55		SUB OUT: KORITA,LAWSON
	17:55		SUB IN: HILL, ISAIAH
	17:55		SUB IN: JACKSON, DARIEN
SUB OUT: 24 GRIMES, QUENTIN	16:16	42-41	
SUB IN: 3 JARREAU, DEJON	16:16		
	15:23	42-44	SUB OUT: IGBANU, MARTINS
	15:23		SUB IN: UGBOH, EMMANUEL
SUB OUT: 55 GRESHAM, BRISON	15:23		
SUB IN: 1 HARRIS JR., CHRIS	15:23		
	15:09	42-44	SUB OUT: UGBOH, EMMANUEL
	15:09		SUB IN: IGBANU, MARTINS
SUB OUT: 3 JARREAU, DEJON	14:24	42-44	
SUB IN: 24 GRIMES, QUENTIN	14:24		
	13:35	44-44	
SUB IN: 3 JARREAU, DEJON	13:35	40.47	
SUB OUT: 2 MILLS, CALEB	12:57 12:57	46-47	
SUB IN: 00 SASSER, MARCUS		46-47	
	12:06	40-47	SUB OUT: JACKSON,DARIEN SUB IN: KORITA,LAWSON
SUB OUT: 35 WHITE JR,FABIAN	09:45	54-51	SUB IN. RONTA, LAWSON
SUB IN: 4 GORHAM, JUSTIN	09:45	34-31	
305 IN. 4 GORI ANI, 303 IN	09:45		SUB OUT: HILL,ISAIAH
	09:45		SUB IN: JOINER, ELIJAH
SUB OUT: 24 GRIMES, QUENTIN	09:45		
SUB IN: 2 MILLS,CALEB	09:45		
SUB OUT: 1 HARRIS JR.,CHRIS	08:03	55-54	
SUB OUT: 4 GORHAM,JUSTIN	08:03	33-34	
SUB IN: 35 WHITE JR,FABIAN	08:03		
SUB IN: 55 GRESHAM, BRISON	08:03		
	07:41	56-54	SUB OUT: KORITA, LAWSON
	07:41		SUB IN: JACKSON, DARIEN
SUB OUT: 00 SASSER, MARCUS	06:39	56-54	
SUB IN: 11 HINTON,NATE	06:39		
SUB OUT: 55 GRESHAM,BRISON	06:28	56-54	
SUB IN: 1 HARRIS JR., CHRIS	06:28		
SUB OUT: 1 HARRIS JR.,CHRIS	04:43	60-54	
SUB IN: 55 GRESHAM, BRISON	04:43		
· · · · · · · · · · · · · · · · · · ·	00:23	61-63	SUB OUT: JACKSON, DARIEN
	00:23		SUB IN: KORITA, LAWSON
SUB OUT: 35 WHITE JR, FABIAN	00:23		
SUB IN: 00 SASSER, MARCUS	00:23		
	00:13	61-63	SUB OUT: KORITA,LAWSON
	00:13		SUB IN: JACKSON, DARIEN

Houston 61, Tulsa 63

Official Shot Chart Houston vs Tulsa PERIOD 1 Shots January 11, 2020 at Donald W. Reynolds Center - Tulsa, Okla.

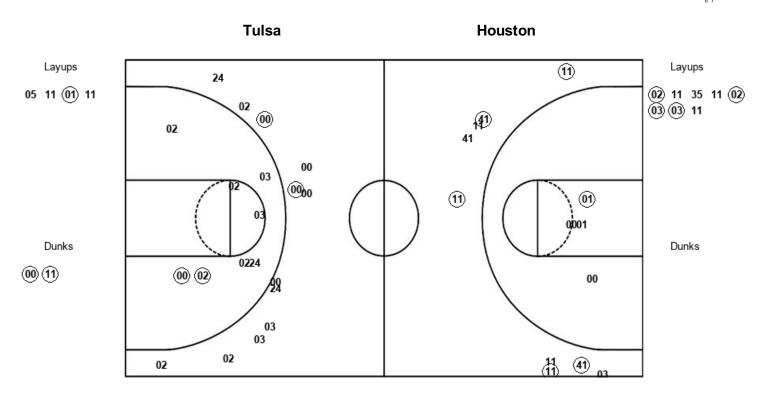




TLS : Period 1	Made	Att	Pct
Layups	4	5	80.0
Dunks	0	0	0
2PT Field Goals	7	11	63.6
3PT Field Goals	3	11	27.3
Total Field Goals	10	22	45.5

HOU : Period 1	Made	Att	Pct
Layups	4	6	66.7
Dunks	1	1	100.0
2PT Field Goals	7	12	58.3
3PT Field Goals	7	16	43.8
Total Field Goals	14	28	50.0

Official Shot Chart Houston vs Tulsa PERIOD 2 Shots January 11, 2020 at Donald W. Reynolds Center - Tulsa, Okla.



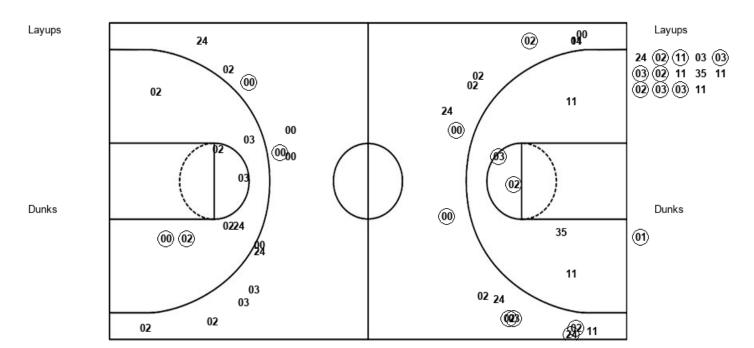
TLS : Period 2	Made	Att	Pct
Layups	1	4	25.0
Dunks	2	2	100.0
2PT Field Goals	4	10	40.0
3PT Field Goals	5	9	55.6
Total Field Goals	9	19	47.4

HOU : Period 2	Made	Att	Pct
Layups	4	8	50.0
Dunks	0	0	0
2PT Field Goals	6	16	37.5
3PT Field Goals	2	12	16.7
Total Field Goals	8	28	28.6



Official Shot Chart Houston vs Tulsa Houston Team Shots January 11, 2020 at Donald W. Reynolds Center - Tulsa, Okla.



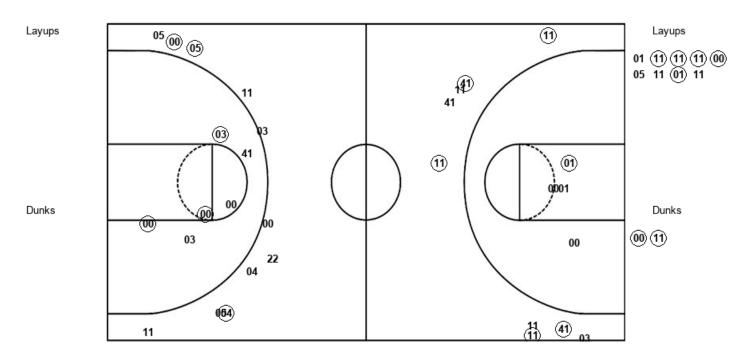


HOU : Period 1	Made	Att	Pct
Layups	4	6	66.7
Dunks	1	1	100.0
2PT Field Goals	7	12	58.3
3PT Field Goals	7	16	43.8
Total Field Goals	14	28	50.0

HOU : Period 2	Made	Att	Pct
Layups	4	8	50.0
Dunks	0	0	0
2PT Field Goals	6	16	37.5
3PT Field Goals	2	12	16.7
Total Field Goals	8	28	28.6

Official Shot Chart Houston vs Tulsa Tulsa Team Shots January 11, 2020 at Donald W. Reynolds Center - Tulsa, Okla.





TLS : Period 1	Made	Att	Pct
Layups	4	5	80.0
Dunks	0	0	0
2PT Field Goals	7	11	63.6
3PT Field Goals	3	11	27.3
Total Field Goals	10	22	45.5

TLS : Period 2	Made	Att	Pct
Layups	1	4	25.0
Dunks	2	2	100.0
2PT Field Goals	4	10	40.0
3PT Field Goals	5	9	55.6
Total Field Goals	9	19	47.4