

November 26, 2019 • Lahaina Civic Center - Lahaina



FINAL STATISTICS

Official Box Score Dayton vs Virginia Tech Game Totals -- Final Statistics November 26, 2019 at Lahaina Civic Center - Lahaina



| Dayton | 89 |
|--------|----|
|--------|----|

| No. | Player | S | Pts | FG | 3FG | FT | OR | DR | TR | PF | Α | то | Blk | Stl | Min | +/- |
|-----|-------------------|---|-----|-------|-------|------|----|----|----|----|----|----|-----|-----|-----|-----|
| 00 | CHATMAN, RODNEY | G | 13 | 5-9 | 3-5 | 0-1 | 0 | 2 | 2 | 3 | 4 | 1 | 1 | 0 | 28 | 25 |
| 01 | TOPPIN, OBI | F | 24 | 10-14 | 3-5 | 1-2 | 0 | 8 | 8 | 1 | 1 | 2 | 0 | 0 | 33 | 25 |
| 03 | LANDERS, TREY | G | 13 | 5-7 | 0-1 | 3-4 | 2 | 4 | 6 | 3 | 1 | 0 | 0 | 1 | 29 | 28 |
| 10 | CRUTCHER, JALEN | G | 6 | 2-6 | 2-5 | 0-0 | 1 | 1 | 2 | 2 | 9 | 5 | 0 | 1 | 33 | 21 |
| 33 | MIKESELL, RYAN | F | 10 | 4-5 | 1-2 | 1-3 | 2 | 3 | 5 | 4 | 2 | 1 | 0 | 0 | 15 | 9 |
| 02 | WATSON, IBI | G | 6 | 2-6 | 1-4 | 1-2 | 1 | 4 | 5 | 1 | 2 | 2 | 0 | 0 | 24 | 18 |
| 31 | MATOS, JHERY | G | 5 | 2-2 | 1-1 | 0-0 | 0 | 1 | 1 | 2 | 1 | 0 | 0 | 0 | 6 | 6 |
| 35 | COHILL, DWAYNE | G | 4 | 1-2 | 0-1 | 2-2 | 0 | 0 | 0 | 1 | 1 | 2 | 0 | 0 | 15 | 2 |
| 40 | JOHNSON, CHASE | F | 4 | 2-2 | 0-0 | 0-0 | 0 | 4 | 4 | 2 | 0 | 1 | 0 | 0 | 12 | -1 |
| 51 | SWERLEIN, DREW | G | 0 | 0-0 | 0-0 | 0-0 | 0 | 0 | 0 | 0 | 0 | 0 | 0 | 0 | 1 | 2 |
| 52 | GREER, CAMRON | G | 2 | 1-1 | 0-0 | 0-0 | 0 | 0 | 0 | 2 | 0 | 0 | 0 | 0 | 2 | -1 |
| 53 | WILSON, CHRISTIAN | G | 2 | 1-1 | 0-0 | 0-0 | 0 | 0 | 0 | 0 | 1 | 0 | 0 | 0 | 2 | 1 |
| | TEAM | | | | | | 2 | 3 | 5 | 0 | | 0 | | | | |
| | TOTALS | | 89 | 35-55 | 11-24 | 8-14 | 8 | 30 | 38 | 21 | 22 | 14 | 1 | 2 | 200 | |

Shooting By Period

| Game | 35-55 | 63.6% | 11-24 | 45.8% | 8-14 | 57.1% | Technical Fouls: |
|----------|-------|-------|-------|-------|------|-------|------------------|
| 2nd Half | 16-26 | 62% | 3-10 | 30% | 5-8 | 63% | Largest lead: By |
| 1st Half | 19-29 | 66% | 8-14 | 57% | 3-6 | 50% | Biggest Run: 10- |
| Period | FG | FG% | 3FG | 3FG% | FT | FT% | Last FG: 2nd-00: |

Deadball Rebounds: 1,0 Last FG: 2nd-00:09 Biggest Run: 10-0 Largest lead: By 28 at 2-00 Technical Fouls: None.

Virginia Tech 62

| No. | Player | S | Pts | FG | 3FG | FT | OR | DR | TR | PF | Α | ТО | Blk | Stl | Min | +/- |
|-----|--------------------|---|-----|-------|------|-------|----|----|----|----|----|----|-----|-----|-----|-----|
| 02 | NOLLEY II, LANDERS | F | 15 | 5-13 | 3-6 | 2-2 | 0 | 6 | 6 | 3 | 1 | 3 | 0 | 1 | 24 | -7 |
| 03 | BEDE, WABISSA | G | 6 | 2-9 | 0-4 | 2-3 | 0 | 2 | 2 | 3 | 6 | 1 | 0 | 3 | 34 | -22 |
| 04 | ALLEYNE, NAHIEM | G | 9 | 3-8 | 0-1 | 3-5 | 0 | 2 | 2 | 2 | 3 | 1 | 0 | 0 | 31 | -22 |
| 14 | HORNE, P.J. | F | 7 | 3-4 | 1-2 | 0-0 | 1 | 2 | 3 | 2 | 1 | 1 | 2 | 1 | 28 | -11 |
| 23 | RADFORD, TYRECE | G | 6 | 2-3 | 0-1 | 2-2 | 1 | 1 | 2 | 3 | 1 | 1 | 0 | 1 | 20 | -19 |
| 00 | CATTOOR, HUNTER | G | 12 | 4-7 | 4-6 | 0-2 | 0 | 1 | 1 | 3 | 0 | 1 | 0 | 1 | 31 | -18 |
| 01 | WILKINS, ISAIAH | G | 3 | 1-3 | 0-1 | 1-2 | 0 | 3 | 3 | 1 | 1 | 0 | 1 | 0 | 13 | -12 |
| 15 | CONE, JALEN | G | 0 | 0-1 | 0-0 | 0-0 | 0 | 0 | 0 | 2 | 0 | 1 | 0 | 0 | 7 | -8 |
| 21 | OJIAKO, JOHN | F | 4 | 2-3 | 0-0 | 0-2 | 1 | 0 | 1 | 0 | 0 | 0 | 0 | 0 | 12 | -16 |
| | TEAM | | | | | | 1 | 0 | 1 | 0 | | 1 | | | | |
| | TOTALS | | 62 | 22-51 | 8-21 | 10-18 | 4 | 17 | 21 | 19 | 13 | 10 | 3 | 7 | 200 | |
| | | | | | | | | | | | | | | | | |

| Shooting By Period Period | FG | FG% | 3FG | 3FG% | FT | FT% | Deadball Rebounds: 3,0 Last FG: 2nd-00:33 |
|-------------------------------------|-------|-------|------|-------|-------|-------|--|
| 1st Half | 11-24 | 46% | 5-12 | 42% | 4-8 | 50% | Biggest Run: 7-0 |
| 2nd Half | 11-27 | 41% | 3-9 | 33% | 6-10 | 60% | Largest lead: By 3 at 1-19 |
| Game | 22-51 | 43.1% | 8-21 | 38.1% | 10-18 | 55.6% | Technical Fouls: None. |

| Game Notes: | Score | 1st | 2nd | TOT | Points from | DAY | VT |
|--|----------------------------------|-----------------------|----------------|-----|--------------|-----|----|
| Officials: Joe Lindsay,Les Jones,Ray Perone | DAY | 49 | 40 | 89 | In the Paint | 48 | 24 |
| Attendance: 2400 | VT | 31 | 31 | 62 | Off Turns | 15 | 11 |
| Start Time: 08:03 PM ET | | | | | 2nd Chance | 11 | 0 |
| End Time: 10:05 PM ET | DAY led for 37:0 | 4. VT led for | 0:37. | | Fast Break | 12 | 5 |
| Game Duration: 2:01 Neutral Court; | Game was tied f Times tied: 2 | or 2:20. Lead Char | nges: 1 | | Bench | 23 | 19 |

Official Box Score Dayton vs Virginia Tech First Half Statistics Only November 26, 2019 at Lahaina Civic Center - Lahaina



Dayton 49

| No. | Player | S | Pts | FG | 3FG | FT | OR | DR | TR | PF | Α | TO | Blk | Stl | Min | +/- |
|-----|-------------------|---|-----|-------|------|-----|----|----|----|----|----|----|-----|-----|-----|-----|
| 00 | CHATMAN, RODNEY | G | 8 | 3-4 | 2-3 | 0-0 | 0 | 1 | 1 | 2 | 3 | 0 | 0 | 0 | 15 | 20 |
| 01 | TOPPIN, OBI | F | 14 | 5-9 | 3-5 | 1-2 | 0 | 3 | 3 | 1 | 1 | 2 | 0 | 0 | 18 | 16 |
| 03 | LANDERS, TREY | G | 8 | 3-4 | 0-0 | 2-3 | 2 | 3 | 5 | 1 | 1 | 0 | 0 | 0 | 16 | 23 |
| 10 | CRUTCHER, JALEN | G | 6 | 2-4 | 2-4 | 0-0 | 1 | 0 | 1 | 1 | 5 | 2 | 0 | 1 | 17 | 16 |
| 33 | MIKESELL, RYAN | F | 5 | 2-2 | 1-1 | 0-1 | 1 | 2 | 3 | 0 | 2 | 1 | 0 | 0 | 8 | 8 |
| 02 | WATSON, IBI | G | 2 | 1-3 | 0-1 | 0-0 | 1 | 3 | 4 | 0 | 1 | 1 | 0 | 0 | 10 | 6 |
| 31 | MATOS, JHERY | G | 2 | 1-1 | 0-0 | 0-0 | 0 | 1 | 1 | 2 | 0 | 0 | 0 | 0 | 4 | 5 |
| 35 | COHILL, DWAYNE | G | 2 | 1-1 | 0-0 | 0-0 | 0 | 0 | 0 | 1 | 0 | 2 | 0 | 0 | 7 | -3 |
| 40 | JOHNSON, CHASE | F | 2 | 1-1 | 0-0 | 0-0 | 0 | 1 | 1 | 1 | 0 | 0 | 0 | 0 | 6 | -1 |
| 51 | SWERLEIN, DREW | G | 0 | 0-0 | 0-0 | 0-0 | 0 | 0 | 0 | 0 | 0 | 0 | 0 | 0 | 0 | 0 |
| 52 | GREER, CAMRON | G | 0 | 0-0 | 0-0 | 0-0 | 0 | 0 | 0 | 0 | 0 | 0 | 0 | 0 | 0 | 0 |
| 53 | WILSON, CHRISTIAN | G | 0 | 0-0 | 0-0 | 0-0 | 0 | 0 | 0 | 0 | 0 | 0 | 0 | 0 | 0 | 0 |
| | TEAM | | | | | | 1 | 1 | 2 | 0 | | 0 | | | | |
| | TOTALS | | 49 | 19-29 | 8-14 | 3-6 | 6 | 15 | 21 | 9 | 13 | 8 | 0 | 1 | 100 | |

| Shooting By Period Period | FG | FG% | 3FG | 3FG% | FT | FT% | Deadball Rebounds: 1,0 Last FG Half: DAY 2nd-00:09 |
|------------------------------|-------|-------|-------|-------|------|-------|---|
| 1st Half | 19-29 | 66% | 8-14 | 57% | 3-6 | 50% | Last FG Hall. DAT 2110-00.09 |
| Game | 35-55 | 63.6% | 11-24 | 45.8% | 8-14 | 57.1% | |

Virginia Tech 31

| No. | Player | S | Pts | FG | 3FG | FT | OR | DR | TR | PF | Α | ТО | Blk | Stl | Min | +/- |
|-----|--------------------|---|-----|-------|------|-----|----|----|----|----|---|----|-----|-----|-----|-----|
| 02 | NOLLEY II, LANDERS | F | 9 | 3-6 | 3-4 | 0-0 | 0 | 1 | 1 | 2 | 0 | 2 | 0 | 1 | 12 | -5 |
| 03 | BEDE, WABISSA | G | 5 | 2-6 | 0-2 | 1-1 | 0 | 0 | 0 | 1 | 4 | 0 | 0 | 2 | 18 | -16 |
| 04 | ALLEYNE, NAHIEM | G | 1 | 0-2 | 0-0 | 1-2 | 0 | 2 | 2 | 1 | 0 | 1 | 0 | 0 | 15 | -18 |
| 14 | HORNE, P.J. | F | 7 | 3-4 | 1-2 | 0-0 | 0 | 1 | 1 | 2 | 1 | 1 | 0 | 0 | 15 | -7 |
| 23 | RADFORD, TYRECE | G | 4 | 1-2 | 0-1 | 2-2 | 1 | 0 | 1 | 1 | 1 | 0 | 0 | 1 | 8 | -9 |
| 00 | CATTOOR, HUNTER | G | 3 | 1-2 | 1-2 | 0-1 | 0 | 1 | 1 | 0 | 0 | 1 | 0 | 0 | 15 | -11 |
| 01 | WILKINS, ISAIAH | G | 2 | 1-2 | 0-1 | 0-0 | 0 | 2 | 2 | 0 | 1 | 0 | 1 | 0 | 11 | -11 |
| 15 | CONE, JALEN | G | 0 | 0-0 | 0-0 | 0-0 | 0 | 0 | 0 | 1 | 0 | 0 | 0 | 0 | 2 | -2 |
| 21 | OJIAKO, JOHN | F | 0 | 0-0 | 0-0 | 0-2 | 0 | 0 | 0 | 0 | 0 | 0 | 0 | 0 | 5 | -11 |
| | TEAM | | | | | | 0 | 0 | 0 | 0 | | 1 | | | | |
| | TOTALS | | 31 | 11-24 | 5-12 | 4-8 | 1 | 7 | 8 | 8 | 7 | 6 | 1 | 4 | 100 | |
| | | | | | | | | | | | | | | | | |

| Shooting By Period Period | FG | FG% | 3FG | 3FG% | FT | FT% | De |
|-------------------------------------|-------|-------|------|-------|-------|-------|----|
| 1st Half | 11-24 | 46% | 5-12 | 42% | 4-8 | 50% | La |
| Game | 22-51 | 43.1% | 8-21 | 38.1% | 10-18 | 55.6% | |

Deadball Rebounds: 3,0 Last FG Half: VT 2nd-00:33

| Game Notes: | Score | 1st | 2nd | TOT | Points from (This Period) | DAY | VT |
|---|-------|-----|-----|-----|---------------------------|-----|----|
| Officials: Joe Lindsay,Les Jones,Ray Perone | DAY | 49 | 40 | 89 | In the Paint | 22 | 10 |
| Attendance: 2400 | VT | 31 | 31 | 62 | Off Turns | 10 | 4 |
| Start Time: 08:03 PM ET | | | | | 2nd Chance | 9 | 0 |
| End Time: 10:05 PM ET | | | | | Fast Break | 8 | 0 |
| Game Duration: 2:01 | | | | | Bench | 8 | 5 |
| Neutral Court; | | | | | | | |

Official Play-By-Play Dayton vs Virginia Tech First Half November 26, 2019 at Lahaina Civic Center - Lahaina



Period 1

Starters: Dayton: 0 CHATMAN,RODNEY (G); 10 CRUTCHER,JALEN (G); 33 MIKESELL,RYAN (F); 1 TOPPIN,OBI (F); 3 LANDERS,TREY (G); Virginia Tech: 2 NOLLEY II,LANDERS (F); 3 BEDE,WABISSA (G); 4 ALLEYNE,NAHIEM (G); 14 HORNE,P.J. (F); 23 RADFORD,TYRECE (G);

| Time | VISITORS: Dayton | Score | Margin | HOME: Virginia Tech |
|-------|--|-------|--------|---|
| 19:47 | | 2-0 | H 2 | GOOD! LAYUP by BEDE, WABISSA |
| 19:24 | MISSED JUMPER by LANDERS, TREY | | | |
| 19:23 | REBOUND (OFF) by LANDERS, TREY | | | |
| 19:23 | GOOD! LAYUP by LANDERS, TREY | 2-2 | Т | |
| 19:23 | | | | FOUL (PERSONAL) by NOLLEY II, LANDERS |
| 19:23 | MISSED FT by LANDERS, TREY | | | |
| 19:21 | | | | REBOUND (DEF) by NOLLEY II, LANDERS |
| 19:07 | | 5-2 | H 3 | GOOD! 3PTR by NOLLEY II, LANDERS |
| 19:07 | | | | ASSIST by RADFORD, TYRECE |
| 18:54 | GOOD! 3PTR by CRUTCHER, JALEN | 5-5 | Т | |
| 18:54 | ASSIST by CHATMAN, RODNEY | | | |
| 18:25 | | | | MISSED 3PTR by NOLLEY II, LANDERS |
| 18:21 | | | | REBOUND (OFF) by RADFORD, TYRECE |
| 18:00 | | | | TURNOVER (SHOTCLOCK) by TEAM |
| 17:37 | | | | FOUL (PERSONAL) by RADFORD, TYRECE |
| 17:28 | TURNOVER (BADPASS) by MIKESELL, RYAN | | | |
| 17:28 | | | | STEAL by RADFORD, TYRECE |
| 17:18 | | | | MISSED JUMPER by ALLEYNE, NAHIEM |
| 17:14 | REBOUND (DEF) by MIKESELL, RYAN | | | |
| 17:03 | GOOD! JUMPER by TOPPIN, OBI [PNT] | 5-7 | V 2 | |
| 17:03 | ASSIST by CRUTCHER, JALEN | | | |
| 16:34 | | | | MISSED JUMPER by ALLEYNE, NAHIEM |
| 16:31 | REBOUND (DEF) by LANDERS, TREY | | | |
| 16:28 | GOOD! LAYUP by MIKESELL, RYAN [FB/PNT] | 5-9 | V 4 | |
| 16:28 | | | | FOUL (PERSONAL) by NOLLEY II, LANDERS |
| 16:28 | | | | SUB OUT: NOLLEY II, LANDERS |
| 16:28 | | | | SUB OUT: RADFORD, TYRECE |
| 16:28 | | | | SUB IN: CATTOOR, HUNTER |
| 16:28 | | | | SUB IN: WILKINS, ISAIAH |
| 16:28 | MISSED FT by MIKESELL, RYAN | | | |
| 16:28 | | | | REBOUND (DEF) by WILKINS, ISAIAH |
| 16:14 | FOUL (PERSONAL) by CHATMAN, RODNEY | | | |
| 16:08 | | | | MISSED 3PTR by BEDE, WABISSA |
| 16:05 | REBOUND (DEF) by MIKESELL, RYAN | | | |
| 15:57 | MISSED JUMPER by TOPPIN, OBI | | | |
| 15:54 | REBOUND (OFF) by CRUTCHER, JALEN | | | |
| 15:49 | GOOD! 3PTR by CRUTCHER, JALEN | 5-12 | V 7 | |
| 15:35 | | | | MISSED 3PTR by WILKINS, ISAIAH |
| 15:32 | REBOUND (DEF) by LANDERS, TREY | | | |
| 15:27 | MISSED JUMPER by TOPPIN, OBI | | | |
| 15:22 | | | | REBOUND (DEF) by ALLEYNE, NAHIEM |
| 15:02 | FOUL (PERSONAL) by LANDERS, TREY | | | |
| 15:02 | | | | |
| 16:28 | ASSIST by CRUTCHER, JALEN | | | |
| 15:02 | SUB OUT: CHATMAN, RODNEY | | | |
| 15:02 | SUB OUT: LANDERS, TREY | | | |
| 15:02 | SUB IN: WATSON, IBI | | | |
| 15:02 | SUB IN: COHILL, DWAYNE | | | |
| 15:02 | | 6-12 | V 6 | GOOD! FT by ALLEYNE, NAHIEM |
| 15:01 | | | | MISSED FT by ALLEYNE, NAHIEM |
| 15:00 | REBOUND (DEF) by TOPPIN, OBI | | | |
| 14:45 | TURNOVER (LOSTBALL) by CRUTCHER, JALEN | | | |
| 14:45 | | | | STEAL by BEDE, WABISSA |
| 14:26 | | | | FOUL (OFF) by ALLEYNE, NAHIEM |
| 14:26 | | | | TURNOVER (OFFENSIVE) by ALLEYNE, NAHIEM |
| 14:26 | | | | SUB OUT: ALLEYNE, NAHIEM |
| 14:26 | | | | SUB IN: NOLLEY II, LANDERS |
| 14:26 | SUB OUT: MIKESELL, RYAN | | | |
| 14:26 | SUB IN: JOHNSON, CHASE | | | |
| 14:19 | TURNOVER (BADPASS) by COHILL, DWAYNE | | | |
| 14:03 | | 8-12 | V 4 | GOOD! LAYUP by HORNE, P.J. |
| 14:03 | | | | ASSIST by BEDE, WABISSA |
| 13:56 | GOOD! DUNK by TOPPIN, OBI [FB] | 8-14 | V 6 | |
| 13:56 | ASSIST by CRUTCHER, JALEN | | | |
| 13:33 | FOUL (PERSONAL) by COHILL, DWAYNE | | | |
| 13:21 | | | | MISSED JUMPER by NOLLEY II, LANDERS |
| 13:18 | REBOUND (DEF) by JOHNSON, CHASE | | | |
| 13:11 | TURNOVER (BADPASS) by COHILL, DWAYNE | | | |
| 12:47 | | 10-14 | V 4 | GOOD! JUMPER by WILKINS, ISAIAH |
| | | | | |

| Time | VISITORS: Dayton | Score | Margin | HOME: Virginia Tech |
|----------------|--|-------|--------|---|
| 12:31 | | | | REBOUND (DEF) by HORNE, P.J. |
| 12:25 | | | | MISSED LAYUP by BEDE, WABISSA |
| 12:23 | REBOUND (DEF) by TEAM | | | |
| 12:23 | | | | SUB OUT: BEDE, WABISSA |
| 12:23 | | | | SUB OUT: HORNE, P.J. |
| 12:23 | | | | SUB IN: CONE, JALEN |
| 12:23 | | | | SUB IN: OJIAKO, JOHN |
| 12:23 12:23 | SUB OUT: TOPPIN, OBI SUB OUT: CRUTCHER, JALEN | | | |
| 12:23 | SUB IN: CHATMAN, RODNEY | | | |
| 12:23 | SUB IN: LANDERS, TREY | | | |
| 11:59 | MISSED JUMPER by WATSON, IBI | | | |
| 11:59 | | | | BLOCK by WILKINS, ISAIAH |
| 11:56 | REBOUND (OFF) by LANDERS, TREY | | | |
| 11:58 | | | | FOUL (PERSONAL) by CONE, JALEN |
| 11:58 | | | | |
| 11:58 | | | | SUB OUT: NOLLEY II, LANDERS |
| 11:58 | | | | SUB IN: ALLEYNE, NAHIEN |
| 11:47 | MISSED 3PTR by CHATMAN, RODNEY | | | |
| 11:43 | | | | REBOUND (DEF) by CATTOOR, HUNTER |
| 11:16 | | | | TURNOVER (LOSTBALL) by CATTOOR, HUNTER |
| 11:05 | GOOD! 3PTR by CHATMAN, RODNEY | 10-17 | V 7 | |
| 11:05 | ASSIST by WATSON, IBI | | | |
| 10:49 | | 13-17 | V 4 | GOOD! 3PTR by CATTOOR, HUNTER |
| 10:49 | | | NG | ASSIST by WILKINS, ISAIAH |
| 10:37 10:37 | GOOD! DUNK by JOHNSON, CHASE | 13-19 | V 6 | |
| | | | | |
| 10:16 10:16 | FOUL (PERSONAL) by JOHNSON, CHASE | | | SUB OUT: WILKINS, ISAIA |
| | | | | |
| 10:16 10:16 | | | | SUB OUT: CONE, JALEN SUB OUT: OJIAKO, JOHN |
| 10:16 | | | | SUB IN: NOLLEY II, LANDERS |
| 10:16 | | | | SUB IN: BEDE, WABISSA |
| 10:16 | | | | SUB IN: HORNE, P.J. |
| 10:16 | SUB OUT: WATSON, IBI | | | |
| 10:16 | SUB IN: TOPPIN, OBI | | | |
| 10:01 | | 15-19 | V 4 | GOOD! LAYUP by HORNE, P.J |
| 09:48 | GOOD! LAYUP by COHILL, DWAYNE | 15-21 | V 6 | |
| 09:30 | | 18-21 | V 3 | GOOD! 3PTR by NOLLEY II, LANDERS |
| 09:30 | | 1021 | | ASSIST by HORNE, P.J. |
| 09:16 | GOOD! 3PTR by CHATMAN, RODNEY | 18-24 | V 6 | |
| 09:02 | | 1021 | | TIMEOUT 30SEC |
| 09:02 | | | | SUB OUT: CATTOOR, HUNTER |
| 09:02 | | | | SUB IN: RADFORD, TYRECE |
| 09:02 | SUB OUT: JOHNSON, CHASE | | | |
| 09:02 | SUB IN: CRUTCHER, JALEN | | | |
| 08:50 | FOUL (PERSONAL) by CRUTCHER, JALEN | | | |
| 08:50 | | 19-24 | V 5 | GOOD! FT by RADFORD, TYRECE |
| 08:50 | SUB OUT: LANDERS, TREY | | | |
| 08:50 | SUB IN: MIKESELL, RYAN | | | |
| 08:50 | | | | SUB OUT: NOLLEY II, LANDERS |
| 08:50 | | | | SUB OUT: ALLEYNE, NAHIEN |
| 08:50 | | | | SUB IN: CATTOOR, HUNTEF |
| 08:50 | | | | SUB IN: WILKINS, ISAIAH |
| 08:50 | | 20-24 | V 4 | GOOD! FT by RADFORD, TYRECE |
| 08:32 | GOOD! 3PTR by MIKESELL, RYAN | 20-27 | V 7 | |
| 08:32 | ASSIST by TOPPIN, OBI | | | |
| 08:14 | | 23-27 | V 4 | GOOD! 3PTR by HORNE, P.J |
| 08:14 | | | | ASSIST by BEDE, WABISSA |
| 08:02 | MISSED 3PTR by CRUTCHER, JALEN | | | |
| 07:58 | REBOUND (OFF) by MIKESELL, RYAN | | | |
| 07:55 | GOOD! LAYUP by LANDERS, TREY [PNT] | 23-29 | V 6 | |
| 07:55 | ASSIST by MIKESELL, RYAN | | | |
| 07:55 | | | | |
| 07:55 | | | | SUB OUT: WILKINS, ISAIAF |
| 07:55 07:55 | SUB OUT: COHILL, DWAYNE | | | SUB IN: NOLLEY II, LANDERS |
| 07:55 | | | | |
| 07:55 | SUB IN: LANDERS, TREY | 26.20 | V 3 | |
| 07:34 | | 26-29 | v 3 | GOOD! 3PTR by NOLLEY II, LANDERS ASSIST by BEDE, WABISSA |
| 07:04 | GOOD! 3PTR by TOPPIN, OBI | 26-32 | V 6 | AGOIOT BY DEDE, WABISSA |
| 07:08 | ASSIST by MIKESELL, RYAN | 20-32 | v u | |
| 07:08 | ACCIDED WINLOLL, MAN | 28-32 | V 4 | GOOD! LAYUP by RADFORD, TYRECE |
| 06:40 | | 20-32 | V T | ASSIST by BEDE, WABISSA |
| 06:40 | GOOD! 3PTR by TOPPIN, OBI | 28-35 | V 7 | AGOIOT BY DEDE, WABISSA |
| | ASSIST by CHATMAN, RODNEY | 20-33 | V / | |
| | | | | FOUL (OFF) by HORNE, P.J |
| 06:26 | | | | I OUL (UFF) BY HURNE, P.J. |
| 06:07 | | | | |
| | | | | TURNOVER (OFFENSIVE) by HORNE, P.J. SUB OUT: CATTOOR, HUNTER |

| Time | VISITORS: Dayton | Score | Margin | HOME: Virginia Tech |
|----------------|--|-------|--------|--|
| 06:07 | | | | SUB IN: WILKINS, ISAIAH |
| 06:07 | | | | SUB IN: ALLEYNE, NAHIEM |
| 06:07 | SUB OUT: MIKESELL, RYAN | | | |
| 06:07 05:53 | SUB IN: MATOS, JHERY | 20.20 | V/ 10 | |
| 05:53 | GOOD! 3PTR by TOPPIN, OBI ASSIST by CRUTCHER, JALEN | 28-38 | V 10 | |
| 05:41 | | | | MISSED 3PTR by HORNE, P.J |
| 05:37 | REBOUND (DEF) by LANDERS, TREY | | | |
| 05:32 | MISSED 3PTR by TOPPIN, OBI | | | |
| 05:28 | REBOUND (OFF) by TEAM | | | |
| 05:21 | MISSED 3PTR by CRUTCHER, JALEN | | | |
| 05:17 | | | | REBOUND (DEF) by WILKINS, ISAIAH |
| 04:53 | | | | MISSED 3PTR by RADFORD, TYRECE |
| 04:49 | REBOUND (DEF) by TOPPIN, OBI | | | |
| 04:46 | | | | FOUL (PERSONAL) by BEDE, WABISSA |
| 04:46 | GOOD! FT by LANDERS, TREY [FB] | 28-39 | V 11 | |
| 04:46 | | | | SUB OUT: WILKINS, ISAIA |
| 04:46 | | | | SUB OUT: HORNE, P.J |
| 04:46 | | | | SUB OUT: RADFORD, TYRECE |
| 04:46 | | | | SUB IN: CATTOOR, HUNTEF |
| 04:46 | | | | SUB IN: NOLLEY II, LANDERS |
| 04:46 | SUB OUT: CHATMAN, RODNEY | | | SUB IN: OJIAKO, JOHN |
| 04:46 | SUB OUT: CHATMAN, RODNEY SUB IN: WATSON, IBI | | | |
| 04:46 | GOOD! FT by LANDERS, TREY [FB] | 28-40 | V 12 | |
| 04:46 | SUB OUT: LANDERS, TREY | 20 10 | | |
| 04:46 | SUB IN: JOHNSON, CHASE | | | |
| 04:32 | | | | MISSED 3PTR by CATTOOR, HUNTER |
| 04:29 | REBOUND (DEF) by MATOS, JHERY | | | |
| 04:26 | TURNOVER (BADPASS) by CRUTCHER, JALEN | | | |
| 04:08 | | | | TURNOVER (BADPASS) by NOLLEY II, LANDERS |
| 04:08 | STEAL by CRUTCHER, JALEN | | | |
| 04:03 | GOOD! DUNK by MATOS, JHERY [FB] | 28-42 | V 14 | |
| 04:03 | ASSIST by CRUTCHER, JALEN | | | |
| 04:03 | | | | TIMEOUT 30SEC |
| 04:03 | | | | |
| 04:03 | | | | SUB OUT: OJIAKO, JOHN |
| 04:03 | | | | SUB IN: HORNE, P.J. |
| 03:58 | FOUL (PERSONAL) by MATOS, JHERY | 00.40 | N/ 40 | |
| 03:51 | | 30-42 | V 12 | GOOD! LAYUP by BEDE, WABISSA |
| 03:51 03:51 | FOUL (PERSONAL) by MATOS, JHERY | | | SUB OUT: NOLLEY II, LANDERS |
| 03:51 | | | | SUB OUT. NOLLET IT, LANDERS SUB IN: WILKINS, ISAIAF |
| 03:51 | | 31-42 | V 11 | GOOD! FT by BEDE, WABISSA |
| 03:41 | | 0142 | • • • | FOUL (PERSONAL) by HORNE, P.J. |
| 03:41 | SUB OUT: JOHNSON, CHASE | | | |
| 03:41 | SUB IN: LANDERS, TREY | | | |
| 03:41 | GOOD! FT by TOPPIN, OBI | 31-43 | V 12 | |
| 03:41 | | | | SUB OUT: WILKINS, ISAIAF |
| 03:41 | | | | SUB IN: NOLLEY II, LANDERS |
| 03:41 | MISSED FT by TOPPIN, OBI | | | |
| 03:39 | | | | REBOUND (DEF) by ALLEYNE, NAHIEN |
| 03:27 | | | | MISSED JUMPER by NOLLEY II, LANDERS |
| 03:23 | REBOUND (DEF) by WATSON, IBI | | | |
| 03:10 | TURNOVER (LOSTBALL) by WATSON, IBI | | | |
| 03:10 | | | | STEAL by BEDE, WABISSA |
| 02:57 | | | | MISSED 3PTR by BEDE, WABISSA |
| 02:53 | REBOUND (DEF) by TOPPIN, OBI | | | |
| 02:35 | TURNOVER (BADPASS) by TOPPIN, OBI | | | |
| 02:35 | | | | |
| 02:28 | | | | |
| 02:28 02:28 | | | | SUB OUT: NOLLEY II, LANDERS |
| 02:28 | | | | SUB OUT: HORNE, P.J SUB IN: WILKINS, ISAIAH |
| 02:28 | | | | SUB IN: WILKINS, ISAIAF SUB IN: OJIAKO, JOHN |
| 02:28 | SUB OUT: MATOS, JHERY | | | |
| 02:28 | SUB OUT, WATCH, THERE | | | |
| 02:16 | GOOD! LAYUP by CHATMAN, RODNEY | 31-45 | V 14 | |
| 01:49 | FOUL (PERSONAL) by TOPPIN, OBI | | | |
| 01:49 | | | | MISSED FT by OJIAKO, JOH |
| 01:49 | | | | REBOUND (OFF) by TEAM |
| 01:49 | | | | MISSED FT by OJIAKO, JOHN |
| 01:49 | REBOUND (DEF) by WATSON, IBI | | | |
| 01:28 | TURNOVER (TRAVEL) by TOPPIN, OBI | | | |
| 01:10 | | | | MISSED JUMPER by BEDE, WABISSA |
| 01:07 | REBOUND (DEF) by CHATMAN, RODNEY | | | |
| 00:48 | GOOD! DUNK by LANDERS, TREY | 31-47 | V 16 | |
| 00:48 | ASSIST by CHATMAN, RODNEY | | | |
| 00:26 | FOUL (PERSONAL) by CHATMAN, RODNEY | | | |
| | | | | MISSED FT by CATTOOR, HUNTER |

| Time | VISITORS: Dayton | Score | Margin | HOME: Virginia Tech |
|-------|------------------------------|-------|--------|---------------------|
| 00:25 | REBOUND (DEF) by WATSON, IBI | | | |
| 00:03 | MISSED 3PTR by TOPPIN, OBI | | | |
| 00:00 | REBOUND (OFF) by WATSON, IBI | | | |
| 00:00 | GOOD! DUNK by WATSON, IBI | 31-49 | V 18 | |

Dayton 49, Virginia Tech 31

| Points from (This Period) | DAY | VT |
|---------------------------|-----|----|
| In the Paint | 22 | 10 |
| Off Turns | 10 | 4 |
| 2nd Chance | 9 | 0 |
| Fast Break | 8 | 0 |
| Bench | 8 | 5 |

Official Box Score Dayton vs Virginia Tech Second Half Statistics Only November 26, 2019 at Lahaina Civic Center - Lahaina



Dayton 40

| No. | Player | S | Pts | FG | 3FG | FT | OR | DR | TR | PF | Α | TO | Blk | Stl | Min | +/- |
|-----|-------------------|---|-----|-------|------|-----|----|----|----|----|---|----|-----|-----|-----|-----|
| 00 | CHATMAN, RODNEY | G | 5 | 2-5 | 1-2 | 0-1 | 0 | 1 | 1 | 1 | 1 | 1 | 1 | 0 | 13 | 5 |
| 01 | TOPPIN, OBI | F | 10 | 5-5 | 0-0 | 0-0 | 0 | 5 | 5 | 0 | 0 | 0 | 0 | 0 | 15 | 9 |
| 03 | LANDERS, TREY | G | 5 | 2-3 | 0-1 | 1-1 | 0 | 1 | 1 | 2 | 0 | 0 | 0 | 1 | 14 | 5 |
| 10 | CRUTCHER, JALEN | G | 0 | 0-2 | 0-1 | 0-0 | 0 | 1 | 1 | 1 | 4 | 3 | 0 | 0 | 16 | 5 |
| 33 | MIKESELL, RYAN | F | 5 | 2-3 | 0-1 | 1-2 | 1 | 1 | 2 | 4 | 0 | 0 | 0 | 0 | 7 | 1 |
| 02 | WATSON, IBI | G | 4 | 1-3 | 1-3 | 1-2 | 0 | 1 | 1 | 1 | 1 | 1 | 0 | 0 | 15 | 12 |
| 31 | MATOS, JHERY | G | 3 | 1-1 | 1-1 | 0-0 | 0 | 0 | 0 | 0 | 1 | 0 | 0 | 0 | 3 | 1 |
| 35 | COHILL, DWAYNE | G | 2 | 0-1 | 0-1 | 2-2 | 0 | 0 | 0 | 0 | 1 | 0 | 0 | 0 | 8 | 5 |
| 40 | JOHNSON, CHASE | F | 2 | 1-1 | 0-0 | 0-0 | 0 | 3 | 3 | 1 | 0 | 1 | 0 | 0 | 5 | 0 |
| 51 | SWERLEIN, DREW | G | 0 | 0-0 | 0-0 | 0-0 | 0 | 0 | 0 | 0 | 0 | 0 | 0 | 0 | 1 | 2 |
| 52 | GREER, CAMRON | G | 2 | 1-1 | 0-0 | 0-0 | 0 | 0 | 0 | 2 | 0 | 0 | 0 | 0 | 2 | -1 |
| 53 | WILSON, CHRISTIAN | G | 2 | 1-1 | 0-0 | 0-0 | 0 | 0 | 0 | 0 | 1 | 0 | 0 | 0 | 2 | 1 |
| | TEAM | | | | | | 1 | 2 | 3 | 0 | | 0 | | | | |
| | TOTALS | | 40 | 16-26 | 3-10 | 5-8 | 2 | 15 | 17 | 12 | 9 | 6 | 1 | 1 | 100 | |

| Shooting By Period Period | FG | FG% | 3FG | 3FG% | FT | FT%_ | Deadball Rebounds: 1,0 Last FG Half: DAY - |
|-------------------------------------|-------|-------|-------|-------|------|-------|---|
| 2nd Half | 16-26 | 62% | 3-10 | 30% | 5-8 | 63% | Last FO Hall. DAT - |
| Game | 35-55 | 63.6% | 11-24 | 45.8% | 8-14 | 57.1% | |

Virginia Tech 31

| No. | Player | S | Pts | FG | 3FG | FT | OR | DR | TR | PF | Α | TO | Blk | Stl | Min | +/- |
|-----|--------------------|---|-----|-------|-----|------|----|----|----|----|---|----|-----|-----|-----|-----|
| 02 | NOLLEY II, LANDERS | F | 6 | 2-7 | 0-2 | 2-2 | 0 | 5 | 5 | 1 | 1 | 1 | 0 | 0 | 13 | -2 |
| 03 | BEDE, WABISSA | G | 1 | 0-3 | 0-2 | 1-2 | 0 | 2 | 2 | 2 | 2 | 1 | 0 | 1 | 16 | -6 |
| 04 | ALLEYNE, NAHIEM | G | 8 | 3-6 | 0-1 | 2-3 | 0 | 0 | 0 | 1 | 3 | 0 | 0 | 0 | 16 | -4 |
| 14 | HORNE, P.J. | F | 0 | 0-0 | 0-0 | 0-0 | 1 | 1 | 2 | 0 | 0 | 0 | 2 | 1 | 13 | -4 |
| 23 | RADFORD, TYRECE | G | 2 | 1-1 | 0-0 | 0-0 | 0 | 1 | 1 | 2 | 0 | 1 | 0 | 0 | 12 | -10 |
| 00 | CATTOOR, HUNTER | G | 9 | 3-5 | 3-4 | 0-1 | 0 | 0 | 0 | 3 | 0 | 0 | 0 | 1 | 16 | -7 |
| 01 | WILKINS, ISAIAH | G | 1 | 0-1 | 0-0 | 1-2 | 0 | 1 | 1 | 1 | 0 | 0 | 0 | 0 | 2 | -1 |
| 15 | CONE, JALEN | G | 0 | 0-1 | 0-0 | 0-0 | 0 | 0 | 0 | 1 | 0 | 1 | 0 | 0 | 5 | -6 |
| 21 | OJIAKO, JOHN | F | 4 | 2-3 | 0-0 | 0-0 | 1 | 0 | 1 | 0 | 0 | 0 | 0 | 0 | 7 | -5 |
| | TEAM | | | | | | 1 | 0 | 1 | 0 | | 0 | | | | |
| | TOTALS | | 31 | 11-27 | 3-9 | 6-10 | 3 | 10 | 13 | 11 | 6 | 4 | 2 | 3 | 100 | |
| | | | | | | | | | | | | | | | | |

| Shooting By Period Period | FG | FG% | 3FG | 3FG% | FT | FT% | Deadball Rebounds: 3,0 Last FG Half: VT - |
|-------------------------------------|-------|-------|------|-------|-------|-------|--|
| 2nd Half | 11-27 | 41% | 3-9 | 33% | 6-10 | 60% | Last FG Hall. VI - |
| Game | 22-51 | 43.1% | 8-21 | 38.1% | 10-18 | 55.6% | |

| Game Notes: | Score | 1st | 2nd | TOT | Points from (This Period) | DAY | VT |
|--|-------|-----|-----|-----|---------------------------|-----|----|
| Officials: Joe Lindsay,Les Jones,Ray Perone | DAY | 49 | 40 | 89 | In the Paint | 26 | 14 |
| Attendance: 2400 | VT | 31 | 31 | 62 | Off Turns | 5 | 7 |
| Start Time: 08:03 PM ET | | | | | 2nd Chance | 2 | 0 |
| End Time: 10:05 PM ET | | | | | Fast Break | 4 | 5 |
| Game Duration: 2:01 Neutral Court; | | | | | Bench | 15 | 14 |

Official Play-By-Play Dayton vs Virginia Tech Second Half November 26, 2019 at Lahaina Civic Center - Lahaina



Period 2

Starters: Dayton: 0 CHATMAN,RODNEY (G); 10 CRUTCHER,JALEN (G); 33 MIKESELL,RYAN (F); 1 TOPPIN,OBI (F); 3 LANDERS,TREY (G); Virginia Tech: 2 NOLLEY II,LANDERS (F); 3 BEDE,WABISSA (G); 4 ALLEYNE,NAHIEM (G); 14 HORNE,P.J. (F); 23 RADFORD,TYRECE (G);

| Time | VISITORS: Dayton | Score | Margin | HOME: Virginia Tech |
|----------------|---|-------|------------------|---|
| 20:00 20:00 | | | | |
| 20:00 | | | | SUB OUT: WILKINS, ISAIAH SUB OUT: OJIAKO, JOHN |
| 20:00 | | | | SUB IN: NOLLEY II, LANDERS |
| 20:00 | | | | SUB IN: HORNE, P.J. |
| 20:00 | | | | SUB IN: RADFORD, TYRECE |
| 20:00 | SUB OUT: WATSON, IBI | | | |
| 20:00 | SUB IN: MIKESELL, RYAN | | | |
| 19:39 | MISSED LAYUP by CHATMAN, RODNEY | | | |
| 19:39 | | | | BLOCK by HORNE, P.J. |
| 19:35 | | | | REBOUND (DEF) by NOLLEY II, LANDERS |
| 19:27 | | | | FOUL (OFF) by RADFORD, TYRECE |
| 19:27 | | | | TURNOVER (OFFENSIVE) by RADFORD, TYRECE |
| 19:11 | | | | FOUL (PERSONAL) by BEDE, WABISSA |
| 19:00 | GOOD! 3PTR by CHATMAN, RODNEY | 31-52 | V 21 | |
| 19:00 | ASSIST by CRUTCHER, JALEN | 00.50 | 1/ 40 | |
| 18:41 18:41 | | 33-52 | V 19 | GOOD! JUMPER by NOLLEY II, LANDERS [PNT] |
| 18:25 | MISSED LAYUP by CRUTCHER, JALEN | | | ASSIST by ALLEYNE, NAHIEM |
| 18:25 | MISSED LATOF BY GROTCHER, JALEN | | | BLOCK by HORNE, P.J. |
| 18:20 | | | | REBOUND (DEF) by NOLLEY II, LANDERS |
| 18:18 | | | | MISSED 3PTR by ALLEYNE, NAHIEM |
| 18:15 | REBOUND (DEF) by TEAM | | | |
| 17:58 | MISSED 3PTR by CRUTCHER, JALEN | | | |
| 17:55 | | | | REBOUND (DEF) by NOLLEY II, LANDERS |
| 17:52 | FOUL (PERSONAL) by LANDERS, TREY | | | |
| 17:43 | | | | FOUL (OFF) by NOLLEY II, LANDERS |
| 17:43 | | | | TURNOVER (OFFENSIVE) by NOLLEY II, LANDERS |
| 17:43 | | | | SUB OUT: RADFORD, TYRECE |
| 17:43 | | | | SUB IN: CATTOOR, HUNTER |
| 17:24 | MISSED 3PTR by MIKESELL, RYAN | | | |
| 17:20 | | | | REBOUND (DEF) by BEDE, WABISSA |
| 17:14 | | 36-52 | V 16 | GOOD! 3PTR by CATTOOR, HUNTER |
| 17:14 | | | | ASSIST by NOLLEY II, LANDERS |
| 16:53 | MISSED LAYUP by CHATMAN, RODNEY | | | |
| 16:49 | | | | REBOUND (DEF) by NOLLEY II, LANDERS |
| 16:43 | | | | FOUL (OFF) by BEDE, WABISSA |
| 16:43 | | | | TURNOVER (OFFENSIVE) by BEDE, WABISSA |
| 16:43 | SUB OUT: MIKESELL, RYAN | | | |
| 16:43 16:24 | SUB IN: WATSON, IBI MISSED 3PTR by WATSON, IBI | | | |
| 16:20 | MISSED SFIRED WATSON, IDI | | | REBOUND (DEF) by HORNE, P.J. |
| 16:06 | | | | MISSED JUMPER by ALLEYNE, NAHIEM |
| 16:03 | REBOUND (DEF) by TOPPIN, OBI | | | |
| 15:59 | TURNOVER (BADPASS) by CRUTCHER, JALEN | | | |
| 15:59 | | | | STEAL by CATTOOR, HUNTER |
| 15:52 | | 38-52 | V 14 | GOOD! LAYUP by ALLEYNE, NAHIEM [FB] |
| 15:46 | GOOD! LAYUP by CHATMAN, RODNEY [FB] | 38-54 | V 16 | |
| 15:22 | | | | MISSED 3PTR by NOLLEY II, LANDERS |
| 15:19 | REBOUND (DEF) by CHATMAN, RODNEY | | | |
| 15:03 | TURNOVER (LOSTBALL) by CRUTCHER, JALEN | | | |
| 15:03 | | | | STEAL by BEDE, WABISSA |
| 14:58 | | 40-54 | V 14 | GOOD! LAYUP by ALLEYNE, NAHIEM [FB] |
| 14:58 | | | | ASSIST by BEDE, WABISSA |
| 14:39 | | | | FOUL (PERSONAL) by CATTOOR, HUNTER |
| 14:39 | | | | |
| 14:39 | SUB OUT: CRUTCHER, JALEN | | | |
| 14:39 | SUB IN: COHILL, DWAYNE | | | |
| 14:39 | MISSED FT by WATSON, IBI | | | |
| 14:39 | REBOUND (OFF) by TEAM | 40.55 | N/ 45 | |
| 14:39 | GOOD! FT by WATSON, IBI | 40-55 | V 15 | |
| 14:24 | FOUL (PERSONAL) by WATSON, IBI | | | |
| 14:19 | FOUL (PERSONAL) by LANDERS, TREY | | | |
| 14:19 | SUB OUT: LANDERS, TREY | | | |
| 14:19 14:19 | SUB IN: MIKESELL, RYAN | | | MISSED FT by ALLEYNE, NAHIEM |
| 14:19 | | | | REBOUND (OFF) by TEAM |
| 14:19 | | 41-55 | V 14 | GOOD! FT by ALLEYNE, NAHIEM |
| 14:19 | | 41-00 | v 1 1 | SUB OUT: BEDE, WABISSA |
| | | | 1 | |

| Time | VISITORS: Dayton | Score | Margin | HOME: Virginia Tech |
|----------------|---|-------|--------|---|
| 14:19 | | | | SUB IN: CONE, JALEN |
| 14:19 | | | | SUB IN: RADFORD, TYRECE |
| 14:08 | FOUL (OFF) by CHATMAN, RODNEY | | | |
| 14:08 | TURNOVER (OFFENSIVE) by CHATMAN, RODNEY | | | |
| 14:08 | SUB OUT: CHATMAN, RODNEY | | | |
| 14:08 | | | | |
| 13:40 | FOUL (PERSONAL) by MIKESELL, RYAN | | | |
| 13:32 13:31 | | | | MISSED 3PTR by CATTOOR, HUNTEF REBOUND (OFF) by TEAN |
| 13:26 | | | | MISSED 3PTR by NOLLEY II, LANDERS |
| 13:26 | REBOUND (DEF) by TEAM | | | WISSED SFIR BY NOLLET II, LANDERG |
| 13:01 | GOOD! DUNK by TOPPIN, OBI | 41-57 | V 16 | |
| 13:01 | ASSIST by CRUTCHER, JALEN | | | |
| 12:37 | FOUL (PERSONAL) by MIKESELL, RYAN | | | |
| 12:37 | | | | SUB OUT: CONE, JALE! |
| 12:37 | | | | SUB IN: BEDE, WABISS/ |
| 12:23 | | | | MISSED JUMPER by NOLLEY II, LANDER |
| 12:21 | REBOUND (DEF) by MIKESELL, RYAN | | | |
| 12:22 | | | | FOUL (PERSONAL) by RADFORD, TYRECE |
| 12:07 | GOOD! LAYUP by TOPPIN, OBI | 41-59 | V 18 | |
| 12:07 | ASSIST by CRUTCHER, JALEN | | | |
| 11:53 | | 44-59 | V 15 | GOOD! 3PTR by CATTOOR, HUNTEF |
| 11:53 | | | | ASSIST by BEDE, WABISS/ |
| 11:39 | GOOD! LAYUP by MIKESELL, RYAN [PNT] | 44-61 | V 17 | |
| 11:39 | ASSIST by CRUTCHER, JALEN | | | |
| 11:39 | | | | FOUL (PERSONAL) by CATTOOR, HUNTER |
| 11:39 | | | | |
| 11:39 | GOOD! FT by MIKESELL, RYAN | 44-62 | V 18 | |
| 11:21 | FOUL (PERSONAL) by MIKESELL, RYAN | | | |
| 11:21 | | 45-62 | V 17 | GOOD! FT by NOLLEY II, LANDERS |
| 11:21 | | 46-62 | V 16 | GOOD! FT by NOLLEY II, LANDERS |
| 11:21 | | | | SUB OUT: NOLLEY II, LANDERS |
| 11:21 | | | | SUB IN: WILKINS, ISAIA |
| 11:21 | | | | SUB OUT: CATTOOR, HUNTEF |
| 11:21 | | | | SUB IN: ALLEYNE, NAHIEN |
| 10:54 | MISSED 3PTR by COHILL, DWAYNE | | | |
| 10:51 | REBOUND (OFF) by MIKESELL, RYAN | 10.01 | N/ 40 | |
| 10:51 | GOOD! LAYUP by MIKESELL, RYAN | 46-64 | V 18 | |
| 10:51 | | | | FOUL (PERSONAL) by WILKINS, ISAIA |
| 10:51 | SUB OUT: TOPPIN, OBI | | | |
| 10:51 | SUB IN: JOHNSON, CHASE | | | |
| 10:51 | | | | SUB OUT: HORNE, P.J |
| 10:51 10:51 | | | | SUB IN: OJIAKO, JOH |
| 10:51 | MISSED FT by MIKESELL, RYAN | | | REBOUND (DEF) by WILKINS, ISAIA |
| 10:34 | FOUL (PERSONAL) by MIKESELL, RYAN | | | REBOOID (DEI) BY WIEKING, ISAIAI |
| 10:34 | TOOL (FERSONAL) BY MIRESELL, RTAN | | | MISSED FT by WILKINS, ISAIAI |
| 10:34 | | | | REBOUND (OFF) by TEAN |
| 10:34 | SUB OUT: MIKESELL, RYAN | | | |
| 10:34 | SUB IN: LANDERS, TREY | | | |
| 10:34 | | 47-64 | V 17 | GOOD! FT by WILKINS, ISAIAI |
| 10:05 | MISSED 3PTR by LANDERS, TREY | | | |
| 10:02 | | | | REBOUND (DEF) by RADFORD, TYREC |
| 09:41 | | | | MISSED JUMPER by WILKINS, ISAIA |
| 09:38 | REBOUND (DEF) by LANDERS, TREY | | | |
| 09:22 | MISSED 3PTR by WATSON, IBI | | | |
| 09:19 | REBOUND (OFF) by TEAM | | | |
| 09:19 | SUB OUT: COHILL, DWAYNE | | | |
| 09:19 | SUB IN: CHATMAN, RODNEY | | | |
| 09:13 | | | | FOUL (PERSONAL) by ALLEYNE, NAHIEM |
| 09:13 | | | | SUB OUT: WILKINS, ISAIA |
| 09:13 | | | | SUB OUT: OJIAKO, JOH |
| 09:13 | | | | SUB OUT: RADFORD, TYRECE |
| 09:13 | | | | SUB IN: CATTOOR, HUNTEI |
| 09:13 | | | | SUB IN: NOLLEY II, LANDER |
| 09:13 | | | | SUB IN: HORNE, P.J |
| 09:13 | MISSED FT by CHATMAN, RODNEY | | | |
| 09:13 | | | | REBOUND (DEF) by NOLLEY II, LANDERS |
| 08:59 | | | | MISSED JUMPER by BEDE, WABISS/ |
| 08:54 | | | | REBOUND (OFF) by HORNE, P.J |
| 08:51 | | | | MISSED 3PTR by BEDE, WABISS |
| 08:47 | REBOUND (DEF) by JOHNSON, CHASE | | | |
| 08:33 | TURNOVER (BADPASS) by JOHNSON, CHASE | | | |
| 08:33 | | | | STEAL by HORNE, P.J |
| 08:27 | FOUL (PERSONAL) by JOHNSON, CHASE | | | |
| 08:27 | SUB OUT: JOHNSON, CHASE | | | |
| 08:27 | SUB IN: TOPPIN, OBI | | | |
| 08:27 | | 48-64 | V 16 | GOOD! FT by BEDE, WABISSA [FB] |
| | | | | MISSED FT by BEDE, WABISSA |
| 08:27 | | | | |

| Time | VISITORS: Dayton | Score | Margin | HOME: Virginia Tech |
|-------------------------|---|----------------|--------------|-------------------------------------|
| 08:09 | MISSED 3PTR by CHATMAN, RODNEY | | | |
| 08:05 | | 50.04 | V 44 | REBOUND (DEF) by BEDE, WABISSA |
| 07:57 07:38 | FOUL (OFF) by CRUTCHER, JALEN | 50-64 | V 14 | GOOD! LAYUP by NOLLEY II, LANDERS |
| 07:38 | TURNOVER (OFFENSIVE) by CRUTCHER, JALEN | | | |
| 07:38 | | | | |
| 07:14 | | | | MISSED JUMPER by NOLLEY II, LANDERS |
| 07:10 | REBOUND (DEF) by TOPPIN, OBI | | | |
| 06:45 | GOOD! 3PTR by WATSON, IBI | 50-67 | V 17 | |
| 06:12 | | | | MISSED JUMPER by NOLLEY II, LANDERS |
| 06:09 | REBOUND (DEF) by TOPPIN, OBI | | | |
| 05:49 | GOOD! LAYUP by TOPPIN, OBI | 50-69 | V 19 | |
| 05:22 05:19 | REBOUND (DEF) by TOPPIN, OBI | | | MISSED LAYUP by ALLEYNE, NAHIEN |
| 05:02 | GOOD! DUNK by TOPPIN, OBI | 50-71 | V 21 | |
| 05:02 | ASSIST by WATSON, IBI | | | |
| 05:01 | | | | TIMEOUT 30SE |
| 05:01 | | | | |
| 05:01 | | | | SUB OUT: NOLLEY II, LANDER |
| 05:01 | | | | SUB OUT: HORNE, P.J |
| 05:01 | | | | SUB IN: OJIAKO, JOHI |
| 05:01 | | | | SUB IN: RADFORD, TYREC |
| 04:36 | RLOCK by CHATMAN PODNEY | | | MISSED 3PTR by BEDE, WABISS |
| 04:36 04:30 | BLOCK by CHATMAN, RODNEY REBOUND (DEF) by CRUTCHER, JALEN | | | |
| 04:30 | GOOD! DUNK by TOPPIN, OBI [PNT] | 50-73 | V 23 | |
| 03:58 | | 52-73 | V 21 | GOOD! JUMPER by OJIAKO, JOH |
| 03:31 | GOOD! DUNK by LANDERS, TREY | 52-75 | V 23 | |
| 03:31 | ASSIST by CHATMAN, RODNEY | | | |
| 03:31 | | | | FOUL (PERSONAL) by CATTOOR, HUNTER |
| 03:31 | | | | |
| 03:31 | | | | SUB OUT: ALLEYNE, NAHIEN |
| 03:31 | | | | SUB IN: CONE, JALEI |
| 03:31 | SUB OUT: CRUTCHER, JALEN | | | |
| 03:31 | SUB IN: COHILL, DWAYNE | 50.70 | | |
| 03:31 03:09 | GOOD! FT by LANDERS, TREY | 52-76 | V 24 | |
| 03:09 | STEAL by LANDERS, TREY | | | TURNOVER (LOSTBALL) by CONE, JALE |
| 03:03 | GOOD! LAYUP by LANDERS, TREY [FB] | 52-78 | V 26 | |
| 02:37 | | | | SUB OUT: BEDE, WABISSA |
| 02:37 | | | | SUB IN: ALLEYNE, NAHIEN |
| 02:37 | SUB OUT: CHATMAN, RODNEY | | | |
| 02:37 | SUB OUT: TOPPIN, OBI | | | |
| 02:37 | SUB IN: MATOS, JHERY | | | |
| 02:37 | SUB IN: JOHNSON, CHASE | | | |
| 02:35 | | | | MISSED JUMPER by OJIAKO, JOH |
| 02:31 02:25 | REBOUND (DEF) by JOHNSON, CHASE TIMEOUT 30SEC | | | |
| 02:25 | SUB OUT: LANDERS, TREY | | | |
| 02:25 | SUB IN: WILSON, CHRISTIAN | | | |
| 02:17 | | | | FOUL (PERSONAL) by CONE, JALE |
| 02:17 | GOOD! FT by COHILL, DWAYNE | 52-79 | V 27 | |
| 02:17 | GOOD! FT by COHILL, DWAYNE | 52-80 | V 28 | |
| 02:06 | | | | MISSED JUMPER by CATTOOR, HUNTE |
| 02:03 | REBOUND (DEF) by WATSON, IBI | | | |
| 02:00 | TURNOVER (LOSTBALL) by WATSON, IBI | | | |
| 02:00 | SUB OUT: WATSON, IBI | | | |
| 02:00 | SUB IN: GREER, CAMRON | E4.00 | V 26 | |
| 01:47 01:34 | GOOD! DUNK by JOHNSON, CHASE | 54-80 54-82 | V 26 V 28 | GOOD! LAYUP by RADFORD, TYRECE [PN] |
| 01:34 | ASSIST by WILSON, CHRISTIAN | 34-02 | V 20 | |
| 01:11 | | 56-82 | V 26 | GOOD! LAYUP by ALLEYNE, NAHIEM [PNT |
| 01:11 | FOUL (PERSONAL) by GREER, CAMRON | | | ,, |
| 01:11 | | 57-82 | V 25 | GOOD! FT by ALLEYNE, NAHIEM |
| 00:58 | GOOD! LAYUP by WILSON, CHRISTIAN | 57-84 | V 27 | |
| 00:58 | ASSIST by COHILL, DWAYNE | | | |
| 00:48 | | 59-84 | V 25 | GOOD! DUNK by OJIAKO, JOH |
| 00:48 | | | | ASSIST by ALLEYNE, NAHIE! |
| 00:41 | GOOD! 3PTR by MATOS, JHERY | 59-87 | V 28 | |
| 00:33 | | 62-87 | V 25 | GOOD! 3PTR by CATTOOR, HUNTER |
| 00:33 | | | | ASSIST by ALLEYNE, NAHIEN |
| 00:33 | FOUL (PERSONAL) by GREER, CAMRON | | | |
| 00:33 | SUB OUT: COHILL, DWAYNE SUB IN: SWERLEIN, DREW | | | |
| 00.00 | COD IN. OWENELIN, DILLW | | | MISSED FT by CATTOOR, HUNTEI |
| 00:33 | | | | |
| 00:33 00:33 | REBOUND (DEF) by JOHNSON. CHASE | | | |
| 00:33 00:33 00:09 | REBOUND (DEF) by JOHNSON, CHASE GOOD! LAYUP by GREER, CAMRON [PNT] | 62-89 | V 27 | |
| 00:33 | | 62-89 | V 27 | |

Dayton 89, Virginia Tech 62

| Points from (This Period) | DAY | VT |
|---------------------------|-----|----|
| In the Paint | 26 | 14 |
| Off Turns | 5 | 7 |
| 2nd Chance | 2 | 0 |
| Fast Break | 4 | 5 |
| Bench | 15 | 14 |

Official Scoring/Possession Reference Chart Dayton vs Virginia Tech Period 1 November 26, 2019 at Lahaina Civic Center - Lahaina



Period 1 <u>Starters:</u>

Daytor: 0 CHATMAN,RODNEY (G); 10 CRUTCHER, JALEN (G); 33 MIKESELL,RYAN (F); 1 TOPPIN,OBI (F); 3 LANDERS,TREY (G); Virginia Tech: 2 NOLLEY II,LANDERS (F); 3 BEDE,WABISSA (G); 4 ALLEYNE,NAHIEM (G); 14 HORNE,P.J. (F); 23 RADFORD,TYRECE (G);

| Time | VISITORS: Dayton | Score | Margin | HOME: Virginia Tech |
|-------|--|-------|--------|----------------------------------|
| 19:47 | | 2-0 | H 2 | GOOD! LAYUP by BEDE, WABISSA |
| 19:23 | GOOD! LAYUP by LANDERS, TREY | 2-2 | Т | |
| 19:07 | | 5-2 | H 3 | GOOD! 3PTR by NOLLEY II, LANDERS |
| 18:54 | GOOD! 3PTR by CRUTCHER, JALEN | 5-5 | Т | |
| 17:03 | GOOD! JUMPER by TOPPIN, OBI [PNT] | 5-7 | V 2 | |
| 16:28 | GOOD! LAYUP by MIKESELL, RYAN [FB/PNT] | 5-9 | V 4 | |
| 15:49 | GOOD! 3PTR by CRUTCHER, JALEN | 5-12 | V 7 | |
| 15:02 | | 6-12 | V 6 | GOOD! FT by ALLEYNE, NAHIEM |
| 14:03 | | 8-12 | V 4 | GOOD! LAYUP by HORNE, P.J. |
| 13:56 | GOOD! DUNK by TOPPIN, OBI [FB] | 8-14 | V 6 | |
| 12:47 | | 10-14 | V 4 | GOOD! JUMPER by WILKINS, ISAIAH |
| 11:05 | GOOD! 3PTR by CHATMAN, RODNEY | 10-17 | V 7 | |
| 10:49 | | 13-17 | V 4 | GOOD! 3PTR by CATTOOR, HUNTER |
| 10:37 | GOOD! DUNK by JOHNSON, CHASE | 13-19 | V 6 | |
| 10:01 | | 15-19 | V 4 | GOOD! LAYUP by HORNE, P.J. |
| 09:48 | GOOD! LAYUP by COHILL, DWAYNE | 15-21 | V 6 | |
| 09:30 | | 18-21 | V 3 | GOOD! 3PTR by NOLLEY II, LANDERS |
| 09:16 | GOOD! 3PTR by CHATMAN, RODNEY | 18-24 | V 6 | |
| 08:50 | | 19-24 | V 5 | GOOD! FT by RADFORD, TYRECE |
| 08:50 | | 20-24 | V 4 | GOOD! FT by RADFORD, TYRECE |
| 08:32 | GOOD! 3PTR by MIKESELL, RYAN | 20-27 | V 7 | |
| 08:14 | | 23-27 | V 4 | GOOD! 3PTR by HORNE, P.J. |
| 07:55 | GOOD! LAYUP by LANDERS, TREY [PNT] | 23-29 | V 6 | |
| 07:34 | | 26-29 | V 3 | GOOD! 3PTR by NOLLEY II, LANDERS |
| 07:08 | GOOD! 3PTR by TOPPIN, OBI | 26-32 | V 6 | |
| 06:40 | | 28-32 | V 4 | GOOD! LAYUP by RADFORD, TYRECE |
| 06:26 | GOOD! 3PTR by TOPPIN, OBI | 28-35 | V 7 | |
| 05:53 | GOOD! 3PTR by TOPPIN, OBI | 28-38 | V 10 | |
| 04:46 | GOOD! FT by LANDERS, TREY [FB] | 28-39 | V 11 | |
| 04:46 | GOOD! FT by LANDERS, TREY [FB] | 28-40 | V 12 | |
| 04:03 | GOOD! DUNK by MATOS, JHERY [FB] | 28-42 | V 14 | |
| 03:51 | | 30-42 | V 12 | GOOD! LAYUP by BEDE, WABISSA |
| 03:51 | | 31-42 | V 11 | GOOD! FT by BEDE, WABISSA |
| 03:41 | GOOD! FT by TOPPIN, OBI | 31-43 | V 12 | |
| 02:16 | GOOD! LAYUP by CHATMAN, RODNEY | 31-45 | V 14 | |
| 00:48 | GOOD! DUNK by LANDERS, TREY | 31-47 | V 16 | |
| 00:00 | GOOD! DUNK by WATSON, IBI | 31-49 | V 18 | |

Dayton 49, Virginia Tech 31

Official Scoring/Possession Reference Chart Dayton vs Virginia Tech Period 2 November 26, 2019 at Lahaina Civic Center - Lahaina



Period 2

Starters: Dayton: 0 CHATMAN,RODNEY (G); 10 CRUTCHER,JALEN (G); 33 MIKESELL,RYAN (F); 1 TOPPIN,OBI (F); 3 LANDERS,TREY (G); Virginia Tech: 2 NOLLEY II,LANDERS (F); 3 BEDE,WABISSA (G); 4 ALLEYNE,NAHIEM (G); 14 HORNE,P.J. (F); 23 RADFORD,TYRECE (G);

| Time | VISITORS: Dayton | Score | Margin | HOME: Virginia Tech |
|-------|-------------------------------------|-------|--------|--|
| 19:00 | GOOD! 3PTR by CHATMAN, RODNEY | 31-52 | V 21 | |
| 18:41 | | 33-52 | V 19 | GOOD! JUMPER by NOLLEY II, LANDERS [PNT] |
| 17:14 | | 36-52 | V 16 | GOOD! 3PTR by CATTOOR, HUNTER |
| 15:52 | | 38-52 | V 14 | GOOD! LAYUP by ALLEYNE, NAHIEM [FB] |
| 15:46 | GOOD! LAYUP by CHATMAN, RODNEY [FB] | 38-54 | V 16 | |
| 14:58 | | 40-54 | V 14 | GOOD! LAYUP by ALLEYNE, NAHIEM [FB] |
| 14:39 | GOOD! FT by WATSON, IBI | 40-55 | V 15 | |
| 14:19 | | 41-55 | V 14 | GOOD! FT by ALLEYNE, NAHIEM |
| 13:01 | GOOD! DUNK by TOPPIN, OBI | 41-57 | V 16 | |
| 12:07 | GOOD! LAYUP by TOPPIN, OBI | 41-59 | V 18 | |
| 11:53 | | 44-59 | V 15 | GOOD! 3PTR by CATTOOR, HUNTER |
| 11:39 | GOOD! LAYUP by MIKESELL, RYAN [PNT] | 44-61 | V 17 | |
| 11:39 | GOOD! FT by MIKESELL, RYAN | 44-62 | V 18 | |
| 11:21 | | 45-62 | V 17 | GOOD! FT by NOLLEY II, LANDERS |
| 11:21 | | 46-62 | V 16 | GOOD! FT by NOLLEY II, LANDERS |
| 10:51 | GOOD! LAYUP by MIKESELL, RYAN | 46-64 | V 18 | |
| 10:34 | | 47-64 | V 17 | GOOD! FT by WILKINS, ISAIAH |
| 08:27 | | 48-64 | V 16 | GOOD! FT by BEDE, WABISSA [FB] |
| 07:57 | | 50-64 | V 14 | GOOD! LAYUP by NOLLEY II, LANDERS |
| 06:45 | GOOD! 3PTR by WATSON, IBI | 50-67 | V 17 | |
| 05:49 | GOOD! LAYUP by TOPPIN, OBI | 50-69 | V 19 | |
| 05:02 | GOOD! DUNK by TOPPIN, OBI | 50-71 | V 21 | |
| 04:17 | GOOD! DUNK by TOPPIN, OBI [PNT] | 50-73 | V 23 | |
| 03:58 | | 52-73 | V 21 | GOOD! JUMPER by OJIAKO, JOHN |
| 03:31 | GOOD! DUNK by LANDERS, TREY | 52-75 | V 23 | |
| 03:31 | GOOD! FT by LANDERS, TREY | 52-76 | V 24 | |
| 03:03 | GOOD! LAYUP by LANDERS, TREY [FB] | 52-78 | V 26 | |
| 02:17 | GOOD! FT by COHILL, DWAYNE | 52-79 | V 27 | |
| 02:17 | GOOD! FT by COHILL, DWAYNE | 52-80 | V 28 | |
| 01:47 | | 54-80 | V 26 | GOOD! LAYUP by RADFORD, TYRECE [PNT] |
| 01:34 | GOOD! DUNK by JOHNSON, CHASE | 54-82 | V 28 | |
| 01:11 | | 56-82 | V 26 | GOOD! LAYUP by ALLEYNE, NAHIEM [PNT] |
| 01:11 | | 57-82 | V 25 | GOOD! FT by ALLEYNE, NAHIEM |
| 00:58 | GOOD! LAYUP by WILSON, CHRISTIAN | 57-84 | V 27 | |
| 00:48 | | 59-84 | V 25 | GOOD! DUNK by OJIAKO, JOHN |
| 00:41 | GOOD! 3PTR by MATOS, JHERY | 59-87 | V 28 | |
| 00:33 | | 62-87 | V 25 | GOOD! 3PTR by CATTOOR, HUNTER |
| 00:09 | GOOD! LAYUP by GREER, CAMRON [PNT] | 62-89 | V 27 | |

Dayton 89, Virginia Tech 62



Official Substitutions Log Dayton vs Virginia Tech Period 1 November 26, 2019 at Lahaina Civic Center - Lahaina

| VISITORS: Dayton | Time | Score | HOME: Virginia Tech |
|---|----------------|-------|--|
| 0 CHATMAN, RODNEY | | | 2 NOLLEY II, LANDERS |
| 10 CRUTCHER, JALEN | | | 3 BEDE, WABISSA |
| 33 MIKESELL, RYAN | | | 4 ALLEYNE, NAHIEM |
| 1 TOPPIN,OBI | | | 14 HORNE, P.J. |
| 3 LANDERS, TREY | | | 23 RADFORD, TYRECE |
| | 16:28 | 9-5 | SUB OUT: NOLLEY II, LANDERS |
| | 16:28 | | SUB OUT: RADFORD, TYRECE |
| | 16:28 | | SUB IN: CATTOOR, HUNTER |
| | 16:28 | | SUB IN: WILKINS, ISAIAH |
| SUB OUT: 0 CHATMAN, RODNEY | 15:02 | 12-5 | |
| SUB OUT: 3 LANDERS, TREY | 15:02 | | |
| SUB IN: 2 WATSON, IBI | 15:02 | | |
| SUB IN: 35 COHILL, DWAYNE | 15:02 | | |
| | 14:26 | 12-6 | SUB OUT: ALLEYNE, NAHIEM |
| | 14:26 | | SUB IN: NOLLEY II, LANDERS |
| SUB OUT: 33 MIKESELL, RYAN | 14:26 | | |
| SUB IN: 40 JOHNSON, CHASE | 14:26 | | |
| | 12:23 | 14-10 | SUB OUT: BEDE, WABISSA |
| | 12:23 | | SUB OUT: HORNE,P.J. |
| | 12:23 | | SUB IN: CONE, JALEN |
| | 12:23 | | SUB IN: OJIAKO, JOHN |
| SUB OUT: 1 TOPPIN,OBI | 12:23 | | |
| SUB OUT: 10 CRUTCHER, JALEN | 12:23 | | |
| SUB IN: 0 CHATMAN, RODNEY | 12:23 | | |
| SUB IN: 0 CHATMAN, RODNEY SUB IN: 3 LANDERS, TREY | 12:23 | | |
| SUB IN. 3 LANDERS, TRET | 12.23 | 14-10 | SUB OUT: NOLLEY II, LANDERS |
| | | 14-10 | |
| | 11:58 | 40.40 | SUB IN: ALLEYNE, NAHIEM |
| | 10:16 | 19-13 | SUB OUT: WILKINS, ISAIAH |
| | 10:16 | | SUB OUT: CONE, JALEN |
| | 10:16 | | SUB OUT: OJIAKO, JOHN |
| | 10:16 | | SUB IN: NOLLEY II, LANDERS |
| | 10:16 | | SUB IN: BEDE, WABISSA |
| | 10:16 | | SUB IN: HORNE, P.J. |
| SUB OUT: 2 WATSON, IBI | 10:16 | | |
| SUB IN: 1 TOPPIN,OBI | 10:16 | | |
| | 09:02 | 24-18 | SUB OUT: CATTOOR, HUNTER |
| | 09:02 | | SUB IN: RADFORD, TYRECE |
| SUB OUT: 40 JOHNSON, CHASE | 09:02 | | |
| SUB IN: 10 CRUTCHER, JALEN | 09:02 | | |
| SUB OUT: 3 LANDERS, TREY | 08:50 | 24-19 | |
| SUB IN: 33 MIKESELL, RYAN | 08:50 | | |
| | 08:50 | | SUB OUT: NOLLEY II, LANDERS |
| | 08:50 | | SUB OUT: ALLEYNE, NAHIEM |
| | 08:50 | | SUB IN: CATTOOR, HUNTER |
| | 08:50 | | SUB IN: WILKINS, ISAIAH |
| | 07:55 | 29-23 | SUB OUT: WILKINS, ISAIAH |
| | 07:55 | | SUB IN: NOLLEY II, LANDERS |
| SUB OUT: 35 COHILL, DWAYNE | 07:55 | | |
| SUB IN: 3 LANDERS.TREY | 07:55 | | |
| | 06:07 | 35-28 | SUB OUT: CATTOOR, HUNTER |
| | 06:07 | | SUB OUT: NOLLEY II, LANDERS |
| | 06:07 | | SUB IN: WILKINS,ISAIAH |
| | 06:07 | | SUB IN: ALLEYNE, NAHIEM |
| SUB OUT: 33 MIKESELL DYAN | | | |
| SUB OUT: 33 MIKESELL, RYAN SUB IN: 31 MATOS, JHERY | 06:07 | | |
| OUD IN. OT WATCO, UTERT | | 30.28 | |
| | 04:46 | 39-28 | SUB OUT: WILKINS,ISAIAH |
| | 04:46 | | SUB OUT: HORNE,P.J. |
| | 04:46 | | SUB OUT: RADFORD, TYRECE |
| | 04:46 | | SUB IN: CATTOOR, HUNTER |
| | 04:46 | | SUB IN: NOLLEY II, LANDERS |
| | 04:46 | | SUB IN: OJIAKO, JOHN |
| SUB OUT: 0 CHATMAN, RODNEY | 04:46 | | |
| SUB IN: 2 WATSON, IBI | 04:46 | | |
| SUB OUT: 3 LANDERS, TREY | 04:46 | | |
| SUB IN: 40 JOHNSON, CHASE | 04:46 | | |
| | 04:03 | 42-28 | SUB OUT: OJIAKO, JOHN |
| | 04:03 | | SUB IN: HORNE, P.J. |
| | 03:51 | 42-30 | SUB OUT: NOLLEY II, LANDERS |
| | 03:51 | | SUB IN: WILKINS, ISAIAH |
| | | 10.01 | |
| SUB OUT: 40 JOHNSON, CHASE | 03:41 | 42-31 | |
| SUB OUT: 40 JOHNSON, CHASE SUB IN: 3 LANDERS, TREY | 03:41 | 42-31 | |
| · · | 03:41 | 42-31 | SUB OUT: WILKINS ISAIAH |
| · · | 03:41 03:41 | 42-31 | SUB OUT: WILKINS,ISAIAH SUB IN: NOLLEY II.LANDERS |
| · · | 03:41 | 42-31 | SUB OUT: WILKINS,ISAIAH SUB IN: NOLLEY II,LANDERS SUB OUT: NOLLEY II,LANDERS |

| VISITORS: Dayton | Time | Score | HOME: Virginia Tech |
|---------------------------|-------|-------|-------------------------|
| | 02:28 | | SUB IN: WILKINS, ISAIAH |
| | 02:28 | | SUB IN: OJIAKO, JOHN |
| SUB OUT: 31 MATOS, JHERY | 02:28 | | |
| SUB IN: 0 CHATMAN, RODNEY | 02:28 | | |

Dayton 49, Virginia Tech 31



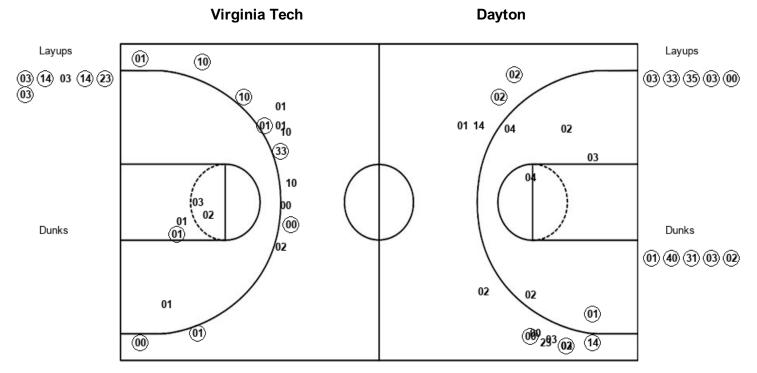
Official Substitutions Log Dayton vs Virginia Tech Period 2 November 26, 2019 at Lahaina Civic Center - Lahaina

| VISITORS: Dayton | Time | Score | HOME: Virginia Tech |
|---|----------------|-------|-----------------------------|
| 0 CHATMAN, RODNEY | | | 2 NOLLEY II, LANDERS |
| 10 CRUTCHER, JALEN | | | 3 BEDE,WABISSA |
| 33 MIKESELL, RYAN | | | 4 ALLEYNE, NAHIEM |
| 1 TOPPIN,OBI | | | 14 HORNE, P.J. |
| 3 LANDERS, TREY | | | 23 RADFORD, TYRECE |
| | 20:00 | - | SUB OUT: CATTOOR, HUNTER |
| | 20:00 | | SUB OUT: WILKINS, ISAIAH |
| | 20:00 | | SUB OUT: OJIAKO, JOHN |
| | 20:00 | | SUB IN: NOLLEY II, LANDERS |
| | 20:00 | | SUB IN: HORNE, P.J. |
| | 20:00 | | SUB IN: RADFORD, TYRECE |
| SUB OUT: 2 WATSON,IBI | 20:00 | | |
| SUB IN: 33 MIKESELL, RYAN | 20:00 | | |
| | 17:43 | 52-33 | SUB OUT: RADFORD, TYRECE |
| | 17:43 | | SUB IN: CATTOOR, HUNTER |
| SUB OUT: 33 MIKESELL, RYAN | 16:43 | 52-36 | |
| SUB IN: 2 WATSON, IBI | 16:43 | | |
| SUB OUT: 10 CRUTCHER, JALEN | 14:39 | 54-40 | |
| SUB IN: 35 COHILL, DWAYNE | 14:39 | | |
| SUB OUT: 3 LANDERS, TREY | 14:19 | 55-40 | |
| SUB IN: 33 MIKESELL, RYAN | 14:19 | | |
| | 14:19 | | SUB OUT: BEDE, WABISSA |
| | 14:19 | | SUB OUT: ALLEYNE, NAHIEM |
| | 14:19 | | SUB IN: CONE, JALEN |
| | 14:19 | | SUB IN: RADFORD, TYRECE |
| SUB OUT: 0 CHATMAN, RODNEY | 14:08 | 55-41 | |
| SUB IN: 10 CRUTCHER, JALEN | 14:08 | | |
| | 12:37 | 57-41 | SUB OUT: CONE, JALEN |
| | 12:37 | | SUB IN: BEDE,WABISSA |
| | 11:21 | 62-46 | SUB OUT: NOLLEY II,LANDERS |
| | 11:21 | 02.10 | SUB IN: WILKINS, ISAIAH |
| | 11:21 | | SUB OUT: CATTOOR, HUNTER |
| | 11:21 | | SUB IN: ALLEYNE, NAHIEM |
| SUB OUT: 1 TOPPIN,OBI | 10:51 | 64-46 | |
| SUB IN: 40 JOHNSON, CHASE | 10:51 | 04-40 | |
| | 10:51 | | SUB OUT: HORNE,P.J. |
| | | | |
| SUB OUT: 33 MIKESELL,RYAN | 10:51 10:34 | 64-46 | SUB IN: OJIAKO, JOHN |
| | | 04-40 | |
| SUB IN: 3 LANDERS, TREY | 10:34 | C4 47 | |
| SUB OUT: 35 COHILL, DWAYNE | 09:19 | 64-47 | |
| SUB IN: 0 CHATMAN, RODNEY | 09:19 | 04.47 | |
| | 09:13 | 64-47 | SUB OUT: WILKINS, ISAIAH |
| | 09:13 | | SUB OUT: OJIAKO, JOHN |
| | 09:13 | | SUB OUT: RADFORD, TYRECE |
| | 09:13 | | SUB IN: CATTOOR, HUNTER |
| | 09:13 | | SUB IN: NOLLEY II, LANDERS |
| | 09:13 | | SUB IN: HORNE, P.J. |
| SUB OUT: 40 JOHNSON, CHASE | 08:27 | 64-47 | |
| SUB IN: 1 TOPPIN,OBI | 08:27 | | |
| | 05:01 | 71-50 | SUB OUT: NOLLEY II, LANDERS |
| | 05:01 | | SUB OUT: HORNE, P.J. |
| | 05:01 | | SUB IN: OJIAKO, JOHN |
| | 05:01 | | SUB IN: RADFORD, TYRECE |
| | 03:31 | 75-52 | SUB OUT: ALLEYNE, NAHIEM |
| | 03:31 | | SUB IN: CONE, JALEN |
| SUB OUT: 10 CRUTCHER, JALEN | 03:31 | | |
| SUB IN: 35 COHILL, DWAYNE | 03:31 | | |
| | 02:37 | 78-52 | SUB OUT: BEDE, WABISSA |
| | 02:37 | | SUB IN: ALLEYNE, NAHIEM |
| SUB OUT: 0 CHATMAN, RODNEY | 02:37 | | |
| SUB OUT: 1 TOPPIN,OBI | 02:37 | | |
| SUB IN: 31 MATOS, JHERY | 02:37 | | |
| SUB IN: 40 JOHNSON, CHASE | 02:37 | | |
| SUB OUT: 3 LANDERS, TREY | 02:25 | 78-52 | |
| SUB IN: 53 WILSON, CHRISTIAN | 02:25 | | |
| | 02:00 | 80-52 | |
| SUB OUT: 2 WATSON.IBI | | | |
| SUB OUT: 2 WATSON,IBI SUB IN: 52 GREER.CAMRON | | | |
| SUB OUT: 2 WATSON,IBI SUB IN: 52 GREER,CAMRON SUB OUT: 35 COHILL,DWAYNE | 02:00 00:33 | 87-62 | |

Dayton 89, Virginia Tech 62

Official Shot Chart Dayton vs Virginia Tech PERIOD 1 Shots November 26, 2019 at Lahaina Civic Center - Lahaina



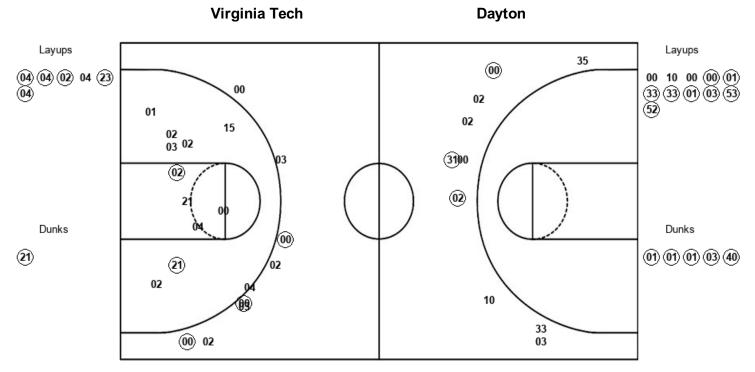


| VT : Period 1 | Made | Att | Pct |
|-------------------|------|-----|------|
| Layups | 5 | 6 | 83.3 |
| Dunks | 0 | 0 | 0 |
| 2PT Field Goals | 6 | 12 | 50.0 |
| 3PT Field Goals | 5 | 12 | 41.7 |
| Total Field Goals | 11 | 24 | 45.8 |

| DAY : Period 1 | Made | Att | Pct |
|-------------------|------|-----|-------|
| Layups | 5 | 5 | 100.0 |
| Dunks | 5 | 5 | 100.0 |
| 2PT Field Goals | 11 | 15 | 73.3 |
| 3PT Field Goals | 8 | 14 | 57.1 |
| Total Field Goals | 19 | 29 | 65.5 |

Official Shot Chart Dayton vs Virginia Tech PERIOD 2 Shots November 26, 2019 at Lahaina Civic Center - Lahaina



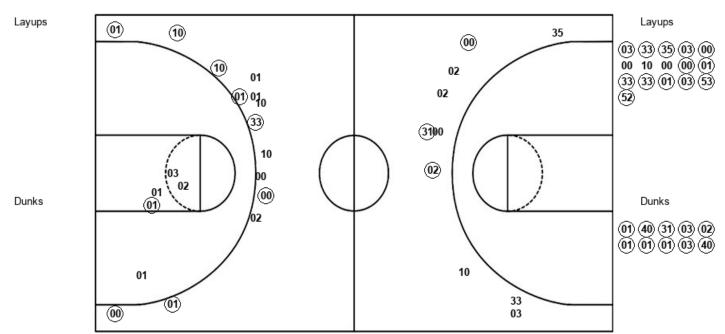


| VT : Period 2 | Made | Att | Pct |
|-------------------|------|-----|-------|
| Layups | 5 | 6 | 83.3 |
| Dunks | 1 | 1 | 100.0 |
| 2PT Field Goals | 8 | 18 | 44.4 |
| 3PT Field Goals | 3 | 9 | 33.3 |
| Total Field Goals | 11 | 27 | 40.7 |

| DAY : Period 2 | Made | Att | Pct |
|-------------------|------|-----|-------|
| Layups | 8 | 11 | 72.7 |
| Dunks | 5 | 5 | 100.0 |
| 2PT Field Goals | 13 | 16 | 81.3 |
| 3PT Field Goals | 3 | 10 | 30.0 |
| Total Field Goals | 16 | 26 | 61.5 |

Official Shot Chart Dayton vs Virginia Tech Dayton Team Shots November 26, 2019 at Lahaina Civic Center - Lahaina



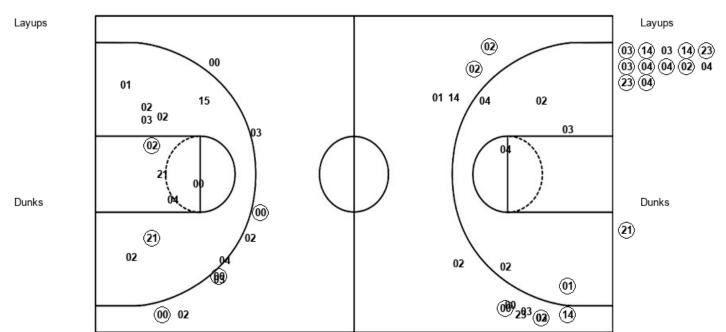


| DAY : Period 1 | Made | Att | Pct |
|-------------------|------|-----|-------|
| Layups | 5 | 5 | 100.0 |
| Dunks | 5 | 5 | 100.0 |
| 2PT Field Goals | 11 | 15 | 73.3 |
| 3PT Field Goals | 8 | 14 | 57.1 |
| Total Field Goals | 19 | 29 | 65.5 |

| DAY : Period 2 | Made | Att | Pct |
|-------------------|------|-----|-------|
| Layups | 8 | 11 | 72.7 |
| Dunks | 5 | 5 | 100.0 |
| 2PT Field Goals | 13 | 16 | 81.3 |
| 3PT Field Goals | 3 | 10 | 30.0 |
| Total Field Goals | 16 | 26 | 61.5 |

Official Shot Chart Dayton vs Virginia Tech Virginia Tech Team Shots November 26, 2019 at Lahaina Civic Center - Lahaina





| VT : Period 1 | Made | Att | Pct |
|-------------------|------|-----|------|
| Layups | 5 | 6 | 83.3 |
| Dunks | 0 | 0 | 0 |
| 2PT Field Goals | 6 | 12 | 50.0 |
| 3PT Field Goals | 5 | 12 | 41.7 |
| Total Field Goals | 11 | 24 | 45.8 |

| VT : Period 2 | Made | Att | Pct |
|-------------------|------|-----|-------|
| Layups | 5 | 6 | 83.3 |
| Dunks | 1 | 1 | 100.0 |
| 2PT Field Goals | 8 | 18 | 44.4 |
| 3PT Field Goals | 3 | 9 | 33.3 |
| Total Field Goals | 11 | 27 | 40.7 |