## FINAL SCORE

# **Grambling State**

**42** 



**Georgia Tech** 

89



November 10, 2019 • McCamish Pavilion - Atlanta, GA

## FINAL STATISTICS

## Official Box Score Grambling State vs Georgia Tech Game Totals -- Final Statistics

## Game Totals -- Final Statistics November 10, 2019 at McCamish Pavilion - Atlanta, GA



### **Grambling State 42**

No.	Player	S	Pts	FG	3FG	FT	OR	DR	TR	PF	Α	TO	Blk	Stl	Min	+/-
03	WASHINGTON, BRANDI	G	2	0-4	0-3	2-2	0	1	1	1	0	2	1	0	25	-38
11	WILLIAMS, ARIEL	G	8	2-9	2-5	2-2	2	4	6	1	3	3	1	0	33	-36
12	COLEMAN, JUSTICE	G	13	5-11	2-5	1-2	1	1	2	0	1	1	0	0	30	-33
15	PARRAMORE, CANDICE	G	8	3-9	2-5	0-0	0	1	1	2	3	7	0	1	30	-32
33	GIDEON, KAILYN	С	0	0-0	0-0	0-0	0	0	0	4	0	1	0	0	5	-13
01	FORTE, JASMINE	С	4	2-3	0-0	0-2	0	2	2	3	0	1	1	0	12	-21
02	WILLARD, TAELOR	G	0	0-1	0-0	0-0	0	0	0	1	0	2	0	0	9	-11
05	BODY, MARKISHA	G	0	0-1	0-1	0-0	0	1	1	0	1	1	0	0	10	-14
23	YANCY, MYLASHIA	G	0	0-3	0-1	0-2	1	2	3	1	2	0	0	0	18	-15
24	VAUGHN, ALEXIS	G	0	0-0	0-0	0-0	0	0	0	0	0	0	0	0	5	-9
25	CONNALLY-BANKS, MADISON	F	0	0-0	0-0	0-0	1	0	1	1	0	1	0	0	4	-2
30	HARRISON, JEMIAH	С	7	3-4	0-0	1-1	1	3	4	2	0	2	1	0	19	-11
	TEAM						1	2	3	0		1				
_	TOTALS		42	15-45	6-20	6-11	7	17	24	16	10	22	4	1	200	

Shooting By Period

Period	FG	FG%	3FG	3FG%	FT	FT%
1st Qtr	6-12	50%	3-6	50%	4-4	100%
2nd Qtr	1-10	10%	0-5	00%	1-4	25%
3rd Qtr	5-10	50%	2-4	50%	1-1	100%
4th Qtr	3-13	23%	1-5	20%	0-2	00%
1st Half	7-22	32%	3-11	27%	5-8	63%
2nd Half	8-23	35%	3-9	33%	1-3	33%
Game	15-45	33.3%	6-20	30.0%	6-11	54.5%

Deadball Rebounds: 5,2 Last FG: 4th-02:13 Biggest Run: 10-0 Largest lead: By 2 at -Technical Fouls: None.

Georgia Tech 89

orgia recir oo															
Player	S	Pts	FG	3FG	FT	OR	DR	TR	PF	Α	TO	Blk	Stl	Min	+/-
CUBAJ, LORELA	F	14	5-11	0-0	4-4	5	3	8	1	1	0	3	2	31	32
HERMOSA , NEREA	С	15	5-6	0-0	5-6	1	4	5	2	3	0	0	3	25	37
LAHTINEN, LOTTA-MAJ	G	8	2-10	2-6	2-2	3	1	4	2	6	1	0	0	25	35
PAN, FRANCESCA	G	17	7-17	3-11	0-0	0	2	2	1	3	1	1	0	29	31
FLETCHER, KIERRA	G	13	5-6	0-0	3-4	5	3	8	0	7	1	0	6	31	38
JEFFERSON, DAIJAH	F	6	2-3	0-0	2-2	2	1	3	2	0	1	0	1	12	16
CARSON, JASMINE	G	11	5-10	1-5	0-0	1	1	2	2	1	0	1	1	20	20
BATES, SARAH	G	3	1-4	1-3	0-0	0	1	1	0	0	0	0	1	11	15
DIOUF, ANNE FRANCOISE	F	2	1-2	0-0	0-0	1	4	5	4	1	0	0	0	12	9
MONTGOMERY, KONDALIA	G	0	0-0	0-0	0-0	0	1	1	0	1	1	0	0	5	2
TEAM						1	1	2	0		0				
TOTALS	_	89	33-69	7-25	16-18	19	22	41	14	23	5	5	14	200	
	Player  CUBAJ, LORELA  HERMOSA, NEREA  LAHTINEN, LOTTA-MAJ  PAN, FRANCESCA  FLETCHER, KIERRA  JEFFERSON, DAIJAH  CARSON, JASMINE  BATES, SARAH  DIOUF, ANNE FRANCOISE  MONTGOMERY, KONDALIA  TEAM	CUBAJ, LORELA F HERMOSA, NEREA C LAHTINEN, LOTTA-MAJ G PAN, FRANCESCA G FLETCHER, KIERRA G JEFFERSON, DAIJAH F CARSON, JASMINE G BATES, SARAH G DIOUF, ANNE FRANCOISE F MONTGOMERY, KONDALIA G TEAM	Player         S         Pts           CUBAJ, LORELA         F         14           HERMOSA, NEREA         C         15           LAHTINEN, LOTTA-MAJ         G         8           PAN, FRANCESCA         G         17           FLETCHER, KIERRA         G         13           JEFFERSON, DAIJAH         F         6           CARSON, JASMINE         G         11           BATES, SARAH         G         3           DIOUF, ANNE FRANCOISE         F         2           MONTGOMERY, KONDALIA         G         0           TEAM         O         0	Player         S         Pts         FG           CUBAJ, LORELA         F         14         5-11           HERMOSA, NEREA         C         15         5-6           LAHTINEN, LOTTA-MAJ         G         8         2-10           PAN, FRANCESCA         G         17         7-17           FLETCHER, KIERRA         G         13         5-6           JEFFERSON, DAIJAH         F         6         2-3           CARSON, JASMINE         G         11         5-10           BATES, SARAH         G         3         1-4           DIOUF, ANNE FRANCOISE         F         2         1-2           MONTGOMERY, KONDALIA         G         0         0-0           TEAM	Player         S         Pts         FG         3FG           CUBAJ, LORELA         F         14         5-11         0-0           HERMOSA, NEREA         C         15         5-6         0-0           LAHTINEN, LOTTA-MAJ         G         8         2-10         2-6           PAN, FRANCESCA         G         17         7-17         3-11           FLETCHER, KIERRA         G         13         5-6         0-0           JEFFERSON, DAIJAH         F         6         2-3         0-0           CARSON, JASMINE         G         11         5-10         1-5           BATES, SARAH         G         3         1-4         1-3           DIOUF, ANNE FRANCOISE         F         2         1-2         0-0           MONTGOMERY, KONDALIA         G         0         0-0         0-0           TEAM	Player         S         Pts         FG         3FG         FT           CUBAJ, LORELA         F         14         5-11         0-0         4-4           HERMOSA, NEREA         C         15         5-6         0-0         5-6           LAHTINEN, LOTTA-MAJ         G         8         2-10         2-6         2-2           PAN, FRANCESCA         G         17         7-17         3-11         0-0           FLETCHER, KIERRA         G         13         5-6         0-0         3-4           JEFFERSON, DAIJAH         F         6         2-3         0-0         2-2           CARSON, JASMINE         G         11         5-10         1-5         0-0           BATES, SARAH         G         3         1-4         1-3         0-0           DIOUF, ANNE FRANCOISE         F         2         1-2         0-0         0-0           MONTGOMERY, KONDALIA         G         0         0-0         0-0         0-0	Player         S         Pts         FG         3FG         FT         OR           CUBAJ, LORELA         F         14         5-11         0-0         4-4         5           HERMOSA, NEREA         C         15         5-6         0-0         5-6         1           LAHTINEN, LOTTA-MAJ         G         8         2-10         2-6         2-2         3           PAN, FRANCESCA         G         17         7-17         3-11         0-0         0           FLETCHER, KIERRA         G         13         5-6         0-0         3-4         5           JEFFERSON, DAIJAH         F         6         2-3         0-0         2-2         2           CARSON, JASMINE         G         11         5-10         1-5         0-0         1           BATES, SARAH         G         3         1-4         1-3         0-0         0           DIOUF, ANNE FRANCOISE         F         2         1-2         0-0         0-0         1           MONTGOMERY, KONDALIA         G         0         0-0         0-0         0-0         0           TEAM         1         1         1         1         1 <td>Player         S         Pts         FG         3FG         FT         OR         DR           CUBAJ, LORELA         F         14         5-11         0-0         4-4         5         3           HERMOSA, NEREA         C         15         5-6         0-0         5-6         1         4           LAHTINEN, LOTTA-MAJ         G         8         2-10         2-6         2-2         3         1           PAN, FRANCESCA         G         17         7-17         3-11         0-0         0         2           FLETCHER, KIERRA         G         13         5-6         0-0         3-4         5         3           JEFFERSON, DAIJAH         F         6         2-3         0-0         2-2         2         1           CARSON, JASMINE         G         11         5-10         1-5         0-0         1         1           BATES, SARAH         G         3         1-4         1-3         0-0         0         1           DIOUF, ANNE FRANCOISE         F         2         1-2         0-0         0-0         0         1           MONTGOMERY, KONDALIA         G         0         0-0         0-0<td>Player         S         Pts         FG         3FG         FT         OR         DR         TR           CUBAJ, LORELA         F         14         5-11         0-0         4-4         5         3         8           HERMOSA, NEREA         C         15         5-6         0-0         5-6         1         4         5           LAHTINEN, LOTTA-MAJ         G         8         2-10         2-6         2-2         3         1         4           PAN, FRANCESCA         G         17         7-17         3-11         0-0         0         2         2           FLETCHER, KIERRA         G         13         5-6         0-0         3-4         5         3         8           JEFFERSON, DAIJAH         F         6         2-3         0-0         2-2         2         1         3           CARSON, JASMINE         G         11         5-10         1-5         0-0         1         1         2           BATES, SARAH         G         3         1-4         1-3         0-0         0         1         1         1           MONTGOMERY, KONDALIA         G         0         0-0         0-0</td><td>Player         S         Pts         FG         3FG         FT         OR         DR         TR         PF           CUBAJ, LORELA         F         14         5-11         0-0         4-4         5         3         8         1           HERMOSA, NEREA         C         15         5-6         0-0         5-6         1         4         5         2           LAHTINEN, LOTTA-MAJ         G         8         2-10         2-6         2-2         3         1         4         2           PAN, FRANCESCA         G         17         7-17         3-11         0-0         0         2         2         1           FLETCHER, KIERRA         G         13         5-6         0-0         3-4         5         3         8         0           JEFFERSON, DAIJAH         F         6         2-3         0-0         2-2         2         1         3         2           CARSON, JASMINE         G         11         5-10         1-5         0-0         1         1         2         2           BATES, SARAH         G         3         1-4         1-3         0-0         0         1         4</td><td>Player         S         Pts         FG         3FG         FT         OR         DR         TR         PF         A           CUBAJ, LORELA         F         14         5-11         0-0         4-4         5         3         8         1         1           HERMOSA, NEREA         C         15         5-6         0-0         5-6         1         4         5         2         3           LAHTINEN, LOTTA-MAJ         G         8         2-10         2-6         2-2         3         1         4         2         6           PAN, FRANCESCA         G         17         7-17         3-11         0-0         0         2         2         1         3           FLETCHER, KIERRA         G         13         5-6         0-0         3-4         5         3         8         0         7           JEFFERSON, DAIJAH         F         6         2-3         0-0         2-2         2         1         3         2         0           CARSON, JASMINE         G         11         5-10         1-5         0-0         1         1         2         2         1           BATES, SARAH         G</td><td>Player         S         Pts         FG         3FG         FT         OR         DR         TR         PF         A         TO           CUBAJ, LORELA         F         14         5-11         0-0         4-4         5         3         8         1         1         0           HERMOSA, NEREA         C         15         5-6         0-0         5-6         1         4         5         2         3         0           LAHTINEN, LOTTA-MAJ         G         8         2-10         2-6         2-2         3         1         4         2         6         1           PAN, FRANCESCA         G         17         7-17         3-11         0-0         0         2         2         1         3         1           FLETCHER, KIERRA         G         13         5-6         0-0         3-4         5         3         8         0         7         1           JEFFERSON, DAIJAH         F         6         2-3         0-0         2-2         2         1         3         2         0         1           CARSON, JASMINE         G         11         5-10         1-5         0-0         1</td><td>Player         S         Pts         FG         3FG         FT         OR         DR         TR         PF         A         TO         Blk           CUBAJ, LORELA         F         14         5-11         0-0         4-4         5         3         8         1         1         0         3           HERMOSA, NEREA         C         15         5-6         0-0         5-6         1         4         5         2         3         0         0           LAHTINEN, LOTTA-MAJ         G         8         2-10         2-6         2-2         3         1         4         2         6         1         0           PAN, FRANCESCA         G         17         7-17         3-11         0-0         0         2         2         1         3         1         1           FLETCHER, KIERRA         G         13         5-6         0-0         3-4         5         3         8         0         7         1         0           JEFFERSON, DAIJAH         F         6         2-3         0-0         2-2         2         1         3         2         0         1         0         1         1</td><td>Player         S         Pts         FG         3FG         FT         OR         DR         TR         PF         A         TO         Blk         Stl           CUBAJ, LORELA         F         14         5-11         0-0         4-4         5         3         8         1         1         0         3         2           HERMOSA, NEREA         C         15         5-6         0-0         5-6         1         4         5         2         3         0         0         3           LAHTINEN, LOTTA-MAJ         G         8         2-10         2-6         2-2         3         1         4         2         6         1         0         0           PAN, FRANCESCA         G         17         7-17         3-11         0-0         0         2         2         1         3         1         1         0         0           FLETCHER, KIERRA         G         13         5-6         0-0         3-4         5         3         8         0         7         1         0         6           JEFFERSON, DAIJAH         F         6         2-3         0-0         2-2         2         1</td><td>Player         S         Pts         FG         3FG         FT         OR         DR         TR         PF         A         TO         Blk         Stl         Min           CUBAJ, LORELA         F         14         5-11         0-0         4-4         5         3         8         1         1         0         3         2         31           HERMOSA, NEREA         C         15         5-6         0-0         5-6         1         4         5         2         3         0         0         3         25           LAHTINEN, LOTTA-MAJ         G         8         2-10         2-6         2-2         3         1         4         2         6         1         0         0         25           PAN, FRANCESCA         G         17         7-17         3-11         0-0         0         2         2         1         3         1         1         0         29           FLETCHER, KIERRA         G         13         5-6         0-0         3-4         5         3         8         0         7         1         0         6         31           JEFFERSON, DAIJAH         F         6</td></td>	Player         S         Pts         FG         3FG         FT         OR         DR           CUBAJ, LORELA         F         14         5-11         0-0         4-4         5         3           HERMOSA, NEREA         C         15         5-6         0-0         5-6         1         4           LAHTINEN, LOTTA-MAJ         G         8         2-10         2-6         2-2         3         1           PAN, FRANCESCA         G         17         7-17         3-11         0-0         0         2           FLETCHER, KIERRA         G         13         5-6         0-0         3-4         5         3           JEFFERSON, DAIJAH         F         6         2-3         0-0         2-2         2         1           CARSON, JASMINE         G         11         5-10         1-5         0-0         1         1           BATES, SARAH         G         3         1-4         1-3         0-0         0         1           DIOUF, ANNE FRANCOISE         F         2         1-2         0-0         0-0         0         1           MONTGOMERY, KONDALIA         G         0         0-0         0-0 <td>Player         S         Pts         FG         3FG         FT         OR         DR         TR           CUBAJ, LORELA         F         14         5-11         0-0         4-4         5         3         8           HERMOSA, NEREA         C         15         5-6         0-0         5-6         1         4         5           LAHTINEN, LOTTA-MAJ         G         8         2-10         2-6         2-2         3         1         4           PAN, FRANCESCA         G         17         7-17         3-11         0-0         0         2         2           FLETCHER, KIERRA         G         13         5-6         0-0         3-4         5         3         8           JEFFERSON, DAIJAH         F         6         2-3         0-0         2-2         2         1         3           CARSON, JASMINE         G         11         5-10         1-5         0-0         1         1         2           BATES, SARAH         G         3         1-4         1-3         0-0         0         1         1         1           MONTGOMERY, KONDALIA         G         0         0-0         0-0</td> <td>Player         S         Pts         FG         3FG         FT         OR         DR         TR         PF           CUBAJ, LORELA         F         14         5-11         0-0         4-4         5         3         8         1           HERMOSA, NEREA         C         15         5-6         0-0         5-6         1         4         5         2           LAHTINEN, LOTTA-MAJ         G         8         2-10         2-6         2-2         3         1         4         2           PAN, FRANCESCA         G         17         7-17         3-11         0-0         0         2         2         1           FLETCHER, KIERRA         G         13         5-6         0-0         3-4         5         3         8         0           JEFFERSON, DAIJAH         F         6         2-3         0-0         2-2         2         1         3         2           CARSON, JASMINE         G         11         5-10         1-5         0-0         1         1         2         2           BATES, SARAH         G         3         1-4         1-3         0-0         0         1         4</td> <td>Player         S         Pts         FG         3FG         FT         OR         DR         TR         PF         A           CUBAJ, LORELA         F         14         5-11         0-0         4-4         5         3         8         1         1           HERMOSA, NEREA         C         15         5-6         0-0         5-6         1         4         5         2         3           LAHTINEN, LOTTA-MAJ         G         8         2-10         2-6         2-2         3         1         4         2         6           PAN, FRANCESCA         G         17         7-17         3-11         0-0         0         2         2         1         3           FLETCHER, KIERRA         G         13         5-6         0-0         3-4         5         3         8         0         7           JEFFERSON, DAIJAH         F         6         2-3         0-0         2-2         2         1         3         2         0           CARSON, JASMINE         G         11         5-10         1-5         0-0         1         1         2         2         1           BATES, SARAH         G</td> <td>Player         S         Pts         FG         3FG         FT         OR         DR         TR         PF         A         TO           CUBAJ, LORELA         F         14         5-11         0-0         4-4         5         3         8         1         1         0           HERMOSA, NEREA         C         15         5-6         0-0         5-6         1         4         5         2         3         0           LAHTINEN, LOTTA-MAJ         G         8         2-10         2-6         2-2         3         1         4         2         6         1           PAN, FRANCESCA         G         17         7-17         3-11         0-0         0         2         2         1         3         1           FLETCHER, KIERRA         G         13         5-6         0-0         3-4         5         3         8         0         7         1           JEFFERSON, DAIJAH         F         6         2-3         0-0         2-2         2         1         3         2         0         1           CARSON, JASMINE         G         11         5-10         1-5         0-0         1</td> <td>Player         S         Pts         FG         3FG         FT         OR         DR         TR         PF         A         TO         Blk           CUBAJ, LORELA         F         14         5-11         0-0         4-4         5         3         8         1         1         0         3           HERMOSA, NEREA         C         15         5-6         0-0         5-6         1         4         5         2         3         0         0           LAHTINEN, LOTTA-MAJ         G         8         2-10         2-6         2-2         3         1         4         2         6         1         0           PAN, FRANCESCA         G         17         7-17         3-11         0-0         0         2         2         1         3         1         1           FLETCHER, KIERRA         G         13         5-6         0-0         3-4         5         3         8         0         7         1         0           JEFFERSON, DAIJAH         F         6         2-3         0-0         2-2         2         1         3         2         0         1         0         1         1</td> <td>Player         S         Pts         FG         3FG         FT         OR         DR         TR         PF         A         TO         Blk         Stl           CUBAJ, LORELA         F         14         5-11         0-0         4-4         5         3         8         1         1         0         3         2           HERMOSA, NEREA         C         15         5-6         0-0         5-6         1         4         5         2         3         0         0         3           LAHTINEN, LOTTA-MAJ         G         8         2-10         2-6         2-2         3         1         4         2         6         1         0         0           PAN, FRANCESCA         G         17         7-17         3-11         0-0         0         2         2         1         3         1         1         0         0           FLETCHER, KIERRA         G         13         5-6         0-0         3-4         5         3         8         0         7         1         0         6           JEFFERSON, DAIJAH         F         6         2-3         0-0         2-2         2         1</td> <td>Player         S         Pts         FG         3FG         FT         OR         DR         TR         PF         A         TO         Blk         Stl         Min           CUBAJ, LORELA         F         14         5-11         0-0         4-4         5         3         8         1         1         0         3         2         31           HERMOSA, NEREA         C         15         5-6         0-0         5-6         1         4         5         2         3         0         0         3         25           LAHTINEN, LOTTA-MAJ         G         8         2-10         2-6         2-2         3         1         4         2         6         1         0         0         25           PAN, FRANCESCA         G         17         7-17         3-11         0-0         0         2         2         1         3         1         1         0         29           FLETCHER, KIERRA         G         13         5-6         0-0         3-4         5         3         8         0         7         1         0         6         31           JEFFERSON, DAIJAH         F         6</td>	Player         S         Pts         FG         3FG         FT         OR         DR         TR           CUBAJ, LORELA         F         14         5-11         0-0         4-4         5         3         8           HERMOSA, NEREA         C         15         5-6         0-0         5-6         1         4         5           LAHTINEN, LOTTA-MAJ         G         8         2-10         2-6         2-2         3         1         4           PAN, FRANCESCA         G         17         7-17         3-11         0-0         0         2         2           FLETCHER, KIERRA         G         13         5-6         0-0         3-4         5         3         8           JEFFERSON, DAIJAH         F         6         2-3         0-0         2-2         2         1         3           CARSON, JASMINE         G         11         5-10         1-5         0-0         1         1         2           BATES, SARAH         G         3         1-4         1-3         0-0         0         1         1         1           MONTGOMERY, KONDALIA         G         0         0-0         0-0	Player         S         Pts         FG         3FG         FT         OR         DR         TR         PF           CUBAJ, LORELA         F         14         5-11         0-0         4-4         5         3         8         1           HERMOSA, NEREA         C         15         5-6         0-0         5-6         1         4         5         2           LAHTINEN, LOTTA-MAJ         G         8         2-10         2-6         2-2         3         1         4         2           PAN, FRANCESCA         G         17         7-17         3-11         0-0         0         2         2         1           FLETCHER, KIERRA         G         13         5-6         0-0         3-4         5         3         8         0           JEFFERSON, DAIJAH         F         6         2-3         0-0         2-2         2         1         3         2           CARSON, JASMINE         G         11         5-10         1-5         0-0         1         1         2         2           BATES, SARAH         G         3         1-4         1-3         0-0         0         1         4	Player         S         Pts         FG         3FG         FT         OR         DR         TR         PF         A           CUBAJ, LORELA         F         14         5-11         0-0         4-4         5         3         8         1         1           HERMOSA, NEREA         C         15         5-6         0-0         5-6         1         4         5         2         3           LAHTINEN, LOTTA-MAJ         G         8         2-10         2-6         2-2         3         1         4         2         6           PAN, FRANCESCA         G         17         7-17         3-11         0-0         0         2         2         1         3           FLETCHER, KIERRA         G         13         5-6         0-0         3-4         5         3         8         0         7           JEFFERSON, DAIJAH         F         6         2-3         0-0         2-2         2         1         3         2         0           CARSON, JASMINE         G         11         5-10         1-5         0-0         1         1         2         2         1           BATES, SARAH         G	Player         S         Pts         FG         3FG         FT         OR         DR         TR         PF         A         TO           CUBAJ, LORELA         F         14         5-11         0-0         4-4         5         3         8         1         1         0           HERMOSA, NEREA         C         15         5-6         0-0         5-6         1         4         5         2         3         0           LAHTINEN, LOTTA-MAJ         G         8         2-10         2-6         2-2         3         1         4         2         6         1           PAN, FRANCESCA         G         17         7-17         3-11         0-0         0         2         2         1         3         1           FLETCHER, KIERRA         G         13         5-6         0-0         3-4         5         3         8         0         7         1           JEFFERSON, DAIJAH         F         6         2-3         0-0         2-2         2         1         3         2         0         1           CARSON, JASMINE         G         11         5-10         1-5         0-0         1	Player         S         Pts         FG         3FG         FT         OR         DR         TR         PF         A         TO         Blk           CUBAJ, LORELA         F         14         5-11         0-0         4-4         5         3         8         1         1         0         3           HERMOSA, NEREA         C         15         5-6         0-0         5-6         1         4         5         2         3         0         0           LAHTINEN, LOTTA-MAJ         G         8         2-10         2-6         2-2         3         1         4         2         6         1         0           PAN, FRANCESCA         G         17         7-17         3-11         0-0         0         2         2         1         3         1         1           FLETCHER, KIERRA         G         13         5-6         0-0         3-4         5         3         8         0         7         1         0           JEFFERSON, DAIJAH         F         6         2-3         0-0         2-2         2         1         3         2         0         1         0         1         1	Player         S         Pts         FG         3FG         FT         OR         DR         TR         PF         A         TO         Blk         Stl           CUBAJ, LORELA         F         14         5-11         0-0         4-4         5         3         8         1         1         0         3         2           HERMOSA, NEREA         C         15         5-6         0-0         5-6         1         4         5         2         3         0         0         3           LAHTINEN, LOTTA-MAJ         G         8         2-10         2-6         2-2         3         1         4         2         6         1         0         0           PAN, FRANCESCA         G         17         7-17         3-11         0-0         0         2         2         1         3         1         1         0         0           FLETCHER, KIERRA         G         13         5-6         0-0         3-4         5         3         8         0         7         1         0         6           JEFFERSON, DAIJAH         F         6         2-3         0-0         2-2         2         1	Player         S         Pts         FG         3FG         FT         OR         DR         TR         PF         A         TO         Blk         Stl         Min           CUBAJ, LORELA         F         14         5-11         0-0         4-4         5         3         8         1         1         0         3         2         31           HERMOSA, NEREA         C         15         5-6         0-0         5-6         1         4         5         2         3         0         0         3         25           LAHTINEN, LOTTA-MAJ         G         8         2-10         2-6         2-2         3         1         4         2         6         1         0         0         25           PAN, FRANCESCA         G         17         7-17         3-11         0-0         0         2         2         1         3         1         1         0         29           FLETCHER, KIERRA         G         13         5-6         0-0         3-4         5         3         8         0         7         1         0         6         31           JEFFERSON, DAIJAH         F         6

Shooting By Period

Period	FG	FG%	3FG	3FG%	FT	FT%
1st Qtr	8-18	44%	1-6	17%	3-4	75%
2nd Qtr	9-17	53%	1-5	20%	4-4	100%
3rd Qtr	7-16	44%	3-7	43%	7-8	88%
4th Qtr	9-18	50%	2-7	29%	2-2	100%
1st Half	17-35	49%	2-11	18%	7-8	88%
2nd Half	16-34	47%	5-14	36%	9-10	90%
Game	33-69	47.8%	7-25	28.0%	16-18	88.9%

Deadball Rebounds: 0,1 Last FG: 4th-01:13 Biggest Run: 15-0 Largest lead: By 47 at -Technical Fouls: None.

<u>Game Notes:</u>
Officials: Carla Fountain,Marc Merritt,Tommi Harris
Attendance: 1120

Start Time: 02:02 PM ET End Time: 03:53 PM ET Game Duration: 1:51

Score	1st	2nd	3rd	4th	TOT
GSU	19	3	13	7	42
GaT	20	23	24	22	89

GSU led for 1:07. GaT led for 37:35. Game was tied for 1:19. Times tied: 70 Lead Changes: 0

Points from	GSU	Gai
In the Paint	16	42
Off Turns	6	24
2nd Chance	0	17
Fast Break	4	17
Bench	11	22

## Official Box Score Grambling State vs Georgia Tech First Half Statistics Only November 10, 2019 at McCamish Pavilion - Atlanta, GA



**Grambling State 22** 

No.	Player	S	Pts	FG	3FG	FT	OR	DR	TR	PF	Α	TO	Blk	Stl	Min	+/-
01	FORTE, JASMINE	С	0	0-0	0-0	0-0	0	0	0	2	0	0	0	0	5	-7
02	WILLARD, TAELOR	G	0	0-0	0-0	0-0	0	0	0	0	0	0	0	0	0	0
03	WASHINGTON, BRANDI	G	2	0-3	0-2	2-2	0	0	0	0	0	1	0	0	16	-23
05	BODY, MARKISHA	G	0	0-0	0-0	0-0	0	0	0	0	0	0	0	0	3	-3
11	WILLIAMS, ARIEL	G	5	1-6	1-3	2-2	2	3	5	0	1	2	0	0	18	-15
12	COLEMAN, JUSTICE	G	8	3-5	1-2	1-2	0	0	0	0	1	0	0	0	17	-18
15	PARRAMORE, CANDICE	G	5	2-6	1-4	0-0	0	0	0	1	2	3	0	1	14	-13
23	YANCY, MYLASHIA	G	0	0-0	0-0	0-2	1	1	2	0	1	0	0	0	10	-6
24	VAUGHN, ALEXIS	G	0	0-0	0-0	0-0	0	0	0	0	0	0	0	0	2	-6
25	CONNALLY-BANKS, MADISON	F	0	0-0	0-0	0-0	0	0	0	0	0	0	0	0	0	0
30	HARRISON, JEMIAH	С	2	1-2	0-0	0-0	1	3	4	1	0	1	0	0	10	-4
33	GIDEON, KAILYN	С	0	0-0	0-0	0-0	0	0	0	3	0	1	0	0	5	-10
	TEAM		0	0-0	0-0	0-0	0	1	1	0	0	1	0	0	0	
	TOTALS		22	7-22	3-11	5-8	4	8	12	7	5	9	0	1	100	

Shooting By Period Period FG FG% 3FG 3FG% FT FT% 1st Qtr 6-12 50% 3-6 50% 4-4 100% 2nd Qtr 1-10 10% 0-5 00% 1-4 25% 7-22 32% 3-11 27% 5-8 63% 1st Half 6-20 33.3% 30.0% 54.5% Game 15-45 6-11

Deadball Rebounds: 5,2 Last FG Half: GSU 2nd-07:59

**Georgia Tech 43** 

	rgia roon io															
No.	Player	S	Pts	FG	3FG	FT	OR	DR	TR	PF	Α	TO	Blk	Stl	Min	+/-
00	JEFFERSON, DAIJAH	F	0	0-0	0-0	0-0	0	0	0	0	0	0	0	0	0	0
12	MONTGOMERY, KONDALIA	G	0	0-0	0-0	0-0	0	0	0	0	0	0	0	0	1	2
13	CUBAJ, LORELA	F	10	4-7	0-0	2-2	4	3	7	1	1	0	1	1	20	21
20	HERMOSA , NEREA	С	8	3-4	0-0	2-2	1	4	5	1	2	0	0	1	15	22
31	LAHTINEN, LOTTA-MAJ	G	3	1-4	1-3	0-0	1	1	2	2	2	1	0	0	10	17
33	PAN, FRANCESCA	G	7	3-9	1-5	0-0	0	2	2	1	2	0	1	0	20	21
41	FLETCHER, KIERRA	G	11	4-5	0-0	3-4	3	0	3	0	4	1	0	1	19	19
02	CARSON, JASMINE	G	2	1-5	0-3	0-0	1	0	1	1	1	0	1	0	10	4
03	BATES, SARAH	G	0	0-0	0-0	0-0	0	0	0	0	0	0	0	0	0	0
04	DIOUF, ANNE FRANCOISE	F	2	1-1	0-0	0-0	0	1	1	1	0	0	0	0	5	-1
	TEAM		0	0-0	0-0	0-0	0	1	1	0	0	0	0	0	0	
	TOTALS		43	17-35	2-11	7-8	10	12	22	7	12	2	3	3	100	

Shooting By Period						
Period	FG	FG%	3FG	3FG%	FT	FT%
1st Qtr	8-18	44%	1-6	17%	3-4	75%
2nd Qtr	9-17	53%	1-5	20%	4-4	100%
1st Half	17-35	49%	2-11	18%	7-8	88%
Game	33-69	47.8%	7-25	28.0%	16-18	88.9%

Deadball Rebounds: 0,1 Last FG Half: GaT 2nd-00:30

<u>Game Notes:</u>
Officials: Carla Fountain,Marc Merritt,Tommi Harris

Attendance: 1120

Start Time: 02:02 PM ET End Time: 03:53 PM ET Game Duration: 1:51

Score	1st	2nd	3rd	4th	TOT
GSU	19	3	13	7	42
GaT	20	23	24	22	89

Points from (This Period)	GSU	Gai
In the Paint	6	22
Off Turns	3	10
2nd Chance	0	9
Fast Break	4	2
Bench	2	4

# Official Box Score Grambling State vs Georgia Tech First Quarter Statistics Only November 10, 2019 at McCamish Pavilion - Atlanta, GA



**Grambling State 19** 

No.	Player	S	Pts	FG	3FG	FT	OR	DR	TR	PF	Α	TO	Blk	Stl	Min	+/-
03	WASHINGTON, BRANDI	G	2	0-2	0-2	2-2	0	0	0	0	0	0	0	0	8	-7
11	WILLIAMS, ARIEL	G	5	1-2	1-1	2-2	0	1	1	0	1	0	0	0	10	-1
12	COLEMAN, JUSTICE	G	5	2-3	1-1	0-0	0	0	0	0	1	0	0	0	9	0
15	PARRAMORE, CANDICE	G	5	2-3	1-2	0-0	0	0	0	1	1	2	0	1	8	0
33	GIDEON, KAILYN	С	0	0-0	0-0	0-0	0	0	0	2	0	0	0	0	2	-5
01	FORTE, JASMINE	С	0	0-0	0-0	0-0	0	0	0	0	0	0	0	0	1	-1
02	WILLARD, TAELOR	G	0	0-0	0-0	0-0	0	0	0	0	0	0	0	0	0	0
05	BODY, MARKISHA	G	0	0-0	0-0	0-0	0	0	0	0	0	0	0	0	1	-1
23	YANCY, MYLASHIA	G	0	0-0	0-0	0-0	0	0	0	0	1	0	0	0	4	5
24	VAUGHN, ALEXIS	G	0	0-0	0-0	0-0	0	0	0	0	0	0	0	0	0	0
25	CONNALLY-BANKS, MADISON	F	0	0-0	0-0	0-0	0	0	0	0	0	0	0	0	0	0
30	HARRISON, JEMIAH	С	2	1-2	0-0	0-0	0	3	3	0	0	0	0	0	7	5
	TEAM						0	0	0	0		0				
	TOTALS		19	6-12	3-6	4-4	0	4	4	3	4	2	0	1	50	

Shooting By Period

Period	FG	FG%	3FG	3FG%	FT	FT%
1st Qtr	6-12	50%	3-6	50%	4-4	100%
2nd Qtr	1-10	10%	0-5	00%	1-4	25%
1st Half	6-12	50%	3-6	50%	4-4	100%
1st Half	7-22	32%	3-11	27%	5-8	63%
Game	15-45	33.3%	6-20	30.0%	6-11	54.5%

Deadball Rebounds: 5,2

Georgia Tech 20

	J. g. a. 1 0 0 1 1 2 0															
No.	Player	S	Pts	FG	3FG	FT	OR	DR	TR	PF	Α	TO	Blk	Stl	Min	+/-
13	CUBAJ, LORELA	F	6	2-5	0-0	2-2	3	3	6	1	1	0	0	1	10	1
20	HERMOSA , NEREA	С	6	3-3	0-0	0-0	1	3	4	0	2	0	0	0	8	7
31	LAHTINEN, LOTTA-MAJ	G	0	0-2	0-1	0-0	1	0	1	2	1	1	0	0	6	6
33	PAN, FRANCESCA	G	3	1-3	1-3	0-0	0	0	0	1	1	0	1	0	10	1
41	FLETCHER, KIERRA	G	5	2-3	0-0	1-2	1	0	1	0	2	1	0	0	10	1
00	JEFFERSON, DAIJAH	F	0	0-0	0-0	0-0	0	0	0	0	0	0	0	0	0	0
02	CARSON, JASMINE	G	0	0-2	0-2	0-0	0	0	0	1	0	0	0	0	4	-5
03	BATES, SARAH	G	0	0-0	0-0	0-0	0	0	0	0	0	0	0	0	0	0
04	DIOUF, ANNE FRANCOISE	F	0	0-0	0-0	0-0	0	0	0	0	0	0	0	0	2	-6
12	MONTGOMERY, KONDALIA	G	0	0-0	0-0	0-0	0	0	0	0	0	0	0	0	0	0
	TEAM						0	0	0	0		0				
	TOTALS		20	8-18	1-6	3-4	6	6	12	5	7	2	1	1	50	

Shooting By Period						
Period	FG	FG%	3FG	3FG%	FT	FT%
1st Qtr	8-18	44%	1-6	17%	3-4	75%
2nd Qtr	9-17	53%	1-5	20%	4-4	100%
1st Half	8-18	44%	1-6	17%	3-4	75%
1st Half	17-35	49%	2-11	18%	7-8	88%
Game	33-69	47.8%	7-25	28.0%	16-18	88.9%

Deadball Rebounds: 0,1

<u>Game Notes:</u>
Officials: Carla Fountain,Marc Merritt,Tommi Harris

Attendance: 1120

Start Time: 02:02 PM ET End Time: 03:53 PM ET Game Duration: 1:51

Score	1st	2nd	3rd	4th	TOT
GSU	19	3	13	7	42
GaT	20	23	24	22	89

Points from (This Period)	GSU	GaT
In the Paint	4	12
Off Turns	3	2
2nd Chance	0	7
Fast Break	4	2
Bench	2	0

# Official Play-By-Play Grambling State vs Georgia Tech First Quarter November 10, 2019 at McCamish Pavilion - Atlanta, GA



#### Period 1 Starters:

Grambling State: 3 WASHINGTON, BRANDI (G); 11 WILLIAMS, ARIEL (G); 12 COLEMAN, JUSTICE (G); 15 PARRAMORE, CANDICE (G); 33 GIDEON, KAILYN (C); Georgia Tech: 13 CUBAJ, LORELA (F); 20 HERMOSA, NEREA (C); 31 LAHTINEN, LOTTA-MAJ (G); 33 PAN, FRANCESCA (G); 41 FLETCHER, KIERRA (G);

Time	VISITORS: Grambling State	Score	Margin	HOME: Georgia Tech
09:49	MISSED LAYUP by COLEMAN, JUSTICE			
09:49				BLOCK by PAN, FRANCESCA
09:45		2.0	11.2	REBOUND (DEF) by HERMOSA , NEREA
09:41		2-0	H 2	GOOD! JUMPER by CUBAJ, LORELA [FB/PNT]  ASSIST by FLETCHER, KIERRA
09:41	MISSED 3PTR by WASHINGTON, BRANDI			ASSIST BY FEETCHER, RICHAR
09:24	WIGGED SI TIV BY WAGIING TON, BIVANDI			REBOUND (DEF) by CUBAJ, LORELA
09:12				MISSED 3PTR by PAN, FRANCESCA
09:06				REBOUND (OFF) by LAHTINEN, LOTTA-MAJ
09:05		4-0	H 4	GOOD! JUMPER by HERMOSA , NEREA [PNT]
09:05				ASSIST by LAHTINEN, LOTTA-MAJ
08:44	MISSED LAYUP by WILLIAMS, ARIEL			
08:40				REBOUND (DEF) by CUBAJ, LORELA
08:12	FOUL (PERSONAL) by GIDEON, KAILYN			
08:12		5-0	H 5	GOOD! FT by FLETCHER, KIERRA
08:12				MISSED FT by FLETCHER, KIERRA
08:11				REBOUND (OFF) by FLETCHER, KIERRA
08:03				MISSED 3PTR by LAHTINEN, LOTTA-MAJ
08:00	FOUR (PERSONAL) by OLDEON KALLYAL			REBOUND (OFF) by CUBAJ, LORELA
08:00	FOUL (PERSONAL) by GIDEON, KAILYN			
08:00	SUB OUT: GIDEON, KAILYN			
08:00	SUB IN: HARRISON, JEMIAH	6-0	H 6	GOOD! FT by CUBAJ, LORELA
08:00		7-0	H 7	GOOD! FT by CUBAJ, LORELA
07:53	TURNOVER (LOSTBALL) by PARRAMORE, CANDICE	1-0	117	COOD: 11 by CODAG, ECKELA
07:53	TOTAL VERY (ESSTERALE) BY THAT AMOUNT IN STATE OF			STEAL by CUBAJ, LORELA
07:48				MISSED LAYUP by LAHTINEN, LOTTA-MAJ
07:44				REBOUND (OFF) by CUBAJ, LORELA
07:44				MISSED LAYUP by CUBAJ, LORELA
07:43	REBOUND (DEF) by WILLIAMS, ARIEL			·
07:41	TURNOVER (TRAVEL) by PARRAMORE, CANDICE			
07:24		9-0	H 9	GOOD! LAYUP by HERMOSA, NEREA [PNT]
07:24				ASSIST by PAN, FRANCESCA
07:09	GOOD! LAYUP by HARRISON, JEMIAH	9-2	H 7	
07:09	ASSIST by COLEMAN, JUSTICE			
06:56		11-2	H 9	GOOD! LAYUP by HERMOSA, NEREA
06:56				ASSIST by CUBAJ, LORELA
06:41	GOOD! 3PTR by PARRAMORE, CANDICE	11-5	H 6	
06:41	ASSIST by WILLIAMS, ARIEL			FOUR (OFF) L. LAUTINEN LOTTA MAL
06:11				FOUL (OFF) by LAHTINEN, LOTTA-MAJ
05:51	MISSED 3PTR by WASHINGTON, BRANDI			TURNOVER (OFFENSIVE) by LAHTINEN, LOTTA-MAJ
05:48	WIGSED OF IR BY WASHINGTON, BRANDI			REBOUND (DEF) by CUBAJ, LORELA
05:40				MISSED 3PTR by PAN, FRANCESCA
05:36	REBOUND (DEF) by HARRISON, JEMIAH			MIGGES OF THE SY 1744, THE HOLESON
05:31				FOUL (PERSONAL) by PAN, FRANCESCA
05:25	GOOD! JUMPER by PARRAMORE, CANDICE	11-7	H 4	,,,,,,,,,,,,,,,,,,,,,,,,,,,,,,,,,,,,,,,
05:07		13-7	H 6	GOOD! JUMPER by FLETCHER, KIERRA [PNT]
05:07				ASSIST by HERMOSA , NEREA
04:54	MISSED 3PTR by PARRAMORE, CANDICE			
04:48				REBOUND (DEF) by HERMOSA, NEREA
04:33		15-7	H 8	GOOD! JUMPER by CUBAJ, LORELA
04:33				ASSIST by HERMOSA , NEREA
04:14	GOOD! JUMPER by COLEMAN, JUSTICE [PNT]	15-9	H 6	
03:58				MISSED JUMPER by CUBAJ, LORELA
03:55	REBOUND (DEF) by HARRISON, JEMIAH			FOUR (5-5-5-1)
03:51				FOUL (PERSONAL) by LAHTINEN, LOTTA-MAJ
03:51				OUD OUT: LAUTINEN LOTTA MAL
03:51				SUB OUT: LAHTINEN, LOTTA-MAJ
03:51				SUB IN: CARSON, JASMINE
03:51				SUB OUT: HERMOSA , NEREA SUB IN: DIOUF, ANNE FRANCOISE
03:51	SUB OUT: WASHINGTON, BRANDI			SUB IIV. DIOUF, AININE FRANCOISE
03:51	SUB IN: YANCY, MYLASHIA			
03:51	GOOD! FT by WILLIAMS, ARIEL [FB]	15-10	H 5	
03:51	GOOD! FT by WILLIAMS, ARIEL [FB]	15-11	H 4	
03:43		10 17		TURNOVER (BADPASS) by FLETCHER, KIERRA
03:43	STEAL by PARRAMORE, CANDICE			
03:21	GOOD! 3PTR by WILLIAMS, ARIEL	15-14	H 1	
00.21				

Time	VISITORS: Grambling State	Score	Margin	HOME: Georgia Tech
02:58	FOUL (PERSONAL) by PARRAMORE, CANDICE			
02:45				MISSED JUMPER by CUBAJ, LORELA
02:43	REBOUND (DEF) by HARRISON, JEMIAH			
02:33	GOOD! 3PTR by COLEMAN, JUSTICE	15-17	V 2	
02:33	ASSIST by PARRAMORE, CANDICE			
02:07		17-17	T	GOOD! LAYUP by FLETCHER, KIERRA [PNT]
01:38				FOUL (PERSONAL) by CARSON, JASMINE
01:38				SUB OUT: DIOUF, ANNE FRANCOISE
01:38				SUB IN: HERMOSA , NEREA
01:38	SUB OUT: PARRAMORE, CANDICE			
01:38	SUB IN: WASHINGTON, BRANDI			
01:21	MISSED JUMPER by HARRISON, JEMIAH			
01:18				REBOUND (DEF) by HERMOSA, NEREA
01:10				MISSED 3PTR by CARSON, JASMINE
01:07	REBOUND (DEF) by TEAM			
01:07				FOUL (PERSONAL) by CUBAJ, LORELA
01:07	SUB OUT: COLEMAN, JUSTICE			
01:07	SUB OUT: HARRISON, JEMIAH			
01:07	SUB IN: FORTE, JASMINE			
01:07	SUB IN: BODY, MARKISHA			
01:07	GOOD! FT by WASHINGTON, BRANDI [FB]	17-18	V 1	
01:07	GOOD! FT by WASHINGTON, BRANDI [FB]	17-19	V 2	
00:48				MISSED JUMPER by FLETCHER, KIERRA
00:45				REBOUND (OFF) by HERMOSA, NEREA
00:43				MISSED 3PTR by CARSON, JASMINE
00:39				REBOUND (OFF) by CUBAJ, LORELA
00:26		20-19	H 1	GOOD! 3PTR by PAN, FRANCESCA
00:26				ASSIST by FLETCHER, KIERRA

### Grambling State 19, Georgia Tech 20

Points from (This Period)	GSU	GaT
In the Paint	4	12
Off Turns	3	2
2nd Chance	0	7
Fast Break	4	2
Bench	2	0

# Official Box Score Grambling State vs Georgia Tech Second Quarter Statistics Only November 10, 2019 at McCamish Pavilion - Atlanta, GA



**Grambling State 3** 

No.	Player	S	Pts	FG	3FG	FT	OR	DR	TR	PF	Α	TO	Blk	Stl	Min	+/-
03	WASHINGTON, BRANDI	G	0	0-1	0-0	0-0	0	0	0	0	0	1	0	0	8	-16
11	WILLIAMS, ARIEL	G	0	0-4	0-2	0-0	2	2	4	0	0	2	0	0	8	-14
12	COLEMAN, JUSTICE	G	3	1-2	0-1	1-2	0	0	0	0	0	0	0	0	8	-18
15	PARRAMORE, CANDICE	G	0	0-3	0-2	0-0	0	0	0	0	1	1	0	0	6	-13
33	GIDEON, KAILYN	С	0	0-0	0-0	0-0	0	0	0	1	0	1	0	0	3	-5
01	FORTE, JASMINE	С	0	0-0	0-0	0-0	0	0	0	2	0	0	0	0	4	-6
02	WILLARD, TAELOR	G	0	0-0	0-0	0-0	0	0	0	0	0	0	0	0	0	0
05	BODY, MARKISHA	G	0	0-0	0-0	0-0	0	0	0	0	0	0	0	0	2	-2
23	YANCY, MYLASHIA	G	0	0-0	0-0	0-2	1	1	2	0	0	0	0	0	6	-11
24	VAUGHN, ALEXIS	G	0	0-0	0-0	0-0	0	0	0	0	0	0	0	0	2	-6
25	CONNALLY-BANKS, MADISON	F	0	0-0	0-0	0-0	0	0	0	0	0	0	0	0	0	0
30	HARRISON, JEMIAH	С	0	0-0	0-0	0-0	1	0	1	1	0	1	0	0	3	-9
	TEAM						0	1	1	0		1				
	TOTALS		3	1-10	0-5	1-4	4	4	8	4	1	7	0	0	50	

Shooting By Period Period FG FG% 3FG 3FG% FT FT% 3rd Qtr 5-10 50% 2-4 50% 1-1 100% 4th Qtr 3-13 23% 1-5 20% 0-2 00% 2nd Half 1-10 10% 0-5 00% 1-4 25% 2nd Half 8-23 35% 3-9 33% 1-3 33% 15-45 33.3% 6-20 30.0% 6-11 54.5% Game

Deadball Rebounds: 5,2

Georgia Tech 23

	. g. a . c c = c															
No.	Player	S	Pts	FG	3FG	FT	OR	DR	TR	PF	Α	TO	Blk	Stl	Min	+/-
13	CUBAJ, LORELA	F	4	2-2	0-0	0-0	1	0	1	0	0	0	1	0	10	20
20	HERMOSA , NEREA	С	2	0-1	0-0	2-2	0	1	1	1	0	0	0	1	7	15
31	LAHTINEN, LOTTA-MAJ	G	3	1-2	1-2	0-0	0	1	1	0	1	0	0	0	4	11
33	PAN, FRANCESCA	G	4	2-6	0-2	0-0	0	2	2	0	1	0	0	0	10	20
41	FLETCHER, KIERRA	G	6	2-2	0-0	2-2	2	0	2	0	2	0	0	1	9	18
00	JEFFERSON, DAIJAH	F	0	0-0	0-0	0-0	0	0	0	0	0	0	0	0	0	0
02	CARSON, JASMINE	G	2	1-3	0-1	0-0	1	0	1	0	1	0	1	0	6	9
03	BATES, SARAH	G	0	0-0	0-0	0-0	0	0	0	0	0	0	0	0	0	0
04	DIOUF, ANNE FRANCOISE	F	2	1-1	0-0	0-0	0	1	1	1	0	0	0	0	3	5
12	MONTGOMERY, KONDALIA	G	0	0-0	0-0	0-0	0	0	0	0	0	0	0	0	1	2
	TEAM						0	1	1	0		0				
	TOTALS		23	9-17	1-5	4-4	4	6	10	2	5	0	2	2	50	

Shooting By Period						
Period	FG	FG%	3FG	3FG%	FT	FT%
3rd Qtr	7-16	44%	3-7	43%	7-8	88%
4th Qtr	9-18	50%	2-7	29%	2-2	100%
2nd Half	9-17	53%	1-5	20%	4-4	100%
2nd Half	16-34	47%	5-14	36%	9-10	90%
Game	33-69	47.8%	7-25	28.0%	16-18	88.9%

Deadball Rebounds: 0,1

<u>Game Notes:</u>
Officials: Carla Fountain, Marc Merritt, Tommi Harris
Attendance: 1120

Start Time: 02:02 PM ET
End Time: 03:53 PM ET
Game Duration: 1:51

Score	1st	2nd	3rd	4th	TOT
GSU	19	3	13	7	42
GaT	20	23	24	22	89

Points from (This Period)	GSU	Gai
In the Paint	2	10
Off Turns	0	8
2nd Chance	0	2
Fast Break	0	0
Bench	0	4

# Official Play-By-Play Grambling State vs Georgia Tech Second Quarter November 10, 2019 at McCamish Pavilion - Atlanta, GA



#### Period 2 Starters:

Grambling State: 3 WASHINGTON, BRANDI (G); 11 WILLIAMS, ARIEL (G); 12 COLEMAN, JUSTICE (G); 15 PARRAMORE, CANDICE (G); 33 GIDEON, KAILYN (C); Georgia Tech: 13 CUBAJ, LORELA (F); 20 HERMOSA, NEREA (C); 31 LAHTINEN, LOTTA-MAJ (G); 33 PAN, FRANCESCA (G); 41 FLETCHER, KIERRA (G);

Time	VISITORS: Grambling State	Score	Margin	HOME: Georgia Tech
09:37		22-19	H 3	GOOD! JUMPER by CUBAJ, LORELA
09:37				ASSIST by PAN, FRANCESCA
	FURNOVER (BADPASS) by WILLIAMS, ARIEL			
09:09				MISSED JUMPER by PAN, FRANCESCA
09:06				REBOUND (OFF) by FLETCHER, KIERRA
08:56 08:53 F	REBOUND (DEF) by YANCY, MYLASHIA			MISSED JUMPER by PAN, FRANCESCA
	FURNOVER (DRIBBLING) by WILLIAMS, ARIEL			
	SUB OUT: BODY, MARKISHA			
	SUB OUT: WILLIAMS, ARIEL			
	SUB OUT: YANCY, MYLASHIA			
	SUB IN: COLEMAN, JUSTICE			
08:27	SUB IN: PARRAMORE, CANDICE			
08:27	SUB IN: VAUGHN, ALEXIS			
08:18		24-19	H 5	GOOD! JUMPER by FLETCHER, KIERRA
07:59	GOOD! LAYUP by COLEMAN, JUSTICE [PNT]	24-21	H 3	
	ASSIST by PARRAMORE, CANDICE			
07:37 F	FOUL (PERSONAL) by FORTE, JASMINE			
07:37				SUB OUT: CARSON, JASMINE
07:37				SUB IN: LAHTINEN, LOTTA-MAJ
07:37		25-21	H 4	GOOD! FT by FLETCHER, KIERRA
07:37	FIDNOVED (DADDASS) by DADDAMODE CANDIOE	26-21	H 5	GOOD! FT by FLETCHER, KIERRA
	FURNOVER (BADPASS) by PARRAMORE, CANDICE			
	FOUL (PERSONAL) by FORTE, JASMINE SUB OUT: FORTE, JASMINE			
	SUB IN: HARRISON, JEMIAH			
07:15	OUB III. FIAINIOON, SEMIATI	27-21	H 6	GOOD! FT by HERMOSA , NEREA
07:15		28-21	H 7	GOOD! FT by HERMOSA , NEREA
	FURNOVER (BADPASS) by WASHINGTON, BRANDI	202.		Coop. 1 by the time of t, the text
06:54	is the vertice, by the interest, events.			STEAL by FLETCHER, KIERRA
06:39		30-21	H 9	GOOD! LAYUP by CUBAJ, LORELA
06:39				ASSIST by LAHTINEN, LOTTA-MAJ
06:36 7	FIMEOUT 30SEC			·
06:36				
06:36	SUB OUT: VAUGHN, ALEXIS			
06:36	SUB IN: WILLIAMS, ARIEL			
06:12 N	MISSED JUMPER by WASHINGTON, BRANDI			
06:12				BLOCK by CUBAJ, LORELA
06:08 F	REBOUND (OFF) by HARRISON, JEMIAH			
	MISSED 3PTR by PARRAMORE, CANDICE			
06:02				REBOUND (DEF) by PAN, FRANCESCA
05:49		33-21	H 12	GOOD! 3PTR by LAHTINEN, LOTTA-MAJ
05:49	ALCOED ODED by OOLEMAN, INOTICE			ASSIST by FLETCHER, KIERRA
05:28 N 05:26	MISSED 3PTR by COLEMAN, JUSTICE			DEDOLIND (DEE) by LALITINEN, LOTTA MALL
05:26				REBOUND (DEF) by LAHTINEN, LOTTA-MAJ MISSED 3PTR by PAN, FRANCESCA
	REBOUND (DEF) by WILLIAMS, ARIEL			WIIGGED OF TIX BY FAIN, FIVANCEGOA
	MISSED 3PTR by PARRAMORE, CANDICE			
04:59				REBOUND (DEF) by HERMOSA, NEREA
04:45				MISSED 3PTR by PAN, FRANCESCA
04:41				REBOUND (OFF) by CUBAJ, LORELA
	FOUL (PERSONAL) by HARRISON, JEMIAH			
	SUB OUT: WASHINGTON, BRANDI			
04:41	SUB IN: YANCY, MYLASHIA			
04:39		35-21	H 14	GOOD! LAYUP by PAN, FRANCESCA
04:39				ASSIST by FLETCHER, KIERRA
	FURNOVER (LOSTBALL) by HARRISON, JEMIAH			
04:14				STEAL by HERMOSA , NEREA
04:08				MISSED LAYUP by HERMOSA , NEREA
04:06				REBOUND (OFF) by FLETCHER, KIERRA
03:59	DEPOLIND (DEE) L. TEAM			MISSED 3PTR by LAHTINEN, LOTTA-MAJ
	REBOUND (DEF) by TEAM			
	SUB OUT: HARRISON, JEMIAH			
	SUB IN: GIDEON, KAILYN			
	MISSED 3PTR by WILLIAMS, ARIEL			
03:42 F 03:42	REBOUND (OFF) by YANCY, MYLASHIA			FOLII (DEDCONAL) by HEDMOCA - NEDEA
03:42				FOUL (PERSONAL) by HERMOSA, NEREA SUB OUT: LAHTINEN, LOTTA-MAJ
UU.72				SUB IN: CARSON, JASMINE
03:42				

Time	VISITORS: Grambling State	Score	Margin	HOME: Georgia Tech
03:42	REBOUND (OFF) by TEAM			
03:42	MISSED FT by YANCY, MYLASHIA			
03:41	REBOUND (OFF) by WILLIAMS, ARIEL			
03:35	MISSED JUMPER by PARRAMORE, CANDICE			
03:32				REBOUND (DEF) by TEAM
03:14		37-21	H 16	GOOD! JUMPER by PAN, FRANCESCA
02:51	MISSED JUMPER by WILLIAMS, ARIEL			
02:51				BLOCK by CARSON, JASMINE
02:51	REBOUND (OFF) by WILLIAMS, ARIEL			
02:51				SUB OUT: HERMOSA, NEREA
02:51				SUB IN: DIOUF, ANNE FRANCOISE
02:38	TURNOVER (SHOTCLOCK) by TEAM			
02:38	SUB OUT: PARRAMORE, CANDICE			
02:38	SUB IN: WASHINGTON, BRANDI			
02:27		39-21	H 18	GOOD! JUMPER by FLETCHER, KIERRA [PNT]
02:05				FOUL (PERSONAL) by DIOUF, ANNE FRANCOISE
02:05	GOOD! FT by COLEMAN, JUSTICE	39-22	H 17	
02:05	MISSED FT by COLEMAN, JUSTICE			
02:04				REBOUND (DEF) by PAN, FRANCESCA
01:39		41-22	H 19	GOOD! LAYUP by DIOUF, ANNE FRANCOISE
01:39				ASSIST by CARSON, JASMINE
01:16	FOUL (OFF) by GIDEON, KAILYN			
01:16	TURNOVER (OFFENSIVE) by GIDEON, KAILYN			
01:16				SUB OUT: FLETCHER, KIERRA
01:16				SUB IN: MONTGOMERY, KONDALIA
01:16	SUB OUT: GIDEON, KAILYN			
01:16	SUB IN: FORTE, JASMINE			
01:05				MISSED 3PTR by CARSON, JASMINE
01:01	REBOUND (DEF) by WILLIAMS, ARIEL			
00:44	MISSED JUMPER by WILLIAMS, ARIEL			
00:42				REBOUND (DEF) by DIOUF, ANNE FRANCOISE
00:33				MISSED JUMPER by CARSON, JASMINE
00:30				REBOUND (OFF) by CARSON, JASMINE
00:30		43-22	H 21	GOOD! LAYUP by CARSON, JASMINE
00:01	MISSED 3PTR by WILLIAMS, ARIEL			
00:00	REBOUND (OFF) by TEAM			

### Grambling State 22, Georgia Tech 43

Points from (This Period)	GSU	GaT
In the Paint	2	10
Off Turns	0	8
2nd Chance	0	2
Fast Break	0	0
Bench	0	4

## Official Box Score Grambling State vs Georgia Tech Second Half Statistics Only November 10, 2019 at McCamish Pavilion - Atlanta, GA



**Grambling State 20** 

No.	Player	S	Pts	FG	3FG	FT	OR	DR	TR	PF	Α	TO	Blk	Stl	Min	+/-
01	FORTE, JASMINE	С	4	2-3	0-0	0-2	0	2	2	1	0	1	1	0	7	-14
02	WILLARD, TAELOR	G	0	0-1	0-0	0-0	0	0	0	1	0	2	0	0	9	-11
03	WASHINGTON, BRANDI	G	0	0-1	0-1	0-0	0	1	1	1	0	1	1	0	9	-15
05	BODY, MARKISHA	G	0	0-1	0-1	0-0	0	1	1	0	1	1	0	0	7	-11
11	WILLIAMS, ARIEL	G	3	1-3	1-2	0-0	0	1	1	1	2	1	1	0	15	-21
12	COLEMAN, JUSTICE	G	5	2-6	1-3	0-0	1	1	2	0	0	1	0	0	13	-15
15	PARRAMORE, CANDICE	G	3	1-3	1-1	0-0	0	1	1	1	1	4	0	0	16	-19
23	YANCY, MYLASHIA	G	0	0-3	0-1	0-0	0	1	1	1	1	0	0	0	7	-9
24	VAUGHN, ALEXIS	G	0	0-0	0-0	0-0	0	0	0	0	0	0	0	0	3	-3
25	CONNALLY-BANKS, MADISON	F	0	0-0	0-0	0-0	1	0	1	1	0	1	0	0	4	-2
30	HARRISON, JEMIAH	С	5	2-2	0-0	1-1	0	0	0	1	0	1	1	0	9	-7
33	GIDEON, KAILYN	С	0	0-0	0-0	0-0	0	0	0	1	0	0	0	0	0	-3
	TEAM		0	0-0	0-0	0-0	1	1	2	0	0	0	0	0	0	
	TOTALS		20	8-23	3-9	1-3	3	9	12	9	5	13	4	0	100	

Shooting By Period 3FG Period FG FG% 3FG% FT FT% 100% 3rd Qtr 5-10 50% 2-4 50% 1-1 4th Qtr 3-13 23% 1-5 20% 0-2 00% 33% 2nd Half 8-23 35% 3-9 33% 1-3 15-45 33.3% 6-20 30.0% 6-11 54.5% Game

Deadball Rebounds: 5,2 Last FG Half: GSU 4th-02:13

Georgia Tech 46

	ngia icon <del>t</del> o															
No.	Player	S	Pts	FG	3FG	FT	OR	DR	TR	PF	Α	TO	Blk	Stl	Min	+/-
00	JEFFERSON, DAIJAH	F	6	2-3	0-0	2-2	2	1	3	2	0	1	0	1	12	16
12	MONTGOMERY, KONDALIA	G	0	0-0	0-0	0-0	0	1	1	0	1	1	0	0	3	0
13	CUBAJ, LORELA	F	4	1-4	0-0	2-2	1	0	1	0	0	0	2	1	11	11
20	HERMOSA , NEREA	С	7	2-2	0-0	3-4	0	0	0	1	1	0	0	2	11	15
31	LAHTINEN, LOTTA-MAJ	G	5	1-6	1-3	2-2	2	0	2	0	4	0	0	0	15	18
33	PAN, FRANCESCA	G	10	4-8	2-6	0-0	0	0	0	0	1	1	0	0	8	10
41	FLETCHER, KIERRA	G	2	1-1	0-0	0-0	2	3	5	0	3	0	0	5	12	19
02	CARSON, JASMINE	G	9	4-5	1-2	0-0	0	1	1	1	0	0	0	1	10	16
03	BATES, SARAH	G	3	1-4	1-3	0-0	0	1	1	0	0	0	0	1	11	15
04	DIOUF, ANNE FRANCOISE	F	0	0-1	0-0	0-0	1	3	4	3	1	0	0	0	6	10
	TEAM		0	0-0	0-0	0-0	1	0	1	0	0	0	0	0	0	
	TOTALS		46	16-34	5-14	9-10	9	10	19	7	11	3	2	11	100	

Shooting By Period						
Period	FG	FG%	3FG	3FG%	FT	FT%
3rd Qtr	7-16	44%	3-7	43%	7-8	88%
4th Qtr	9-18	50%	2-7	29%	2-2	100%
2nd Half	16-34	47%	5-14	36%	9-10	90%
Game	33-69	47.8%	7-25	28.0%	16-18	88.9%

Deadball Rebounds: 0,1 Last FG Half: GaT 4th-01:13

<u>Game Notes:</u>
Officials: Carla Fountain,Marc Merritt,Tommi Harris

Attendance: 1120

Start Time: 02:02 PM ET End Time: 03:53 PM ET Game Duration: 1:51

S	core	1st	2nd	3rd	4th	TOT
(	SSU	19	3	13	7	42
(	€aT	20	23	24	22	89

Points from (This Period)	GSU	GaT
In the Paint	10	20
Off Turns	3	14
2nd Chance	0	8
Fast Break	0	15
Bench	9	18

# Official Box Score Grambling State vs Georgia Tech Third Quarter Statistics Only November 10, 2019 at McCamish Pavilion - Atlanta, GA



**Grambling State 20** 

No.	Player	S	Pts	FG	3FG	FT	OR	DR	TR	PF	Α	TO	Blk	Stl	Min	+/-
03	WASHINGTON, BRANDI	G	0	0-0	0-0	0-0	0	1	1	0	0	1	1	0	4	-5
11	WILLIAMS, ARIEL	Ğ	0	0-0	0-0	0-0	0	1	1	1	2	1	1	0	8	-9
12	COLEMAN, JUSTICE	G	5	2-5	1-2	0-0	0	0	0	0	0	0	0	0	7	-7
15	PARRAMORE, CANDICE	G	3	1-1	1-1	0-0	0	1	1	1	1	2	0	0	10	-11
33	GIDEON, KAILYN	С	0	0-0	0-0	0-0	0	0	0	1	0	0	0	0	0	-3
01	FORTE, JASMINE	С	0	0-0	0-0	0-0	0	0	0	0	0	0	0	0	0	0
02	WILLARD, TAELOR	G	0	0-0	0-0	0-0	0	0	0	1	0	2	0	0	3	-2
05	BODY, MARKISHA	G	0	0-0	0-0	0-0	0	0	0	0	0	1	0	0	3	-4
23	YANCY, MYLASHIA	G	0	0-2	0-1	0-0	0	1	1	1	0	0	0	0	4	-6
24	VAUGHN, ALEXIS	G	0	0-0	0-0	0-0	0	0	0	0	0	0	0	0	0	0
25	CONNALLY-BANKS, MADISON	F	0	0-0	0-0	0-0	1	0	1	1	0	1	0	0	4	-2
30	HARRISON, JEMIAH	С	5	2-2	0-0	1-1	0	0	0	0	0	0	0	0	6	-6
	TEAM						1	1	2	0		0				
	TOTALS		13	5-10	2-4	1-1	2	5	7	6	3	8	2	0	50	

Shooting By Period

Period	FG	FG%	3FG	3FG%	FT	FT%
2nd Half	0-0	0%	0-0	0%	0-0	0%
Game	15-45	33.3%	6-20	30.0%	6-11	54.5%

Deadball Rebounds: 5,2

Georgia Tech 46

Oct	ngia iecii <del>t</del> u															
No.	Player	S	Pts	FG	3FG	FT	OR	DR	TR	PF	Α	TO	Blk	Stl	Min	+/-
13	CUBAJ, LORELA	F	4	1-3	0-0	2-2	0	0	0	0	0	0	2	1	10	11
20	HERMOSA , NEREA	С	5	1-1	0-0	3-4	0	0	0	0	0	0	0	0	6	7
31	LAHTINEN, LOTTA-MAJ	G	3	1-4	1-2	0-0	1	0	1	0	3	0	0	0	10	11
33	PAN, FRANCESCA	G	8	3-6	2-5	0-0	0	0	0	0	0	0	0	0	5	7
41	FLETCHER, KIERRA	G	0	0-0	0-0	0-0	2	1	3	0	2	0	0	5	7	11
00	JEFFERSON, DAIJAH	F	2	0-0	0-0	2-2	0	0	0	0	0	0	0	0	2	1
02	CARSON, JASMINE	G	2	1-1	0-0	0-0	0	0	0	0	0	0	0	0	4	4
03	BATES, SARAH	G	0	0-0	0-0	0-0	0	0	0	0	0	0	0	1	1	0
04	DIOUF, ANNE FRANCOISE	F	0	0-1	0-0	0-0	1	1	2	2	0	0	0	0	2	3
12	MONTGOMERY, KONDALIA	G	0	0-0	0-0	0-0	0	0	0	0	1	1	0	0	3	0
	TEAM						1	0	1	0		0				
	TOTALS		24	7-16	3-7	7-8	5	2	7	2	6	1	2	7	50	

Shooting By Period

Period	FG	FG%	3FG	3FG%	FT	FT%
2nd Half	0-0	0%	0-0	0%	0-0	0%
Game	33-69	47.8%	7-25	28.0%	16-18	88.9%

Deadball Rebounds: 0,1

<u>Game Notes:</u>
Officials: Carla Fountain, Marc Merritt, Tommi Harris
Attendance: 1120

Start Time: 02:02 PM ET
End Time: 03:53 PM ET
Game Duration: 1:51

Score	1st	2nd	3rd	4th	TOT
GSU	19	3	13	7	42
GaT	20	23	24	22	89

Points from (This Period)	GSU	GaT
In the Paint	6	6
Off Turns	0	6
2nd Chance	0	2
Fast Break	0	6
Bench	5	4

# Official Play-By-Play Grambling State vs Georgia Tech Third Quarter November 10, 2019 at McCamish Pavilion - Atlanta, GA



#### Period 3 Starters:

Grambling State: 3 WASHINGTON, BRANDI (G); 11 WILLIAMS, ARIEL (G); 12 COLEMAN, JUSTICE (G); 15 PARRAMORE, CANDICE (G); 33 GIDEON, KAILYN (C); Georgia Tech: 13 CUBAJ, LORELA (F); 20 HERMOSA, NEREA (C); 31 LAHTINEN, LOTTA-MAJ (G); 33 PAN, FRANCESCA (G); 41 FLETCHER, KIERRA (G);

Time	VISITORS: Grambling State	Score	Margin	HOME: Georgia Tech
10:00				SUB OUT: CARSON, JASMINE
10:00				SUB OUT: DIOUF, ANNE FRANCOISE
10:00				SUB OUT: MONTGOMERY, KONDALIA
10:00				SUB IN: HERMOSA , NEREA
10:00				SUB IN: LAHTINEN, LOTTA-MAJ SUB IN: FLETCHER, KIERRA
	SUB OUT: FORTE, JASMINE			SUB IN: FLETCHER, KIERRA
	SUB OUT: YANCY, MYLASHIA			
	SUB IN: PARRAMORE, CANDICE			
	SUB IN: GIDEON, KAILYN			
09:51		46-22	H 24	GOOD! 3PTR by PAN, FRANCESCA
09:51				ASSIST by LAHTINEN, LOTTA-MAJ
09:48 F	FOUL (PERSONAL) by GIDEON, KAILYN			
09:48	SUB OUT: GIDEON, KAILYN			
09:48	SUB IN: CONNALLY-BANKS, MADISON			
09:34 F	FOUL (PERSONAL) by CONNALLY-BANKS, MADISON			
09:34		47-22	H 25	GOOD! FT by HERMOSA, NEREA
09:34				MISSED FT by HERMOSA, NEREA
09:31 F	REBOUND (DEF) by PARRAMORE, CANDICE			
09:17 Т	FURNOVER (BADPASS) by WILLIAMS, ARIEL			
09:17				STEAL by FLETCHER, KIERRA
09:12				MISSED 3PTR by PAN, FRANCESCA
09:07				REBOUND (OFF) by FLETCHER, KIERRA
09:05		49-22	H 27	GOOD! LAYUP by PAN, FRANCESCA
09:05				ASSIST by FLETCHER, KIERRA
	GOOD! 3PTR by COLEMAN, JUSTICE	49-25	H 24	
	ASSIST by WILLIAMS, ARIEL			
08:24		52-25	H 27	GOOD! 3PTR by PAN, FRANCESCA
08:24	FINE CLIT COOP C			ASSIST by LAHTINEN, LOTTA-MAJ
	FIMEOUT 30SEC			
08:17	FUDNOVED (DADDACO) I MAQUUNOTONI DDANIDI			
	FURNOVER (BADPASS) by WASHINGTON, BRANDI			CTEAL by ELETCHED WEDDA
08:07				STEAL by FLETCHER, KIERRA
08:02 E	DLOCK by WASHINGTON BRANDI			MISSED JUMPER by LAHTINEN, LOTTA-MAJ
07:48	BLOCK by WASHINGTON, BRANDI			REBOUND (OFF) by FLETCHER, KIERRA
07:40				MISSED 3PTR by PAN, FRANCESCA
	REBOUND (DEF) by WILLIAMS, ARIEL			WIGOLD STIRL BY LAN, THANOLOGA
	MISSED 3PTR by COLEMAN, JUSTICE			
	REBOUND (OFF) by CONNALLY-BANKS, MADISON			
	FURNOVER (LOSTBALL) by CONNALLY-BANKS, MADISON			
07:10	,,,,			STEAL by FLETCHER, KIERRA
06:51				MISSED JUMPER by CUBAJ, LORELA
06:48				REBOUND (OFF) by LAHTINEN, LOTTA-MAJ
06:47				MISSED LAYUP by LAHTINEN, LOTTA-MAJ
06:47 E	BLOCK by WILLIAMS, ARIEL			
06:43 F	REBOUND (DEF) by WASHINGTON, BRANDI			
06:19	GOOD! 3PTR by PARRAMORE, CANDICE	52-28	H 24	
06:19 A	ASSIST by WILLIAMS, ARIEL			
06:08		54-28	H 26	GOOD! LAYUP by HERMOSA , NEREA [PNT]
06:08				ASSIST by LAHTINEN, LOTTA-MAJ
	MISSED JUMPER by COLEMAN, JUSTICE			
05:32				REBOUND (DEF) by FLETCHER, KIERRA
	FOUL (PERSONAL) by WILLIAMS, ARIEL			
	SUB OUT: WASHINGTON, BRANDI			
	SUB OUT: COLEMAN, JUSTICE			
	SUB OUT: CONNALLY-BANKS, MADISON			
	SUB IN: BODY, MARKISHA			
	SUB IN: YANCY, MYLASHIA			
	SUB IN: HARRISON, JEMIAH	FF 00	LI 27	COODI ET b., LIEDMOCA - NEDEA (ED)
05:31		55-28	H 27	GOOD! FT by HERMOSA, NEREA [FB]
05:31 05:03	TIRNOVER (RADRASS) by DADRAMODE CANDICE	56-28	H 28	GOOD! FT by HERMOSA, NEREA [FB]
05:03	FURNOVER (BADPASS) by PARRAMORE, CANDICE			OTEAL MY ELETCHED MEDDA
05:03				STEAL by FLETCHER, KIERRA
	REBOUND (DEF) by YANCY, MYLASHIA			MISSED 3PTR by PAN, FRANCESCA
	FOUL (OFF) by PARRAMORE, CANDICE			
	FURNOVER (OFFENSIVE) by PARRAMORE, CANDICE			
	STATE TENDINE OF THE WINDINE, ON NOTICE			
04:41				

Time	VISITORS: Grambling State	Score	Margin	HOME: Georgia Tech
04:41				SUB IN: CARSON, JASMINE
04:24				SUB OUT: HERMOSA , NEREA
04:24				SUB IN: DIOUF, ANNE FRANCOISE
04:18				MISSED JUMPER by CUBAJ, LORELA
04:13				REBOUND (OFF) by DIOUF, ANNE FRANCOISE
04:12				MISSED LAYUP by DIOUF, ANNE FRANCOISE
04:11				REBOUND (OFF) by TEAM
03:54				MISSED 3PTR by LAHTINEN, LOTTA-MAJ
03:53	REBOUND (DEF) by TEAM			
03:24	TURNOVER (BADPASS) by BODY, MARKISHA			
03:24				STEAL by FLETCHER, KIERRA
03:15		58-28	H 30	GOOD! JUMPER by CARSON, JASMINE
03:15				ASSIST by FLETCHER, KIERRA
02:54	MISSED JUMPER by YANCY, MYLASHIA			
02:54				BLOCK by CUBAJ, LORELA
02:50				REBOUND (DEF) by DIOUF, ANNE FRANCOISE
02:48	FOUL (PERSONAL) by YANCY, MYLASHIA			
02:48	SUB OUT: BODY, MARKISHA			
02:48	SUB OUT: WILLIAMS, ARIEL			
02:48	SUB IN: WILLARD, TAELOR			
02:48	SUB IN: COLEMAN, JUSTICE			
02:48		59-28	H 31	GOOD! FT by CUBAJ, LORELA [FB]
02:48		60-28	H 32	GOOD! FT by CUBAJ, LORELA [FB]
02:48				SUB OUT: FLETCHER, KIERRA
02:48				SUB IN: MONTGOMERY, KONDALIA
02:37	MISSED 3PTR by YANCY, MYLASHIA			
02:34	REBOUND (OFF) by TEAM			
02:34				FOUL (PERSONAL) by DIOUF, ANNE FRANCOISE
02:32	MISSED LAYUP by COLEMAN, JUSTICE			
02:32				BLOCK by CUBAJ, LORELA
02:29	REBOUND (OFF) by TEAM			
02:26	TURNOVER (BADPASS) by WILLARD, TAELOR			
02:26				STEAL by CUBAJ, LORELA
02:22		62-28	H 34	GOOD! LAYUP by CUBAJ, LORELA [FB]
01:58	GOOD! LAYUP by HARRISON, JEMIAH	62-30	H 32	
01:58	ASSIST by PARRAMORE, CANDICE			
01:58				FOUL (PERSONAL) by DIOUF, ANNE FRANCOISE
01:58	GOOD! FT by HARRISON, JEMIAH	62-31	H 31	
01:54				SUB OUT: DIOUF, ANNE FRANCOISE
01:54				SUB IN: JEFFERSON, DAIJAH
01:29		65-31	H 34	GOOD! 3PTR by LAHTINEN, LOTTA-MAJ
01:29				ASSIST by MONTGOMERY, KONDALIA
01:14	GOOD! JUMPER by HARRISON, JEMIAH [PNT]	65-33	H 32	
01:02	FOUL (PERSONAL) by WILLARD, TAELOR			
01:02	SUB OUT: YANCY, MYLASHIA			
01:02	SUB IN: WILLIAMS, ARIEL			
01:02		66-33	H 33	GOOD! FT by JEFFERSON, DAIJAH
01:02		67-33	H 34	GOOD! FT by JEFFERSON, DAIJAH
00:41	GOOD! LAYUP by COLEMAN, JUSTICE	67-35	H 32	
00:30				TURNOVER (TRAVEL) by MONTGOMERY, KONDALIA
00:30				SUB OUT: CARSON, JASMINE
00:30				SUB IN: BATES, SARAH
00:01	TURNOVER (BADPASS) by WILLARD, TAELOR			
00:01				STEAL by BATES, SARAH

## Grambling State 35, Georgia Tech 67

Points from (This Period)	GSU	GaT
In the Paint	6	6
Off Turns	0	6
2nd Chance	0	2
Fast Break	0	6
Bench	5	4

# Official Box Score Grambling State vs Georgia Tech Fourth Quarter Statistics Only November 10, 2019 at McCamish Pavilion - Atlanta, GA



**Grambling State 7** 

No.	Player	S	Pts	FG	3FG	FT	OR	DR	TR	PF	Α	TO	Blk	Stl	Min	+/-
03	WASHINGTON, BRANDI	G	0	0-1	0-1	0-0	0	0	0	1	0	0	0	0	5	-10
11	WILLIAMS, ARIEL	G	3	1-3	1-2	0-0	0	0	0	0	0	0	0	0	7	-12
12	COLEMAN, JUSTICE	G	0	0-1	0-1	0-0	1	1	2	0	0	1	0	0	6	-8
15	PARRAMORE, CANDICE	G	0	0-2	0-0	0-0	0	0	0	0	0	2	0	0	6	-8
33	GIDEON, KAILYN	С	0	0-0	0-0	0-0	0	0	0	0	0	0	0	0	0	0
01	FORTE, JASMINE	С	4	2-3	0-0	0-2	0	2	2	1	0	1	1	0	7	-14
02	WILLARD, TAELOR	G	0	0-1	0-0	0-0	0	0	0	0	0	0	0	0	6	-9
05	BODY, MARKISHA	G	0	0-1	0-1	0-0	0	1	1	0	1	0	0	0	4	-7
23	YANCY, MYLASHIA	G	0	0-1	0-0	0-0	0	0	0	0	1	0	0	0	3	-3
24	VAUGHN, ALEXIS	G	0	0-0	0-0	0-0	0	0	0	0	0	0	0	0	3	-3
25	CONNALLY-BANKS, MADISON	F	0	0-0	0-0	0-0	0	0	0	0	0	0	0	0	0	0
30	HARRISON, JEMIAH	С	0	0-0	0-0	0-0	0	0	0	1	0	1	1	0	3	-1
	TEAM						0	0	0	0		0				
	TOTALS		7	3-13	1-5	0-2	1	4	5	3	2	5	2	0	50	

Shooting By Period

Period	FG	FG%	3FG	3FG%	FT	FT%
Game	15-45	33.3%	6-20	30.0%	6-11	54.5%

Deadball Rebounds: 5,2

**Georgia Tech 22** 

	J. g. a 10011 <b>22</b>															
No.	Player	S	Pts	FG	3FG	FT	OR	DR	TR	PF	Α	TO	Blk	Stl	Min	+/-
13	CUBAJ, LORELA	F	0	0-1	0-0	0-0	1	0	1	0	0	0	0	0	1	0
20	HERMOSA, NEREA	С	2	1-1	0-0	0-0	0	0	0	1	1	0	0	2	5	8
31	LAHTINEN, LOTTA-MAJ	G	2	0-2	0-1	2-2	1	0	1	0	1	0	0	0	5	7
33	PAN, FRANCESCA	G	2	1-2	0-1	0-0	0	0	0	0	1	1	0	0	3	3
41	FLETCHER, KIERRA	G	2	1-1	0-0	0-0	0	2	2	0	1	0	0	0	5	8
00	JEFFERSON, DAIJAH	F	4	2-3	0-0	0-0	2	1	3	2	0	1	0	1	10	15
02	CARSON, JASMINE	G	7	3-4	1-2	0-0	0	1	1	1	0	0	0	1	6	12
03	BATES, SARAH	G	3	1-4	1-3	0-0	0	1	1	0	0	0	0	0	10	15
04	DIOUF, ANNE FRANCOISE	F	0	0-0	0-0	0-0	0	2	2	1	1	0	0	0	4	7
12	MONTGOMERY, KONDALIA	G	0	0-0	0-0	0-0	0	1	1	0	0	0	0	0	0	0
	TEAM						0	0	0	0		0				
	TOTALS		22	9-18	2-7	2-2	4	8	12	5	5	2	0	4	50	

 Shooting By Period
 FG
 FG%
 3FG
 3FG%
 FT
 FT%

 Game
 33-69
 47.8%
 7-25
 28.0%
 16-18
 88.9%

Deadball Rebounds: 0,1

<u>Game Notes:</u>
Officials: Carla Fountain,Marc Merritt,Tommi Harris
Attendance: 1120

Start Time: 02:02 PM E1
End Time: 03:53 PM ET
Game Duration: 1:51

Score	1st	2nd	3rd	4th	TOT
GSU	19	3	13	7	42
GaT	20	23	24	22	89

Points from (This Period)	GSU	GaT
In the Paint	4	14
Off Turns	3	8
2nd Chance	0	6
Fast Break	0	9
Bench	4	14

# Official Play-By-Play Grambling State vs Georgia Tech Fourth Quarter November 10, 2019 at McCamish Pavilion - Atlanta, GA



#### Period 4 Starters:

Grambling State: 3 WASHINGTON, BRANDI (G); 11 WILLIAMS, ARIEL (G); 12 COLEMAN, JUSTICE (G); 15 PARRAMORE, CANDICE (G); 33 GIDEON, KAILYN (C); Georgia Tech: 13 CUBAJ, LORELA (F); 20 HERMOSA, NEREA (C); 31 LAHTINEN, LOTTA-MAJ (G); 33 PAN, FRANCESCA (G); 41 FLETCHER, KIERRA (G);

Time	VISITORS: Grambling State	Score	Margin	HOME: Georgia Tech
09:48	MISSED LAYUP by PARRAMORE, CANDICE			
09:46				REBOUND (DEF) by MONTGOMERY, KONDALIA
09:34				SUB OUT: MONTGOMERY, KONDALIA
09:34 09:28				SUB IN: FLETCHER, KIERRA
09:28				MISSED 3PTR by LAHTINEN, LOTTA-MAJ
09:24				REBOUND (OFF) by CUBAJ, LORELA MISSED JUMPER by CUBAJ, LORELA
09:24	BLOCK by HARRISON, JEMIAH			INIOSED JOINIFER BY CODAS, EOILEA
09:22	REBOUND (DEF) by COLEMAN, JUSTICE			
09:22	1.2500.15 (52.75) 0022.111.11, 0001.102			FOUL (PERSONAL) by JEFFERSON, DAIJAH
09:22				SUB OUT: CUBAJ, LORELA
09:22				SUB OUT: LAHTINEN, LOTTA-MAJ
09:22				SUB IN: HERMOSA , NEREA
09:22				SUB IN: PAN, FRANCESCA
09:07	FOUL (OFF) by HARRISON, JEMIAH			
09:07	TURNOVER (OFFENSIVE) by HARRISON, JEMIAH			
08:49		69-35	H 34	GOOD! LAYUP by PAN, FRANCESCA
08:49				ASSIST by HERMOSA , NEREA
08:34	TURNOVER (LOSTBALL) by PARRAMORE, CANDICE			
08:34				STEAL by HERMOSA , NEREA
08:10	CUR OUT, WILLARD, TAELOR			TURNOVER (BADPASS) by PAN, FRANCESCA
08:10	SUB OUT: WILLARD, TAELOR			
08:10 07:59	SUB IN: WASHINGTON, BRANDI GOOD! 3PTR by WILLIAMS, ARIEL	69-38	H 31	
07:38	GOOD! SPIR BY WILLIAMS, ARIEL	09-36	ПЭІ	MISSED 3PTR by PAN, FRANCESCA
07:35	REBOUND (DEF) by TEAM			WIGGED OF IN BY FAIN, ITANOESCA
07:35	NEDOUND (DEI) BY TEAM			FOUL (PERSONAL) by HERMOSA, NEREA
07:17	MISSED JUMPER by PARRAMORE, CANDICE			1 002 (1 21 001 12) 27 112 1110 07 1, 112 12 1
07:15				REBOUND (DEF) by FLETCHER, KIERRA
07:07		71-38	H 33	GOOD! LAYUP by HERMOSA, NEREA [PNT]
07:07				ASSIST by PAN, FRANCESCA
06:47	SUB OUT: HARRISON, JEMIAH			
06:47	SUB IN: FORTE, JASMINE			
06:43	TURNOVER (LOSTBALL) by COLEMAN, JUSTICE			
06:43				STEAL by JEFFERSON, DAIJAH
06:38				MISSED LAYUP by BATES, SARAH
06:34				REBOUND (OFF) by JEFFERSON, DAIJAH
06:34		73-38	H 35	GOOD! LAYUP by JEFFERSON, DAIJAH
06:10	MISSED LAYUP by WILLIAMS, ARIEL			
06:10	REBOUND (OFF) by TEAM			
06:10				FOUL (PERSONAL) by JEFFERSON, DAIJAH
06:10				SUB OUT: PAN, FRANCESCA
06:10	MISSED 2DTD by COLEMAN, HISTICE			SUB IN: CARSON, JASMINE
06:09 06:07	MISSED 3PTR by COLEMAN, JUSTICE			REBOUND (DEF) by TEAM
06:07	FOUL (PERSONAL) by FORTE, JASMINE			REBOUND (DEF) by TEAM
05:48	TOOL (I LINGUIVAL) BY FORTE, SAGIVINE			TURNOVER (BADPASS) by JEFFERSON, DAIJAH
05:39	MISSED 3PTR by WASHINGTON, BRANDI			TOTALOVEIX (B. I.E. 1700) By SELLE EXOCIA, ENGINE
05:36	REBOUND (OFF) by COLEMAN, JUSTICE			
05:23	MISSED LAYUP by FORTE, JASMINE			
05:21				REBOUND (DEF) by FLETCHER, KIERRA
05:17		76-38	H 38	GOOD! 3PTR by CARSON, JASMINE [FB]
05:17				ASSIST by FLETCHER, KIERRA
04:43	TURNOVER (LOSTBALL) by PARRAMORE, CANDICE			
04:43				STEAL by HERMOSA, NEREA
04:38		78-38	H 40	GOOD! LAYUP by FLETCHER, KIERRA [FB/PNT]
04:29	TIMEOUT 30SEC			
04:29				
04:29				SUB OUT: HERMOSA , NEREA
04:29				SUB OUT: FLETCHER, KIERRA
04:29				SUB IN: DIOUF, ANNE FRANCOISE
04:29	CUR OUT, WASHINGTON, DRANG			SUB IN: LAHTINEN, LOTTA-MAJ
04:29	SUB OUT: WASHINGTON, BRANDI			
04:29	SUB OUT: COLEMAN, JUSTICE			
04:29 04:29	SUB OUT: PARRAMORE, CANDICE			
04:29	SUB IN: WILLARD, TAELOR SUB IN: BODY, MARKISHA			
04:29	SUB IN: BODT, WARRISHA SUB IN: GIDEON, KAILYN			
	COD III. CIDECIA, IVALETIA			
04:29	SUB OUT: WILLARD, TAELOR			

Time	VISITORS: Grambling State	Score	Margin	HOME: Georgia Tech
04:29	SUB OUT: GIDEON, KAILYN			
04:29	SUB IN: WILLARD, TAELOR			
04:08	TURNOVER (BADPASS) by FORTE, JASMINE			
04:08				STEAL by CARSON, JASMINE
04:04		80-38	H 42	GOOD! LAYUP by CARSON, JASMINE [FB]
03:45	MISSED 3PTR by WILLIAMS, ARIEL			
03:41				REBOUND (DEF) by CARSON, JASMINE
03:31				MISSED JUMPER by JEFFERSON, DAIJAH
03:28	REBOUND (DEF) by FORTE, JASMINE			
03:24	MISSED 3PTR by BODY, MARKISHA			
03:20				REBOUND (DEF) by BATES, SARAH
03:18	FOUL (UNSPORTSMANLIKE) by WASHINGTON, BRANDI			
03:18		81-38	H 43	GOOD! FT by LAHTINEN, LOTTA-MAJ [FB]
03:18		82-38	H 44	GOOD! FT by LAHTINEN, LOTTA-MAJ [FB]
03:18	SUB OUT: WASHINGTON, BRANDI			
03:18	SUB IN: YANCY, MYLASHIA			
03:09				MISSED JUMPER by LAHTINEN, LOTTA-MAJ
03:09	BLOCK by FORTE, JASMINE			
03:07	REBOUND (DEF) by BODY, MARKISHA			
03:07				FOUL (PERSONAL) by CARSON, JASMINE
03:07	SUB OUT: WILLIAMS, ARIEL			
03:07	SUB IN: VAUGHN, ALEXIS			
02:55	GOOD! JUMPER by FORTE, JASMINE	82-40	H 42	
02:55	ASSIST by BODY, MARKISHA	05.40	11.45	COORLAND DATES CARVI
02:32		85-40	H 45	GOOD! 3PTR by BATES, SARAH
02:32	OCCUPIL AVVID IN FORTE LACAMINE	05.40	11.40	ASSIST by LAHTINEN, LOTTA-MAJ
02:13	GOOD! LAYUP by FORTE, JASMINE	85-42	H 43	
02:13	ASSIST by YANCY, MYLASHIA			MICCED ADTD by DATEC CADALL
01:56 01:52				MISSED 3PTR by BATES, SARAH REBOUND (OFF) by JEFFERSON, DAIJAH
01:52		87-42	H 45	GOOD! LAYUP by JEFFERSON, DAIJAH [PNT]
01:39		07-42	FI 45	FOUL (PERSONAL) by DIOUF, ANNE FRANCOISE
01:39	MISSED FT by FORTE, JASMINE			1 OOL (PERSONAL) BY BIOOF, ANNE TRANSCOISE
01:39	REBOUND (OFF) by TEAM			
01:39	MISSED FT by FORTE, JASMINE			
01:38	WILCOED 1 1 BY 1 OTTE, OTTOWNING			REBOUND (DEF) by DIOUF, ANNE FRANCOISE
01:24				MISSED 3PTR by CARSON, JASMINE
01:20				REBOUND (OFF) by LAHTINEN, LOTTA-MAJ
01:13		89-42	H 47	GOOD! LAYUP by CARSON, JASMINE
01:13		12		ASSIST by DIOUF, ANNE FRANCOISE
00:42	MISSED JUMPER by YANCY, MYLASHIA			
00:39				REBOUND (DEF) by DIOUF, ANNE FRANCOISE
00:27				MISSED 3PTR by BATES, SARAH
00:23	REBOUND (DEF) by FORTE, JASMINE			
00:02	MISSED JUMPER by WILLARD, TAELOR			
00:00				REBOUND (DEF) by JEFFERSON, DAIJAH

### Grambling State 42, Georgia Tech 89

Points from (This Period)	GSU	GaT
In the Paint	4	14
Off Turns	3	8
2nd Chance	0	6
Fast Break	0	9
Bench	4	14

#### Official Scoring/Possession Reference Chart Grambling State vs Georgia Tech Period 1 November 10, 2019 at McCamish Pavilion - Atlanta, GA



#### Period 1 Starters:

Grambling State: 3 WASHINGTON, BRANDI (G); 11 WILLIAMS, ARIEL (G); 12 COLEMAN, JUSTICE (G); 15 PARRAMORE, CANDICE (G); 33 GIDEON, KAILYN (C); Georgia Tech: 13 CUBAJ, LORELA (F); 20 HERMOSA, NEREA (C); 31 LAHTINEN, LOTTA-MAJ (G); 33 PAN, FRANCESCA (G); 41 FLETCHER, KIERRA (G);

Time	VISITORS: Grambling State	Score	Margin	HOME: Georgia Tech
09:41		2-0	H 2	GOOD! JUMPER by CUBAJ, LORELA [FB/PNT]
09:05		4-0	H 4	GOOD! JUMPER by HERMOSA , NEREA [PNT]
08:12		5-0	H 5	GOOD! FT by FLETCHER, KIERRA
08:00		6-0	H 6	GOOD! FT by CUBAJ, LORELA
08:00		7-0	H 7	GOOD! FT by CUBAJ, LORELA
07:24		9-0	H 9	GOOD! LAYUP by HERMOSA , NEREA [PNT]
07:09	GOOD! LAYUP by HARRISON, JEMIAH	9-2	H 7	
06:56		11-2	H 9	GOOD! LAYUP by HERMOSA , NEREA
06:41	GOOD! 3PTR by PARRAMORE, CANDICE	11-5	H 6	
05:25	GOOD! JUMPER by PARRAMORE, CANDICE	11-7	H 4	
05:07		13-7	H 6	GOOD! JUMPER by FLETCHER, KIERRA [PNT]
04:33		15-7	H 8	GOOD! JUMPER by CUBAJ, LORELA
04:14	GOOD! JUMPER by COLEMAN, JUSTICE [PNT]	15-9	H 6	
03:51	GOOD! FT by WILLIAMS, ARIEL [FB]	15-10	H 5	
03:51	GOOD! FT by WILLIAMS, ARIEL [FB]	15-11	H 4	
03:21	GOOD! 3PTR by WILLIAMS, ARIEL	15-14	H 1	
02:33	GOOD! 3PTR by COLEMAN, JUSTICE	15-17	V 2	
02:07		17-17	Т	GOOD! LAYUP by FLETCHER, KIERRA [PNT]
01:07	GOOD! FT by WASHINGTON, BRANDI [FB]	17-18	V 1	
01:07	GOOD! FT by WASHINGTON, BRANDI [FB]	17-19	V 2	
00:26		20-19	H 1	GOOD! 3PTR by PAN, FRANCESCA

Grambling State 19, Georgia Tech 20

#### Official Scoring/Possession Reference Chart Grambling State vs Georgia Tech Period 2 November 10, 2019 at McCamish Pavilion - Atlanta, GA



#### Period 2 Starters:

Grambling State: 3 WASHINGTON, BRANDI (G); 11 WILLIAMS, ARIEL (G); 12 COLEMAN, JUSTICE (G); 15 PARRAMORE, CANDICE (G); 33 GIDEON, KAILYN (C); Georgia Tech: 13 CUBAJ, LORELA (F); 20 HERMOSA, NEREA (C); 31 LAHTINEN, LOTTA-MAJ (G); 33 PAN, FRANCESCA (G); 41 FLETCHER, KIERRA (G);

Time	VISITORS: Grambling State	Score	Margin	HOME: Georgia Tech
09:37		22-19	H 3	GOOD! JUMPER by CUBAJ, LORELA
08:18		24-19	H 5	GOOD! JUMPER by FLETCHER, KIERRA
07:59	GOOD! LAYUP by COLEMAN, JUSTICE [PNT]	24-21	H 3	
07:37		25-21	H 4	GOOD! FT by FLETCHER, KIERRA
07:37		26-21	H 5	GOOD! FT by FLETCHER, KIERRA
07:15		27-21	H 6	GOOD! FT by HERMOSA , NEREA
07:15		28-21	H 7	GOOD! FT by HERMOSA , NEREA
06:39		30-21	H 9	GOOD! LAYUP by CUBAJ, LORELA
05:49		33-21	H 12	GOOD! 3PTR by LAHTINEN, LOTTA-MAJ
04:39		35-21	H 14	GOOD! LAYUP by PAN, FRANCESCA
03:14		37-21	H 16	GOOD! JUMPER by PAN, FRANCESCA
02:27		39-21	H 18	GOOD! JUMPER by FLETCHER, KIERRA [PNT]
02:05	GOOD! FT by COLEMAN, JUSTICE	39-22	H 17	
01:39		41-22	H 19	GOOD! LAYUP by DIOUF, ANNE FRANCOISE
00:30		43-22	H 21	GOOD! LAYUP by CARSON, JASMINE

Grambling State 22, Georgia Tech 43

#### Official Scoring/Possession Reference Chart Grambling State vs Georgia Tech Period 3 November 10, 2019 at McCamish Pavilion - Atlanta, GA



#### Period 3 Starters:

Grambling State: 3 WASHINGTON, BRANDI (G); 11 WILLIAMS, ARIEL (G); 12 COLEMAN, JUSTICE (G); 15 PARRAMORE, CANDICE (G); 33 GIDEON, KAILYN (C); Georgia Tech: 13 CUBAJ, LORELA (F); 20 HERMOSA, NEREA (C); 31 LAHTINEN, LOTTA-MAJ (G); 33 PAN, FRANCESCA (G); 41 FLETCHER, KIERRA (G);

Time	VISITORS: Grambling State	Score	Margin	HOME: Georgia Tech
09:51		46-22	H 24	GOOD! 3PTR by PAN, FRANCESCA
09:34		47-22	H 25	GOOD! FT by HERMOSA , NEREA
09:05		49-22	H 27	GOOD! LAYUP by PAN, FRANCESCA
08:43	GOOD! 3PTR by COLEMAN, JUSTICE	49-25	H 24	
08:24		52-25	H 27	GOOD! 3PTR by PAN, FRANCESCA
06:19	GOOD! 3PTR by PARRAMORE, CANDICE	52-28	H 24	
06:08		54-28	H 26	GOOD! LAYUP by HERMOSA , NEREA [PNT]
05:31		55-28	H 27	GOOD! FT by HERMOSA , NEREA [FB]
05:31		56-28	H 28	GOOD! FT by HERMOSA , NEREA [FB]
03:15		58-28	H 30	GOOD! JUMPER by CARSON, JASMINE
02:48		59-28	H 31	GOOD! FT by CUBAJ, LORELA [FB]
02:48		60-28	H 32	GOOD! FT by CUBAJ, LORELA [FB]
02:22		62-28	H 34	GOOD! LAYUP by CUBAJ, LORELA [FB]
01:58	GOOD! LAYUP by HARRISON, JEMIAH	62-30	H 32	
01:58	GOOD! FT by HARRISON, JEMIAH	62-31	H 31	
01:29		65-31	H 34	GOOD! 3PTR by LAHTINEN, LOTTA-MAJ
01:14	GOOD! JUMPER by HARRISON, JEMIAH [PNT]	65-33	H 32	
01:02		66-33	H 33	GOOD! FT by JEFFERSON, DAIJAH
01:02		67-33	H 34	GOOD! FT by JEFFERSON, DAIJAH
00:41	GOOD! LAYUP by COLEMAN, JUSTICE	67-35	H 32	

Grambling State 35, Georgia Tech 67

#### Official Scoring/Possession Reference Chart Grambling State vs Georgia Tech Period 4 November 10, 2019 at McCamish Pavilion - Atlanta, GA



#### Period 4 Starters:

Grambling State: 3 WASHINGTON, BRANDI (G); 11 WILLIAMS, ARIEL (G); 12 COLEMAN, JUSTICE (G); 15 PARRAMORE, CANDICE (G); 33 GIDEON, KAILYN (C); Georgia Tech: 13 CUBAJ, LORELA (F); 20 HERMOSA, NEREA (C); 31 LAHTINEN, LOTTA-MAJ (G); 33 PAN, FRANCESCA (G); 41 FLETCHER, KIERRA (G);

Time	VISITORS: Grambling State	Score	Margin	HOME: Georgia Tech
08:49		69-35	H 34	GOOD! LAYUP by PAN, FRANCESCA
07:59	GOOD! 3PTR by WILLIAMS, ARIEL	69-38	H 31	
07:07		71-38	H 33	GOOD! LAYUP by HERMOSA , NEREA [PNT]
06:34		73-38	H 35	GOOD! LAYUP by JEFFERSON, DAIJAH
05:17		76-38	H 38	GOOD! 3PTR by CARSON, JASMINE [FB]
04:38		78-38	H 40	GOOD! LAYUP by FLETCHER, KIERRA [FB/PNT]
04:04		80-38	H 42	GOOD! LAYUP by CARSON, JASMINE [FB]
03:18		81-38	H 43	GOOD! FT by LAHTINEN, LOTTA-MAJ [FB]
03:18		82-38	H 44	GOOD! FT by LAHTINEN, LOTTA-MAJ [FB]
02:55	GOOD! JUMPER by FORTE, JASMINE	82-40	H 42	
02:32		85-40	H 45	GOOD! 3PTR by BATES, SARAH
02:13	GOOD! LAYUP by FORTE, JASMINE	85-42	H 43	
01:51		87-42	H 45	GOOD! LAYUP by JEFFERSON, DAIJAH [PNT]
01:13		89-42	H 47	GOOD! LAYUP by CARSON, JASMINE

Grambling State 42, Georgia Tech 89

# Official Substitutions Log Grambling State vs Georgia Tech Period 1 November 10, 2019 at McCamish Pavilion - Atlanta, GA



VISITORS: Grambling State	Time	Score	HOME: Georgia Tech
3 WASHINGTON, BRANDI			13 CUBAJ,LORELA
11 WILLIAMS,ARIEL			20 HERMOSA ,NEREA
12 COLEMAN, JUSTICE			31 LAHTINEN,LOTTA-MAJ
15 PARRAMORE, CANDICE			33 PAN, FRANCESCA
33 GIDEON,KAILYN			41 FLETCHER, KIERRA
SUB OUT: 33 GIDEON,KAILYN	08:00	0-5	
SUB IN: 30 HARRISON, JEMIAH	08:00		
	03:51	9-15	SUB OUT: LAHTINEN,LOTTA-MAJ
	03:51		SUB IN: CARSON, JASMINE
	03:51		SUB OUT: HERMOSA ,NEREA
	03:51		SUB IN: DIOUF, ANNE FRANCOISE
SUB OUT: 3 WASHINGTON, BRANDI	03:51		
SUB IN: 23 YANCY, MYLASHIA	03:51		
	01:38	17-17	SUB OUT: DIOUF, ANNE FRANCOISE
	01:38		SUB IN: HERMOSA ,NEREA
SUB OUT: 15 PARRAMORE,CANDICE	01:38		
SUB IN: 3 WASHINGTON, BRANDI	01:38		
SUB OUT: 12 COLEMAN, JUSTICE	01:07	17-17	
SUB OUT: 30 HARRISON, JEMIAH	01:07		
SUB IN: 1 FORTE, JASMINE	01:07		
SUB IN: 5 BODY,MARKISHA	01:07		

Grambling State 19, Georgia Tech 20

# Official Substitutions Log Grambling State vs Georgia Tech Period 2 November 10, 2019 at McCamish Pavilion - Atlanta, GA



#### **VISITORS: Grambling State** Time Score **HOME: Georgia Tech** 3 WASHINGTON, BRANDI 13 CUBAJ, LORELA 11 WILLIAMS ARIEL 20 HERMOSA , NEREA 12 COLEMAN, JUSTICE 31 LAHTINEN,LOTTA-MAJ 15 PARRAMORE, CANDICE 33 PAN, FRANCESCA 33 GIDEON, KAILYN 41 FLETCHER, KIERRA SUB OUT: 5 BODY.MARKISHA 08:27 19-22 SUB OUT: 11 WILLIAMS, ARIEL 08:27 SUB OUT: 23 YANCY, MYLASHIA 08:27 SUB IN: 12 COLEMAN, JUSTICE 08:27 SUB IN: 15 PARRAMORE.CANDICE 08:27 SUB IN: 24 VAUGHN, ALEXIS 08:27 SUB OUT: CARSON, JASMINE 07:37 21-24 07:37 SUB IN: LAHTINEN,LOTTA-MAJ SUB OUT: 1 FORTE, JASMINE 07:15 21-26 SUB IN: 30 HARRISON, JEMIAH 07:15 SUB OUT: 24 VAUGHN.ALEXIS 06:36 21-30 SUB IN: 11 WILLIAMS, ARIEL 06:36 SUB OUT: 3 WASHINGTON BRANDI 04:41 21-33 SUB IN: 23 YANCY, MYLASHIA 04:41 SUB OUT: 30 HARRISON.JEMIAH 03:57 21-35 SUB IN: 33 GIDEON, KAILYN 03:57 SUB OUT: LAHTINEN, LOTTA-MAJ 03:42 21-35 03:42 SUB IN: CARSON, JASMINE SUB OUT: HERMOSA .NEREA 02:51 21-37 02:51 SUB IN: DIOUF, ANNE FRANCOISE SUB OUT: 15 PARRAMORE.CANDICE 02:38 21-37 SUB IN: 3 WASHINGTON, BRANDI 02:38 SUB OUT: FLETCHER, KIERRA 01:16 22-41 01:16 SUB IN: MONTGOMERY, KONDALIA SUB OUT: 33 GIDEON, KAILYN 01:16 SUB IN: 1 FORTE, JASMINE 01:16

Grambling State 22, Georgia Tech 43

### Official Substitutions Log Grambling State vs Georgia Tech Period 3 November 10, 2019 at McCamish Pavilion - Atlanta, GA



VISITORS: Grambling State	Time	Score	HOME: Georgia Tech
3 WASHINGTON, BRANDI			13 CUBAJ,LORELA
11 WILLIAMS,ARIEL			20 HERMOSA ,NEREA
12 COLEMAN, JUSTICE			31 LAHTINEN,LOTTA-MAJ
15 PARRAMORE, CANDICE			33 PAN, FRANCESCA
33 GIDEON,KAILYN			41 FLETCHER, KIERRA
	10:00	-	SUB OUT: CARSON, JASMINE
	10:00		SUB OUT: DIOUF, ANNE FRANCOISE
	10:00		SUB OUT: MONTGOMERY,KONDALIA
	10:00		SUB IN: HERMOSA ,NEREA
	10:00		SUB IN: LAHTINEN,LOTTA-MAJ
	10:00		SUB IN: FLETCHER, KIERRA
SUB OUT: 1 FORTE, JASMINE	10:00		
SUB OUT: 23 YANCY, MYLASHIA	10:00		
SUB IN: 15 PARRAMORE, CANDICE	10:00		
SUB IN: 33 GIDEON, KAILYN	10:00		
SUB OUT: 33 GIDEON, KAILYN	09:48	22-46	
SUB IN: 25 CONNALLY-BANKS, MADISON	09:48		
SUB OUT: 3 WASHINGTON, BRANDI	05:31	28-54	
SUB OUT: 12 COLEMAN, JUSTICE	05:31		
SUB OUT: 25 CONNALLY-BANKS, MADISON	05:31		
SUB IN: 5 BODY,MARKISHA	05:31		
SUB IN: 23 YANCY, MYLASHIA	05:31		
SUB IN: 30 HARRISON, JEMIAH	05:31		
	04:41	28-56	SUB OUT: PAN, FRANCESCA
	04:41		SUB IN: CARSON, JASMINE
	04:24	28-56	SUB OUT: HERMOSA ,NEREA
	04:24		SUB IN: DIOUF, ANNE FRANCOISE
SUB OUT: 5 BODY.MARKISHA	02:48	28-58	· · · · · · · · · · · · · · · · · · ·
SUB OUT: 11 WILLIAMS, ARIEL	02:48		
SUB IN: 2 WILLARD, TAELOR	02:48		
SUB IN: 12 COLEMAN, JUSTICE	02:48		
	02:48		SUB OUT: FLETCHER, KIERRA
	02:48		SUB IN: MONTGOMERY.KONDALIA
	01:54	31-62	SUB OUT: DIOUF, ANNE FRANCOISE
	01:54		SUB IN: JEFFERSON,DAIJAH
SUB OUT: 23 YANCY,MYLASHIA	01:02	33-65	
SUB IN: 11 WILLIAMS, ARIEL	01:02		
	00:30	35-67	SUB OUT: CARSON.JASMINE
	00:30		SUB IN: BATES,SARAH

Grambling State 35, Georgia Tech 67

# Official Substitutions Log Grambling State vs Georgia Tech Period 4 November 10, 2019 at McCamish Pavilion - Atlanta, GA



#### **VISITORS: Grambling State** Time Score **HOME: Georgia Tech** 3 WASHINGTON, BRANDI 13 CUBAJ, LORELA 11 WILLIAMS ARIEL 20 HERMOSA , NEREA 12 COLEMAN, JUSTICE 31 LAHTINEN, LOTTA-MAJ 15 PARRAMORE, CANDICE 33 PAN, FRANCESCA 33 GIDEON, KAILYN 41 FLETCHER, KIERRA 09:34 SUB OUT: MONTGOMERY KONDALIA 09:34 SUB IN: FLETCHER, KIERRA SUB OUT: CUBAJ, LORELA 09:22 09:22 SUB OUT: LAHTINEN,LOTTA-MAJ SUB IN: HERMOSA .NEREA 09:22 09:22 SUB IN: PAN, FRANCESCA SUB OUT: 2 WILLARD, TAELOR 08:10 35-69 SUB IN: 3 WASHINGTON, BRANDI 08:10 SUB OUT: 30 HARRISON, JEMIAH 06:47 38-71 SUB IN: 1 FORTE, JASMINE 06:47 SUB OUT: PAN.FRANCESCA 06:10 38-73 06:10 SUB IN: CARSON, JASMINE SUB OUT: HERMOSA .NEREA 04:29 38-78 04:29 SUB OUT: FLETCHER, KIERRA SUB IN: DIOUF, ANNE FRANCOISE 04:29 04:29 SUB IN: LAHTINEN,LOTTA-MAJ SUB OUT: 3 WASHINGTON, BRANDI 04:29 SUB OUT: 12 COLEMAN, JUSTICE 04:29 SUB OUT: 15 PARRAMORE, CANDICE 04:29 SUB IN: 2 WILLARD, TAELOR 04:29 SUB IN: 5 BODY.MARKISHA 04:29 SUB IN: 33 GIDEON, KAILYN 04:29 SUB OUT: 2 WILLARD.TAELOR 04:29 SUB IN: 3 WASHINGTON, BRANDI 04:29 SUB OUT: 33 GIDEON, KAILYN 04:29 SUB IN: 2 WILLARD, TAELOR 04:29 SUB OUT: 3 WASHINGTON BRANDI 03:18 38-82 SUB IN: 23 YANCY, MYLASHIA 03:18

Grambling State 42, Georgia Tech 89

38-82

03:07

03:07

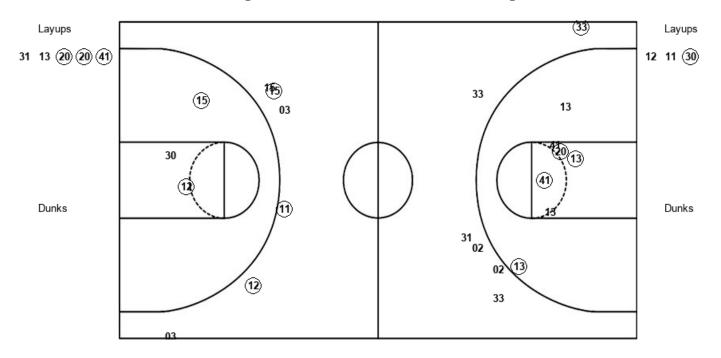
SUB OUT: 11 WILLIAMS, ARIEL

SUB IN: 24 VAUGHN, ALEXIS

# Official Shot Chart Grambling State vs Georgia Tech PERIOD 1 Shots November 10, 2019 at McCamish Pavilion - Atlanta, GA



### **Georgia Tech**



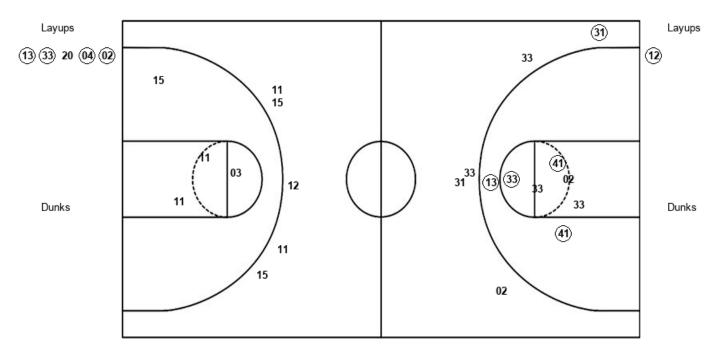
GaT : Period 1	Made	Att	Pct
Layups	3	5	60.0
Dunks	0	0	0
2PT Field Goals	7	12	58.3
3PT Field Goals	1	6	16.7
Total Field Goals	8	18	44.4

GSU : Period 1	Made	Att	Pct
Layups	1	3	33.3
Dunks	0	0	0
2PT Field Goals	3	6	50.0
3PT Field Goals	3	6	50.0
Total Field Goals	6	12	50.0

# Official Shot Chart Grambling State vs Georgia Tech PERIOD 2 Shots November 10, 2019 at McCamish Pavilion - Atlanta, GA



### **Georgia Tech**



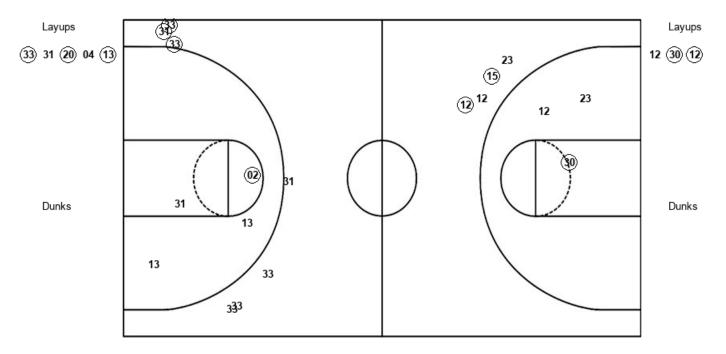
GaT : Period 2	Made	Att	Pct
Layups	4	5	80.0
Dunks	0	0	0
2PT Field Goals	8	12	66.7
3PT Field Goals	1	5	20.0
Total Field Goals	9	17	52.9

GSU : Period 2	Made	Att	Pct
Layups	1	1	100.0
Dunks	0	0	0
2PT Field Goals	1	5	20.0
3PT Field Goals	0	5	0.00
Total Field Goals	1	10	10.0

# Official Shot Chart Grambling State vs Georgia Tech PERIOD 3 Shots November 10, 2019 at McCamish Pavilion - Atlanta, GA



### Georgia Tech



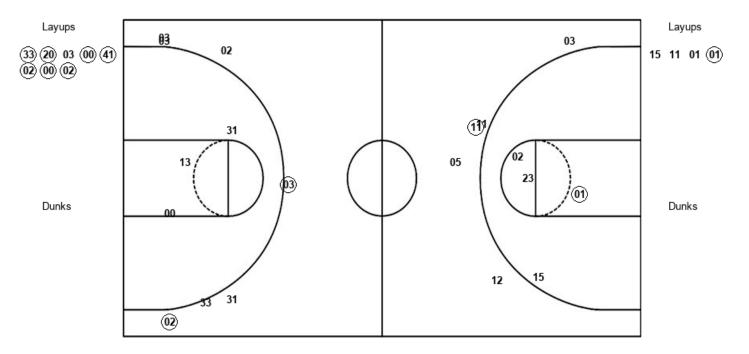
GaT : Period 3	Made	Att	Pct
Layups	3	5	60.0
Dunks	0	0	0
2PT Field Goals	4	9	44.4
3PT Field Goals	3	7	42.9
Total Field Goals	7	16	43.8

GSU : Period 3	Made	Att	Pct
Layups	2	3	66.7
Dunks	0	0	0
2PT Field Goals	3	6	50.0
3PT Field Goals	2	4	50.0
Total Field Goals	5	10	50.0

# Official Shot Chart Grambling State vs Georgia Tech PERIOD 4 Shots November 10, 2019 at McCamish Pavilion - Atlanta, GA



### **Georgia Tech**



GaT : Period 4	Made	Att	Pct
Layups	7	8	87.5
Dunks	0	0	0
2PT Field Goals	7	11	63.6
3PT Field Goals	2	7	28.6
Total Field Goals	9	18	50.0

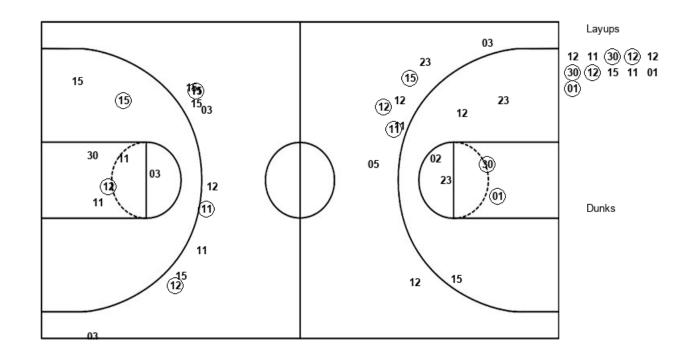
GSU : Period 4	Made	Att	Pct
Layups	1	4	25.0
Dunks	0	0	0
2PT Field Goals	2	8	25.0
3PT Field Goals	1	5	20.0
Total Field Goals	3	13	23.1

# Official Shot Chart Grambling State vs Georgia Tech Grambling State Team Shots November 10, 2019 at McCamish Pavilion - Atlanta, GA





Dunks



GSU : Period 1	Made	Att	Pct
Layups	1	3	33.3
Dunks	0	0	0
2PT Field Goals	3	6	50.0
3PT Field Goals	3	6	50.0
Total Field Goals	6	12	50.0

GSU : Period 3	Made	Att	Pct
Layups	2	3	66.7
Dunks	0	0	0
2PT Field Goals	3	6	50.0
3PT Field Goals	2	4	50.0
Total Field Goals	5	10	50.0

GSU : Period 2	Made	Att	Pct
Layups	1	1	100.0
Dunks	0	0	0
2PT Field Goals	1	5	20.0
3PT Field Goals	0	5	0.00
Total Field Goals	1	10	10.0

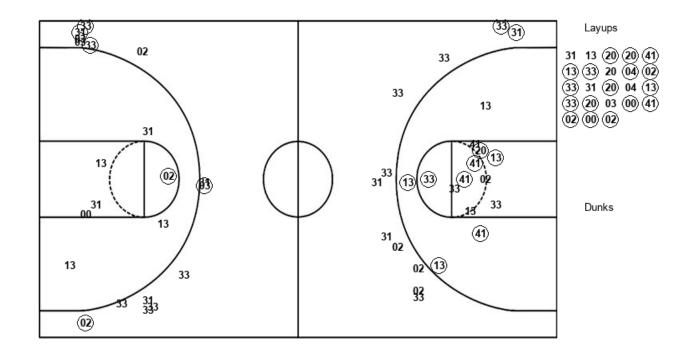
GSU : Period 4	Made	Att	Pct
Layups	1	4	25.0
Dunks	0	0	0
2PT Field Goals	2	8	25.0
3PT Field Goals	1	5	20.0
Total Field Goals	3	13	23.1

# Official Shot Chart Grambling State vs Georgia Tech Georgia Tech Team Shots November 10, 2019 at McCamish Pavilion - Atlanta, GA





Dunks



GaT : Period 1	Made	Att	Pct
Layups	3	5	60.0
Dunks	0	0	0
2PT Field Goals	7	12	58.3
3PT Field Goals	1	6	16.7
Total Field Goals	8	18	44.4

GaT : Period 3	Made	Att	Pct
Layups	3	5	60.0
Dunks	0	0	0
2PT Field Goals	4	9	44.4
3PT Field Goals	3	7	42.9
Total Field Goals	7	16	43.8

GaT : Period 2	Made	Att	Pct
Layups	4	5	80.0
Dunks	0	0	0
2PT Field Goals	8	12	66.7
3PT Field Goals	1	5	20.0
Total Field Goals	9	17	52.9

GaT : Period 4	Made	Att	Pct
Layups	7	8	87.5
Dunks	0	0	0
2PT Field Goals	7	11	63.6
3PT Field Goals	2	7	28.6
Total Field Goals	9	18	50.0