

December 20, 2019 • Kaplan Arena (Kaplan Arena) - Williamsburg

FINAL STATISTICS

Official Box Score Norfolk St. vs William & Mary Game Totals -- Final Statistics December 20, 2019 at Kaplan Arena (Kaplan Arena) - Williamsburg



| Norfol | k St. | 56 |
|--------|-------|----|
|--------|-------|----|

| No. | Player | S | Pts | FG | 3FG | FT | OR | DR | TR | PF | Α | ΤO | Blk | Stl | Min | +/- |
|-----|-------------------|---|-----|-------|------|------|----|----|----|----|----|----|-----|-----|-----|-----|
| 10 | JAMES, LA'DEJA | G | 10 | 4-13 | 1-5 | 1-2 | 0 | 1 | 1 | 2 | 2 | 1 | 1 | 4 | 38 | -9 |
| 11 | FRANKLIN, ARMANI | G | 6 | 1-2 | 1-1 | 3-4 | 2 | 1 | 3 | 3 | 1 | 6 | 0 | 0 | 21 | -4 |
| 12 | HICKS, CHANETTE | G | 16 | 7-14 | 0-0 | 2-4 | 2 | 4 | 6 | 4 | 6 | 4 | 0 | 4 | 38 | -11 |
| 25 | JONES, MIKAELA | F | 8 | 4-10 | 0-0 | 0-2 | 0 | 4 | 4 | 3 | 1 | 0 | 3 | 0 | 27 | 5 |
| 42 | THOMAS, BLAIRE | F | 13 | 5-13 | 3-7 | 0-0 | 1 | 7 | 8 | 1 | 1 | 3 | 0 | 1 | 32 | -8 |
| 13 | EDMONDS, TA'LIYAH | С | 2 | 1-2 | 0-0 | 0-0 | 3 | 2 | 5 | 0 | 0 | 0 | 1 | 0 | 9 | -9 |
| 15 | ECHOLS, DANA | G | 0 | 0-4 | 0-1 | 0-0 | 0 | 1 | 1 | 1 | 0 | 0 | 0 | 0 | 24 | -8 |
| 30 | DEAS, DE'JANAIRE | F | 1 | 0-0 | 0-0 | 1-2 | 0 | 3 | 3 | 3 | 1 | 2 | 3 | 0 | 11 | -1 |
| | TEAM | | | | | | 2 | 2 | 4 | 0 | | 1 | | | | |
| | TOTALS | | 56 | 22-58 | 5-14 | 7-14 | 10 | 25 | 35 | 17 | 12 | 17 | 8 | 9 | 200 | |

Shooting By Period

| Period | FG | FG% | 3FG | 3FG% | FT | FT% |
|----------|-------|-------|------|-------|------|-------|
| 1st Qtr | 3-14 | 21% | 0-2 | 00% | 0-1 | 00% |
| 2nd Qtr | 5-13 | 38% | 0-4 | 00% | 2-4 | 50% |
| 3rd Qtr | 7-15 | 47% | 2-2 | 100% | 4-6 | 67% |
| 4th Qtr | 7-16 | 44% | 3-6 | 50% | 1-3 | 33% |
| 1st Half | 8-27 | 30% | 0-6 | 00% | 2-5 | 40% |
| 2nd Half | 14-31 | 45% | 5-8 | 63% | 5-9 | 56% |
| Game | 22-58 | 37.9% | 5-14 | 35.7% | 7-14 | 50.0% |

Deadball Rebounds: 2,0 Last FG: 4th-02:57 Biggest Run: 11-0 Largest lead: By 0 at 1-07 Technical Fouls: #12 HICKS @ 3rd - 01:46;

William & Mary 65

| No. | Player | S | Pts | FG | 3FG | FT | OR | DR | TR | PF | Α | ТО | Blk | Stl | Min | +/- |
|-----|--------------------|---|-----|-------|------|-------|----|----|----|----|----|----|-----|-----|-----|-----|
| 10 | HODGSON, EVA | G | 19 | 7-10 | 2-3 | 3-3 | 0 | 5 | 5 | 1 | 5 | 4 | 0 | 0 | 34 | 8 |
| 11 | POLLARD, NYLA | G | 5 | 1-5 | 1-2 | 2-2 | 0 | 3 | 3 | 4 | 3 | 3 | 1 | 0 | 29 | 11 |
| 20 | BELLAMY, BRE | F | 0 | 0-6 | 0-2 | 0-0 | 2 | 4 | 6 | 0 | 1 | 2 | 2 | 1 | 21 | -4 |
| 25 | ROGERS, GABBY | С | 14 | 7-14 | 0-0 | 0-0 | 5 | 4 | 9 | 0 | 1 | 0 | 0 | 1 | 29 | 7 |
| 30 | REYNOLDS, VICTORIA | F | 9 | 3-7 | 0-0 | 3-4 | 2 | 7 | 9 | 3 | 3 | 5 | 0 | 2 | 36 | 9 |
| 00 | UNDERWOOD, LIBBY | G | 0 | 0-0 | 0-0 | 0-0 | 0 | 0 | 0 | 0 | 0 | 0 | 0 | 0 | 3 | -5 |
| 01 | WAGNER, SYDNEY | G | 7 | 3-12 | 1-7 | 0-0 | 1 | 2 | 3 | 0 | 4 | 1 | 2 | 0 | 25 | 6 |
| 05 | GILLIAM, CHANIQWA | G | 2 | 1-1 | 0-0 | 0-0 | 0 | 1 | 1 | 4 | 1 | 1 | 0 | 0 | 8 | 8 |
| 12 | BIRDSONG, HARPER | G | 3 | 1-1 | 1-1 | 0-0 | 0 | 2 | 2 | 0 | 0 | 0 | 0 | 0 | 4 | 3 |
| 15 | KRAUSE, EMMA | F | 3 | 1-2 | 1-2 | 0-0 | 0 | 0 | 0 | 0 | 0 | 0 | 0 | 0 | 3 | 2 |
| 21 | EICHNER, BAILEY | F | 3 | 0-2 | 0-0 | 3-4 | 1 | 3 | 4 | 2 | 0 | 0 | 1 | 0 | 8 | 0 |
| | TEAM | | | | | | 1 | 0 | 1 | 0 | | 1 | | | | |
| | TOTALS | | 65 | 24-60 | 6-17 | 11-13 | 12 | 31 | 43 | 14 | 18 | 17 | 6 | 4 | 200 | |

3rd 4th

18

10

20

TOT

56

65

| Sh | 00 | ting | By Period | |
|----|----|------|-----------|--|
| | | | | |

| Period | FG | FG% | 3FG | 3FG% | FT | FT% |
|----------|-------|-------|------|-------|-------|-------|
| 1st Qtr | 6-14 | 43% | 3-5 | 60% | 2-2 | 100% |
| 2nd Qtr | 7-20 | 35% | 2-8 | 25% | 1-1 | 100% |
| 3rd Qtr | 7-13 | 54% | 1-1 | 100% | 6-8 | 75% |
| 4th Qtr | 4-13 | 31% | 0-3 | 00% | 2-2 | 100% |
| 1st Half | 13-34 | 38% | 5-13 | 38% | 3-3 | 100% |
| 2nd Half | 11-26 | 42% | 1-4 | 25% | 8-10 | 80% |
| Game | 24-60 | 40.0% | 6-17 | 35.3% | 11-13 | 84.6% |

Deadball Rebounds: 1,0 Last FG: 4th-01:53 Biggest Run: 8-0 Largest lead: By 19 at 3-00 Technical Fouls: None.

| W&M | 17 | 17 | 21 |
|----------------|----|----|----------|
| NSU led for 0: | | | r 37:46. |

1st

6

Score

NSU

2nd

12

Game was tied for 2:14. Times tied: 1 Lead Changes: 0

| Points from | NSU | W&M |
|--------------|-----|-----|
| In the Paint | 30 | 24 |
| Off Turns | 16 | 20 |
| 2nd Chance | 6 | 3 |
| Fast Break | 16 | 11 |
| Bench | 3 | 18 |

Start Time: 12:06 PM ET End Time: 01:54 PM ET Game Duration: 1:48

Official Box Score Norfolk St. vs William & Mary First Half Statistics Only December 20, 2019 at Kaplan Arena (Kaplan Arena) - Williamsburg



Norfolk St. 18

| No. | Player | S | Pts | FG | 3FG | FT | OR | DR | TR | PF | Α | TO | Blk | Stl | Min | +/- |
|-----|-------------------|---|-----|------|-----|-----|----|----|----|----|---|----|-----|-----|-----|-----|
| 10 | JAMES, LA'DEJA | G | 7 | 3-9 | 0-4 | 1-2 | 0 | 1 | 1 | 2 | 1 | 1 | 0 | 1 | 20 | -16 |
| 11 | FRANKLIN, ARMANI | G | 0 | 0-0 | 0-0 | 0-0 | 0 | 1 | 1 | 1 | 1 | 3 | 0 | 0 | 8 | -8 |
| 12 | HICKS, CHANETTE | G | 6 | 3-9 | 0-0 | 0-0 | 1 | 1 | 2 | 1 | 2 | 1 | 0 | 2 | 20 | -16 |
| 13 | EDMONDS, TA'LIYAH | С | 0 | 0-0 | 0-0 | 0-0 | 0 | 1 | 1 | 0 | 0 | 0 | 1 | 0 | 5 | -10 |
| 15 | ECHOLS, DANA | G | 0 | 0-1 | 0-0 | 0-0 | 0 | 0 | 0 | 0 | 0 | 0 | 0 | 0 | 13 | -8 |
| 25 | JONES, MIKAELA | F | 4 | 2-3 | 0-0 | 0-1 | 0 | 2 | 2 | 0 | 0 | 0 | 2 | 0 | 14 | -3 |
| 30 | DEAS, DE'JANAIRE | F | 1 | 0-0 | 0-0 | 1-2 | 0 | 2 | 2 | 2 | 0 | 1 | 2 | 0 | 6 | -4 |
| 42 | THOMAS, BLAIRE | F | 0 | 0-5 | 0-2 | 0-0 | 0 | 5 | 5 | 0 | 0 | 2 | 0 | 0 | 14 | -15 |
| | TEAM | | 0 | 0-0 | 0-0 | 0-0 | 1 | 1 | 2 | 0 | 0 | 1 | 0 | 0 | 0 | |
| | TOTALS | | 18 | 8-27 | 0-6 | 2-5 | 2 | 14 | 16 | 6 | 4 | 9 | 5 | 3 | 100 | |

| 01 | D | Destant | |
|----------|----------|---------|--|
| Shooting | Вγ | Perioa | |

| Period | FG | FG% | 3FG | 3FG% | FT | FT% |
|----------|-------|-------|------|-------|------|-------|
| 1st Qtr | 3-14 | 21% | 0-2 | 00% | 0-1 | 00% |
| 2nd Qtr | 5-13 | 38% | 0-4 | 00% | 2-4 | 50% |
| 1st Half | 8-27 | 30% | 0-6 | 00% | 2-5 | 40% |
| Game | 22-58 | 37.9% | 5-14 | 35.7% | 7-14 | 50.0% |

Deadball Rebounds: 2,0 Last FG Half: NSU 2nd-01:09

William & Mary 34

| No. | Player | S | Pts | FG | 3FG | FT | OR | DR | TR | PF | Α | TO | Blk | Stl | Min | +/- |
|-----|--------------------|---|-----|-------|------|-----|----|----|----|----|---|----|-----|-----|-----|-----|
| 00 | UNDERWOOD, LIBBY | G | 0 | 0-0 | 0-0 | 0-0 | 0 | 0 | 0 | 0 | 0 | 0 | 0 | 0 | 0 | 0 |
| 01 | WAGNER, SYDNEY | G | 5 | 2-7 | 1-5 | 0-0 | 1 | 1 | 2 | 0 | 3 | 0 | 1 | 0 | 12 | 12 |
| 05 | GILLIAM, CHANIQWA | G | 2 | 1-1 | 0-0 | 0-0 | 0 | 1 | 1 | 2 | 1 | 0 | 0 | 0 | 7 | 5 |
| 10 | HODGSON, EVA | G | 12 | 5-6 | 1-2 | 1-1 | 0 | 4 | 4 | 0 | 2 | 2 | 0 | 0 | 16 | 13 |
| 11 | POLLARD, NYLA | G | 5 | 1-4 | 1-2 | 2-2 | 0 | 0 | 0 | 0 | 1 | 1 | 0 | 0 | 16 | 13 |
| 12 | BIRDSONG, HARPER | G | 3 | 1-1 | 1-1 | 0-0 | 0 | 2 | 2 | 0 | 0 | 0 | 0 | 0 | 4 | 3 |
| 15 | KRAUSE, EMMA | F | 3 | 1-2 | 1-2 | 0-0 | 0 | 0 | 0 | 0 | 0 | 0 | 0 | 0 | 3 | 2 |
| 20 | BELLAMY, BRE | F | 0 | 0-4 | 0-1 | 0-0 | 1 | 2 | 3 | 0 | 0 | 2 | 1 | 0 | 9 | 2 |
| 21 | EICHNER, BAILEY | F | 0 | 0-1 | 0-0 | 0-0 | 1 | 1 | 2 | 2 | 0 | 0 | 1 | 0 | 4 | 1 |
| 25 | ROGERS, GABBY | С | 2 | 1-5 | 0-0 | 0-0 | 4 | 2 | 6 | 0 | 0 | 0 | 0 | 0 | 13 | 13 |
| 30 | REYNOLDS, VICTORIA | F | 2 | 1-3 | 0-0 | 0-0 | 0 | 6 | 6 | 0 | 2 | 4 | 0 | 1 | 16 | 16 |
| | TEAM | | 0 | 0-0 | 0-0 | 0-0 | 0 | 0 | 0 | 0 | 0 | 0 | 0 | 0 | 0 | |
| | TOTALS | | 34 | 13-34 | 5-13 | 3-3 | 7 | 19 | 26 | 4 | 9 | 9 | 3 | 1 | 100 | |

| Shooting By Period | | | | | | |
|--------------------|-------|-------|------|-------|-------|-------|
| Period | FG | FG% | 3FG | 3FG% | FT | FT% |
| 1st Qtr | 6-14 | 43% | 3-5 | 60% | 2-2 | 100% |
| 2nd Qtr | 7-20 | 35% | 2-8 | 25% | 1-1 | 100% |
| 1st Half | 13-34 | 38% | 5-13 | 38% | 3-3 | 100% |
| Game | 24-60 | 40.0% | 6-17 | 35.3% | 11-13 | 84.6% |

Deadball Rebounds: 1,0 Last FG Half: W&M 2nd-00:33

1st 2nd 3rd 4th Game Notes: Officials: Ken Kelly, Michael Johnson, Danielle Jackson Score TOT NSU 6 12 20 18 56 Attendance: 463 W&M 17 17 21 10 65 Start Time: 12:06 PM ET End Time: 01:54 PM ET Game Duration: 1:48

| Points from (This Period) | NSU | W&M |
|---------------------------|-----|-----|
| In the Paint | 14 | 14 |
| Off Turns | 7 | 10 |
| 2nd Chance | 2 | 3 |
| Fast Break | 9 | 9 |
| Bench | 1 | 13 |

Official Box Score Norfolk St. vs William & Mary First Quarter Statistics Only December 20, 2019 at Kaplan Arena (Kaplan Arena) - Williamsburg



Norfolk St. 6

| No. | Player | S | Pts | FG | 3FG | FT | OR | DR | TR | PF | Α | TO | Blk | Stl | Min | +/- |
|-----|-------------------|---|-----|------|-----|-----|----|----|----|----|---|----|-----|-----|-----|-----|
| 10 | JAMES, LA'DEJA | G | 2 | 1-4 | 0-1 | 0-0 | 0 | 0 | 0 | 1 | 1 | 1 | 0 | 1 | 10 | -11 |
| 11 | FRANKLIN, ARMANI | G | 0 | 0-0 | 0-0 | 0-0 | 0 | 1 | 1 | 1 | 1 | 1 | 0 | 0 | 6 | -8 |
| 12 | HICKS, CHANETTE | G | 2 | 1-5 | 0-0 | 0-0 | 0 | 0 | 0 | 1 | 0 | 1 | 0 | 1 | 10 | -11 |
| 25 | JONES, MIKAELA | F | 2 | 1-1 | 0-0 | 0-1 | 0 | 1 | 1 | 0 | 0 | 0 | 0 | 0 | 8 | -5 |
| 42 | THOMAS, BLAIRE | F | 0 | 0-4 | 0-1 | 0-0 | 0 | 3 | 3 | 0 | 0 | 2 | 0 | 0 | 8 | -10 |
| 13 | EDMONDS, TA'LIYAH | С | 0 | 0-0 | 0-0 | 0-0 | 0 | 1 | 1 | 0 | 0 | 0 | 1 | 0 | 2 | -6 |
| 15 | ECHOLS, DANA | G | 0 | 0-0 | 0-0 | 0-0 | 0 | 0 | 0 | 0 | 0 | 0 | 0 | 0 | 4 | -3 |
| 30 | DEAS, DE'JANAIRE | F | 0 | 0-0 | 0-0 | 0-0 | 0 | 1 | 1 | 1 | 0 | 1 | 1 | 0 | 2 | -1 |
| | ТЕАМ | | | | | | 1 | 0 | 1 | 0 | | 1 | | | | |
| | TOTALS | | 6 | 3-14 | 0-2 | 0-1 | 1 | 7 | 8 | 4 | 2 | 7 | 2 | 2 | 50 | |

| Shooting By Period Period | FG | FG% | 3FG | 3FG% | FT | FT% | Deadball Rebounds: 2,0 |
|-------------------------------------|-------|-------|------|-------|------|-------|------------------------|
| 1st Qtr | 3-14 | 21% | 0-2 | 00% | 0-1 | 00% | |
| 2nd Qtr | 5-13 | 38% | 0-4 | 00% | 2-4 | 50% | |
| 1st Half | 3-14 | 21% | 0-2 | 00% | 0-1 | 00% | |
| 1st Half | 8-27 | 30% | 0-6 | 00% | 2-5 | 40% | |
| Game | 22-58 | 37.9% | 5-14 | 35.7% | 7-14 | 50.0% | |

William & Mary 17

| No. | Player | S | Pts | FG | 3FG | FT | OR | DR | TR | PF | Α | TO | Blk | Stl | Min | +/- |
|-----|--------------------|---|-----|------|-----|-----|----|----|----|----|---|----|-----|-----|-----|-----|
| 10 | HODGSON, EVA | G | 7 | 3-4 | 1-2 | 0-0 | 0 | 2 | 2 | 0 | 2 | 1 | 0 | 0 | 10 | 8 |
| 11 | POLLARD, NYLA | G | 5 | 1-3 | 1-1 | 2-2 | 0 | 0 | 0 | 0 | 0 | 1 | 0 | 0 | 10 | 8 |
| 20 | BELLAMY, BRE | F | 0 | 0-2 | 0-1 | 0-0 | 0 | 1 | 1 | 0 | 0 | 0 | 0 | 0 | 5 | 2 |
| 25 | ROGERS, GABBY | С | 0 | 0-1 | 0-0 | 0-0 | 0 | 2 | 2 | 0 | 0 | 0 | 0 | 0 | 6 | 10 |
| 30 | REYNOLDS, VICTORIA | F | 2 | 1-1 | 0-0 | 0-0 | 0 | 5 | 5 | 0 | 2 | 4 | 0 | 1 | 10 | 11 |
| 00 | UNDERWOOD, LIBBY | G | 0 | 0-0 | 0-0 | 0-0 | 0 | 0 | 0 | 0 | 0 | 0 | 0 | 0 | 0 | 0 |
| 01 | WAGNER, SYDNEY | G | 0 | 0-1 | 0-0 | 0-0 | 0 | 0 | 0 | 0 | 2 | 0 | 1 | 0 | 5 | 9 |
| 05 | GILLIAM, CHANIQWA | G | 0 | 0-0 | 0-0 | 0-0 | 0 | 0 | 0 | 0 | 0 | 0 | 0 | 0 | 0 | 3 |
| 12 | BIRDSONG, HARPER | G | 3 | 1-1 | 1-1 | 0-0 | 0 | 0 | 0 | 0 | 0 | 0 | 0 | 0 | 0 | 3 |
| 15 | KRAUSE, EMMA | F | 0 | 0-0 | 0-0 | 0-0 | 0 | 0 | 0 | 0 | 0 | 0 | 0 | 0 | 0 | 0 |
| 21 | EICHNER, BAILEY | F | 0 | 0-1 | 0-0 | 0-0 | 1 | 1 | 2 | 1 | 0 | 0 | 1 | 0 | 4 | 1 |
| | TEAM | | | | | | 0 | 0 | 0 | 0 | | 0 | | | | |
| | TOTALS | | 17 | 6-14 | 3-5 | 2-2 | 1 | 11 | 12 | 1 | 6 | 6 | 2 | 1 | 50 | |
| | | | | | | | | | | | | | | | | |

| Shooting By Period | | | | | | |
|--------------------|-------|-------|------|-------|-------|-------|
| Period | FG | FG% | 3FG | 3FG% | FT | FT% |
| 1st Qtr | 6-14 | 43% | 3-5 | 60% | 2-2 | 100% |
| 2nd Qtr | 7-20 | 35% | 2-8 | 25% | 1-1 | 100% |
| 1st Half | 6-14 | 43% | 3-5 | 60% | 2-2 | 100% |
| 1st Half | 13-34 | 38% | 5-13 | 38% | 3-3 | 100% |
| Game | 24-60 | 40.0% | 6-17 | 35.3% | 11-13 | 84.6% |

Deadball Rebounds: 1,0

| Game Notes: | Score | 1st | 2nd | 3rd | 4th | TOT | Points from (This Period) | NSU | W&M |
|---|-------|-----|-----|-----|-----|-----|---------------------------|-----|-----|
| Officials: Ken Kelly, Michael Johnson, Danielle Jackson | NSU | 6 | 12 | 20 | 18 | 56 | In the Paint | 4 | 6 |
| Attendance: 463 | W&M | 17 | 17 | 21 | 10 | 65 | Off Turns | 4 | 8 |
| Start Time: 12:06 PM ET | | | | | | | 2nd Chance | 0 | 3 |
| End Time: 01:54 PM ET | | | | | | | Fast Break | 4 | 6 |
| Game Duration: 1:48 | | | | | | | Bench | 0 | 3 |

Official Play-By-Play Norfolk St. vs William & Mary First Quarter December 20, 2019 at Kaplan Arena (Kaplan Arena) - Williamsburg



Period 1

Starters: Norfolk St.: 10 JAMES,LA'DEJA (G); 11 FRANKLIN,ARMANI (G); 12 HICKS,CHANETTE (G); 25 JONES,MIKAELA (F); 42 THOMAS,BLAIRE (F); William & Mary: 10 HODGSON,EVA (G); 11 POLLARD,NYLA (G); 20 BELLAMY,BRE (F); 25 ROGERS,GABBY (C); 30 REYNOLDS,VICTORIA (F);

| Time | VISITORS: Norfolk St. | Score | Margin | HOME: William & Mary |
|----------------|--|-------|--------|--|
| 09:45 | TURNOVER (TRAVEL) by JAMES, LA'DEJA | | | |
| 9:27 | | | | MISSED 3PTR by BELLAMY, BRE |
| 9:24 | REBOUND (DEF) by THOMAS, BLAIRE | | | |
|)9:07)9:03 | MISSED 3PTR by THOMAS, BLAIRE | | | |
|)9:03)8:59 | | | | REBOUND (DEF) by BELLAMY, BRE MISSED LAYUP by ROGERS, GABBY |
|)8:55 | REBOUND (DEF) by FRANKLIN, ARMANI | | | WISSED LATOF BY ROGERS, GADDT |
|)8:45 | TURNOVER (TRAVEL) by THOMAS, BLAIRE | | | |
| 8:34 | FOUL (PERSONAL) by FRANKLIN, ARMANI | | | |
| 08:21 | FOUL (PERSONAL) by JAMES, LA'DEJA | | | |
| 08:21 | | 1-0 | H 1 | GOOD! FT by POLLARD, NYLA |
| 08:21 | | 2-0 | H 2 | GOOD! FT by POLLARD, NYLA |
| 08:05 | MISSED 3PTR by JAMES, LA'DEJA | 20 | 112 | |
| 08:01 | | | | REBOUND (DEF) by ROGERS, GABBY |
| 07:59 | | | | TURNOVER (BADPASS) by HODGSON, EVA |
| 07:59 | STEAL by JAMES, LA'DEJA | | | |
| 07:52 | GOOD! LAYUP by JAMES, LA'DEJA [FB] | 2-2 | T | |
| 07:52 | ASSIST by FRANKLIN, ARMANI | | | |
| 07:30 | | | | MISSED JUMPER by BELLAMY, BRE |
| 07:27 | REBOUND (DEF) by THOMAS, BLAIRE | | | · · · · · · · · · · · · · · · · · · · |
| 07:23 | MISSED JUMPER by HICKS, CHANETTE | | | |
| 07:20 | | | | REBOUND (DEF) by HODGSON, EVA |
| 07:17 | | 4-2 | H 2 | GOOD! LAYUP by REYNOLDS, VICTORIA [FB] |
| 07:17 | | | | ASSIST by HODGSON, EVA |
| 06:56 | MISSED JUMPER by THOMAS, BLAIRE | | | |
| 06:53 | | | | REBOUND (DEF) by REYNOLDS, VICTORIA |
| 06:50 | | 6-2 | H 4 | GOOD! LAYUP by HODGSON, EVA [FB] |
| 06:50 | | | | ASSIST by REYNOLDS, VICTORIA |
| 06:18 | TURNOVER (SHOTCLOCK) by TEAM | | | |
| 06:18 | | | | SUB OUT: ROGERS, GABBY |
| 06:18 | | | | SUB IN: EICHNER, BAILEY |
| 06:18 | SUB OUT: FRANKLIN, ARMANI | | | |
| 06:18 | SUB IN: ECHOLS, DANA | | | |
| 06:03 | | | | TURNOVER (BADPASS) by POLLARD, NYLA |
| 05:37 | MISSED JUMPER by JAMES, LA'DEJA | | | |
| 05:32 | | | | REBOUND (DEF) by REYNOLDS, VICTORIA |
| 05:31 | | | | TURNOVER (LOSTBALL) by REYNOLDS, VICTORIA |
| 05:31 | SUB OUT: THOMAS, BLAIRE | | | |
| 05:31 | SUB IN: DEAS, DE'JANAIRE | | | |
| 05:20 | GOOD! LAYUP by JONES, MIKAELA | 6-4 | H 2 | |
| 05:20 | ASSIST by JAMES, LA'DEJA | | | |
| 05:20 | | | | FOUL (PERSONAL) by EICHNER, BAILEY |
| 05:20 | MISSED FT by JONES, MIKAELA | | | |
| 05:19 | | | | REBOUND (DEF) by REYNOLDS, VICTORIA |
| 05:19 | FOUL (PERSONAL) by DEAS, DE'JANAIRE | | | |
| 04:57 | | | | TURNOVER (TRAVEL) by REYNOLDS, VICTORIA |
| 04:57 | | | | |
| 04:54 | | | | SUB OUT: BELLAMY, BRE |
| 04:54 | | | | SUB IN: WAGNER, SYDNEY |
| 04:32 | MISSED LAYUP by HICKS, CHANETTE | | | |
| 04:29 | | | | REBOUND (DEF) by EICHNER, BAILEY |
| 04:20 | | | | MISSED LAYUP by EICHNER, BAILEY |
| 04:20 | BLOCK by DEAS, DE'JANAIRE | | | |
| 04:16 | | | | REBOUND (OFF) by EICHNER, BAILEY |
| 04:14 | | 9-4 | H 5 | GOOD! 3PTR by HODGSON, EVA |
| 04:14 | | | | ASSIST by WAGNER, SYDNEY |
| 03:50 | TURNOVER (BADPASS) by DEAS, DE'JANAIRE | | | |
| 03:50 | | | | STEAL by REYNOLDS, VICTORIA |
| 03:39 | | | | MISSED JUMPER by WAGNER, SYDNEY |
| 03:36 | REBOUND (DEF) by DEAS, DE'JANAIRE | | | |
| 03:31 | MISSED LAYUP by HICKS, CHANETTE | | | |
| 03:31 | | | | BLOCK by EICHNER, BAILEY |
| 03:31 | REBOUND (OFF) by TEAM | | | |
| 03:31 | SUB OUT: DEAS, DE'JANAIRE | | | |
| 03:31 | SUB IN: THOMAS, BLAIRE | | | |
| 03:28 | TURNOVER (BADPASS) by THOMAS, BLAIRE | | | |
| 03:04 | | | | MISSED 3PTR by HODGSON, EVA |
| | REBOUND (DEF) by JONES, MIKAELA | | | |
| 03:02 02:57 | MISSED LAYUP by HICKS, CHANETTE | | | |

| 02-11 ITURNOVER (TRAVEL) by REYNOLDS, VICTORIA 02-28 SUB OUT: JONES, MIKAELA SUB OUT: JONES, MIKAELA 02-28 SUB OUT: JONES, MIKAELA SUB IN: ROGERS, GABBY 02-28 SUB IN: EDMONDS, TALIYAH SUB OUT: JONES, MIKAELA 02-20 MISSED LAYUP by JAMES, LADEJA SUB OUT: GOOD SOLARD, BY ANGRER, SYDNEY 02-20 SUB OUT: GOOD SOLARD, BY ANGRER, SYDNEY REBOUND (DEF) by ROGERS, GABBY 02-20 COOD JAVER (TRAVEL) by HICKS, CHANETTE ASSIST by REYNOLDS, VICTORIA 01-56 FOUL (PERSONL) by HICKS, CHANETTE ASSIST by REYNOLDS, VICTORIA 01-56 SUB IN FRANKLIN, ARMAN HI GOOD JAVEP by HOODSON, VAI (FM 01-56 SUB IN FRANKLIN, ARMAN HI44 H 10 GOOD JAVEP by FOULARD, MYLA 01-56 SUB IN FRANKLIN, ARMAN HI54 H 10 GOOD JAVEP by FOULARD, MYLA 01-56 SUB IN FRANKLIN, ARMAN H HI54 H 10 01-56 SUB IN FRANKLIN, ARMAN H 10 GOOD JAVEP by POLLARD, MYLA 01-56 SUB IN FRANKLIN, ARMAN H 10 GOOD JAVEP by POLLARD, MYLA 01-56 SUB OUT: CHONDS, | Time | VISITORS: Norfolk St. | Score | Margin | HOME: William & Mary |
|---|-------|--|-------|--------|--|
| 02:28 SUB IN: COGERS, GABBY 02:28 SUB IN: EDMONDS, TALIYAH 02:20 SUB IN: EDMONDS, TALIYAH 02:10 MSSED LAYUP by JAMES, LA'DEJA 02:10 MSSED LAYUP by JAMES, LA'DEJA BLOCK by WAGNER, SYDNEY 02:10 BLOCK by WAGNER, SYDNEY BLOCK by WAGNER, SYDNEY 02:00 11:4 H 7 GOODI LAYUP by HODSON, EVA (FB) 02:00 11:4 H 7 GOODI LAYUP by HODSON, EVA (FB) 01:56 SUB IN: FRANKLIN, ARMANI 01:56 SUB IN: FRANKLIN, ARMANI 01:43 GOODI JUMPER by THOMAS, BLAIRE 01:10 It-4 H 10 GOODI 3PTR by POLLARD, NYLA 01:13 MSSED JUMPER by THOMAS, BLAIRE 01:10 It-4 H 10 MSSED JUMPER by POLLARD, NYLA 01:13 MSSED JUMPER by HOKS, CHANETTE (FB) 14:4 H 10 MSSED JUMPER by POLLARD, NYLA 00:14 GOODI JUMPER by HOKS, CHANETTE (FB) 14:4 H 8 MSSED JUMPER by POLLARD, NYLA | 02:41 | | | | TURNOVER (TRAVEL) by REYNOLDS, VICTORIA |
| 02:28 SUB OUT: JONES, MIKAELA 02:28 SUB IN: EDMONDS, TALIVAH 02:10 MISSED LAYUP by JAMES, LADEJA 02:10 BLOCK by WAGNER, SYDNEY 02:00 11:4 02:00 11:4 01:57 TURNOVER (TRAVEL) by HICKS, CHANETTE 01:58 FOLL (PERSONAL) by HICKS, CHANETTE 01:56 SUB OUT: ENOLS, DANA 01:56 SUB OUT: ENOLS, DANA 01:58 SUB IN: FRANKLIN, ARMANI 01:43 14:4 01:43 ASSIST by POLLARD, NYLA 01:43 GOODI JUMPER by THOMAS, BLAIRE 01:43 REBOUND (DEF) by ROGENDS, TALIVAH 01:10 GOODI JUMPER by THOMAS, BLAIRE 01:10 COODI JUMPER by HICKS, CHANETTE [FB] 01:10 REBOUND (DEF) by REYNOLDS, VICTORIA 01:10 MISSED JUMPER by THOMAS, BLAIRE 01:10 COODI JUMPER by HICKS, CHANETTE [FB] 01:11 MISSED LAYUP by POLLARD, NYLA 00:51 GOODI JUMPER by HICKS, CHANETTE [FB] 01:61 GOODI JUMPER by HICKS, CHANETTE [FB] 01:11 MISSED LAYUP by POLLARD, NYLA 00:12 REBOUND (DEF) by REYNOLDS, VICTORIA 00:30 REBOUND (DEF) by REYNOLDS, VICTORIA 00:31 MISSED JUMPER by THOMAS, BLAIRE 00: | 02:28 | | | | SUB OUT: EICHNER, BAILEY |
| 02:28 SUB IN: EDMONDS, TA'LIYAH Image: Constraint of the second of the | 02:28 | | | | SUB IN: ROGERS, GABBY |
| 02:10 MISSED LAYUP by JAMES, LA'DEJA Image: constraint of the second se | 02:28 | SUB OUT: JONES, MIKAELA | | | |
| 02:10 BLOCK by WAGNER, SYDNEY 02:06 REBOUND (DEF) by ROGENS, GABY 02:00 11:4 H7 GOOD LAYUP by HORSSON, EVA (FB) 02:00 ASSIST by REYNOLDS, VICTORIA ASSIST by REYNOLDS, VICTORIA 01:57 TURNOVER (TRAVEL) by HICKS, CHANETTE ASSIST by REYNOLDS, VICTORIA 01:56 FOUL (PERSONAL) by HICKS, CHANETTE ASSIST by REYNOLDS, VICTORIA 01:56 SUB INT ECHOLS, DANA ASSIST by POLLARD, NYLA 01:43 GOOD! SPTR by POLLARD, NYLA ASSIST by HODGSON, EVA 01:43 MISSED JUMPER by THOMAS, BLAIRE ASSIST by HODGSON, EVA 01:10 REBOUND (DEF) by EDMONDS, TA'LIYAH MISSED JUMPER by POLLARD, NYLA 00:51 GOOD! JUMPER by HICKS, CHANETTE (FB) 14-6 H 8 00:51 GOOD! JUMPER by HICKS, CHANETTE (FB) 14-6 H 8 00:51 GOOD! JUMPER by HICKS, CHANETTE (FB) 14-6 H 8 00:52 REBOUND (DEF) by THOMAS, BLAIRE MISSED LAYUP by POLLARD, NYLA 00:53 MISSED JUMPER by HICKS, CHANETTE (FB) 14-6 H 8 00:31 MISSED JUMPER by HICKS, CHANETTE (FB) 14-6 <td>02:28</td> <td>SUB IN: EDMONDS, TA'LIYAH</td> <td></td> <td></td> <td></td> | 02:28 | SUB IN: EDMONDS, TA'LIYAH | | | |
| 02:06 REBOUND (DEF) by ROGERS, GABBY 02:00 11:4 H 7 GOOD LAYUP by HODGSON, EVA [FB] 02:00 ASSIST by REYNOLDS, VICTORIA ASSIST by REYNOLDS, VICTORIA 01:57 TURNOVER (TRAVEL) by HICKS, CHANETTE ASSIST by REYNOLDS, VICTORIA 01:56 SUB OUT: ECHOLS, DANA ASSIST by REYNOLDS, VICTORIA 01:56 SUB OUT: ECHOLS, DANA ASSIST by POLLARD, NYLA 01:43 14:4 H 10 GOOD! JPTR by POLLARD, NYLA 01:43 MISSED JUMPER by THOMAS, BLAIRE ASSIST by HODGSON, EVA 01:10 REBOUND (DEF) by EDMONDS, TA'LIYAH MISSED JUMPER by HOLAS, VICTORIA 00:56 REBOUND (DEF) by EDMONDS, TA'LIYAH MISSED JUMPER by POLLARD, NYLA 00:40 GOOD! JUMPER by HICKS, CHANETTE [FB] 14:4 00:41 GOOD JUMPER by THOMAS, BLAIRE MISSED JUMPER by POLLARD, NYLA 00:40 REBOUND (DEF) by THOMAS, BLAIRE MISSED JUMPER by POLLARD, NYLA 00:41 GOOD! JUMPER by THOMAS, BLAIRE MISSED JUMPER by POLLARD, NYLA 00:30 REBOUND (DEF) by THOMAS, BLAIRE MISSED JUMPER by THOMAS, BLAIRE 00:31 MISSED JUMPER by THOMAS, BLAIRE | 02:10 | MISSED LAYUP by JAMES, LA'DEJA | | | |
| 02:00 11:4 H 7 GOOD LAVUP by HODGSON, EVA [FB] 02:00 ASSIST by REYNOLDS, VICTORIA ASSIST by REYNOLDS, VICTORIA 01:67 TURNOVER (TRAVEL) by HICKS, CHANETTE ASSIST by REYNOLDS, VICTORIA 01:56 FOUL (PERSONAL) by HICKS, CHANETTE ASSIST by REYNOLDS, VICTORIA 01:56 SUB OUT: ECHOLS, DANA ASSIST by POLLARD, NYLA 01:43 GOOD JPTR by POLLARD, NYLA ASSIST by HODGSON, EVA 01:43 MISSED JUMPER by THOMAS, BLAIRE ASSIST by HODGSON, EVA 01:10 REBOUND (DEF) by EDMONDS, TA'LIYAH REBOUND (DEF) by EMONDS, TA'LIYAH 00:51 GOOD JUMPER by HICKS, CHANETTE [FB] 14-6 H 8 00:40 MISSED LAYUP by POLLARD, NYLA MISSED LAYUP by POLLARD, NYLA 00:53 REBOUND (DEF) by EDMONDS, TA'LIYAH MISSED LAYUP by POLLARD, NYLA 00:51 GOOD JUMPER by THOMAS, BLAIRE MISSED LAYUP by POLLARD, NYLA 00:30 REBOUND (DEF) by THOMAS, BLAIRE MISSED JUMPER by THOMAS, BLAIRE 00:31 MISSED JUMPER by THOMAS, BLAIRE REBOUND (DEF) by REYNOLDS, VICTORIA 00:33 MISSED JUMPER by THOMAS, BLAIRE MISSED JUMPER by THOMAS, BLAIRE < | 02:10 | | | | BLOCK by WAGNER, SYDNEY |
| 02:00 ASSIST by REYNOLDS, VICTORIA 01:57 TURNOVER (TRAVEL) by HICKS, CHANETTE ASSIST by REYNOLDS, VICTORIA 01:58 FOUL (PERSONL) by HICKS, CHANETTE ASSIST by REYNOLDS, VICTORIA 01:56 SUB OUT: ECHOLS, DANA ASSIST by REYNOLDS, VICTORIA 01:58 SUB UT: ECHOLS, DANA ASSIST by POLLARD, NYLA 01:43 14:4 H 10 GOOD! 3PTR by POLLARD, NYLA 01:43 ASSIST by HODGSON, EVA ASSIST by HODGSON, EVA 01:13 MISSED JUMPER by THOMAS, BLAIRE ASSIST by NEBOUND (DEF) by REYNOLDS, VICTORIA 01:10 REBOUND (DEF) by EDMONDS, TA'LIYAH MISSED JUMPER by POLLARD, NYLA 00:51 GOOD! JUMPER by HICKS, CHANETTE [FB] 14:6 H 8 00:40 MISSED LAYUP by POLLARD, NYLA MISSED LAYUP by POLLARD, NYLA 00:41 MISSED LAYUP by POLLARD, NYLA MISSED LAYUP by POLLARD, NYLA 00:30 MISSED JUMPER by THOMAS, BLAIRE MISSED LAYUP by POLLARD, NYLA 00:31 MISSED JUMPER by THOMAS, BLAIRE MISSED LAYUP by POLLARD, NYLA 00:32 MISSED JUMPER by THOMAS, BLAIRE MISSED JUMPER by REYNOLDS, VICTORIA 00:33 MISSED JUMPER by THOMAS, BLAIRE MISSED JUMPER by REYNOLDS, VICTORIA | 02:06 | | | | REBOUND (DEF) by ROGERS, GABBY |
| 01:57 TURNOVER (TRAVEL) by HICKS, CHANETTE Image: model of the second o | 02:00 | | 11-4 | H7 | GOOD! LAYUP by HODGSON, EVA [FB] |
| 01:56 FOUL (PERSONAL) by HICKS, CHANETTE 01:56 SUB OUT. ECHOLS, DANA 01:56 SUB OUT. ECHOLS, DANA 01:56 SUB OUT. ECHOLS, DANA 01:43 14.4 01:43 GOODI 3PTR by POLLARD, NYLA 01:43 MISSED JUMPER by THOMAS, BLAIRE 01:10 REBOUND (DEF) by REYNOLDS, VICTORIA 01:00 REBOUND (DEF) by EDMONDS, TA'LIYAH 00:56 REBOUND (DEF) by LONDS, TA'LIYAH 00:40 BLOCK by EDMONDS, TA'LIYAH 00:30 REBOUND (DEF) by THOMAS, BLAIRE 00:21 TURNOVER (BADPASS) by FRANKLIN, ARMANI 00:26 STEAL by HICKS, CHANETTE 00:21 TURNOVER (BADPASS) by FRANKLIN, ARMANI 00:21 SUB OUT: HODGSON, EVA 00:21 SUB OUT: HODGSON, EVA | 02:00 | | | | ASSIST by REYNOLDS, VICTORIA |
| 01:56 SUB OUT. ECHOLS, DANA 01:56 SUB IN: FRANKLIN, ARMANI 01:43 144 01:43 144 01:43 144 01:43 GOODI 3PTR by POLLARD, NYLA 01:43 MISSED JUMPER by THOMAS, BLAIRE 01:10 REBOUND (DEF) by REYNOLDS, VICTORIA 01:02 REBOUND (DEF) by EDMONDS, TA'LIYAH 00:56 REBOUND (DEF) by EDMONDS, TA'LIYAH 00:51 GOODI JUMPER by HICKS, CHANETTE [FB] 00:40 BLOCK by EDMONDS, TA'LIYAH 00:30 REBOUND (DEF) by THOMAS, BLAIRE 00:31 MISSED JUMPER by HICKS, CHANETTE [FB] 00:32 REBOUND (DEF) by THOMAS, BLAIRE 00:33 MISSED JUMPER by THOMAS, BLAIRE 00:34 REBOUND (DEF) by THOMAS, BLAIRE 00:35 REBOUND (DEF) by THOMAS, BLAIRE 00:36 REBOUND (DEF) by THOMAS, BLAIRE 00:37 MISSED JUMPER by THOMAS, BLAIRE 00:38 REBOUND (DEF) by THOMAS, BLAIRE 00:39 TURNOVER (BADPASS) by REYNOLDS, VICTORIA 00:21 TURNOVER (BADPASS) by REYNOLDS, VICTORIA 00:21 SUB OUT: HODGSON, EVA 00:21 <td>01:57</td> <td>TURNOVER (TRAVEL) by HICKS, CHANETTE</td> <td></td> <td></td> <td></td> | 01:57 | TURNOVER (TRAVEL) by HICKS, CHANETTE | | | |
| 01:56 SUB IN: FRANKLIN, ARMANI 14-4 H 10 GOODI 3PTR by POLLARD, NYLA 01:43 14-4 H 10 GOODI 3PTR by POLLARD, NYLA 01:43 MISSED JUMPER by THOMAS, BLAIRE ASSIST by HODGSON, EVA 01:10 MISSED JUMPER by THOMAS, BLAIRE REBOUND (DEF) by REYNOLDS, VICTORIA 01:02 MISSED JUMPER by HICKS, CHANETTE [FB] 14-6 00:51 GOODI JUMPER by HICKS, CHANETTE [FB] 14-6 00:40 MISSED JUMPER by THOMAS, BLAIRE MISSED LAYUP by POLLARD, NYLA 00:40 BLOCK by EDMONDS, TA'LIYAH MISSED LAYUP by POLLARD, NYLA 00:40 BLOCK by EDMONDS, TA'LIYAH MISSED JUMPER by THOMAS, BLAIRE 00:30 MISSED JUMPER by THOMAS, BLAIRE MISSED JUMPER by THOMAS, BLAIRE 00:30 MISSED JUMPER by THOMAS, BLAIRE MISSED JUMPER by THOMAS, BLAIRE 00:31 TURNOVER (BADPASS) by FRANKLIN, ARMANI MISSED JUMPER BY THOMAS, BLAIRE 00:21 TURNOVER (BADPASS) by FRANKLIN, ARMANI MISSED JUMPER BY THOLDS, VICTORIA 00:21 TURNOVER (BADPASS) by FRANKLIN, ARMANI MISSED JUMPER BY THOLAS, MICTORIA 00:21 TURNOVER (BADPASS) by FRANKLIN, ARMANI MISSED JUMPER BY THOLAS, MICTORIA 00:21 | 01:56 | FOUL (PERSONAL) by HICKS, CHANETTE | | | |
| 01:4314-4H 10GOOD! 3PTR by POLLARD, NYLA01:43MISSED JUMPER by THOMAS, BLAIREASSIST by HODGSON, EVA01:10MISSED JUMPER by THOMAS, BLAIREREBOUND (DEF) by REYNOLDS, VICTORIA01:10MISSED JUMPER by EDMONDS, TA'LIYAHMISSED JUMPER by POLLARD, NYLA00:56REBOUND (DEF) by EDMONDS, TA'LIYAHMISSED JUMPER by POLLARD, NYLA00:51GOOD! JUMPER by HICKS, CHANETTE [FB]14-6H 800:40MISSED JUMPER by POLLARD, NYLA00:33REBOUND (DEF) by THOMAS, BLAIREMISSED LAYUP by POLLARD, NYLA00:34REBOUND (DEF) by THOMAS, BLAIREMISSED JUMPER by HICKS, CHANETTE00:35MISSED JUMPER by THOMAS, BLAIREMISSED JUMPER by THOMAS, BLAIRE00:36STEAL by HICKS, CHANETTEMISSED JUMPER by REYNOLDS, VICTORIA00:26STEAL by HICKS, CHANETTEMISSED JUMPER (BADPASS) by REYNOLDS, VICTORIA00:21TURNOVER (BADPASS) by FRANKLIN, ARMANIMISBE OUT: HODGSON, EVA00:21SUB OUT: HODGSON, EVASUB OUT: HODGSON, EVA00:21GOODI 3PTR AND | 01:56 | SUB OUT: ECHOLS, DANA | | | |
| 01:43 ASSIST by HODGSON, EVA 01:13 MISSED JUMPER by THOMAS, BLAIRE REBOUND (DEF) by REYNOLDS, VICTORIA 01:10 REBOUND (DEF) by EDMONDS, TA'LIYAH MISSED JUMPER by POLLARD, NYLA 00:56 REBOUND (DEF) by EDMONDS, TA'LIYAH MISSED JUMPER by POLLARD, NYLA 00:51 GOODI JUMPER by HICKS, CHANETTE [FB] 14-6 H 8 00:40 BLOCK by EDMONDS, TA'LIYAH MISSED LAYUP by POLLARD, NYLA 00:40 BLOCK by EDMONDS, TA'LIYAH MISSED LAYUP by POLLARD, NYLA 00:40 BLOCK by EDMONDS, TA'LIYAH MISSED LAYUP by POLLARD, NYLA 00:33 MISSED JUMPER by THOMAS, BLAIRE MISSED JUMPER by THOMAS, BLAIRE 00:33 MISSED JUMPER by THOMAS, BLAIRE MISSED JUMPER by THOMAS, BLAIRE 00:30 STEAL by HICKS, CHANETTE MISSED JUMPER by THOMAS, BLAIRE 00:26 STEAL by HICKS, CHANETTE MISSED JUMPER by THODGSON, EVA 00:21 TURNOVER (BADPASS) by FRANKLIN, ARMANI SUB OUT: HODGSON, EVA 00:21 SUB OUT: HODGSON, EVA SUB OUT: HODGSON, EVA 00:21 SUB OUT: HODGSON, EVA SUB IN: GILLIAM, CHANIQWA 00:21 SUB IN: GILLIAM, CHANIQWA SUB IN: GILLIAM, CHANIQWA 00:21 <td>01:56</td> <td>SUB IN: FRANKLIN, ARMANI</td> <td></td> <td></td> <td></td> | 01:56 | SUB IN: FRANKLIN, ARMANI | | | |
| 01:13 MISSED JUMPER by THOMAS, BLAIRE Image: Constraint of the synthesis of the s | 01:43 | | 14-4 | H 10 | GOOD! 3PTR by POLLARD, NYLA |
| 01:10REBOUND (DEF) by REYNOLDS, VICTORIA01:02Image: Constraint of the second | 01:43 | | | | ASSIST by HODGSON, EVA |
| 01:02Image: Constraint of the second sec | 01:13 | MISSED JUMPER by THOMAS, BLAIRE | | | |
| 00:56REBOUND (DEF) by EDMONDS, TA'LIYAHImage: Constraint of the second se | 01:10 | | | | REBOUND (DEF) by REYNOLDS, VICTORIA |
| 00:51GOODI JUMPER by HICKS, CHANETTE [FB]14-6H 800:40Image: Comparison of the state of the | 01:02 | | | | MISSED JUMPER by POLLARD, NYLA |
| 00:40 Missed Layup by POLLARD, NYLA 00:40 BLOCK by EDMONDS, TA'LIYAH Image: Constraint of the second s | 00:56 | REBOUND (DEF) by EDMONDS, TA'LIYAH | | | |
| 00:40 BLOCK by EDMONDS, TA'LIYAH Image: Constraint of the symbol (DEF) by THOMAS, BLAIRE 00:36 REBOUND (DEF) by THOMAS, BLAIRE Image: Constraint of the symbol (DEF) by THOMAS, BLAIRE 00:30 MISSED JUMPER by THOMAS, BLAIRE Image: Constraint of the symbol (DEF) by REYNOLDS, VICTORIA 00:30 Image: Constraint of the symbol (DEF) by REYNOLDS, VICTORIA Image: Constraint of the symbol (DEF) by REYNOLDS, VICTORIA 00:26 STEAL by HICKS, CHANETTE Image: Constraint of the symbol (DEF) by REYNOLDS, VICTORIA 00:21 TURNOVER (BADPASS) by FRANKLIN, ARMANI Image: Constraint of the symbol (DEF) by REYNOLDS, VICTORIA 00:21 TURNOVER (BADPASS) by FRANKLIN, ARMANI Image: Constraint of the symbol (DEF) by REYNOLDS, VICTORIA 00:21 TURNOVER (BADPASS) by FRANKLIN, ARMANI Image: Constraint of the symbol (DEF) by REYNOLDS, VICTORIA 00:21 TURNOVER (BADPASS) by FRANKLIN, ARMANI Image: Constraint of the symbol (DEF) by REYNOLDS, VICTORIA 00:21 Image: Constraint of the symbol (DEF) by REYNOLDS, VICTORIARD, NYLA Image: Constraint of the symbol (DEF) by REYNOLDS, VICTORIARD, NYLA 00:21 Image: Constraint of the symbol (DEF) by REYNOLDS, VICTORIARD, NYLA Image: Constraint of the symbol (DEF) by REYNOLDS, VICTORIARD, NYLA 00:21 Image: Constraint of the symbol (DEF) by REYNOLDS, VICTORIARD, THOR (DEF) (DE) (DE) (DE) | 00:51 | GOOD! JUMPER by HICKS, CHANETTE [FB] | 14-6 | H 8 | |
| 00:36 REBOUND (DEF) by THOMAS, BLAIRE Image: Constraint of the synthesis of the synthesyntem synthesis of the synthesis of the synth | 00:40 | | | | MISSED LAYUP by POLLARD, NYLA |
| 00:33 MISSED JUMPER by THOMAS, BLAIRE Image: constraint of the synthesis of the synthesynthesis of the synthesynthesis of the synthe | 00:40 | BLOCK by EDMONDS, TA'LIYAH | | | |
| 00:30 REBOUND (DEF) by REYNOLDS, VICTORIA 00:26 Image: Constraint of the system of the sy | 00:36 | REBOUND (DEF) by THOMAS, BLAIRE | | | |
| 00:26 Image: Constraint of the system of t | 00:33 | MISSED JUMPER by THOMAS, BLAIRE | | | |
| 00:26 STEAL by HICKS, CHANETTE Image: Constraint of the state | 00:30 | | | | REBOUND (DEF) by REYNOLDS, VICTORIA |
| O0:21 TURNOVER (BADPASS) by FRANKLIN, ARMANI Image: mail of the state of the s | 00:26 | | | | TURNOVER (BADPASS) by REYNOLDS, VICTORIA |
| 00:21 SUB OUT: HODGSON, EVA 00:21 C SUB OUT: HODGSON, EVA 00:21 C SUB OUT: POLLARD, NYLA 00:21 C SUB OUT: POLLARD, NYLA 00:21 C SUB IN: GILLIAM, CHANIQWA 00:21 C SUB IN: BIRDSONG, HARPER 00:03 17-6 H 11 GOOD! 3PTR by BIRDSONG, HARPER | 00:26 | STEAL by HICKS, CHANETTE | | | |
| 00:21 Constraint Constraint </td <td>00:21</td> <td>TURNOVER (BADPASS) by FRANKLIN, ARMANI</td> <td></td> <td></td> <td></td> | 00:21 | TURNOVER (BADPASS) by FRANKLIN, ARMANI | | | |
| 00:21 SUB IN: GILLIAM, CHANIQWA 00:21 The second | 00:21 | | | | SUB OUT: HODGSON, EVA |
| 00:21 SUB IN: BIRDSONG, HARPER 00:03 17-6 H 11 GOOD! 3PTR by BIRDSONG, HARPER | 00:21 | | | | SUB OUT: POLLARD, NYLA |
| 00:03 17-6 H 11 GOOD! 3PTR by BIRDSONG, HARPER | 00:21 | | | | SUB IN: GILLIAM, CHANIQWA |
| | 00:21 | | | | SUB IN: BIRDSONG, HARPER |
| 00:03 ASSIST by WAGNER, SYDNEY | 00:03 | | 17-6 | H 11 | GOOD! 3PTR by BIRDSONG, HARPER |
| | 00:03 | | | | ASSIST by WAGNER, SYDNEY |

Norfolk St. 6, William & Mary 17

| Points from (This Period) | NSU | W&M |
|---------------------------|-----|-----|
| In the Paint | 4 | 6 |
| Off Turns | 4 | 8 |
| 2nd Chance | 0 | 3 |
| Fast Break | 4 | 6 |
| Bench | 0 | 3 |

Official Box Score Norfolk St. vs William & Mary Second Quarter Statistics Only December 20, 2019 at Kaplan Arena (Kaplan Arena) - Williamsburg



Norfolk St. 12

| No. | Player | S | Pts | FG | 3FG | FT | OR | DR | TR | PF | Α | TO | Blk | Stl | Min | +/- |
|-----|-------------------|---|-----|------|-----|-----|----|----|----|----|---|----|-----|-----|-----|-----|
| 10 | JAMES, LA'DEJA | G | 5 | 2-5 | 0-3 | 1-2 | 0 | 1 | 1 | 1 | 0 | 0 | 0 | 0 | 10 | -5 |
| 11 | FRANKLIN, ARMANI | G | 0 | 0-0 | 0-0 | 0-0 | 0 | 0 | 0 | 0 | 0 | 2 | 0 | 0 | 2 | 0 |
| 12 | HICKS, CHANETTE | G | 4 | 2-4 | 0-0 | 0-0 | 1 | 1 | 2 | 0 | 2 | 0 | 0 | 1 | 10 | -5 |
| 25 | JONES, MIKAELA | F | 2 | 1-2 | 0-0 | 0-0 | 0 | 1 | 1 | 0 | 0 | 0 | 2 | 0 | 6 | 2 |
| 42 | THOMAS, BLAIRE | F | 0 | 0-1 | 0-1 | 0-0 | 0 | 2 | 2 | 0 | 0 | 0 | 0 | 0 | 6 | -5 |
| 13 | EDMONDS, TA'LIYAH | С | 0 | 0-0 | 0-0 | 0-0 | 0 | 0 | 0 | 0 | 0 | 0 | 0 | 0 | 3 | -4 |
| 15 | ECHOLS, DANA | G | 0 | 0-1 | 0-0 | 0-0 | 0 | 0 | 0 | 0 | 0 | 0 | 0 | 0 | 9 | -5 |
| 30 | DEAS, DE'JANAIRE | F | 1 | 0-0 | 0-0 | 1-2 | 0 | 1 | 1 | 1 | 0 | 0 | 1 | 0 | 4 | -3 |
| | TEAM | | | | | | 0 | 1 | 1 | 0 | | 0 | | | | |
| | TOTALS | | 12 | 5-13 | 0-4 | 2-4 | 1 | 7 | 8 | 2 | 2 | 2 | 3 | 1 | 50 | |
| | | | | | | | | | | | | | | | | |

| Shooting By Period Period | FG | FG% | 3FG | 3FG% | FT | FT% | Deadball Rebounds: 2,0 |
|-------------------------------------|-------|-------|------|-------|------|-------|------------------------|
| 3rd Qtr | 7-15 | 47% | 2-2 | 100% | 4-6 | 67% | |
| 4th Qtr | 7-16 | 44% | 3-6 | 50% | 1-3 | 33% | |
| 2nd Half | 5-13 | 38% | 0-4 | 00% | 2-4 | 50% | |
| 2nd Half | 14-31 | 45% | 5-8 | 63% | 5-9 | 56% | |
| Game | 22-58 | 37.9% | 5-14 | 35.7% | 7-14 | 50.0% | |

William & Mary 17

| No. | Player | S | Pts | FG | 3FG | FT | OR | DR | TR | PF | Α | TO | Blk | Stl | Min | +/- |
|-----|--------------------|---|-----|------|-----|-----|----|----|----|----|---|----|-----|-----|-----|-----|
| 10 | HODGSON, EVA | G | 5 | 2-2 | 0-0 | 1-1 | 0 | 2 | 2 | 0 | 0 | 1 | 0 | 0 | 6 | 5 |
| 11 | POLLARD, NYLA | G | 0 | 0-1 | 0-1 | 0-0 | 0 | 0 | 0 | 0 | 1 | 0 | 0 | 0 | 6 | 5 |
| 20 | BELLAMY, BRE | F | 0 | 0-2 | 0-0 | 0-0 | 1 | 1 | 2 | 0 | 0 | 2 | 1 | 0 | 4 | 0 |
| 25 | ROGERS, GABBY | С | 2 | 1-4 | 0-0 | 0-0 | 4 | 0 | 4 | 0 | 0 | 0 | 0 | 0 | 7 | 3 |
| 30 | REYNOLDS, VICTORIA | F | 0 | 0-2 | 0-0 | 0-0 | 0 | 1 | 1 | 0 | 0 | 0 | 0 | 0 | 6 | 5 |
| 00 | UNDERWOOD, LIBBY | G | 0 | 0-0 | 0-0 | 0-0 | 0 | 0 | 0 | 0 | 0 | 0 | 0 | 0 | 0 | 0 |
| 01 | WAGNER, SYDNEY | G | 5 | 2-6 | 1-5 | 0-0 | 1 | 1 | 2 | 0 | 1 | 0 | 0 | 0 | 7 | 3 |
| 05 | GILLIAM, CHANIQWA | G | 2 | 1-1 | 0-0 | 0-0 | 0 | 1 | 1 | 2 | 1 | 0 | 0 | 0 | 7 | 2 |
| 12 | BIRDSONG, HARPER | G | 0 | 0-0 | 0-0 | 0-0 | 0 | 2 | 2 | 0 | 0 | 0 | 0 | 0 | 4 | 0 |
| 15 | KRAUSE, EMMA | F | 3 | 1-2 | 1-2 | 0-0 | 0 | 0 | 0 | 0 | 0 | 0 | 0 | 0 | 3 | 2 |
| 21 | EICHNER, BAILEY | F | 0 | 0-0 | 0-0 | 0-0 | 0 | 0 | 0 | 1 | 0 | 0 | 0 | 0 | 0 | 0 |
| | TEAM | | | | | | 0 | 0 | 0 | 0 | | 0 | | | | |
| | TOTALS | | 17 | 7-20 | 2-8 | 1-1 | 6 | 8 | 14 | 3 | 3 | 3 | 1 | 0 | 50 | |
| | | | | | | | | | | | | | | | | |

| Shooting By Period | | | | | | |
|--------------------|-------|-------|------|-------|-------|-------|
| Period | FG | FG% | 3FG | 3FG% | FT | FT% |
| 3rd Qtr | 7-13 | 54% | 1-1 | 100% | 6-8 | 75% |
| 4th Qtr | 4-13 | 31% | 0-3 | 00% | 2-2 | 100% |
| 2nd Half | 7-20 | 35% | 2-8 | 25% | 1-1 | 100% |
| 2nd Half | 11-26 | 42% | 1-4 | 25% | 8-10 | 80% |
| Game | 24-60 | 40.0% | 6-17 | 35.3% | 11-13 | 84.6% |

Deadball Rebounds: 1,0

| Game Notes: | Score | 1st | 2nd | 3rd | 4th | TOT | Points from (This Period) | NSU | W&M |
|---|-------|-----|-----|-----|-----|-----|---------------------------|-----|-----|
| Officials: Ken Kelly, Michael Johnson, Danielle Jackson | NSU | 6 | 12 | 20 | 18 | 56 | In the Paint | 10 | 8 |
| Attendance: 463 | W&M | 17 | 17 | 21 | 10 | 65 | Off Turns | 3 | 2 |
| Start Time: 12:06 PM ET | | | | | | | 2nd Chance | 2 | 0 |
| End Time: 01:54 PM ET | | | | | | | Fast Break | 5 | 3 |
| Game Duration: 1:48 | | | | | | | Bench | 1 | 10 |

Official Play-By-Play Norfolk St. vs William & Mary Second Quarter December 20, 2019 at Kaplan Arena (Kaplan Arena) - Williamsburg



Period 2

Starters: Norfolk St.: 10 JAMES, LA'DEJA (G); 11 FRANKLIN, ARMANI (G); 12 HICKS, CHANETTE (G); 25 JONES, MIKAELA (F); 42 THOMAS, BLAIRE (F); William & Mary: 10 HODGSON, EVA (G); 11 POLLARD, NYLA (G); 20 BELLAMY, BRE (F); 25 ROGERS, GABBY (C); 30 REYNOLDS, VICTORIA (F);

| HOME: William & Mar | Margin | Score | VISITORS: Norfolk St. | Time |
|---|--------|-------|--|----------------|
| SUB OUT: REYNOLDS, VICTOR | | | | 10:00 |
| SUB IN: BELLAMY, BF | | | | 10:00 |
| | | | SUB OUT: EDMONDS, TA'LIYAH | 10:00 |
| | | | SUB OUT: THOMAS, BLAIRE | 10:00 |
| | | | SUB IN: ECHOLS, DANA | 10:00 10:00 |
| MISSED 3PTR by WAGNER, SYDNE | | | SUB IN: JONES, MIKAELA | 09:36 |
| REBOUND (OFF) by BELLAMY, BF | | | | 09:30 |
| MISSED LAYUP by BELLAMY, BR | | | | 09:31 |
| REBOUND (OFF) by WAGNER, SYDNE | | | | 09:30 |
| TURNOVER (3SEC) by BELLAMY, BF | | | | 09:30 |
| | | | TURNOVER (TRAVEL) by FRANKLIN, ARMANI | 09:07 |
| | | | SUB OUT: FRANKLIN, ARMANI | 09:07 |
| | | | SUB IN: DEAS, DE'JANAIRE | 09:07 |
| GOOD! JUMPER by WAGNER, SYDNE | H 13 | 19-6 | | 08:35 |
| | H 11 | 19-8 | GOOD! LAYUP by JONES, MIKAELA [PNT] | 08:25 |
| | | | ASSIST by HICKS, CHANETTE | 08:25 |
| MISSED LAYUP by ROGERS, GABE | | | | 08:10 |
| | | | REBOUND (DEF) by HICKS, CHANETTE | 08:07 |
| | | | MISSED LAYUP by JONES, MIKAELA | 07:59 |
| BLOCK by BELLAMY, BF | | | | 07:59 |
| REBOUND (DEF) by BIRDSONG, HARPE | | | | 07:55 |
| MISSED LAYUP by BELLAMY, BF | | | | 07:38 |
| | | | BLOCK by DEAS, DE'JANAIRE REBOUND (DEF) by DEAS, DE'JANAIRE | 07:38 |
| | | | | 07:35 |
| REBOUND (DEF) by BELLAMY, BF | | | MISSED 3PTR by JAMES, LA'DEJA | 07:22 |
| MISSED 3PTR by WAGNER, SYDNE | | | | 07:05 |
| | | | REBOUND (DEF) by JONES, MIKAELA | 07:02 |
| | | | MISSED JUMPER by ECHOLS, DANA | 06:38 |
| REBOUND (DEF) by BIRDSONG, HARPE | | | | 06:34 |
| TURNOVER (OTHER) by BELLAMY, BF | | | | 06:22 |
| SUB OUT: WAGNER, SYDNE | | | | 06:22 |
| SUB OUT: BIRDSONG, HARPE | | | | 06:22 |
| SUB OUT: BELLAMY, BF | | | | 06:22 |
| SUB OUT: ROGERS, GABE | | | | 06:22 |
| SUB IN: HODGSON, EV | | | | 06:22 |
| SUB IN: POLLARD, NYL | | | | 06:22 |
| SUB IN: EICHNER, BAILE | | | | 06:22 |
| SUB IN: REYNOLDS, VICTOR | | | | 06:22 |
| | | | SUB OUT: JONES, MIKAELA | 06:22 |
| | | | SUB IN: THOMAS, BLAIRE | 06:22 |
| FOUL (PERSONAL) by EICHNER, BAILE | | | | 05:59 |
| SUB OUT: EICHNER, BAILE | | | | 05:59 |
| SUB IN: KRAUSE, EMM | | | | 05:59 |
| | H 10 | 19-9 | GOOD! FT by DEAS, DE'JANAIRE | 05:59 |
| | | | MISSED FT by DEAS, DE'JANAIRE | 05:59 |
| REBOUND (DEF) by REYNOLDS, VICTOR | 11.10 | 010 | | 05:58 |
| | H 12 | 21-9 | | 05:49 |
| FOUL (PERSONAL) by GILLIAM, CHANIQM | | | | 05:45 |
| | | | MISSED 3PTR by JAMES, LA'DEJA | 05:31 05:28 |
| REBOUND (DEF) by GILLIAM, CHANIQW GOOD! LAYUP by HODGSON, EV | H 14 | 23-9 | | 05:28 |
| GOOD: LATOR BY HODGSON, EV | | 23-9 | MISSED JUMPER by HICKS, CHANETTE | 05:22 |
| REBOUND (DEF) by HODGSON, EV | | | | 05:02 |
| REDGOND (DEI) BY HODGSON, EV | | | FOUL (PERSONAL) by DEAS, DE'JANAIRE | 05:01 |
| | | | | 05:00 |
| | | | SUB OUT: ECHOLS, DANA | 05:00 |
| | | | SUB OUT: DEAS, DE'JANAIRE | 05:00 |
| | | | SUB IN: FRANKLIN, ARMANI | 05:00 |
| | | | SUB IN: JONES, MIKAELA | 05:00 |
| MISSED 3PTR by POLLARD, NYL | | | | 04:36 |
| | | | REBOUND (DEF) by THOMAS, BLAIRE | 04:33 |
| | | | TURNOVER (TRAVEL) by FRANKLIN, ARMANI | 04:19 |
| | | | SUB OUT: FRANKLIN, ARMANI | 04:17 |
| | | | SUB IN: ECHOLS, DANA | 04:17 |
| TURNOVER (BADPASS) by HODGSON, EV | | | | 03:58 |
| | | | STEAL by HICKS, CHANETTE | 03:58 |
| | H 12 | 23-11 | GOOD! JUMPER by HICKS, CHANETTE [FB] | 03:52 |
| GOOD! 3PTR by KRAUSE, EMM | H 15 | 26-11 | | 03:42 |

| Time | VISITORS: Norfolk St. | Score | Margin | HOME: William & Mary |
|-------|--|-------|--------|--|
| 03:42 | | | | ASSIST by GILLIAM, CHANIQWA |
| 03:32 | GOOD! LAYUP by JAMES, LA'DEJA [FB] | 26-13 | H 13 | |
| 03:32 | ASSIST by HICKS, CHANETTE | | | |
| 03:13 | | | | MISSED 3PTR by KRAUSE, EMMA |
| 03:10 | REBOUND (DEF) by JAMES, LA'DEJA | | | |
| 03:08 | | | | FOUL (PERSONAL) by GILLIAM, CHANIQWA |
| 03:08 | | | | SUB OUT: GILLIAM, CHANIQWA |
| 03:08 | | | | SUB OUT: KRAUSE, EMMA |
| 03:08 | | | | SUB IN: WAGNER, SYDNEY |
| 03:08 | | | | SUB IN: ROGERS, GABBY |
| 03:08 | MISSED FT by JAMES, LA'DEJA | | | |
| 03:08 | REBOUND (OFF) by TEAM | | | |
| 03:08 | GOOD! FT by JAMES, LA'DEJA [FB] | 26-14 | H 12 | |
| 02:53 | | | | MISSED JUMPER by REYNOLDS, VICTORIA |
| 02:53 | BLOCK by JONES, MIKAELA | | | |
| 02:47 | | | | REBOUND (OFF) by ROGERS, GABBY |
| 02:39 | | | | MISSED LAYUP by REYNOLDS, VICTORIA |
| 02:39 | BLOCK by JONES, MIKAELA | | | |
| 02:39 | REBOUND (DEF) by THOMAS, BLAIRE | | | |
| 02:39 | SUB OUT: JONES, MIKAELA | | | |
| 02:39 | SUB IN: EDMONDS, TA'LIYAH | | | |
| 02:14 | MISSED 3PTR by JAMES, LA'DEJA | | | |
| 02:12 | REBOUND (OFF) by HICKS, CHANETTE | | | |
| 02:10 | GOOD! LAYUP by HICKS, CHANETTE | 26-16 | H 10 | |
| 02:00 | | 29-16 | H 13 | GOOD! 3PTR by WAGNER, SYDNEY |
| 02:00 | | | | ASSIST by POLLARD, NYLA |
| 01:36 | MISSED JUMPER by HICKS, CHANETTE | | | |
| 01:31 | ······································ | | | REBOUND (DEF) by WAGNER, SYDNEY |
| 01:27 | | 31-16 | H 15 | GOOD! LAYUP by HODGSON, EVA [FB] |
| 01:27 | | | | ASSIST by WAGNER, SYDNEY |
| 01:27 | FOUL (PERSONAL) by JAMES, LA'DEJA | | | ······································ |
| 01:27 | | 32-16 | H 16 | GOOD! FT by HODGSON, EVA [FB] |
| 01:09 | GOOD! LAYUP by JAMES, LA'DEJA [PNT] | 32-18 | H 14 | |
| 00:37 | | | | MISSED 3PTR by WAGNER, SYDNEY |
| 00:33 | | 34-18 | H 16 | GOOD! LAYUP by ROGERS, GABBY |
| 00:33 | | | | REBOUND (OFF) by ROGERS, GABBY |
| 00:23 | MISSED 3PTR by THOMAS, BLAIRE | | | |
| 00:20 | | | | REBOUND (DEF) by HODGSON, EVA |
| 00:02 | | | | MISSED 3PTR by WAGNER, SYDNEY |
| 00:02 | | | | REBOUND (OFF) by ROGERS, GABBY |
| 00:00 | | | | MISSED LAYUP by ROGERS, GABBY |
| 00:00 | | | | REBOUND (OFF) by ROGERS, GABBY |
| 00:00 | | | | MISSED LAYUP by ROGERS, GABBY |
| 00:00 | REBOUND (DEF) by TEAM | | | WIGGED LATOF BY NOGERS, GADDT |

Norfolk St. 18, William & Mary 34

| Points from (This Period) | NSU | W&M |
|---------------------------|-----|-----|
| In the Paint | 10 | 8 |
| Off Turns | 3 | 2 |
| 2nd Chance | 2 | 0 |
| Fast Break | 5 | 3 |
| Bench | 1 | 10 |

Official Box Score Norfolk St. vs William & Mary Second Half Statistics Only December 20, 2019 at Kaplan Arena (Kaplan Arena) - Williamsburg



Norfolk St. 38

| No. | Player | S | Pts | FG | 3FG | FT | OR | DR | TR | PF | Α | ТО | Blk | Stl | Min | +/- |
|-----|-------------------|---|-----|-------|-----|-----|----|----|----|----|---|----|-----|-----|-----|-----|
| 10 | JAMES, LA'DEJA | G | 3 | 1-4 | 1-1 | 0-0 | 0 | 0 | 0 | 0 | 1 | 0 | 1 | 3 | 18 | 7 |
| 11 | FRANKLIN, ARMANI | G | 6 | 1-2 | 1-1 | 3-4 | 2 | 0 | 2 | 2 | 0 | 3 | 0 | 0 | 14 | 4 |
| 12 | HICKS, CHANETTE | G | 10 | 4-5 | 0-0 | 2-4 | 1 | 3 | 4 | 3 | 4 | 3 | 0 | 2 | 18 | 5 |
| 13 | EDMONDS, TA'LIYAH | С | 2 | 1-2 | 0-0 | 0-0 | 3 | 1 | 4 | 0 | 0 | 0 | 0 | 0 | 4 | 1 |
| 15 | ECHOLS, DANA | G | 0 | 0-3 | 0-1 | 0-0 | 0 | 1 | 1 | 1 | 0 | 0 | 0 | 0 | 10 | 0 |
| 25 | JONES, MIKAELA | F | 4 | 2-7 | 0-0 | 0-1 | 0 | 2 | 2 | 3 | 1 | 0 | 1 | 0 | 13 | 8 |
| 30 | DEAS, DE'JANAIRE | F | 0 | 0-0 | 0-0 | 0-0 | 0 | 1 | 1 | 1 | 1 | 1 | 1 | 0 | 5 | 3 |
| 42 | THOMAS, BLAIRE | F | 13 | 5-8 | 3-5 | 0-0 | 1 | 2 | 3 | 1 | 1 | 1 | 0 | 1 | 18 | 7 |
| | TEAM | | 0 | 0-0 | 0-0 | 0-0 | 1 | 1 | 2 | 0 | 0 | 0 | 0 | 0 | 0 | |
| | TOTALS | | 38 | 14-31 | 5-8 | 5-9 | 8 | 11 | 19 | 11 | 8 | 8 | 3 | 6 | 100 | |

Shooting By Period

| Period | FG | FG% | 3FG | 3FG% | FT | FT% |
|----------|-------|-------|------|-------|------|-------|
| 3rd Qtr | 7-15 | 47% | 2-2 | 100% | 4-6 | 67% |
| 4th Qtr | 7-16 | 44% | 3-6 | 50% | 1-3 | 33% |
| 2nd Half | 14-31 | 45% | 5-8 | 63% | 5-9 | 56% |
| Game | 22-58 | 37.9% | 5-14 | 35.7% | 7-14 | 50.0% |

Deadball Rebounds: 2,0 *Last FG Half:* NSU 4th-02:57

William & Mary 31

| No. | Player | S | Pts | FG | 3FG | FT | OR | DR | TR | PF | Α | ТО | Blk | Stl | Min | +/- |
|-----|--------------------|---|-----|-------|-----|------|----|----|----|----|---|----|-----|-----|-----|-----|
| 00 | UNDERWOOD, LIBBY | G | 0 | 0-0 | 0-0 | 0-0 | 0 | 0 | 0 | 0 | 0 | 0 | 0 | 0 | 3 | -5 |
| 01 | WAGNER, SYDNEY | G | 2 | 1-5 | 0-2 | 0-0 | 0 | 1 | 1 | 0 | 1 | 1 | 1 | 0 | 13 | -6 |
| 05 | GILLIAM, CHANIQWA | G | 0 | 0-0 | 0-0 | 0-0 | 0 | 0 | 0 | 2 | 0 | 1 | 0 | 0 | 1 | 3 |
| 10 | HODGSON, EVA | G | 7 | 2-4 | 1-1 | 2-2 | 0 | 1 | 1 | 1 | 3 | 2 | 0 | 0 | 18 | -5 |
| 11 | POLLARD, NYLA | G | 0 | 0-1 | 0-0 | 0-0 | 0 | 3 | 3 | 4 | 2 | 2 | 1 | 0 | 13 | -2 |
| 12 | BIRDSONG, HARPER | G | 0 | 0-0 | 0-0 | 0-0 | 0 | 0 | 0 | 0 | 0 | 0 | 0 | 0 | 0 | 0 |
| 15 | KRAUSE, EMMA | F | 0 | 0-0 | 0-0 | 0-0 | 0 | 0 | 0 | 0 | 0 | 0 | 0 | 0 | 0 | 0 |
| 20 | BELLAMY, BRE | F | 0 | 0-2 | 0-1 | 0-0 | 1 | 2 | 3 | 0 | 1 | 0 | 1 | 1 | 12 | -6 |
| 21 | EICHNER, BAILEY | F | 3 | 0-1 | 0-0 | 3-4 | 0 | 2 | 2 | 0 | 0 | 0 | 0 | 0 | 4 | -1 |
| 25 | ROGERS, GABBY | С | 12 | 6-9 | 0-0 | 0-0 | 1 | 2 | 3 | 0 | 1 | 0 | 0 | 1 | 16 | -6 |
| 30 | REYNOLDS, VICTORIA | F | 7 | 2-4 | 0-0 | 3-4 | 2 | 1 | 3 | 3 | 1 | 1 | 0 | 1 | 20 | -7 |
| | TEAM | | 0 | 0-0 | 0-0 | 0-0 | 1 | 0 | 1 | 0 | 0 | 1 | 0 | 0 | 0 | |
| | TOTALS | | 31 | 11-26 | 1-4 | 8-10 | 5 | 12 | 17 | 10 | 9 | 8 | 3 | 3 | 100 | |
| | | | | | | | | | | | | | | | | |

| Shooting By Period Period | FG | FG% | 3FG | 3FG% | FT | FT% |
|-------------------------------------|-------|-------|------|-------|-------|-------|
| 3rd Qtr | 7-13 | 54% | 1-1 | 100% | 6-8 | 75% |
| 4th Qtr | 4-13 | 31% | 0-3 | 00% | 2-2 | 100% |
| 2nd Half | 11-26 | 42% | 1-4 | 25% | 8-10 | 80% |
| Game | 24-60 | 40.0% | 6-17 | 35.3% | 11-13 | 84.6% |

Deadball Rebounds: 1,0 Last FG Half: W&M 4th-01:53

| Game Notes: | Score | 1st | 2nd | 3rd | 4th | тот | Points from (This Period) | NSU | W&M |
|---|-------|-----|-----|-----|-----|-----|---------------------------|-----|-----|
| Officials: Ken Kelly, Michael Johnson, Danielle Jackson | NSU | 6 | 12 | 20 | 18 | 56 | In the Paint | 16 | 10 |
| Attendance: 463 | W&M | 17 | 17 | 21 | 10 | 65 | Off Turns | 9 | 10 |
| Start Time: 12:06 PM ET | | | | | | | 2nd Chance | 4 | 0 |
| End Time: 01:54 PM ET | | | | | | | Fast Break | 7 | 2 |
| Game Duration: 1:48 | | | | | | | Bench | 2 | 5 |

Official Box Score Norfolk St. vs William & Mary Third Quarter Statistics Only December 20, 2019 at Kaplan Arena (Kaplan Arena) - Williamsburg



Norfolk St. 38

| No. | Player | S | Pts | FG | 3FG | FT | OR | DR | TR | PF | Α | TO | Blk | Stl | Min | +/- |
|-----|-------------------|---|-----|------|-----|-----|----|----|----|----|---|----|-----|-----|-----|-----|
| 10 | JAMES, LA'DEJA | G | 3 | 1-3 | 1-1 | 0-0 | 0 | 0 | 0 | 0 | 1 | 0 | 0 | 2 | 10 | 0 |
| 11 | FRANKLIN, ARMANI | G | 3 | 0-0 | 0-0 | 3-4 | 1 | 0 | 1 | 0 | 0 | 1 | 0 | 0 | 7 | -1 |
| 12 | HICKS, CHANETTE | G | 3 | 1-2 | 0-0 | 1-1 | 1 | 1 | 2 | 2 | 1 | 3 | 0 | 0 | 8 | -3 |
| 25 | JONES, MIKAELA | F | 4 | 2-4 | 0-0 | 0-1 | 0 | 2 | 2 | 3 | 1 | 0 | 0 | 0 | 6 | 2 |
| 42 | THOMAS, BLAIRE | F | 5 | 2-3 | 1-1 | 0-0 | 1 | 0 | 1 | 1 | 1 | 0 | 0 | 1 | 8 | -1 |
| 13 | EDMONDS, TA'LIYAH | С | 2 | 1-1 | 0-0 | 0-0 | 1 | 1 | 2 | 0 | 0 | 0 | 0 | 0 | 2 | -1 |
| 15 | ECHOLS, DANA | G | 0 | 0-2 | 0-0 | 0-0 | 0 | 1 | 1 | 0 | 0 | 0 | 0 | 0 | 6 | -1 |
| 30 | DEAS, DE'JANAIRE | F | 0 | 0-0 | 0-0 | 0-0 | 0 | 0 | 0 | 1 | 1 | 1 | 1 | 0 | 3 | 0 |
| | TEAM | | | | | | 1 | 0 | 1 | 0 | | 0 | | | | |
| | TOTALS | | 20 | 7-15 | 2-2 | 4-6 | 5 | 5 | 10 | 7 | 5 | 5 | 1 | 3 | 50 | |

| Shooting By Period Period | FG | FG% | 3FG | 3FG% | FT | FT% | Deadball Rebounds: 2,0 |
|-------------------------------------|-------|-------|------|-------|------|-------|------------------------|
| 2nd Half | 0-0 | 0% | 0-0 | 0% | 0-0 | 0% | |
| Game | 22-58 | 37.9% | 5-14 | 35.7% | 7-14 | 50.0% | |

William & Mary 31

| No. | Player | S | Pts | FG | 3FG | FT | OR | DR | TR | PF | Α | TO | Blk | Stl | Min | +/- |
|-----|--------------------|---|-----|------|-----|-----|----|----|----|----|---|----|-----|-----|-----|-----|
| 10 | HODGSON, EVA | G | 5 | 1-2 | 1-1 | 2-2 | 0 | 0 | 0 | 1 | 2 | 0 | 0 | 0 | 10 | 1 |
| 11 | POLLARD, NYLA | G | 0 | 0-1 | 0-0 | 0-0 | 0 | 1 | 1 | 2 | 2 | 2 | 1 | 0 | 7 | 0 |
| 20 | BELLAMY, BRE | F | 0 | 0-1 | 0-0 | 0-0 | 1 | 1 | 2 | 0 | 1 | 0 | 0 | 1 | 8 | 0 |
| 25 | ROGERS, GABBY | С | 8 | 4-5 | 0-0 | 0-0 | 0 | 1 | 1 | 0 | 0 | 0 | 0 | 0 | 6 | 2 |
| 30 | REYNOLDS, VICTORIA | F | 3 | 1-2 | 0-0 | 1-2 | 0 | 0 | 0 | 2 | 1 | 0 | 0 | 0 | 10 | 1 |
| 00 | UNDERWOOD, LIBBY | G | 0 | 0-0 | 0-0 | 0-0 | 0 | 0 | 0 | 0 | 0 | 0 | 0 | 0 | 0 | 0 |
| 01 | WAGNER, SYDNEY | G | 2 | 1-1 | 0-0 | 0-0 | 0 | 0 | 0 | 0 | 0 | 0 | 1 | 0 | 4 | -1 |
| 05 | GILLIAM, CHANIQWA | G | 0 | 0-0 | 0-0 | 0-0 | 0 | 0 | 0 | 2 | 0 | 1 | 0 | 0 | 1 | 3 |
| 12 | BIRDSONG, HARPER | G | 0 | 0-0 | 0-0 | 0-0 | 0 | 0 | 0 | 0 | 0 | 0 | 0 | 0 | 0 | 0 |
| 15 | KRAUSE, EMMA | F | 0 | 0-0 | 0-0 | 0-0 | 0 | 0 | 0 | 0 | 0 | 0 | 0 | 0 | 0 | 0 |
| 21 | EICHNER, BAILEY | F | 3 | 0-1 | 0-0 | 3-4 | 0 | 2 | 2 | 0 | 0 | 0 | 0 | 0 | 4 | -1 |
| | TEAM | | | | | | 1 | 0 | 1 | 0 | | 0 | | | | |
| | TOTALS | | 21 | 7-13 | 1-1 | 6-8 | 2 | 5 | 7 | 7 | 6 | 3 | 2 | 1 | 50 | |
| | | | | | | | | | | | | | | | | |

| Shooting By Period Period | FG | FG% | 3FG | 3FG% | FT | FT% |
|-------------------------------------|-------|-------|------|-------|-------|-------|
| 2nd Half | 0-0 | 0% | 0-0 | 0% | 0-0 | 0% |
| Game | 24-60 | 40.0% | 6-17 | 35.3% | 11-13 | 84.6% |

Deadball Rebounds: 1,0

| Game Notes: | Score | 1st | 2nd | 3rd | 4th | TOT | Points from (This Period) | NSU | W&M |
|---|-------|-----|-----|-----|-----|-----|---------------------------|-----|-----|
| Officials: Ken Kelly, Michael Johnson, Danielle Jackson | NSU | 6 | 12 | 20 | 18 | 56 | In the Paint | 10 | 6 |
| Attendance: 463 | W&M | 17 | 17 | 21 | 10 | 65 | Off Turns | 4 | 8 |
| Start Time: 12:06 PM ET | | | | | | | 2nd Chance | 4 | 0 |
| End Time: 01:54 PM ET | | | | | | | Fast Break | 0 | 2 |
| Game Duration: 1:48 | | | | | | | Bench | 2 | 5 |

Official Play-By-Play Norfolk St. vs William & Mary Third Quarter December 20, 2019 at Kaplan Arena (Kaplan Arena) - Williamsburg



Period 3

Starters: Norfolk St.: 10 JAMES, LA'DEJA (G); 11 FRANKLIN, ARMANI (G); 12 HICKS, CHANETTE (G); 25 JONES, MIKAELA (F); 42 THOMAS, BLAIRE (F); William & Mary: 10 HODGSON, EVA (G); 11 POLLARD, NYLA (G); 20 BELLAMY, BRE (F); 25 ROGERS, GABBY (C); 30 REYNOLDS, VICTORIA (F);

| Time | VISITORS: Norfolk St. | Score | Margin | HOME: William & Mary |
|----------------|--|-------|--------|--|
| 10:00 | | | | SUB OUT: WAGNER, SYDNEY |
| 10:00 | | | | SUB IN: BELLAMY, BRE |
| 10:00 | SUB OUT: EDMONDS, TA'LIYAH | | | |
| 10:00 | SUB OUT: ECHOLS, DANA SUB IN: FRANKLIN, ARMANI | | | |
| 10:00 | SUB IN: FRANKLIN, ARIVANI SUB IN: JONES, MIKAELA | | | |
| 09:42 | SUB IN. JOINES, MIRAELA | | | MISSED JUMPER by ROGERS, GABBY |
| 09:38 | REBOUND (DEF) by JONES, MIKAELA | | | MISSED JOWFER BY ROGERS, GADDT |
| 09:12 | MISSED JUMPER by JONES, MIKAELA | | | |
| 09:09 | | | | REBOUND (DEF) by ROGERS, GABBY |
| 09:04 | FOUL (PERSONAL) by JONES, MIKAELA | | | |
| 09:00 | | 36-18 | H 18 | GOOD! LAYUP by ROGERS, GABBY |
| 09:00 | | | | ASSIST by HODGSON, EVA |
| 08:42 | GOOD! LAYUP by THOMAS, BLAIRE | 36-20 | H 16 | |
| 08:42 | ASSIST by JONES, MIKAELA | | | |
| 08:17 | | | | TURNOVER (BADPASS) by POLLARD, NYLA |
| 08:17 | STEAL by JAMES, LA'DEJA | | | |
| 08:17 | | | | FOUL (PERSONAL) by REYNOLDS, VICTORIA |
| 07:57 | GOOD! 3PTR by JAMES, LA'DEJA | 36-23 | H 13 | |
| 07:57 | ASSIST by THOMAS, BLAIRE | | 11.15 | |
| 07:45 | | 38-23 | H 15 | GOOD! JUMPER by ROGERS, GABBY |
| 07:45 | | | | ASSIST by REYNOLDS, VICTORIA |
| 07:39 | | | | |
| 07:39 07:23 | TURNOVER (OFFENSIVE) by HICKS, CHANETTE FOUL (PERSONAL) by JONES, MIKAELA | | | |
| 07:23 | FOOL (FERSONAL) BY JONES, WIRAELA | | | |
| 07:23 | | | | MISSED FT by REYNOLDS, VICTORIA REBOUND (OFF) by TEAM |
| 07:23 | | 39-23 | H 16 | GOOD! FT by REYNOLDS, VICTORIA |
| 07:11 | GOOD! JUMPER by JONES, MIKAELA [PNT] | 39-25 | H 14 | |
| 06:58 | | 0020 | | TURNOVER (LOSTBALL) by POLLARD, NYLA |
| 06:58 | STEAL by JAMES, LA'DEJA | | | · · · · · · · · · · · · · · · · · · · |
| 06:58 | | | | FOUL (PERSONAL) by POLLARD, NYLA |
| 06:50 | | | | FOUL (PERSONAL) by POLLARD, NYLA |
| 06:40 | MISSED JUMPER by THOMAS, BLAIRE | | | |
| 06:37 | | | | REBOUND (DEF) by POLLARD, NYLA |
| 06:26 | | 41-25 | H 16 | GOOD! JUMPER by ROGERS, GABBY |
| 06:26 | | | | ASSIST by POLLARD, NYLA |
| 06:21 | TURNOVER (BADPASS) by HICKS, CHANETTE | | | |
| 06:21 | SUB OUT: FRANKLIN, ARMANI | | | |
| 06:21 | SUB OUT: JONES, MIKAELA | | | |
| 06:21 | SUB IN: ECHOLS, DANA | | | |
| 06:21 | SUB IN: DEAS, DE'JANAIRE | | | |
| 05:48 | | 44-25 | H 19 | GOOD! 3PTR by HODGSON, EVA |
| 05:48 | | | | ASSIST by POLLARD, NYLA |
| 05:26 | TURNOVER (TRAVEL) by DEAS, DE'JANAIRE | | | |
| 05:13 | | | | MISSED LAYUP by POLLARD, NYLA |
| 05:13 05:13 | BLOCK by DEAS, DE'JANAIRE | | | REBOUND (OFF) by TEAM |
| 05:05 | | | | MISSED LAYUP by HODGSON, EVA |
| 05:02 | | | | REBOUND (OFF) by BELLAMY, BRE |
| 05:02 | | | | MISSED LAYUP by REYNOLDS, VICTORIA |
| 04:55 | REBOUND (DEF) by ECHOLS, DANA | | | |
| 04:33 | GOOD! 3PTR by THOMAS, BLAIRE | 44-28 | H 16 | |
| 04:27 | ASSIST by DEAS, DE'JANAIRE | | | |
| 04:05 | | 46-28 | H 18 | GOOD! JUMPER by ROGERS, GABBY |
| 04:05 | | | | ASSIST by BELLAMY, BRE |
| 03:59 | MISSED LAYUP by HICKS, CHANETTE | | | |
| 03:59 | | | | BLOCK by POLLARD, NYLA |
| 03:59 | REBOUND (OFF) by TEAM | | | |
| 03:59 | | | | SUB OUT: BELLAMY, BRE |
| 03:59 | | | | SUB OUT: ROGERS, GABBY |
| 03:59 | | | | SUB IN: WAGNER, SYDNEY |
| 03:59 | | | | SUB IN: EICHNER, BAILEY |
| 03:59 | | | | |
| 03:59 | | | | SUB OUT: POLLARD, NYLA |
| 03:59 | | | | SUB IN: BELLAMY, BRE |
| 03:59 | SUB OUT: THOMAS, BLAIRE | | | |
| 03:59 | SUB IN: JONES, MIKAELA | | | |
| 03:56 | MISSED LAYUP by JONES, MIKAELA | | | |
| 03:56 | | | | REBOUND (DEF) by BELLAMY, BRE |

| Time V | ISITORS: Norfolk St. | Score | Margin | HOME: William & Mary |
|-------------------------------|--|-------|--------|---|
| 03:56 FC | OUL (PERSONAL) by DEAS, DE'JANAIRE | | | |
| 03:37 | | | | MISSED LAYUP by BELLAMY, BRE |
| | EBOUND (DEF) by JONES, MIKAELA | | | |
| | OOD! LAYUP by JONES, MIKAELA | 46-30 | H 16 | |
| | SSIST by HICKS, CHANETTE | | | |
| 03:08 | | | | FOUL (PERSONAL) by REYNOLDS, VICTORIA |
| | JB OUT: DEAS, DE'JANAIRE | | | |
| | JB IN: FRANKLIN, ARMANI | | | |
| | | | | |
| | EBOUND (OFF) by HICKS, CHANETTE OOD! LAYUP by HICKS, CHANETTE | 46-32 | H 14 | |
| 02:41 | | 40-52 | 11.14 | MISSED LAYUP by EICHNER, BAILEY |
| | EBOUND (DEF) by HICKS, CHANETTE | | | |
| | JRNOVER (LOSTBALL) by HICKS, CHANETTE | | | |
| 02:32 | | | | STEAL by BELLAMY, BRE |
| 02:27 | | 48-32 | H 16 | GOOD! LAYUP by REYNOLDS, VICTORIA [FB] |
| 02:27 | | | | ASSIST by HODGSON, EVA |
| | SSED LAYUP by JAMES, LA'DEJA | | | |
| 01:59 | | | | REBOUND (DEF) by EICHNER, BAILEY |
| 01:59 FC | DUL (PERSONAL) by JONES, MIKAELA | | | |
| 01:59 | | | | SUB OUT: BELLAMY, BRE |
| 01:59 | | | | SUB IN: GILLIAM, CHANIQWA |
| 01:59 SI | JB OUT: JONES, MIKAELA | | | |
| 01:59 SI | JB IN: EDMONDS, TA'LIYAH | | | |
| 01:59 | | 49-32 | H 17 | GOOD! FT by EICHNER, BAILEY |
| 01:59 | | 50-32 | H 18 | GOOD! FT by EICHNER, BAILEY |
| 01:46 | | | | FOUL (PERSONAL) by GILLIAM, CHANIQWA |
| | JB OUT: JAMES, LA'DEJA | | | |
| | JB IN: THOMAS, BLAIRE | | | |
| | OOD! FT by HICKS, CHANETTE | 50-33 | H 17 | |
| | JRNOVER (LANEVIOLATION) by FRANKLIN, ARMANI | | | |
| | DUL (TECH) by HICKS, CHANETTE | | | |
| 01:46 | | 51-33 | H 18 | GOOD! FT by HODGSON, EVA |
| 01:46 | | 52-33 | H 19 | GOOD! FT by HODGSON, EVA |
| | | | | |
| | JB IN: JAMES, LA'DEJA | | | |
| 01:29 | | | | TURNOVER (LOSTBALL) by GILLIAM, CHANIQWA |
| 01:29 S ⁻ 01:19 | TEAL by THOMAS, BLAIRE | | | |
| | | | | FOUL (PERSONAL) by GILLIAM, CHANIQWA |
| 01:19 01:19 | | | | SUB OUT: GILLIAM, CHANIQWA SUB IN: POLLARD, NYLA |
| | OOD! FT by FRANKLIN, ARMANI | 52-34 | H 18 | SUD IN. FOLLARD, NYLA |
| | SSED FT by FRANKLIN, ARMANI | 52-54 | | |
| | EBOUND (OFF) by THOMAS, BLAIRE | | | |
| | SSED LAYUP by ECHOLS, DANA | | | |
| 01:09 | | | | BLOCK by WAGNER, SYDNEY |
| | EBOUND (OFF) by FRANKLIN, ARMANI | | | |
| 01:08 | | | | FOUL (PERSONAL) by HODGSON, EVA |
| | OOD! FT by FRANKLIN, ARMANI | 52-35 | H 17 | |
| | OOD! FT by FRANKLIN, ARMANI | 52-36 | H 16 | |
| 00:42 | | 54-36 | H 18 | GOOD! JUMPER by WAGNER, SYDNEY [PNT] |
| 00:26 M | SSED JUMPER by ECHOLS, DANA | | | |
| | EBOUND (OFF) by EDMONDS, TA'LIYAH | | | |
| 00:19 M | SSED JUMPER by JAMES, LA'DEJA | | | |
| 00:19 | | | | REBOUND (DEF) by EICHNER, BAILEY |
| 00:19 FC | DUL (PERSONAL) by THOMAS, BLAIRE | | | |
| 00:19 | | 55-36 | H 19 | GOOD! FT by EICHNER, BAILEY |
| 00:19 | | | | MISSED FT by EICHNER, BAILEY |
| 00:17 R | EBOUND (DEF) by EDMONDS, TA'LIYAH | | | |
| 00:00 G | OOD! LAYUP by EDMONDS, TA'LIYAH | 55-38 | H 17 | |
| 00:00 AS | SSIST by JAMES, LA'DEJA | | | |

Norfolk St. 38, William & Mary 55

| Points from (This Period) | NSU | W&M |
|---------------------------|-----|-----|
| In the Paint | 10 | 6 |
| Off Turns | 4 | 8 |
| 2nd Chance | 4 | 0 |
| Fast Break | 0 | 2 |
| Bench | 2 | 5 |

Official Box Score Norfolk St. vs William & Mary Fourth Quarter Statistics Only December 20, 2019 at Kaplan Arena (Kaplan Arena) - Williamsburg



Norfolk St. 18

| No. | Player | S | Pts | FG | 3FG | FT | OR | DR | TR | PF | Α | TO | Blk | Stl | Min | +/- |
|-----|-------------------|---|-----|------|-----|-----|----|----|----|----|---|----|-----|-----|-----|-----|
| 10 | JAMES, LA'DEJA | G | 0 | 0-1 | 0-0 | 0-0 | 0 | 0 | 0 | 0 | 0 | 0 | 1 | 1 | 8 | 7 |
| 11 | FRANKLIN, ARMANI | G | 3 | 1-2 | 1-1 | 0-0 | 1 | 0 | 1 | 2 | 0 | 2 | 0 | 0 | 7 | 5 |
| 12 | HICKS, CHANETTE | G | 7 | 3-3 | 0-0 | 1-3 | 0 | 2 | 2 | 1 | 3 | 0 | 0 | 2 | 10 | 8 |
| 25 | JONES, MIKAELA | F | 0 | 0-3 | 0-0 | 0-0 | 0 | 0 | 0 | 0 | 0 | 0 | 1 | 0 | 7 | 6 |
| 42 | THOMAS, BLAIRE | F | 8 | 3-5 | 2-4 | 0-0 | 0 | 2 | 2 | 0 | 0 | 1 | 0 | 0 | 10 | 8 |
| 13 | EDMONDS, TA'LIYAH | С | 0 | 0-1 | 0-0 | 0-0 | 2 | 0 | 2 | 0 | 0 | 0 | 0 | 0 | 2 | 2 |
| 15 | ECHOLS, DANA | G | 0 | 0-1 | 0-1 | 0-0 | 0 | 0 | 0 | 1 | 0 | 0 | 0 | 0 | 4 | 1 |
| 30 | DEAS, DE'JANAIRE | F | 0 | 0-0 | 0-0 | 0-0 | 0 | 1 | 1 | 0 | 0 | 0 | 0 | 0 | 2 | 3 |
| | TEAM | | | | | | 0 | 1 | 1 | 0 | | 0 | | | | |
| | TOTALS | | 18 | 7-16 | 3-6 | 1-3 | 3 | 6 | 9 | 4 | 3 | 3 | 2 | 3 | 50 | |
| | | | | | | | | | | | | | | | | |

| Shooting By Period Period | FG | FG% | 3FG | 3FG% | FT | FT% | Deadball Rebounds: 2,0 |
|------------------------------|-------|-------|------|-------|------|-------|------------------------|
| Game | 22-58 | 37.9% | 5-14 | 35.7% | 7-14 | 50.0% | |

William & Mary 10

| No. | Player | S | Pts | FG | 3FG | FT | OR | DR | TR | PF | Α | TO | Blk | Stl | Min | +/- |
|-----|--------------------|---|-----|------|-----|-----|----|----|----|----|---|----|-----|-----|-----|-----|
| 10 | HODGSON, EVA | G | 2 | 1-2 | 0-0 | 0-0 | 0 | 1 | 1 | 0 | 1 | 2 | 0 | 0 | 8 | -6 |
| 11 | POLLARD, NYLA | G | 0 | 0-0 | 0-0 | 0-0 | 0 | 2 | 2 | 2 | 0 | 0 | 0 | 0 | 6 | -2 |
| 20 | BELLAMY, BRE | F | 0 | 0-1 | 0-1 | 0-0 | 0 | 1 | 1 | 0 | 0 | 0 | 1 | 0 | 4 | -6 |
| 25 | ROGERS, GABBY | С | 4 | 2-4 | 0-0 | 0-0 | 1 | 1 | 2 | 0 | 1 | 0 | 0 | 1 | 10 | -8 |
| 30 | REYNOLDS, VICTORIA | F | 4 | 1-2 | 0-0 | 2-2 | 2 | 1 | 3 | 1 | 0 | 1 | 0 | 1 | 10 | -8 |
| 00 | UNDERWOOD, LIBBY | G | 0 | 0-0 | 0-0 | 0-0 | 0 | 0 | 0 | 0 | 0 | 0 | 0 | 0 | 3 | -5 |
| 01 | WAGNER, SYDNEY | G | 0 | 0-4 | 0-2 | 0-0 | 0 | 1 | 1 | 0 | 1 | 1 | 0 | 0 | 9 | -5 |
| 05 | GILLIAM, CHANIQWA | G | 0 | 0-0 | 0-0 | 0-0 | 0 | 0 | 0 | 0 | 0 | 0 | 0 | 0 | 0 | 0 |
| 12 | BIRDSONG, HARPER | G | 0 | 0-0 | 0-0 | 0-0 | 0 | 0 | 0 | 0 | 0 | 0 | 0 | 0 | 0 | 0 |
| 15 | KRAUSE, EMMA | F | 0 | 0-0 | 0-0 | 0-0 | 0 | 0 | 0 | 0 | 0 | 0 | 0 | 0 | 0 | 0 |
| 21 | EICHNER, BAILEY | F | 0 | 0-0 | 0-0 | 0-0 | 0 | 0 | 0 | 0 | 0 | 0 | 0 | 0 | 0 | 0 |
| | TEAM | | | | | | 0 | 0 | 0 | 0 | | 1 | | | | |
| | TOTALS | | 10 | 4-13 | 0-3 | 2-2 | 3 | 7 | 10 | 3 | 3 | 5 | 1 | 2 | 50 | |
| | | | | | | | | | | | | | | | | |

| Shooting By Period Period | FG | FG% | 3FG | 3FG% | FT | FT% | Deadball Rebounds: 1,0 |
|-------------------------------------|-------|-------|------|-------|-------|-------|------------------------|
| Game | 24-60 | 40.0% | 6-17 | 35.3% | 11-13 | 84.6% | |

| Game Notes: | Score | 1st | 2nd | 3rd | 4th | TOT | Points from (This Period) | NSU | W&M |
|---|-------|-----|-----|-----|-----|-----|---------------------------|-----|-----|
| Officials: Ken Kelly, Michael Johnson, Danielle Jackson | NSU | 6 | 12 | 20 | 18 | 56 | In the Paint | 6 | 4 |
| Attendance: 463 | W&M | 17 | 17 | 21 | 10 | 65 | Off Turns | 5 | 2 |
| Start Time: 12:06 PM ET | | | | | | | 2nd Chance | 0 | 0 |
| End Time: 01:54 PM ET | | | | | | | Fast Break | 7 | 0 |
| Game Duration: 1:48 | | | | | | | Bench | 0 | 0 |

Official Play-By-Play Norfolk St. vs William & Mary Fourth Quarter December 20, 2019 at Kaplan Arena (Kaplan Arena) - Williamsburg



Period 4

Starters: Norfolk St.: 10 JAMES,LA'DEJA (G); 11 FRANKLIN,ARMANI (G); 12 HICKS,CHANETTE (G); 25 JONES,MIKAELA (F); 42 THOMAS,BLAIRE (F); William & Mary: 10 HODGSON,EVA (G); 11 POLLARD,NYLA (G); 20 BELLAMY,BRE (F); 25 ROGERS,GABBY (C); 30 REYNOLDS,VICTORIA (F);

| Time | VISITORS: Norfolk St. | Score | Margin | HOME: William & Mary |
|---|--|-------|--------|---|
| 10:00 | | | | SUB OUT: HODGSON, EVA |
| 10:00 | | | | SUB OUT: EICHNER, BAILEY |
| 10:00 | | | | SUB IN: UNDERWOOD, LIBBY |
| 10:00 | | | | SUB IN: ROGERS, GABBY |
| 10:00 | SUB OUT: ECHOLS, DANA | | | |
| 10:00 | | | | |
| 09:48 09:44 | MISSED JUMPER by FRANKLIN, ARMANI | | | |
| 09:44 | REBOUND (OFF) by EDMONDS, TA'LIYAH MISSED LAYUP by EDMONDS, TA'LIYAH | | | |
| 09:39 | MISSED LATOF BY EDMONDS, TALITAN | | | REBOUND (DEF) by REYNOLDS, VICTORIA |
| 09:16 | | | | MISSED JUMPER by WAGNER, SYDNEY |
| 09:13 | | | | REBOUND (OFF) by REYNOLDS, VICTORIA |
| 09:12 | | | | TURNOVER (LOSTBALL) by REYNOLDS, VICTORIA |
| 09:12 | STEAL by HICKS, CHANETTE | | | |
| 09:06 | GOOD! LAYUP by HICKS, CHANETTE [FB] | 55-40 | H 15 | |
| 08:53 | FOUL (PERSONAL) by FRANKLIN, ARMANI | | | |
| 08:53 | | 56-40 | H 16 | GOOD! FT by REYNOLDS, VICTORIA |
| 08:53 | | 57-40 | H 17 | GOOD! FT by REYNOLDS, VICTORIA |
| 08:38 | GOOD! JUMPER by THOMAS, BLAIRE | 57-42 | H 15 | |
| 08:25 | | | | MISSED LAYUP by WAGNER, SYDNEY |
| 08:22 | REBOUND (DEF) by THOMAS, BLAIRE | | | |
| 08:20 | | | | FOUL (PERSONAL) by POLLARD, NYLA |
| 08:20 | | | | SUB OUT: WAGNER, SYDNEY |
| 08:20 | | | | SUB IN: HODGSON, EVA |
| 08:20 | SUB OUT: EDMONDS, TA'LIYAH | | | |
| 08:20 | SUB IN: JONES, MIKAELA | | | |
| 08:20 | MISSED FT by HICKS, CHANETTE | | | |
| 08:20 | REBOUND (OFF) by TEAM | | | |
| 08:20 | MISSED FT by HICKS, CHANETTE | | | |
| 08:19 | | | | REBOUND (DEF) by POLLARD, NYLA |
| 07:55 | | | | MISSED LAYUP by REYNOLDS, VICTORIA |
| 07:55 | BLOCK by JONES, MIKAELA | | | |
| 07:50 | REBOUND (DEF) by HICKS, CHANETTE | | | |
| 07:50 | | | | FOUL (PERSONAL) by POLLARD, NYLA |
| 07:43 | GOOD! 3PTR by FRANKLIN, ARMANI | 57-45 | H 12 | |
| 07:43 | ASSIST by HICKS, CHANETTE | | | |
| 07:23 | | | | MISSED JUMPER by HODGSON, EVA |
| 07:22 | REBOUND (DEF) by TEAM | | | |
| 07:22 | | | | SUB OUT: UNDERWOOD, LIBBY |
| 07:22 | | | | SUB OUT: POLLARD, NYLA |
| 07:22 | | | | SUB IN: WAGNER, SYDNEY |
| 07:22 | | | | SUB IN: BELLAMY, BRE |
| 07:05 | MISSED JUMPER by JONES, MIKAELA | | | |
| 07:00 | REBOUND (OFF) by FRANKLIN, ARMANI | | | |
| 06:58 | TURNOVER (LOSTBALL) by FRANKLIN, ARMANI | | | |
| 06:58 | | | | STEAL by REYNOLDS, VICTORIA |
| 06:46 | | | | TURNOVER (BADPASS) by HODGSON, EVA |
| 06:46 | STEAL by JAMES, LA'DEJA | | | |
| 06:40 | TURNOVER (TRAVEL) by FRANKLIN, ARMANI | | | |
| 06:40 | SUB OUT: JAMES, LA'DEJA | | | |
| 06:40 | SUB IN: ECHOLS, DANA | | | |
| 06:16 | | 59-45 | H 14 | GOOD! JUMPER by ROGERS, GABBY |
| 06:16 | | | | ASSIST by HODGSON, EVA |
| 06:15 | | | | TIMEOUT 30SEC |
| 06:15 | SUB OUT: FRANKLIN, ARMANI | | | |
| 06:15 | SUB IN: DEAS, DE'JANAIRE | | | |
| 05:52 05:52 | MISSED LAYUP by JONES, MIKAELA | | | |
| 05:52 | | | | BLOCK by BELLAMY, BRE REBOUND (DEF) by ROGERS, GABBY |
| 05:46 | | G1 AF | Н 16 | |
| 05:24 | | 61-45 | H 16 | GOOD! JUMPER by ROGERS, GABBY ASSIST by WAGNER, SYDNEY |
| 05:17 | GOOD! JUMPER by HICKS, CHANETTE [FB/PNT] | 61-47 | H 14 | AGGIGT BY WAGNEN, STENET |
| 00.17 | GOOD: JOINF LIX BY THORS, OFAMETTE [FD/FINT] | 01-47 | 11 14 | MISSED JUMPER by ROGERS, GABBY |
| | | | | |
| 05:02 | REBOLIND (DEE) by DEAS DELIANAIDE | | | |
| 05:02 04:59 | REBOUND (DEF) by DEAS, DE'JANAIRE | £1 E0 | H 11 | |
| 05:02 04:59 04:43 | GOOD! 3PTR by THOMAS, BLAIRE | 61-50 | H 11 | |
| 05:02 04:59 04:43 04:43 | GOOD! 3PTR by THOMAS, BLAIRE ASSIST by HICKS, CHANETTE | 61-50 | H 11 | |
| 05:02 04:59 04:43 04:43 04:42 | GOOD! 3PTR by THOMAS, BLAIRE ASSIST by HICKS, CHANETTE TIMEOUT 30SEC | 61-50 | H 11 | |
| 05:02 04:59 04:43 04:43 | GOOD! 3PTR by THOMAS, BLAIRE ASSIST by HICKS, CHANETTE | 61-50 | H 11 | |

| Time | VISITORS: Norfolk St. | Score | Margin | HOME: William & Mary |
|----------------|---------------------------------------|-------|--------|---------------------------------------|
| 04:16 | REBOUND (DEF) by THOMAS, BLAIRE | | | |
| 04:07 | MISSED 3PTR by ECHOLS, DANA | | | |
| 04:02 | | | | REBOUND (DEF) by BELLAMY, BRE |
| 03:33 | | | | TURNOVER (SHOTCLOCK) by TEAM |
| 03:33 | SUB OUT: ECHOLS, DANA | | | |
| 03:33 | SUB IN: FRANKLIN, ARMANI | | | |
| 03:18 | GOOD! 3PTR by THOMAS, BLAIRE | 61-53 | H 8 | |
| 03:18 | ASSIST by HICKS, CHANETTE | | | |
| 03:04 | | | | MISSED 3PTR by BELLAMY, BRE |
| 02:59 | | | | REBOUND (OFF) by ROGERS, GABBY |
| 02:59 | | | | MISSED LAYUP by ROGERS, GABBY |
| 02:59 | BLOCK by JAMES, LA'DEJA | | | |
| 02:57 | REBOUND (DEF) by HICKS, CHANETTE | | | |
| 02:57 | GOOD! LAYUP by HICKS, CHANETTE [FB] | 61-55 | H 6 | |
| 02:57 | | | | FOUL (PERSONAL) by REYNOLDS, VICTORIA |
| 02:57 | | | | SUB OUT: BELLAMY, BRE |
| 02:57 | | | | SUB IN: POLLARD, NYLA |
| 02:57 | GOOD! FT by HICKS, CHANETTE [FB] | 61-56 | H 5 | |
| 02:33 | | 63-56 | H 7 | GOOD! LAYUP by HODGSON, EVA |
| 02:33 | | | | ASSIST by ROGERS, GABBY |
| 02:22 02:18 | MISSED LAYUP by JONES, MIKAELA | | | REBOUND (DEF) by WAGNER, SYDNEY |
| 02.18 | | | | MISSED 3PTR by WAGNER, SYDNEY |
| 01:53 | | 65-56 | H 9 | GOOD! LAYUP by REYNOLDS, VICTORIA |
| 01:53 | | 05-50 | 113 | REBOUND (OFF) by REYNOLDS, VICTORIA |
| 01:33 | TURNOVER (LOSTBALL) by THOMAS, BLAIRE | | | |
| 01:33 | TORNOVER (LOOTBALE) BY THOMPAO, BEAME | | | STEAL by ROGERS, GABBY |
| 01:30 | FOUL (PERSONAL) by HICKS, CHANETTE | | | |
| 01:27 | TIMEOUT 30SEC | | | |
| 00:58 | | | | TURNOVER (LOSTBALL) by WAGNER, SYDNEY |
| 00:58 | STEAL by HICKS, CHANETTE | | | |
| 00:53 | MISSED LAYUP by JAMES, LA'DEJA | | | |
| 00:51 | | | | REBOUND (DEF) by POLLARD, NYLA |
| 00:51 | | | | TIMEOUT 30SEC |
| 00:51 | SUB OUT: JONES, MIKAELA | | | |
| 00:51 | SUB IN: EDMONDS, TA'LIYAH | | | |
| 00:46 | | | | TURNOVER (BADPASS) by HODGSON, EVA |
| 00:33 | MISSED 3PTR by THOMAS, BLAIRE | | | |
| 00:30 | REBOUND (OFF) by EDMONDS, TA'LIYAH | | | |
| 00:26 | MISSED 3PTR by THOMAS, BLAIRE | | | |
| 00:23 | | | | REBOUND (DEF) by HODGSON, EVA |
| 00:23 | FOUL (PERSONAL) by FRANKLIN, ARMANI | | | |
| 00:23 | | | | TIMEOUT 30SEC |
| 00:23 | SUB OUT: EDMONDS, TA'LIYAH | | | |
| 00:23 | SUB IN: ECHOLS, DANA | | | |
| 00:10 | FOUL (PERSONAL) by ECHOLS, DANA | | | |

Norfolk St. 56, William & Mary 65

| Points from (This Period) | NSU | W&M |
|---------------------------|-----|-----|
| In the Paint | 6 | 4 |
| Off Turns | 5 | 2 |
| 2nd Chance | 0 | 0 |
| Fast Break | 7 | 0 |
| Bench | 0 | 0 |

Official Scoring/Possession Reference Chart Norfolk St. vs William & Mary Period 1 December 20, 2019 at Kaplan Arena (Kaplan Arena) - Williamsburg



Period 1

Starters: Norfolk St.: 10 JAMES, LA'DEJA (G); 11 FRANKLIN, ARMANI (G); 12 HICKS, CHANETTE (G); 25 JONES, MIKAELA (F); 42 THOMAS, BLAIRE (F); William & Mary: 10 HODGSON, EVA (G); 11 POLLARD, NYLA (G); 20 BELLAMY, BRE (F); 25 ROGERS, GABBY (C); 30 REYNOLDS, VICTORIA (F);

| Time | VISITORS: Norfolk St. | Score | Margin | HOME: William & Mary |
|-------|--------------------------------------|-------|--------|--|
| 08:21 | | 1-0 | H 1 | GOOD! FT by POLLARD, NYLA |
| 08:21 | | 2-0 | H 2 | GOOD! FT by POLLARD, NYLA |
| 07:52 | GOOD! LAYUP by JAMES, LA'DEJA [FB] | 2-2 | Т | |
| 07:17 | | 4-2 | H 2 | GOOD! LAYUP by REYNOLDS, VICTORIA [FB] |
| 06:50 | | 6-2 | H 4 | GOOD! LAYUP by HODGSON, EVA [FB] |
| 05:20 | GOOD! LAYUP by JONES, MIKAELA | 6-4 | H 2 | |
| 04:14 | | 9-4 | H 5 | GOOD! 3PTR by HODGSON, EVA |
| 02:00 | | 11-4 | H 7 | GOOD! LAYUP by HODGSON, EVA [FB] |
| 01:43 | | 14-4 | H 10 | GOOD! 3PTR by POLLARD, NYLA |
| 00:51 | GOOD! JUMPER by HICKS, CHANETTE [FB] | 14-6 | H 8 | |
| 00:03 | | 17-6 | H 11 | GOOD! 3PTR by BIRDSONG, HARPER |

Norfolk St. 6, William & Mary 17

Official Scoring/Possession Reference Chart Norfolk St. vs William & Mary Period 2 December 20, 2019 at Kaplan Arena (Kaplan Arena) - Williamsburg



Period 2

Starters: Norfolk St.: 10 JAMES, LA'DEJA (G); 11 FRANKLIN, ARMANI (G); 12 HICKS, CHANETTE (G); 25 JONES, MIKAELA (F); 42 THOMAS, BLAIRE (F); William & Mary: 10 HODGSON, EVA (G); 11 POLLARD, NYLA (G); 20 BELLAMY, BRE (F); 25 ROGERS, GABBY (C); 30 REYNOLDS, VICTORIA (F);

| Time | VISITORS: Norfolk St. | Score | Margin | HOME: William & Mary |
|-------|--------------------------------------|-------|--------|----------------------------------|
| 08:35 | | 19-6 | H 13 | GOOD! JUMPER by WAGNER, SYDNEY |
| 08:25 | GOOD! LAYUP by JONES, MIKAELA [PNT] | 19-8 | H 11 | |
| 05:59 | GOOD! FT by DEAS, DE'JANAIRE | 19-9 | H 10 | |
| 05:49 | | 21-9 | H 12 | GOOD! LAYUP by GILLIAM, CHANIQWA |
| 05:22 | | 23-9 | H 14 | GOOD! LAYUP by HODGSON, EVA |
| 03:52 | GOOD! JUMPER by HICKS, CHANETTE [FB] | 23-11 | H 12 | |
| 03:42 | | 26-11 | H 15 | GOOD! 3PTR by KRAUSE, EMMA |
| 03:32 | GOOD! LAYUP by JAMES, LA'DEJA [FB] | 26-13 | H 13 | |
| 03:08 | GOOD! FT by JAMES, LA'DEJA [FB] | 26-14 | H 12 | |
| 02:10 | GOOD! LAYUP by HICKS, CHANETTE | 26-16 | H 10 | |
| 02:00 | | 29-16 | H 13 | GOOD! 3PTR by WAGNER, SYDNEY |
| 01:27 | | 31-16 | H 15 | GOOD! LAYUP by HODGSON, EVA [FB] |
| 01:27 | | 32-16 | H 16 | GOOD! FT by HODGSON, EVA [FB] |
| 01:09 | GOOD! LAYUP by JAMES, LA'DEJA [PNT] | 32-18 | H 14 | |
| 00:33 | | 34-18 | H 16 | GOOD! LAYUP by ROGERS, GABBY |

Norfolk St. 18, William & Mary 34

Official Scoring/Possession Reference Chart Norfolk St. vs William & Mary Period 3 December 20, 2019 at Kaplan Arena (Kaplan Arena) - Williamsburg



Period 3

Starters: Norfolk St.: 10 JAMES, LA'DEJA (G); 11 FRANKLIN, ARMANI (G); 12 HICKS, CHANETTE (G); 25 JONES, MIKAELA (F); 42 THOMAS, BLAIRE (F); William & Mary: 10 HODGSON, EVA (G); 11 POLLARD, NYLA (G); 20 BELLAMY, BRE (F); 25 ROGERS, GABBY (C); 30 REYNOLDS, VICTORIA (F);

| Time | VISITORS: Norfolk St. | Score | Margin | HOME: William & Mary |
|-------|--------------------------------------|-------|--------|--|
| 09:00 | | 36-18 | H 18 | GOOD! LAYUP by ROGERS, GABBY |
| 08:42 | GOOD! LAYUP by THOMAS, BLAIRE | 36-20 | H 16 | |
| 07:57 | GOOD! 3PTR by JAMES, LA'DEJA | 36-23 | H 13 | |
| 07:45 | | 38-23 | H 15 | GOOD! JUMPER by ROGERS, GABBY |
| 07:23 | | 39-23 | H 16 | GOOD! FT by REYNOLDS, VICTORIA |
| 07:11 | GOOD! JUMPER by JONES, MIKAELA [PNT] | 39-25 | H 14 | |
| 06:26 | | 41-25 | H 16 | GOOD! JUMPER by ROGERS, GABBY |
| 05:48 | | 44-25 | H 19 | GOOD! 3PTR by HODGSON, EVA |
| 04:27 | GOOD! 3PTR by THOMAS, BLAIRE | 44-28 | H 16 | |
| 04:05 | | 46-28 | H 18 | GOOD! JUMPER by ROGERS, GABBY |
| 03:08 | GOOD! LAYUP by JONES, MIKAELA | 46-30 | H 16 | |
| 03:03 | GOOD! LAYUP by HICKS, CHANETTE | 46-32 | H 14 | |
| 02:27 | | 48-32 | H 16 | GOOD! LAYUP by REYNOLDS, VICTORIA [FB] |
| 01:59 | | 49-32 | H 17 | GOOD! FT by EICHNER, BAILEY |
| 01:59 | | 50-32 | H 18 | GOOD! FT by EICHNER, BAILEY |
| 01:46 | GOOD! FT by HICKS, CHANETTE | 50-33 | H 17 | |
| 01:46 | | 51-33 | H 18 | GOOD! FT by HODGSON, EVA |
| 01:46 | | 52-33 | H 19 | GOOD! FT by HODGSON, EVA |
| 01:19 | GOOD! FT by FRANKLIN, ARMANI | 52-34 | H 18 | |
| 01:08 | GOOD! FT by FRANKLIN, ARMANI | 52-35 | H 17 | |
| 01:08 | GOOD! FT by FRANKLIN, ARMANI | 52-36 | H 16 | |
| 00:42 | | 54-36 | H 18 | GOOD! JUMPER by WAGNER, SYDNEY [PNT] |
| 00:19 | | 55-36 | H 19 | GOOD! FT by EICHNER, BAILEY |
| 00:00 | GOOD! LAYUP by EDMONDS, TA'LIYAH | 55-38 | H 17 | |
| | | | | |

Norfolk St. 38, William & Mary 55

Official Scoring/Possession Reference Chart Norfolk St. vs William & Mary Period 4 December 20, 2019 at Kaplan Arena (Kaplan Arena) - Williamsburg



Period 4

Starters: Norfolk St.: 10 JAMES,LA'DEJA (G); 11 FRANKLIN,ARMANI (G); 12 HICKS,CHANETTE (G); 25 JONES,MIKAELA (F); 42 THOMAS,BLAIRE (F); William & Mary: 10 HODGSON,EVA (G); 11 POLLARD,NYLA (G); 20 BELLAMY,BRE (F); 25 ROGERS,GABBY (C); 30 REYNOLDS,VICTORIA (F);

| Time | VISITORS: Norfolk St. | Score | Margin | HOME: William & Mary |
|-------|--|-------|--------|-----------------------------------|
| 09:06 | GOOD! LAYUP by HICKS, CHANETTE [FB] | 55-40 | H 15 | |
| 08:53 | | 56-40 | H 16 | GOOD! FT by REYNOLDS, VICTORIA |
| 08:53 | | 57-40 | H 17 | GOOD! FT by REYNOLDS, VICTORIA |
| 08:38 | GOOD! JUMPER by THOMAS, BLAIRE | 57-42 | H 15 | |
| 07:43 | GOOD! 3PTR by FRANKLIN, ARMANI | 57-45 | H 12 | |
| 06:16 | | 59-45 | H 14 | GOOD! JUMPER by ROGERS, GABBY |
| 05:24 | | 61-45 | H 16 | GOOD! JUMPER by ROGERS, GABBY |
| 05:17 | GOOD! JUMPER by HICKS, CHANETTE [FB/PNT] | 61-47 | H 14 | |
| 04:43 | GOOD! 3PTR by THOMAS, BLAIRE | 61-50 | H 11 | |
| 03:18 | GOOD! 3PTR by THOMAS, BLAIRE | 61-53 | H 8 | |
| 02:57 | GOOD! LAYUP by HICKS, CHANETTE [FB] | 61-55 | H 6 | |
| 02:57 | GOOD! FT by HICKS, CHANETTE [FB] | 61-56 | H 5 | |
| 02:33 | | 63-56 | Η7 | GOOD! LAYUP by HODGSON, EVA |
| 01:53 | | 65-56 | H 9 | GOOD! LAYUP by REYNOLDS, VICTORIA |

Norfolk St. 56, William & Mary 65

Official Substitutions Log Norfolk St. vs William & Mary Period 1 December 20, 2019 at Kaplan Arena (Kaplan Arena) - Williamsburg



| VISITORS: Norfolk St. | Time | Score | HOME: William & Mary |
|------------------------------|-------|-------|---------------------------|
| 10 JAMES,LA'DEJA | | | 10 HODGSON, EVA |
| 11 FRANKLIN, ARMANI | | | 11 POLLARD,NYLA |
| 12 HICKS, CHANETTE | | | 20 BELLAMY, BRE |
| 25 JONES,MIKAELA | | | 25 ROGERS, GABBY |
| 42 THOMAS, BLAIRE | | | 30 REYNOLDS, VICTORIA |
| | 06:18 | 2-6 | SUB OUT: ROGERS, GABBY |
| | 06:18 | | SUB IN: EICHNER, BAILEY |
| SUB OUT: 11 FRANKLIN, ARMANI | 06:18 | | |
| SUB IN: 15 ECHOLS, DANA | 06:18 | | |
| SUB OUT: 42 THOMAS, BLAIRE | 05:31 | 2-6 | |
| SUB IN: 30 DEAS, DE'JANAIRE | 05:31 | | |
| | 04:54 | 4-6 | SUB OUT: BELLAMY, BRE |
| | 04:54 | | SUB IN: WAGNER, SYDNEY |
| SUB OUT: 30 DEAS, DE'JANAIRE | 03:31 | 4-9 | |
| SUB IN: 42 THOMAS, BLAIRE | 03:31 | | |
| | 02:28 | 4-9 | SUB OUT: EICHNER, BAILEY |
| | 02:28 | | SUB IN: ROGERS, GABBY |
| SUB OUT: 25 JONES, MIKAELA | 02:28 | | |
| SUB IN: 13 EDMONDS, TA'LIYAH | 02:28 | | |
| SUB OUT: 15 ECHOLS, DANA | 01:56 | 4-11 | |
| SUB IN: 11 FRANKLIN, ARMANI | 01:56 | | |
| | 00:21 | 6-14 | SUB OUT: HODGSON, EVA |
| | 00:21 | | SUB OUT: POLLARD,NYLA |
| | 00:21 | | SUB IN: GILLIAM, CHANIQWA |
| | 00:21 | | SUB IN: BIRDSONG, HARPER |

Norfolk St. 6, William & Mary 17

Official Substitutions Log Norfolk St. vs William & Mary Period 2 December 20, 2019 at Kaplan Arena (Kaplan Arena) - Williamsburg



| VISITORS: Norfolk St. | Time | Score | HOME: William & Mary |
|-------------------------------|-------|-------|-----------------------------|
| 10 JAMES,LA'DEJA | | | 10 HODGSON, EVA |
| 11 FRANKLIN, ARMANI | | | 11 POLLARD,NYLA |
| 12 HICKS, CHANETTE | | | 20 BELLAMY, BRE |
| 25 JONES,MIKAELA | | | 25 ROGERS, GABBY |
| 2 THOMAS, BLAIRE | | | 30 REYNOLDS, VICTORIA |
| | 10:00 | - | SUB OUT: REYNOLDS, VICTORIA |
| | 10:00 | | SUB IN: BELLAMY, BRE |
| SUB OUT: 13 EDMONDS, TA'LIYAH | 10:00 | | |
| SUB OUT: 42 THOMAS, BLAIRE | 10:00 | | |
| SUB IN: 15 ECHOLS, DANA | 10:00 | | |
| SUB IN: 25 JONES, MIKAELA | 10:00 | | |
| SUB OUT: 11 FRANKLIN, ARMANI | 09:07 | - | |
| SUB IN: 30 DEAS, DE'JANAIRE | 09:07 | | |
| | 06:22 | 8-19 | SUB OUT: WAGNER, SYDNEY |
| | 06:22 | | SUB OUT: BIRDSONG, HARPER |
| | 06:22 | | SUB OUT: BELLAMY, BRE |
| | 06:22 | | SUB OUT: ROGERS, GABBY |
| | 06:22 | | SUB IN: HODGSON, EVA |
| | 06:22 | | SUB IN: POLLARD,NYLA |
| | 06:22 | | SUB IN: EICHNER, BAILEY |
| | 06:22 | | SUB IN: REYNOLDS, VICTORIA |
| SUB OUT: 25 JONES, MIKAELA | 06:22 | | |
| SUB IN: 42 THOMAS, BLAIRE | 06:22 | | |
| | 05:59 | 8-19 | SUB OUT: EICHNER, BAILEY |
| | 05:59 | | SUB IN: KRAUSE,EMMA |
| SUB OUT: 15 ECHOLS, DANA | 05:00 | 9-23 | |
| SUB OUT: 30 DEAS, DE'JANAIRE | 05:00 | | |
| SUB IN: 11 FRANKLIN, ARMANI | 05:00 | | |
| SUB IN: 25 JONES, MIKAELA | 05:00 | | |
| SUB OUT: 11 FRANKLIN, ARMANI | 04:17 | 9-23 | |
| SUB IN: 15 ECHOLS, DANA | 04:17 | | |
| | 03:08 | 13-26 | SUB OUT: GILLIAM, CHANIQWA |
| | 03:08 | | SUB OUT: KRAUSE,EMMA |
| | 03:08 | | SUB IN: WAGNER, SYDNEY |
| | 03:08 | | SUB IN: ROGERS, GABBY |
| SUB OUT: 25 JONES, MIKAELA | 02:39 | 14-26 | |
| SUB IN: 13 EDMONDS.TA'LIYAH | 02:39 | | |

Norfolk St. 18, William & Mary 34

Official Substitutions Log Norfolk St. vs William & Mary Period 3 December 20, 2019 at Kaplan Arena (Kaplan Arena) - Williamsburg



| VISITORS: Norfolk St. | Time | Score | HOME: William & Mary |
|-------------------------------|-------|-------|----------------------------|
| 10 JAMES,LA'DEJA | | | 10 HODGSON, EVA |
| 11 FRANKLIN, ARMANI | | | 11 POLLARD, NYLA |
| 12 HICKS, CHANETTE | | | 20 BELLAMY, BRE |
| 25 JONES,MIKAELA | | | 25 ROGERS, GABBY |
| 42 THOMAS, BLAIRE | | | 30 REYNOLDS, VICTORIA |
| | 10:00 | - | SUB OUT: WAGNER, SYDNEY |
| | 10:00 | | SUB IN: BELLAMY, BRE |
| SUB OUT: 13 EDMONDS, TA'LIYAH | 10:00 | | |
| SUB OUT: 15 ECHOLS, DANA | 10:00 | | |
| SUB IN: 11 FRANKLIN, ARMANI | 10:00 | | |
| SUB IN: 25 JONES, MIKAELA | 10:00 | | |
| SUB OUT: 11 FRANKLIN, ARMANI | 06:21 | 25-41 | |
| SUB OUT: 25 JONES, MIKAELA | 06:21 | | |
| SUB IN: 15 ECHOLS, DANA | 06:21 | | |
| SUB IN: 30 DEAS, DE'JANAIRE | 06:21 | | |
| | 03:59 | 28-46 | SUB OUT: BELLAMY, BRE |
| | 03:59 | | SUB OUT: ROGERS, GABBY |
| | 03:59 | | SUB IN: WAGNER, SYDNEY |
| | 03:59 | | SUB IN: EICHNER, BAILEY |
| | 03:59 | | SUB OUT: POLLARD, NYLA |
| | 03:59 | | SUB IN: BELLAMY, BRE |
| SUB OUT: 42 THOMAS, BLAIRE | 03:59 | | |
| SUB IN: 25 JONES, MIKAELA | 03:59 | | |
| SUB OUT: 30 DEAS, DE'JANAIRE | 03:08 | 30-46 | |
| SUB IN: 11 FRANKLIN, ARMANI | 03:08 | | |
| | 01:59 | 32-48 | SUB OUT: BELLAMY, BRE |
| | 01:59 | | SUB IN: GILLIAM, CHANIQWA |
| SUB OUT: 25 JONES, MIKAELA | 01:59 | | |
| SUB IN: 13 EDMONDS, TA'LIYAH | 01:59 | | |
| SUB OUT: 10 JAMES,LA'DEJA | 01:46 | 32-50 | |
| SUB IN: 42 THOMAS, BLAIRE | 01:46 | | |
| SUB OUT: 12 HICKS, CHANETTE | 01:46 | | |
| SUB IN: 10 JAMES, LA'DEJA | 01:46 | | |
| | 01:19 | 33-52 | SUB OUT: GILLIAM, CHANIQWA |
| | 01:19 | | SUB IN: POLLARD, NYLA |

Norfolk St. 38, William & Mary 55

Official Substitutions Log Norfolk St. vs William & Mary Period 4 December 20, 2019 at Kaplan Arena (Kaplan Arena) - Williamsburg



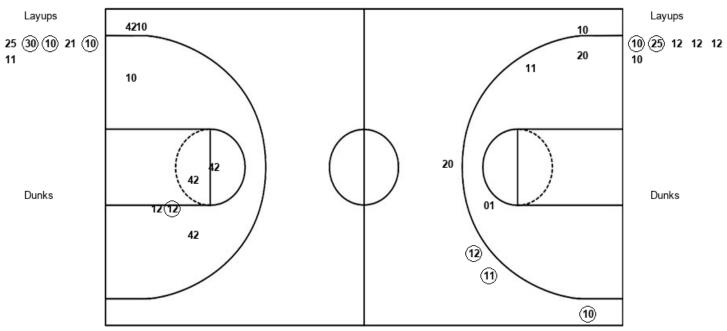
| VISITORS: Norfolk St. | Time | Score | HOME: William & Mary |
|-------------------------------|-------|-------|---------------------------|
| 10 JAMES,LA'DEJA | | | 10 HODGSON, EVA |
| 11 FRANKLIN, ARMANI | | | 11 POLLARD, NYLA |
| 12 HICKS, CHANETTE | | | 20 BELLAMY, BRE |
| 25 JONES,MIKAELA | | | 25 ROGERS, GABBY |
| 42 THOMAS, BLAIRE | | | 30 REYNOLDS, VICTORIA |
| | 10:00 | - | SUB OUT: HODGSON, EVA |
| | 10:00 | | SUB OUT: EICHNER, BAILEY |
| | 10:00 | | SUB IN: UNDERWOOD, LIBBY |
| | 10:00 | | SUB IN: ROGERS, GABBY |
| SUB OUT: 15 ECHOLS, DANA | 10:00 | | |
| SUB IN: 12 HICKS, CHANETTE | 10:00 | | |
| | 08:20 | 42-57 | SUB OUT: WAGNER, SYDNEY |
| | 08:20 | | SUB IN: HODGSON, EVA |
| SUB OUT: 13 EDMONDS, TA'LIYAH | 08:20 | | |
| SUB IN: 25 JONES, MIKAELA | 08:20 | | |
| | 07:22 | 45-57 | SUB OUT: UNDERWOOD, LIBBY |
| | 07:22 | | SUB OUT: POLLARD, NYLA |
| | 07:22 | | SUB IN: WAGNER, SYDNEY |
| | 07:22 | | SUB IN: BELLAMY, BRE |
| SUB OUT: 10 JAMES,LA'DEJA | 06:40 | 45-57 | |
| SUB IN: 15 ECHOLS, DANA | 06:40 | | |
| SUB OUT: 11 FRANKLIN, ARMANI | 06:15 | 45-59 | |
| SUB IN: 30 DEAS, DE'JANAIRE | 06:15 | | |
| SUB OUT: 30 DEAS, DE'JANAIRE | 04:42 | 50-61 | |
| SUB IN: 10 JAMES, LA'DEJA | 04:42 | | |
| SUB OUT: 15 ECHOLS, DANA | 03:33 | 50-61 | |
| SUB IN: 11 FRANKLIN, ARMANI | 03:33 | | |
| | 02:57 | 55-61 | SUB OUT: BELLAMY, BRE |
| | 02:57 | | SUB IN: POLLARD, NYLA |
| SUB OUT: 25 JONES, MIKAELA | 00:51 | 56-65 | |
| SUB IN: 13 EDMONDS, TA'LIYAH | 00:51 | | |
| SUB OUT: 13 EDMONDS, TA'LIYAH | 00:23 | 56-65 | |
| SUB IN: 15 ECHOLS, DANA | 00:23 | | |

Norfolk St. 56, William & Mary 65

Official Shot Chart Norfolk St. vs William & Mary PERIOD 1 Shots December 20, 2019 at Kaplan Arena (Kaplan Arena) - Williamsburg







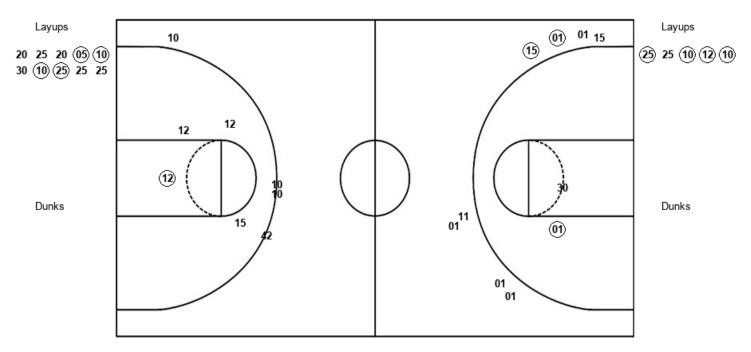
| W&M : Period 1 | Made | Att | Pct |
|-------------------|------|-----|------|
| Layups | 3 | 6 | 50.0 |
| Dunks | 0 | 0 | 0 |
| 2PT Field Goals | 3 | 9 | 33.3 |
| 3PT Field Goals | 3 | 5 | 60.0 |
| Total Field Goals | 6 | 14 | 42.9 |

| NSU : Period 1 | Made | Att | Pct |
|-------------------|------|-----|------|
| Layups | 2 | 6 | 33.3 |
| Dunks | 0 | 0 | 0 |
| 2PT Field Goals | 3 | 12 | 25.0 |
| 3PT Field Goals | 0 | 2 | 00.0 |
| Total Field Goals | 3 | 14 | 21.4 |

Official Shot Chart Norfolk St. vs William & Mary PERIOD 2 Shots December 20, 2019 at Kaplan Arena (Kaplan Arena) - Williamsburg



William & Mary



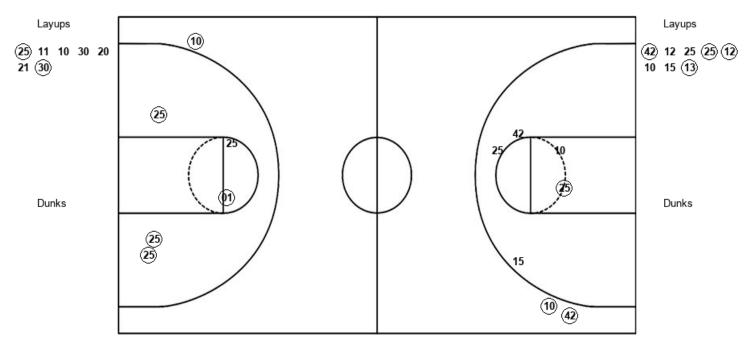
| W&M : Period 2 | Made | Att | Pct |
|-------------------|------|-----|------|
| Layups | 4 | 10 | 40.0 |
| Dunks | 0 | 0 | 0 |
| 2PT Field Goals | 5 | 12 | 41.7 |
| 3PT Field Goals | 2 | 8 | 25.0 |
| Total Field Goals | 7 | 20 | 35.0 |

| NSU : Period 2 | Made | Att | Pct |
|-------------------|------|-----|------|
| Layups | 4 | 5 | 80.0 |
| Dunks | 0 | 0 | 0 |
| 2PT Field Goals | 5 | 9 | 55.6 |
| 3PT Field Goals | 0 | 4 | 00.0 |
| Total Field Goals | 5 | 13 | 38.5 |

Official Shot Chart Norfolk St. vs William & Mary PERIOD 3 Shots December 20, 2019 at Kaplan Arena (Kaplan Arena) - Williamsburg



William & Mary



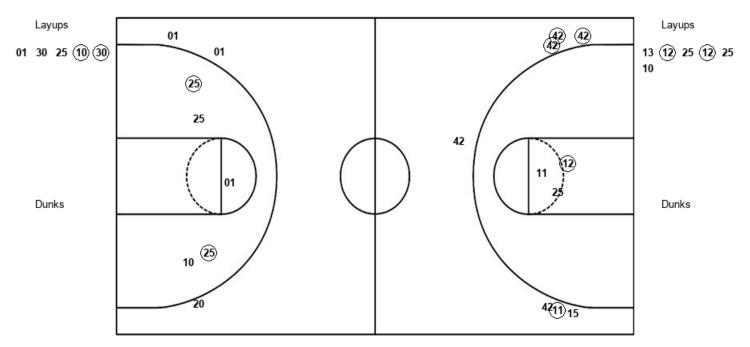
| W&M : Period 3 | Made | Att | Pct |
|-------------------|------|-----|-------|
| Layups | 2 | 7 | 28.6 |
| Dunks | 0 | 0 | 0 |
| 2PT Field Goals | 6 | 12 | 50.0 |
| 3PT Field Goals | 1 | 1 | 100.0 |
| Total Field Goals | 7 | 13 | 53.8 |

| NSU : Period 3 | Made | Att | Pct |
|-------------------|------|-----|-------|
| Layups | 4 | 8 | 50.0 |
| Dunks | 0 | 0 | 0 |
| 2PT Field Goals | 5 | 13 | 38.5 |
| 3PT Field Goals | 2 | 2 | 100.0 |
| Total Field Goals | 7 | 15 | 46.7 |

Official Shot Chart Norfolk St. vs William & Mary PERIOD 4 Shots December 20, 2019 at Kaplan Arena (Kaplan Arena) - Williamsburg



William & Mary

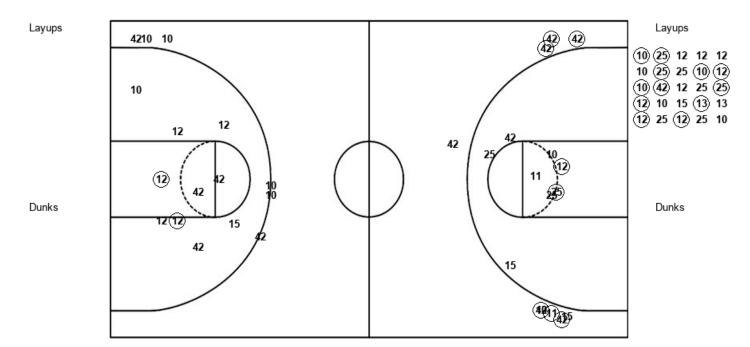


| W&M : Period 4 | Made | Att | Pct |
|-------------------|------|-----|------|
| Layups | 2 | 5 | 40.0 |
| Dunks | 0 | 0 | 0 |
| 2PT Field Goals | 4 | 10 | 40.0 |
| 3PT Field Goals | 0 | 3 | 00.0 |
| Total Field Goals | 4 | 13 | 30.8 |

| NSU : Period 4 | Made | Att | Pct |
|-------------------|------|-----|------|
| Layups | 2 | 6 | 33.3 |
| Dunks | 0 | 0 | 0 |
| 2PT Field Goals | 4 | 10 | 40.0 |
| 3PT Field Goals | 3 | 6 | 50.0 |
| Total Field Goals | 7 | 16 | 43.8 |

Official Shot Chart Norfolk St. vs William & Mary Norfolk St. Team Shots December 20, 2019 at Kaplan Arena (Kaplan Arena) - Williamsburg



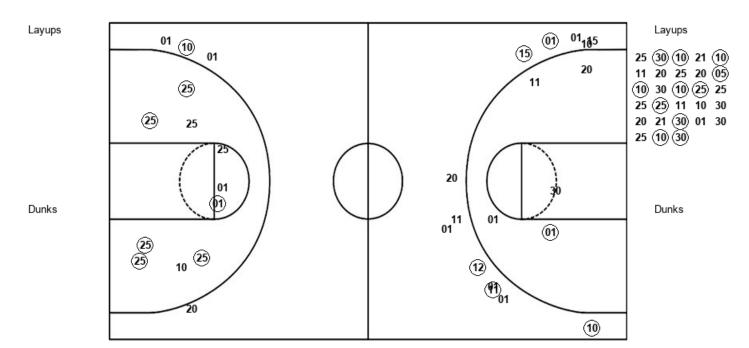


| NSU : Period 1 | Made | Att | Pct |
|------------------------------------|---------------|-----------------|-------------------|
| Layups | 2 | 6 | 33.3 |
| Dunks | 0 | 0 | 0 |
| 2PT Field Goals | 3 | 12 | 25.0 |
| 3PT Field Goals | 0 | 2 | 00.0 |
| Total Field Goals | 3 | 14 | 21.4 |
| | | | |
| | | | |
| NSU : Period 3 | Made | Att | Pct |
| NSU : Period 3 Layups | Made 4 | Att 8 | Pct 50.0 |
| | | | |
| Layups | 4 | 8 | 50.0 |
| Layups Dunks | <u>4</u> 0 | 8 0 | 50.0 0 |
| Layups Dunks 2PT Field Goals | 4 0 5 | 8 0 13 | 50.0 0 38.5 |

| NSU : Period 2 | Made | Att | Pct |
|------------------------------------|-------------|--------------|-------------------|
| Layups | 4 | 5 | 80.0 |
| Dunks | 0 | 0 | 0 |
| 2PT Field Goals | 5 | 9 | 55.6 |
| 3PT Field Goals | 0 | 4 | 00.0 |
| Total Field Goals | 5 | 13 | 38.5 |
| | | | |
| | | | |
| NSU : Period 4 | Made | Att | Pct |
| NSU : Period 4 Layups | Made 2 | Att 6 | Pct 33.3 |
| | | | |
| Layups | 2 | 6 | 33.3 |
| Layups Dunks | 2 0 | 6 0 | 33.3 0 |
| Layups Dunks 2PT Field Goals | 2 0 4 | 6 0 10 | 33.3 0 40.0 |

Official Shot Chart Norfolk St. vs William & Mary William & Mary Team Shots December 20, 2019 at Kaplan Arena (Kaplan Arena) - Williamsburg





| W&M : Period 1 | Made | Att | Pct |
|------------------------------------|-----------|----------------------|-------------------|
| Layups | 3 | 6 | 50.0 |
| Dunks | 0 | 0 | 0 |
| 2PT Field Goals | 3 | 9 | 33.3 |
| 3PT Field Goals | 3 | 5 | 60.0 |
| Total Field Goals | 6 | 14 | 42.9 |
| | | | |
| | | | |
| W&M : Period 3 | Made | Att | Pct |
| W&M : Period 3 Layups | Made 2 | Att 7 | Pct 28.6 |
| | | Att 7 0 | |
| Layups | 2 | 7 | 28.6 |
| Layups Dunks | 2 0 | 7 0 | 28.6 0 |
| Layups Dunks 2PT Field Goals | 2 0 | 7 0 12 | 28.6 0 50.0 |

| W&M : Period 2 | Made | Att | Pct |
|------------------------------------|-------------|--------------|-------------------|
| Layups | 4 | 10 | 40.0 |
| Dunks | 0 | 0 | 0 |
| 2PT Field Goals | 5 | 12 | 41.7 |
| 3PT Field Goals | 2 | 8 | 25.0 |
| Total Field Goals | 7 | 20 | 35.0 |
| | | | |
| | | | |
| W&M : Period 4 | Made | Att | Pct |
| W&M : Period 4 Layups | Made 2 | Att 5 | Pct 40.0 |
| | | | |
| Layups | 2 | 5 | 40.0 |
| Layups Dunks | 2 0 | 5 | 40.0 |
| Layups Dunks 2PT Field Goals | 2 0 4 | 5 0 10 | 40.0 0 40.0 |