### FINAL SCORE

### **Tennessee Tech**

61

SIUE

63



February 28, 2019 • Vadalabene Center - Edwardsville, Ill.

### FINAL STATISTICS

#### **Official Box Score Tennessee Tech vs SIUE Game Totals -- Final Statistics** February 28, 2019 at Vadalabene Center - Edwardsville, III.



#### **Tennessee Tech 61**

No.	Player	S	Pts	FG	3FG	FT	OR	DR	TR	PF	Α	TO	Blk	Stl	Min	+/-
00	HARRIS, AKIA		6	1-6	0-1	4-4	1	1	2	0	1	2	0	0	22	2
02	BROCK, JORDAN		12	4-9	4-5	0-2	0	2	2	3	1	2	0	0	30	1
11	ALEXANDER, KENTORIA		7	3-5	1-2	0-0	4	7	11	3	3	4	0	0	39	-2
14	BUCKNER, ABBY		5	2-6	1-4	0-0	1	1	2	1	1	1	0	0	28	4
44	CANTRELL, LACY		17	6-10	0-0	5-5	3	5	8	2	0	1	1	0	23	3
15	WILKINSON, ANACIA		2	1-2	0-0	0-0	1	2	3	1	0	2	3	0	13	-10
20	BRADY, KESHA		10	3-9	1-3	3-4	1	1	2	4	0	2	0	1	28	-7
33	COLEMAN, MACKENZIE		2	1-5	0-0	0-0	1	3	4	0	2	4	0	1	16	-1
	TEAM						3	1	4	0		0				
	TOTALS		61	21-52	7-15	12-15	15	23	38	14	8	18	4	2	200	

#### Shooting By Period

Game	21-52	40.4%	7-15	46.7%	12-15	80.0%
2nd Half	8-27	30%	3-10	30%	5-8	63%
1st Half	13-25	52%	4-5	80%	7-7	100%
4th Qtr	3-14	21%	1-6	17%	1-4	25%
3rd Qtr	5-13	38%	2-4	50%	4-4	100%
2nd Qtr	7-11	64%	2-2	100%	4-4	100%
1st Qtr	6-14	43%	2-3	67%	3-3	100%
Period	FG	FG%	3FG	3FG%	FT	FT%

Last FG: 4th-01:07 Biggest Run: 15-0

Largest lead: By 16 at 3-08:10 Technical Fouls: None.

#### **SIUE 63**

0.0																
No.	Player	S	Pts	FG	3FG	FT	OR	DR	TR	PF	Α	TO	Blk	Stl	Min	+/-
01	KING, CHRISTEN		23	9-12	1-1	4-7	0	2	2	3	4	2	0	0	29	13
02	BELL, NAKIAH		5	2-10	1-6	0-2	0	2	2	0	7	2	0	0	33	4
05	ALSTON, JAY'NEE		7	3-11	1-6	0-0	0	0	0	2	0	1	0	2	37	5
14	JONES, MICAH		0	0-2	0-0	0-0	2	2	4	2	0	1	0	0	7	-7
34	BAUMAN, SYDNEY		17	7-9	0-0	3-6	2	4	6	4	1	1	4	3	30	8
11	KEITH, MIKIA		2	1-3	0-2	0-0	0	0	0	1	1	0	0	1	10	-5
12	KOEHLER, KAI		0	0-1	0-1	0-0	0	0	0	0	0	0	0	0	3	-10
21	AKUEN, ALEK		0	0-0	0-0	0-0	0	0	0	2	0	0	2	0	12	-4
23	TROECKLER, ALLIE		5	2-9	0-0	1-2	9	2	11	3	1	1	1	2	30	7
35	HALL, MIKALA		4	1-2	0-1	2-2	0	2	2	0	0	1	0	2	8	-1
	TEAM						2	1	3	0		0				
	TOTALS		63	25-59	3-17	10-19	15	15	30	17	14	9	7	10	200	

#### Shooting By Period

Period	FG	FG%	3FG	3FG%	FT	FT%
1st Qtr	7-16	44%	1-4	25%	2-3	67%
2nd Qtr	4-16	25%	0-7	00%	2-2	100%
3rd Qtr	9-18	50%	2-4	50%	3-6	50%
4th Qtr	5-9	56%	0-2	00%	3-8	38%
1st Half	11-32	34%	1-11	09%	4-5	80%
2nd Half	14-27	52%	2-6	33%	6-14	43%
Game	25-59	42.4%	3-17	17.6%	10-19	52.6%

Last FG: 4th-00:47 Biggest Run: 16-0 Largest lead: By 3 at 4-01:18 Technical Fouls: None.

<u>Game Notes:</u>
Officials: Stacey Lee, Jason Schmitz, Kerry Winders

Start Time: 2019-02-28 23:31:37 End Time: 2019-03-01 01:24:01 Game Duration: 112 Conference Game;

Score	1st	2nd	3rd	4th	TOT
TTU	17	20	16	8	61
SIE	17	10	23	13	63

TTU led for 24:32. SIE led for 8:03. Game was tied for 7:25. Lead Changes: 12 Times tied: 11

Points from	TTU	SIE
In the Paint	26	32
Off Turns	6	20
2nd Chance	13	14
Fast Break	2	9
Bench	14	11

### Official Box Score Tennessee Tech vs SIUE First Half Statistics Only February 28, 2019 at Vadalabene Center - Edwardsville, III.



#### **Tennessee Tech 37**

No.	Player	S	Pts	FG	3FG	FT	OR	DR	TR	PF	Α	TO	Blk	Stl	Min	+/-
00	HARRIS, AKIA		6	1-5	0-1	4-4	0	1	1	0	1	2	0	0	13	0
11	ALEXANDER, KENTORIA		7	3-3	1-1	0-0	2	5	7	1	1	1	0	0	19	10
14	BUCKNER, ABBY		5	2-2	1-1	0-0	0	1	1	0	1	0	0	0	14	12
15	WILKINSON, ANACIA		2	1-2	0-0	0-0	1	2	3	0	0	2	1	0	6	-2
20	BRADY, KESHA		7	2-4	1-1	2-2	0	1	1	1	0	1	0	1	13	9
33	COLEMAN, MACKENZIE		2	1-4	0-0	0-0	0	3	3	0	2	1	0	1	12	8
44	CANTRELL, LACY		5	2-2	0-0	1-1	1	1	2	1	0	0	1	0	8	2
02	BROCK, JORDAN		3	1-3	1-1	0-0	0	1	1	1	1	2	0	0	15	11
	TEAM		0	0-0	0-0	0-0	1	1	2	0	0	0	0	0	0	
	TOTALS		37	13-25	4-5	7-7	5	16	21	4	6	9	2	2	100	

Shooting By Period

Shooting by Penot	ı					
Period	FG	FG%	3FG	3FG%	FT	FT%
1st Qtr	6-14	43%	2-3	67%	3-3	100%
2nd Qtr	7-11	64%	2-2	100%	4-4	100%
1st Half	13-25	52%	4-5	80%	7-7	100%
Game	21-52	40 4%	7-15	46.7%	12-15	80.0%

Last FG Half: TTU 2nd-00:38

#### **SIUE 27**

0.0	L <i>L i</i>														
No.	Player	S Pts	s FG	3FG	FT	OR	DR	TR	PF	Α	TO	Blk	Stl	Min	+/-
01	KING, CHRISTEN	2	2-4	0-0	0-1	0	0	0	2	3	1	0	0	9	1
02	BELL, NAKIAH	(	0-5	0-3	0-0	0	1	1	0	3	0	0	0	14	-8
05	ALSTON, JAY'NEE	7	' 3-7	1-4	0-0	0	0	0	0	0	0	0	1	17	-7
11	KEITH, MIKIA	2	2 1-3	0-2	0-0	0	0	0	1	1	0	0	1	9	-5
12	KOEHLER, KAI	(	0-1	0-1	0-0	0	0	0	0	0	0	0	0	3	-10
14	JONES, MICAH	(	0-2	2 0-0	0-0	2	2	4	2	0	1	0	0	7	-7
21	AKUEN, ALEK	(	0-0	0-0	0-0	0	0	0	0	0	0	1	0	9	-2
23	TROECKLER, ALLIE	(	0-3	0-0	0-0	2	0	2	1	0	0	0	2	10	-5
34	BAUMAN, SYDNEY	10	) 4-5	0-0	2-2	1	1	2	2	0	1	2	0	13	-6
35	HALL, MIKALA	4	1-2	2 0-1	2-2	0	2	2	0	0	1	0	2	8	-1
	TEAM	(	0-0	0-0	0-0	1	0	1	0	0	0	0	0	0	
	TOTALS	27	11-3	2 1-11	4-5	6	6	12	8	7	4	3	6	100	

Shooting By Period

Period	FG	FG%	3FG	3FG%	FT	FT%
1st Qtr	7-16	44%	1-4	25%	2-3	67%
2nd Qtr	4-16	25%	0-7	00%	2-2	100%
1st Half	11-32	34%	1-11	09%	4-5	80%
Game	25-59	42.4%	3-17	17.6%	10-19	52.6%

Last FG Half: SIE 2nd-04:21

<u>Game Notes:</u>
Officials: **Stacey Lee,Jason Schmitz,Kerry Winders** 

Score	1st	2nd	3rd	4th	TOT
TTU	17	20	16	8	61
SIE	17	10	23	13	63

Points from (This Period)	TTU	SIE
In the Paint	16	14
Off Turns	4	6
2nd Chance	7	5
Fast Break	2	6
Bench	11	6

### Official Box Score Tennessee Tech vs SIUE First Quarter Statistics Only February 28, 2019 at Vadalabene Center - Edwardsville, III.



#### **Tennessee Tech 17**

No.	Player	S	Pts	FG	3FG	FT	OR	DR	TR	PF	Α	TO	Blk	Stl	Min	+/-
00	HARRIS, AKIA		2	0-3	0-1	2-2	0	0	0	0	1	1	0	0	7	2
02	BROCK, JORDAN		0	0-2	0-0	0-0	0	1	1	0	1	0	0	0	8	-1
11	ALEXANDER, KENTORIA		5	2-2	1-1	0-0	2	2	4	0	0	1	0	0	9	0
14	BUCKNER, ABBY		3	1-1	1-1	0-0	0	1	1	0	1	0	0	0	7	2
44	CANTRELL, LACY		5	2-2	0-0	1-1	1	1	2	1	0	0	1	0	5	2
15	WILKINSON, ANACIA		2	1-1	0-0	0-0	1	0	1	0	0	0	0	0	3	-2
20	BRADY, KESHA		0	0-1	0-0	0-0	0	0	0	1	0	1	0	0	6	-1
33	COLEMAN, MACKENZIE		0	0-2	0-0	0-0	0	1	1	0	0	1	0	0	5	-2
	TEAM						0	0	0	0		0				
	TOTALS		17	6-14	2-3	3-3	4	6	10	2	3	4	1	0	50	

Shootina By Period

Snooting By Perioa						
Period	FG	FG%	3FG	3FG%	FT	FT%
1st Qtr	6-14	43%	2-3	67%	3-3	100%
2nd Qtr	7-11	64%	2-2	100%	4-4	100%
1st Half	6-14	43%	2-3	67%	3-3	100%
1st Half	13-25	52%	4-5	80%	7-7	100%
Game	21-52	40.4%	7-15	46.7%	12-15	80.0%

#### **SIUE 17**

		_	ъ.		050		0.0					Τ0	- DII	011		
No.	Player	S	Pts	FG	3FG	FT	OR	DR	TR	PF	Α	TO	Blk	Stl	Min	+/-
01	KING, CHRISTEN		4	2-4	0-0	0-1	0	0	0	2	3	1	0	0	9	1
02	BELL, NAKIAH		0	0-2	0-1	0-0	0	0	0	0	1	0	0	0	8	1
05	ALSTON, JAY'NEE		5	2-3	1-2	0-0	0	0	0	0	0	0	0	1	10	0
14	JONES, MICAH		0	0-2	0-0	0-0	1	2	3	2	0	1	0	0	5	-1
34	BAUMAN, SYDNEY		6	2-2	0-0	2-2	1	1	2	1	0	0	0	0	8	1
11	KEITH, MIKIA		2	1-1	0-0	0-0	0	0	0	0	1	0	0	1	2	-1
12	KOEHLER, KAI		0	0-0	0-0	0-0	0	0	0	0	0	0	0	0	0	0
21	AKUEN, ALEK		0	0-0	0-0	0-0	0	0	0	0	0	0	0	0	2	-1
23	TROECKLER, ALLIE		0	0-1	0-0	0-0	1	0	1	1	0	0	0	0	5	1
35	HALL, MIKALA		0	0-1	0-1	0-0	0	0	0	0	0	0	0	0	1	-1
	TEAM						1	0	1	0		0				
	TOTALS		17	7-16	1-4	2-3	4	3	7	6	5	2	0	2	50	

Shooting By Period

Period	FG	FG%	3FG	3FG%	FT	FT%
1st Qtr	7-16	44%	1-4	25%	2-3	67%
2nd Qtr	4-16	25%	0-7	00%	2-2	100%
1st Half	7-16	44%	1-4	25%	2-3	67%
1st Half	11-32	34%	1-11	09%	4-5	80%
Game	25-59	42.4%	3-17	17.6%	10-19	52.6%

<u>Game Notes:</u>
Officials: Stacey Lee, Jason Schmitz, Kerry Winders

Score	1st	2nd	3rd	4th	TOT
TTU	17	20	16	8	61
SIE	17	10	23	13	63

Points from (This Period)	TTU	SIE
In the Paint	8	6
Off Turns	0	6
2nd Chance	7	5
Fast Break	0	2
Rench	2	2

## Official Play-By-Play Tennessee Tech vs SIUE First Quarter February 28, 2019 at Vadalabene Center - Edwardsville, III.



#### Period 1 Starters:

Tennessee Tech: 00 HARRIS,AKIA; 11 ALEXANDER,KENTORIA; 14 BUCKNER,ABBY; 44 CANTRELL,LACY; 2 BROCK,JORDAN; SIUE: 1 KING,CHRISTEN; 2 BELL,NAKIAH; 5 ALSTON,JAY'NEE; 14 JONES,MICAH; 34 BAUMAN,SYDNEY;

Time	VISITORS: Tennessee Tech	Score	Margin	HOME: SIUE
09:47				MISSED JUMPER by JONES, MICAH
09:47	BLOCK by CANTRELL, LACY			
09:42	REBOUND (DEF) by BUCKNER, ABBY			
09:32	MISSED 3PTR by HARRIS, AKIA			DEDOUND (DEE) I JONEO MICALL
09:29 09:18				REBOUND (DEF) by JONES, MICAH FOUL (OFF) by JONES, MICAH
09:18				TURNOVER (OFFENSIVE) by JONES, MICAH
08:52	MISSED LAYUP by BROCK, JORDAN			TORNOVER (OFFENSIVE) By JOINES, MICAIT
08:49	WINDOLD LATOR BY BROOK, SONDAIN			REBOUND (DEF) by JONES, MICAH
08:42				MISSED JUMPER by BELL, NAKIAH
08:40				REBOUND (OFF) by JONES, MICAH
08:38				MISSED JUMPER by JONES, MICAH
08:36				REBOUND (OFF) by BAUMAN, SYDNEY
08:36	FOUL (PERSONAL) by CANTRELL, LACY			
08:36		1-0	H 1	GOOD! FT by BAUMAN, SYDNEY
08:36		2-0	H 2	GOOD! FT by BAUMAN, SYDNEY
08:22	GOOD! LAYUP by CANTRELL, LACY	2-2	Т	
08:22	ASSIST by BUCKNER, ABBY			
07:56				MISSED LAYUP by KING, CHRISTEN
07:54	REBOUND (DEF) by CANTRELL, LACY			
07:54	OUR OUT PROOF TORRAN			FOUL (PERSONAL) by KING, CHRISTEN
07:54	SUB OUT: BROCK, JORDAN			
07:54	SUB IN: BRADY, KESHA			
07:40	TURNOVER (BADPASS) by HARRIS, AKIA			CTEAL L., ALCTON JAVANEE
07:40		4.0	110	STEAL by ALSTON, JAY'NEE
07:33 07:33		4-2	H 2	GOOD! LAYUP by BAUMAN, SYDNEY [FB]
07:33	GOOD! 3PTR by BUCKNER, ABBY	4-5	V 1	ASSIST by KING, CHRISTEN
07:16	ASSIST by HARRIS, AKIA	4-5	VI	
06:57	AGGIGT BY FIARRIG, ARIA	6-5	H 1	GOOD! JUMPER by ALSTON, JAY'NEE
06:37	MISSED JUMPER by BRADY, KESHA	0.0		GOOD. BOWN EREDY RESTOR, BATTALE
06:34	INIOCES CONTINUENCES, NECTOR			REBOUND (DEF) by BAUMAN, SYDNEY
06:22				MISSED 3PTR by ALSTON, JAY'NEE
06:18	REBOUND (DEF) by ALEXANDER, KENTORIA			
06:01	MISSED JUMPER by HARRIS, AKIA			
05:57	REBOUND (OFF) by ALEXANDER, KENTORIA			
05:54	GOOD! LAYUP by ALEXANDER, KENTORIA	6-7	V 1	
05:46	<u> </u>	8-7	H 1	GOOD! JUMPER by KING, CHRISTEN
05:46				ASSIST by BELL, NAKIAH
05:27	MISSED LAYUP by HARRIS, AKIA			
05:26	REBOUND (OFF) by CANTRELL, LACY			
05:26	GOOD! LAYUP by CANTRELL, LACY	8-9	V 1	
05:26				FOUL (PERSONAL) by JONES, MICAH
05:26				SUB OUT: JONES, MICAH
05:26				SUB IN: TROECKLER, ALLIE
05:26	SUB OUT: HARRIS, AKIA			
05:26	SUB IN: BROCK, JORDAN			
05:26	SUB OUT: BUCKNER, ABBY			
05:26 05:26	SUB IN: WILKINSON, ANACIA GOOD! FT by CANTRELL, LACY	8-10	V 2	
05:26	SUB OUT: CANTRELL, LACY	0-10	v Z	
05:26	SUB IN: COLEMAN, MACKENZIE			
05:20	OOD OOLLING III, ING CONLINED			MISSED LAYUP by TROECKLER, ALLIE
05:10				REBOUND (OFF) by TEAM
04:40		11-10	H 1	GOOD! 3PTR by ALSTON, JAY'NEE
04:40				ASSIST by KING, CHRISTEN
04:19	MISSED JUMPER by COLEMAN, MACKENZIE			
04:16	REBOUND (OFF) by ALEXANDER, KENTORIA			
04:16	TURNOVER (LOSTBALL) by ALEXANDER, KENTORIA			
03:45		13-10	H 3	GOOD! JUMPER by BAUMAN, SYDNEY
03:45				ASSIST by KING, CHRISTEN
03:19	MISSED LAYUP by COLEMAN, MACKENZIE			
03:14	REBOUND (OFF) by WILKINSON, ANACIA			
03:14	GOOD! LAYUP by WILKINSON, ANACIA	13-12	H 1	
02:50				MISSED JUMPER by KING, CHRISTEN
02:47				REBOUND (OFF) by TROECKLER, ALLIE
02:29				MISSED 3PTR by BELL, NAKIAH
02:29	REBOUND (DEF) by ALEXANDER, KENTORIA			
	REBOUND (DEF) by ALEXANDER, RENTORIA			
02:29 02:29	REBOUND (DEF) BY ALEXANDER, RENTONIA			FOUL (PERSONAL) by TROECKLER, ALLIE SUB OUT: BELL, NAKIAH

Time	VISITORS: Tennessee Tech	Score	Margin	HOME: SIUE
02:29				SUB IN: KEITH, MIKIA
02:29	SUB OUT: ALEXANDER, KENTORIA			
02:29	SUB IN: HARRIS, AKIA			
02:29	SUB OUT: WILKINSON, ANACIA			
02:29	SUB IN: BUCKNER, ABBY			
02:20				FOUL (PERSONAL) by BAUMAN, SYDNEY
02:20	GOOD! FT by HARRIS, AKIA	13-13	T	
02:20	GOOD! FT by HARRIS, AKIA	13-14	V 1	
02:03		15-14	H 1	GOOD! LAYUP by KING, CHRISTEN
02:03				ASSIST by KEITH, MIKIA
02:03	FOUL (PERSONAL) by BRADY, KESHA			
02:03				SUB OUT: BAUMAN, SYDNEY
02:03				SUB IN: AKUEN, ALEK
02:03				MISSED FT by KING, CHRISTEN
02:03	REBOUND (DEF) by COLEMAN, MACKENZIE			
01:50	TURNOVER (LOSTBALL) by BRADY, KESHA			
01:50				STEAL by KEITH, MIKIA
01:45	SUB OUT: BRADY, KESHA			
01:45	SUB IN: ALEXANDER, KENTORIA			
01:29				FOUL (OFF) by KING, CHRISTEN
01:29				TURNOVER (OFFENSIVE) by KING, CHRISTEN
01:11	TURNOVER (TRAVEL) by COLEMAN, MACKENZIE			
01:11				SUB OUT: KING, CHRISTEN
01:11				SUB IN: HALL, MIKALA
00:43		17-14	H 3	GOOD! JUMPER by KEITH, MIKIA [PNT]
00:28	GOOD! 3PTR by ALEXANDER, KENTORIA	17-17	T	
00:28	ASSIST by BROCK, JORDAN			
00:10				MISSED 3PTR by HALL, MIKALA
00:06	REBOUND (DEF) by BROCK, JORDAN			
00:00	MISSED JUMPER by BROCK, JORDAN			
00:00				REBOUND (DEF) by TEAM

### Tennessee Tech 17, SIUE 17

Points from (This Period)	TTU	SIE
In the Paint	8	6
Off Turns	0	6
2nd Chance	7	5
Fast Break	0	2
Bench	2	2

### Official Box Score Tennessee Tech vs SIUE Second Quarter Statistics Only February 28, 2019 at Vadalabene Center - Edwardsville, III.



#### **Tennessee Tech 20**

No.	Player	S F	Pts	FG	3FG	FT	OR	DR	TR	PF	Α	TO	Blk	Stl	Min	+/-
00	HARRIS, AKIA		4	1-2	0-0	2-2	0	1	1	0	0	1	0	0	6	-2
02	BROCK, JORDAN		3	1-1	1-1	0-0	0	0	0	1	0	2	0	0	7	12
11	ALEXANDER, KENTORIA		2	1-1	0-0	0-0	0	3	3	1	1	0	0	0	10	10
14	BUCKNER, ABBY		2	1-1	0-0	0-0	0	0	0	0	0	0	0	0	7	10
44	CANTRELL, LACY		0	0-0	0-0	0-0	0	0	0	0	0	0	0	0	3	0
15	WILKINSON, ANACIA		0	0-1	0-0	0-0	0	2	2	0	0	2	1	0	3	0
20	BRADY, KESHA		7	2-3	1-1	2-2	0	1	1	0	0	0	0	1	7	10
33	COLEMAN, MACKENZIE		2	1-2	0-0	0-0	0	2	2	0	2	0	0	1	7	10
	TEAM						1	1	2	0		0				
	TOTALS	2	20	7-11	2-2	4-4	1	10	11	2	3	5	1	2	50	

Shooting By Period

Shooting by Penou						
Period	FG	FG%	3FG	3FG%	FT	FT%
3rd Qtr	5-13	38%	2-4	50%	4-4	100%
4th Qtr	3-14	21%	1-6	17%	1-4	25%
2nd Half	7-11	64%	2-2	100%	4-4	100%
2nd Half	8-27	30%	3-10	30%	5-8	63%
Game	21-52	40.4%	7-15	46.7%	12-15	80.0%

#### **SIUE 10**

No.	Player	S	Pts	FG	3FG	FT	OR	DR	TR	PF	Α	TO	Blk	Stl	Min	+/-
01	KING, CHRISTEN		0	0-0	0-0	0-0	0	0	0	0	0	0	0	0	0	0
02	BELL, NAKIAH		0	0-3	0-2	0-0	0	1	1	0	2	0	0	0	6	-9
05	ALSTON, JAY'NEE		2	1-4	0-2	0-0	0	0	0	0	0	0	0	0	7	-7
14	JONES, MICAH		0	0-0	0-0	0-0	1	0	1	0	0	0	0	0	2	-6
34	BAUMAN, SYDNEY		4	2-3	0-0	0-0	0	0	0	1	0	1	2	0	5	-7
11	KEITH, MIKIA		0	0-2	0-2	0-0	0	0	0	1	0	0	0	0	7	-4
12	KOEHLER, KAI		0	0-1	0-1	0-0	0	0	0	0	0	0	0	0	3	-10
21	AKUEN, ALEK		0	0-0	0-0	0-0	0	0	0	0	0	0	1	0	7	-1
23	TROECKLER, ALLIE		0	0-2	0-0	0-0	1	0	1	0	0	0	0	2	5	-6
35	HALL, MIKALA		4	1-1	0-0	2-2	0	2	2	0	0	1	0	2	7	0
	TEAM						0	0	0	0		0				
	TOTALS		10	4-16	0-7	2-2	2	3	5	2	2	2	3	4	50	

Shooting By Period						
Period	FG	FG%	3FG	3FG%	FT	FT%
3rd Qtr	9-18	50%	2-4	50%	3-6	50%
4th Qtr	5-9	56%	0-2	00%	3-8	38%
2nd Half	4-16	25%	0-7	00%	2-2	100%
2nd Half	14-27	52%	2-6	33%	6-14	43%
Game	25-59	42 4%	3-17	17.6%	10-19	52.6%

<u>Game Notes:</u>
Officials: **Stacey Lee, Jason Schmitz, Kerry Winders** 

Score	1st	2nd	3rd	4th	TOT
TTU	17	20	16	8	61
SIE	17	10	23	13	63

Points from (This Period)	TTU	SIE
In the Paint	8	8
Off Turns	4	0
2nd Chance	0	0
Fast Break	2	4
Rench	9	4

## Official Play-By-Play Tennessee Tech vs SIUE Second Quarter February 28, 2019 at Vadalabene Center - Edwardsville, III.



#### Period 2 Starters:

Tennessee Tech: 00 HARRIS,AKIA; 11 ALEXANDER,KENTORIA; 14 BUCKNER,ABBY; 44 CANTRELL,LACY; 2 BROCK,JORDAN; SIUE: 1 KING,CHRISTEN; 2 BELL,NAKIAH; 5 ALSTON,JAY'NEE; 14 JONES,MICAH; 34 BAUMAN,SYDNEY;

Time	VISITORS: Tennessee Tech	Score	Margin	HOME: SIUE
09:27	GOOD! JUMPER by HARRIS, AKIA [PNT]	17-19	V 2	
08:54		19-19	Т	GOOD! JUMPER by ALSTON, JAY'NEE [PNT]
08:26	MISSED JUMPER by WILKINSON, ANACIA			
08:23				REBOUND (DEF) by HALL, MIKALA
08:02	DEDOLIND (DEE) by MILLIANCON, ANACIA			MISSED JUMPER by TROECKLER, ALLIE
07:59 07:48	REBOUND (DEF) by WILKINSON, ANACIA			
07:48	TURNOVER (BADPASS) by BROCK, JORDAN			STEAL by HALL, MIKALA
07:40				MISSED JUMPER by ALSTON, JAY'NEE
07:39	REBOUND (DEF) by HARRIS, AKIA			WHOOLD VOWIN EREBY NEOTON, OVER THEE
07:16	TURNOVER (BADPASS) by WILKINSON, ANACIA			
07:16				STEAL by TROECKLER, ALLIE
07:09				MISSED LAYUP by TROECKLER, ALLIE
07:09	BLOCK by WILKINSON, ANACIA			
07:08	REBOUND (DEF) by WILKINSON, ANACIA			
07:08	TURNOVER (LOSTBALL) by WILKINSON, ANACIA			
07:08				STEAL by TROECKLER, ALLIE
07:08				SUB OUT: TROECKLER, ALLIE
07:08				SUB IN: BAUMAN, SYDNEY
07:08	SUB OUT: BROCK, JORDAN			
07:08	SUB IN: BUCKNER, ABBY			
07:08	SUB OUT: WILKINSON, ANACIA			
07:08	SUB IN: BRADY, KESHA			
07:08 07:08	SUB OUT: CANTRELL, LACY			
07:08	SUB IN: COLEMAN, MACKENZIE			MISSED 3PTR by ALSTON, JAY'NEE
07:00	REBOUND (DEF) by COLEMAN, MACKENZIE			MISSED SPIR BY ALSTON, JAT NEE
06:59	TURNOVER (LOSTBALL) by HARRIS, AKIA			
06:59	10.4101211(20012) 25 12.4101			STEAL by HALL, MIKALA
06:37				MISSED 3PTR by KEITH, MIKIA
06:34	REBOUND (DEF) by COLEMAN, MACKENZIE			
06:17	GOOD! JUMPER by COLEMAN, MACKENZIE [PNT]	19-21	V 2	
05:58	FOUL (PERSONAL) by ALEXANDER, KENTORIA			
05:58		20-21	V 1	GOOD! FT by HALL, MIKALA
05:58				SUB OUT: ALSTON, JAY'NEE
05:58				SUB IN: BELL, NAKIAH
05:58		21-21	Т	GOOD! FT by HALL, MIKALA
05:46				FOUL (PERSONAL) by KEITH, MIKIA
05:46	GOOD! FT by HARRIS, AKIA	21-22	V 1	
05:46	GOOD! FT by HARRIS, AKIA	21-23	V 2	
05:30		23-23	Т	GOOD! LAYUP by BAUMAN, SYDNEY [PNT]
05:30	COORLIAVUR IN ALEVANDER MENTORIA	22.25	1/ 2	ASSIST by BELL, NAKIAH
05:21 05:09	GOOD! LAYUP by ALEXANDER, KENTORIA	23-25	V 2	MISSED LAYUP by BAUMAN, SYDNEY
05:06	REBOUND (DEF) by ALEXANDER, KENTORIA			WISSED LATOR BY BAUWAN, STONET
04:52	MISSED JUMPER by HARRIS, AKIA			
04:52	WIGOLD JOWI LIV by FARRIO, ARIA			BLOCK by BAUMAN, SYDNEY
04:44				REBOUND (DEF) by BELL, NAKIAH
04:43		25-25	Т	GOOD! LAYUP by BAUMAN, SYDNEY [FB]
04:43				ASSIST by BELL, NAKIAH
04:29	MISSED LAYUP by COLEMAN, MACKENZIE			
04:29				BLOCK by BAUMAN, SYDNEY
04:23				REBOUND (DEF) by HALL, MIKALA
04:21		27-25	H 2	GOOD! LAYUP by HALL, MIKALA [FB]
04:21	TIMEOUT 30SEC			
04:21				
04:21				SUB OUT: AKUEN, ALEK
04:21				SUB IN: KOEHLER, KAI
04:21				SUB OUT: HALL, MIKALA
04:21	OUR OUT, HARRING AND			SUB IN: JONES, MICAH
04:21	SUB OUT: HARRIS, AKIA			
04:21	SUB IN: BROCK, JORDAN GOOD! 3PTR by BRADY, KESHA	27.20	V 1	
04:07 04:07	ASSIST by ALEXANDER, KENTORIA	27-28	V 1	
03:48	AGGIGT BY ALEXANDER, REINTURIA			MICCED HIMDED by DELL MAZZALL
03:48	REBOUND (DEF) by ALEXANDER, KENTORIA			MISSED JUMPER by BELL, NAKIAH
03:45	GOOD! 3PTR by BROCK, JORDAN	27-31	V 4	
03:33	ASSIST by COLEMAN, MACKENZIE	21-31	* *	
	,			
03:00				MISSED 3PTR by KEITH, MIKIA

Time	VISITORS: Tennessee Tech	Score	Margin	HOME: SIUE
02:59				SUB OUT: KEITH, MIKIA
02:59				SUB IN: ALSTON, JAY'NEE
02:42	TURNOVER (DRIBBLING) by BROCK, JORDAN			
02:21				MISSED 3PTR by KOEHLER, KAI
02:19				REBOUND (OFF) by JONES, MICAH
02:17				MISSED 3PTR by BELL, NAKIAH
02:13	REBOUND (DEF) by BRADY, KESHA			
02:10				SUB OUT: JONES, MICAH
02:10				SUB IN: TROECKLER, ALLIE
01:56	GOOD! JUMPER by BUCKNER, ABBY	27-33	V 6	
01:56	ASSIST by COLEMAN, MACKENZIE			
01:44				TURNOVER (BADPASS) by BAUMAN, SYDNEY
01:44	STEAL by BRADY, KESHA			
01:39				FOUL (PERSONAL) by BAUMAN, SYDNEY
01:39	GOOD! FT by BRADY, KESHA [FB]	27-34	V 7	
01:39				SUB OUT: BAUMAN, SYDNEY
01:39				SUB IN: AKUEN, ALEK
01:39	GOOD! FT by BRADY, KESHA [FB]	27-35	V 8	
01:18	FOUL (PERSONAL) by BROCK, JORDAN			
01:18				SUB OUT: KOEHLER, KAI
01:18				SUB IN: HALL, MIKALA
00:59				MISSED 3PTR by BELL, NAKIAH
00:56				REBOUND (OFF) by TROECKLER, ALLIE
00:51				TURNOVER (LOSTBALL) by HALL, MIKALA
00:51	STEAL by COLEMAN, MACKENZIE			
00:38	GOOD! LAYUP by BRADY, KESHA	27-37	V 10	
00:22				MISSED 3PTR by ALSTON, JAY'NEE
00:19	REBOUND (DEF) by ALEXANDER, KENTORIA			
00:00	MISSED JUMPER by BRADY, KESHA			
00:00				BLOCK by AKUEN, ALEK
00:00	REBOUND (OFF) by TEAM			·

### Tennessee Tech 37, SIUE 27

Points from (This Period)	TTU	SIE
In the Paint	8	8
Off Turns	4	0
2nd Chance	0	0
Fast Break	2	4
Bench	9	4

### Official Box Score Tennessee Tech vs SIUE Second Half Statistics Only February 28, 2019 at Vadalabene Center - Edwardsville, III.



#### **Tennessee Tech 24**

No.	Player	S Pts	FG	3FG	FT	OR	DR	TR	PF	Α	TO	Blk	Stl	Min	+/-
00	HARRIS, AKIA	0	0-1	0-0	0-0	1	0	1	0	0	0	0	0	10	2
11	ALEXANDER, KENTORIA	0	0-2	0-1	0-0	2	2	4	2	2	3	0	0	20	-12
14	BUCKNER, ABBY	0	0-4	0-3	0-0	1	0	1	1	0	1	0	0	14	-8
15	WILKINSON, ANACIA	0	0-0	0-0	0-0	0	0	0	1	0	0	2	0	7	-8
20	BRADY, KESHA	3	1-5	0-2	1-2	1	0	1	3	0	1	0	0	15	-16
33	COLEMAN, MACKENZIE	0	0-1	0-0	0-0	1	0	1	0	0	3	0	0	3	-9
44	CANTRELL, LACY	12	4-8	0-0	4-4	2	4	6	1	0	1	0	0	16	1
02	BROCK, JORDAN	9	3-6	3-4	0-2	0	1	1	2	0	0	0	0	16	-10
	TEAM	0	0-0	0-0	0-0	2	0	2	0	0	0	0	0	0	
	TOTALS	24	8-27	3-10	5-8	10	7	17	10	2	9	2	0	100	

Shooting By Period
Period FG FG% 3FG 3FG% FT FT% 3rd Qtr 5-13 38% 2-4 50% 4-4 100% 4th Qtr 3-14 21% 1-6 17% 1-4 25% 2nd Half 8-27 30% 3-10 30% 5-8 63% Game 21-52 40.4% 7-15 46.7% 12-15 80.0%

Last FG Half: TTU 4th-01:07

#### **SIUE 36**

No.	Player	S	Pts	FG	3FG	FT	OR	DR	TR	PF	Α	TO	Blk	Stl	Min	+/-
01	KING, CHRISTEN		19	7-8	1-1	4-6	0	2	2	1	1	1	0	0	20	12
02	BELL, NAKIAH		5	2-5	1-3	0-2	0	1	1	0	4	2	0	0	20	12
05	ALSTON, JAY'NEE		0	0-4	0-2	0-0	0	0	0	2	0	1	0	1	20	12
11	KEITH, MIKIA		0	0-0	0-0	0-0	0	0	0	0	0	0	0	0	0	0
12	KOEHLER, KAI		0	0-0	0-0	0-0	0	0	0	0	0	0	0	0	0	0
14	JONES, MICAH		0	0-0	0-0	0-0	0	0	0	0	0	0	0	0	0	0
21	AKUEN, ALEK		0	0-0	0-0	0-0	0	0	0	2	0	0	1	0	3	-2
23	TROECKLER, ALLIE		5	2-6	0-0	1-2	7	2	9	2	1	1	1	0	20	12
34	BAUMAN, SYDNEY		7	3-4	0-0	1-4	1	3	4	2	1	0	2	3	17	14
35	HALL, MIKALA		0	0-0	0-0	0-0	0	0	0	0	0	0	0	0	0	0
	TEAM		0	0-0	0-0	0-0	1	1	2	0	0	0	0	0	0	
	TOTALS		36	14-27	2-6	6-14	9	9	18	9	7	5	4	4	100	

Shooting By Period						
Period	FG	FG%	3FG	3FG%	FT	FT%
3rd Qtr	9-18	50%	2-4	50%	3-6	50%
4th Qtr	5-9	56%	0-2	00%	3-8	38%
2nd Half	14-27	52%	2-6	33%	6-14	43%
Game	25-59	42 4%	3-17	17.6%	10-19	52 6%

Last FG Half: SIE 4th-00:47

<u>Game Notes:</u>
Officials: Stacey Lee, Jason Schmitz, Kerry Winders

Score	1st	2nd	3rd	4th	TOT
TTU	17	20	16	8	61
SIE	17	10	23	13	63

Points from (This Period)	TTU	SIE
In the Paint	10	18
Off Turns	2	14
2nd Chance	6	9
Fast Break	0	3
Bench	3	5

### Official Box Score **Tennessee Tech vs SIUE** Third Quarter Statistics Only February 28, 2019 at Vadalabene Center - Edwardsville, III.



#### **Tennessee Tech 24**

No.	Player	S	Pts	FG	3FG	FT	OR	DR	TR	PF	Α	TO	Blk	Stl	Min	+/-
00	HARRIS, AKIA		0	0-0	0-0	0-0	1	0	1	0	0	0	0	0	2	6
02	BROCK, JORDAN		6	2-4	2-2	0-0	0	1	1	1	0	0	0	0	10	-7
11	ALEXANDER, KENTORIA		0	0-1	0-0	0-0	1	1	2	0	1	2	0	0	10	-7
14	BUCKNER, ABBY		0	0-1	0-0	0-0	0	0	0	0	0	1	0	0	4	-3
44	CANTRELL, LACY		10	3-3	0-0	4-4	1	1	2	1	0	1	0	0	8	2
15	WILKINSON, ANACIA		0	0-0	0-0	0-0	0	0	0	1	0	0	2	0	7	-8
20	BRADY, KESHA		0	0-3	0-2	0-0	0	0	0	1	0	1	0	0	8	-13
33	COLEMAN, MACKENZIE		0	0-1	0-0	0-0	0	0	0	0	0	0	0	0	1	-5
	TEAM						1	0	1	0		0				
	TOTALS	,	16	5-13	2-4	4-4	4	3	7	4	1	5	2	0	50	

Shooting By Period

Period	FG	FG%	3FG	3FG%	FT	FT%
2nd Half	0-0	0%	0-0	0%	0-0	0%
Game	21-52	40.4%	7-15	46.7%	12-15	80.0%

#### **SIUE 36**

•.•	_ ••															
No.	Player	S	Pts	FG	3FG	FT	OR	DR	TR	PF	Α	TO	Blk	Stl	Min	+/-
01	KING, CHRISTEN		12	5-6	1-1	1-2	0	1	1	0	1	0	0	0	10	7
02	BELL, NAKIAH		3	1-3	1-2	0-0	0	0	0	0	2	1	0	0	10	7
05	ALSTON, JAY'NEE		0	0-2	0-1	0-0	0	0	0	1	0	0	0	0	10	7
14	JONES, MICAH		0	0-0	0-0	0-0	0	0	0	0	0	0	0	0	0	0
34	BAUMAN, SYDNEY		5	2-3	0-0	1-2	1	1	2	1	1	0	1	3	9	9
11	KEITH, MIKIA		0	0-0	0-0	0-0	0	0	0	0	0	0	0	0	0	0
12	KOEHLER, KAI		0	0-0	0-0	0-0	0	0	0	0	0	0	0	0	0	0
21	AKUEN, ALEK		0	0-0	0-0	0-0	0	0	0	2	0	0	0	0	1	-2
23	TROECKLER, ALLIE		3	1-4	0-0	1-2	5	0	5	1	1	0	0	0	10	7
35	HALL, MIKALA		0	0-0	0-0	0-0	0	0	0	0	0	0	0	0	0	0
	TEAM						0	1	1	0		0				
	TOTALS		23	9-18	2-4	3-6	6	3	9	5	5	1	1	3	50	

Shooting By Period Period 3FG% FG FG% 3FG  $\mathsf{FT}$ FT% 2nd Half 0-0 0% 0-0 0% 0-0 0% Game 25-59 42.4% 3-17 17.6% 10-19 52.6%

<u>Game Notes:</u>
Officials: Stacey Lee, Jason Schmitz, Kerry Winders

Score	1st	2nd	3rd	4th	TOT
TTU	17	20	16	8	61
SIF	17	10	23	13	63

Points from (This Period)	TTU	SIE
In the Paint	6	14
Off Turns	0	10
2nd Chance	2	9
Fast Break	0	2
Bench	0	3

## Official Play-By-Play Tennessee Tech vs SIUE Third Quarter February 28, 2019 at Vadalabene Center - Edwardsville, III.



#### Period 3 Starters:

Statlets.
Tennessee Tech: 00 HARRIS,AKIA; 11 ALEXANDER,KENTORIA; 14 BUCKNER,ABBY; 44 CANTRELL,LACY; 2 BROCK,JORDAN;
SIUE: 1 KING,CHRISTEN; 2 BELL,NAKIAH; 5 ALSTON,JAY'NEE; 14 JONES,MICAH; 34 BAUMAN,SYDNEY;

Time	VISITORS: Tennessee Tech	Score	Margin	HOME: SIUE
09:48	MISSED JUMPER by BUCKNER, ABBY			
09:44	REBOUND (OFF) by HARRIS, AKIA	07.40	1/ 40	
09:30	GOOD! 3PTR by BROCK, JORDAN	27-40	V 13 V 11	COOR LAVID by TROCCKI ED. ALLIE
09:06 09:06		29-40	VII	GOOD! LAYUP by TROECKLER, ALLIE  ASSIST by BAUMAN, SYDNEY
08:54	GOOD! 3PTR by BROCK, JORDAN	29-43	V 14	AGGIGT BY BACIVIAIN, GTEINET
08:35	GOOD: 31 TIV BY BROOK, SONDAR	25-45	V 14	MISSED JUMPER by BAUMAN, SYDNEY
08:32	REBOUND (DEF) by CANTRELL, LACY			MIGGED COM EN BY BROWN IN, CIBRET
08:10	GOOD! LAYUP by CANTRELL, LACY	29-45	V 16	
08:10	ASSIST by ALEXANDER, KENTORIA			
08:10				TIMEOUT TEAM
07:56	FOUL (PERSONAL) by CANTRELL, LACY			
07:56				MISSED FT by BAUMAN, SYDNEY
07:56				REBOUND (OFF) by TEAM
07:56	SUB OUT: CANTRELL, LACY			
07:56	SUB IN: BRADY, KESHA			
07:56	SUB OUT: HARRIS, AKIA			
07:56	SUB IN: COLEMAN, MACKENZIE			
07:56		30-45	V 15	GOOD! FT by BAUMAN, SYDNEY
07:45	TURNOVER (BADPASS) by ALEXANDER, KENTORIA			
07:45				STEAL by BAUMAN, SYDNEY
07:39		32-45	V 13	GOOD! LAYUP by KING, CHRISTEN [FB]
07:29	MISSER WINDER L. COLEMAN AMOUENTE			FOUL (PERSONAL) by ALSTON, JAY'NEE
07:19	MISSED JUMPER by COLEMAN, MACKENZIE			DEDOLIND (DEE) I DALIMAAN OVDNEV
07:16				REBOUND (DEF) by BAUMAN, SYDNEY
07:06				MISSED LAYUP by TROECKLER, ALLIE REBOUND (OFF) by BAUMAN, SYDNEY
07:02 07:02		34-45	V 11	GOOD! LAYUP by BAUMAN, SYDNEY
06:57	TURNOVER (TRAVEL) by ALEXANDER, KENTORIA	34-43	VII	GOOD: EATOR BY BADINAN, STEINET
06:57	SUB OUT: COLEMAN, MACKENZIE			
06:57	SUB IN: WILKINSON, ANACIA			
06:42	oos na metanost, navion	36-45	V 9	GOOD! LAYUP by KING, CHRISTEN [PNT]
06:42	FOUL (PERSONAL) by BRADY, KESHA			
06:41				MISSED FT by KING, CHRISTEN
06:39	REBOUND (DEF) by ALEXANDER, KENTORIA			,
06:27	TURNOVER (BADPASS) by BUCKNER, ABBY			
06:27				STEAL by BAUMAN, SYDNEY
06:20				MISSED LAYUP by ALSTON, JAY'NEE
06:16	REBOUND (DEF) by BROCK, JORDAN			
06:06	MISSED 3PTR by BRADY, KESHA			
06:02				REBOUND (DEF) by KING, CHRISTEN
05:44		38-45	V 7	GOOD! LAYUP by BAUMAN, SYDNEY
05:44				ASSIST by BELL, NAKIAH
05:37	TIMEOUT TEAM			
05:37	SUB OUT: BUCKNER, ABBY			
05:37	SUB IN: CANTRELL, LACY			
05:30	MISSED JUMPER by BROCK, JORDAN			DEDOUND (DEE) by TEAM
05:29 05:07		41-45	V 4	REBOUND (DEF) by TEAM GOOD! 3PTR by BELL, NAKIAH
05:07		41-45	V 4	ASSIST by KING, CHRISTEN
04:38	MISSED LAYUP by BROCK, JORDAN			Addid by King, Child Lin
04:38	REBOUND (OFF) by TEAM			
04:38	TEESCHE (CIT) by TEIWI			BLOCK by BAUMAN, SYDNEY
04:34	MISSED 3PTR by BRADY, KESHA			
04:34	,			REBOUND (DEF) by TEAM
04:18				MISSED JUMPER by KING, CHRISTEN
04:18				REBOUND (OFF) by TROECKLER, ALLIE
04:18	FOUL (PERSONAL) by WILKINSON, ANACIA			
04:18				MISSED FT by TROECKLER, ALLIE
04:18				REBOUND (OFF) by TEAM
04:18		42-45	V 3	GOOD! FT by TROECKLER, ALLIE
03:56	TURNOVER (BADPASS) by CANTRELL, LACY			
03:56				STEAL by BAUMAN, SYDNEY
03:44				MISSED LAYUP by TROECKLER, ALLIE
03:44	BLOCK by WILKINSON, ANACIA			
00.00				REBOUND (OFF) by TROECKLER, ALLIE
03:39		1 44 45	1 1/4	COODI LAVIDE EL KING CUDICTENIDATI
03:36		44-45	V 1	GOOD! LAYUP by KING, CHRISTEN [PNT]
	FOUL (PERSONAL) by BROCK, JORDAN	44-45	V1	ASSIST by TROECKLER, ALLIE

Time	VISITORS: Tennessee Tech	Score	Margin	HOME: SIUE
03:24	MISSED LAYUP by ALEXANDER, KENTORIA			
03:21	REBOUND (OFF) by CANTRELL, LACY			
03:21				FOUL (PERSONAL) by TROECKLER, ALLIE
03:21	GOOD! FT by CANTRELL, LACY	45-46	V 1	
03:21				SUB OUT: BAUMAN, SYDNEY
03:21				SUB IN: AKUEN, ALEK
03:21	GOOD! FT by CANTRELL, LACY	45-47	V 2	
03:07		47-47	T	GOOD! LAYUP by KING, CHRISTEN [PNT]
02:50	GOOD! LAYUP by CANTRELL, LACY	47-49	V 2	
02:50				FOUL (PERSONAL) by AKUEN, ALEK
02:50	GOOD! FT by CANTRELL, LACY	47-50	V 3	
02:23				MISSED LAYUP by TROECKLER, ALLIE
02:23	BLOCK by WILKINSON, ANACIA			
02:17				REBOUND (OFF) by TROECKLER, ALLIE
02:17				MISSED 3PTR by BELL, NAKIAH
02:17	REBOUND (DEF) by TEAM			
02:05				FOUL (PERSONAL) by AKUEN, ALEK
02:05				SUB OUT: AKUEN, ALEK
02:05				SUB IN: BAUMAN, SYDNEY
02:01	GOOD! LAYUP by CANTRELL, LACY [PNT]	47-52	V 5	
02:01				FOUL (PERSONAL) by BAUMAN, SYDNEY
02:01	GOOD! FT by CANTRELL, LACY	47-53	V 6	
01:43				TURNOVER (BADPASS) by BELL, NAKIAH
01:35	TURNOVER (TRAVEL) by BRADY, KESHA			
01:16				MISSED 3PTR by ALSTON, JAY'NEE
01:13				REBOUND (OFF) by TROECKLER, ALLIE
00:53				MISSED JUMPER by BELL, NAKIAH
00:50				REBOUND (OFF) by TROECKLER, ALLIE
00:36		50-53	V 3	GOOD! 3PTR by KING, CHRISTEN
00:36				ASSIST by BELL, NAKIAH
00:00	MISSED JUMPER by BRADY, KESHA			
00:00	REBOUND (OFF) by ALEXANDER, KENTORIA			

#### Tennessee Tech 53, SIUE 50

Points from (This Period)	TTU	SIE
In the Paint	6	14
Off Turns	0	10
2nd Chance	2	9
Fast Break	0	2
Bench	0	3

### Official Box Score Tennessee Tech vs SIUE Fourth Quarter Statistics Only February 28, 2019 at Vadalabene Center - Edwardsville, III.



#### **Tennessee Tech 8**

No.	Player	S	Pts	FG	3FG	FT	OR	DR	TR	PF	Α	TO	Blk	Stl	Min	+/-
00	HARRIS, AKIA		0	0-1	0-0	0-0	0	0	0	0	0	0	0	0	8	-4
02	BROCK, JORDAN		3	1-2	1-2	0-2	0	0	0	1	0	0	0	0	6	-3
11	ALEXANDER, KENTORIA		0	0-1	0-1	0-0	1	1	2	2	1	1	0	0	10	-5
14	BUCKNER, ABBY		0	0-3	0-3	0-0	1	0	1	1	0	0	0	0	10	-5
44	CANTRELL, LACY		2	1-5	0-0	0-0	1	3	4	0	0	0	0	0	8	-1
15	WILKINSON, ANACIA		0	0-0	0-0	0-0	0	0	0	0	0	0	0	0	0	0
20	BRADY, KESHA		3	1-2	0-0	1-2	1	0	1	2	0	0	0	0	7	-3
33	COLEMAN, MACKENZIE		0	0-0	0-0	0-0	1	0	1	0	0	3	0	0	2	-4
	TEAM						1	0	1	0		0				
	TOTALS		8	3-14	1-6	1-4	6	4	10	6	1	4	0	0	50	

Shooting By Period

Period	FG	FG%	3FG	3FG%	FT	FT%
Game	21-52	40.4%	7-15	46.7%	12-15	80.0%

#### **SIUE 13**

No.	Player	S	Pts	FG	3FG	FT	OR	DR	TR	PF	Α	TO	Blk	Stl	Min	+/-
01	KING, CHRISTEN		7	2-2	0-0	3-4	0	1	1	1	0	1	0	0	10	5
02	BELL, NAKIAH		2	1-2	0-1	0-2	0	1	1	0	2	1	0	0	10	5
05	ALSTON, JAY'NEE		0	0-2	0-1	0-0	0	0	0	1	0	1	0	1	10	5
14	JONES, MICAH		0	0-0	0-0	0-0	0	0	0	0	0	0	0	0	0	0
34	BAUMAN, SYDNEY		2	1-1	0-0	0-2	0	2	2	1	0	0	1	0	8	5
11	KEITH, MIKIA		0	0-0	0-0	0-0	0	0	0	0	0	0	0	0	0	0
12	KOEHLER, KAI		0	0-0	0-0	0-0	0	0	0	0	0	0	0	0	0	0
21	AKUEN, ALEK		0	0-0	0-0	0-0	0	0	0	0	0	0	1	0	2	0
23	TROECKLER, ALLIE		2	1-2	0-0	0-0	2	2	4	1	0	1	1	0	10	5
35	HALL, MIKALA		0	0-0	0-0	0-0	0	0	0	0	0	0	0	0	0	0
	TEAM						1	0	1	0		0				
	TOTALS		13	5-9	0-2	3-8	3	6	9	4	2	4	3	1	50	

 Shooting By Period
 FG
 FG%
 3FG
 3FG%
 FT
 FT%

 Game
 25-59
 42.4%
 3-17
 17.6%
 10-19
 52.6%

<u>Game Notes:</u>
Officials: **Stacey Lee,Jason Schmitz,Kerry Winders** 

Score	1st	2nd	3rd	4th	TOT
TTU	17	20	16	8	61
SIE	17	10	23	13	63

Points from (This Period)	110	SIE
In the Paint	4	4
Off Turns	2	4
2nd Chance	4	0
Fast Break	0	1
Bench	3	2

## Official Play-By-Play Tennessee Tech vs SIUE Fourth Quarter February 28, 2019 at Vadalabene Center - Edwardsville, III.



#### Period 4 Starters:

Tennessee Tech: 00 HARRIS,AKIA; 11 ALEXANDER,KENTORIA; 14 BUCKNER,ABBY; 44 CANTRELL,LACY; 2 BROCK,JORDAN; SIUE: 1 KING,CHRISTEN; 2 BELL,NAKIAH; 5 ALSTON,JAY'NEE; 14 JONES,MICAH; 34 BAUMAN,SYDNEY;

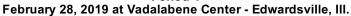
Time	VISITORS: Tennessee Tech	Score	Margin	HOME: SIUE
09:40				MISSED JUMPER by ALSTON, JAY'NEE
09:37	REBOUND (DEF) by CANTRELL, LACY			
09:29	MISSED 3PTR by BUCKNER, ABBY			
09:26				REBOUND (DEF) by BELL, NAKIAH
09:09				MISSED 3PTR by BELL, NAKIAH
09:07				REBOUND (OFF) by TEAM
08:59				MISSED LAYUP by TROECKLER, ALLIE
08:59	FOLIL (PERSONAL) by RROOK LORDAN			REBOUND (OFF) by TROECKLER, ALLIE
08:59 08:59	FOUL (PERSONAL) by BROCK, JORDAN SUB OUT: BROCK, JORDAN			
08:59	SUB IN: BRADY, KESHA			
08:50	SUB IN. BRADT, RESHA			TURNOVER (BADPASS) by BELL, NAKIAH
08:39	MISSED LAYUP by HARRIS, AKIA			TOTALOVER (BADI AGO) BY BEEE, NAMAN
08:36	WIGGED EXTOR BY FRANKE, FRANK			REBOUND (DEF) by BAUMAN, SYDNEY
08:28				MISSED 3PTR by ALSTON, JAY'NEE
08:24	REBOUND (DEF) by CANTRELL, LACY			
08:04	MISSED LAYUP by CANTRELL, LACY			
08:04				BLOCK by BAUMAN, SYDNEY
07:55	REBOUND (OFF) by BRADY, KESHA			
07:55	GOOD! LAYUP by BRADY, KESHA	50-55	V 5	
07:48	FOUL (PERSONAL) by ALEXANDER, KENTORIA			
07:48		51-55	V 4	GOOD! FT by KING, CHRISTEN [FB]
07:48				MISSED FT by KING, CHRISTEN
07:46	REBOUND (DEF) by CANTRELL, LACY			
07:26				FOUL (PERSONAL) by ALSTON, JAY'NEE
07:26	GOOD! FT by BRADY, KESHA	51-56	V 5	
07:26	SUB OUT: CANTRELL, LACY			
07:26	SUB IN: COLEMAN, MACKENZIE			
07:24	MISSED FT by BRADY, KESHA			
07:22	REBOUND (OFF) by COLEMAN, MACKENZIE			
07:21	TURNOVER (BADPASS) by COLEMAN, MACKENZIE			
07:21				STEAL by ALSTON, JAY'NEE
07:21	FOUL (PERSONAL) by ALEXANDER, KENTORIA			
07:09				FOUL (OFF) by TROECKLER, ALLIE
07:09				TURNOVER (OFFENSIVE) by TROECKLER, ALLIE
06:51	MISSED 3PTR by ALEXANDER, KENTORIA			
06:48	REBOUND (OFF) by BUCKNER, ABBY			
06:34	TURNOVER (TRAVEL) by COLEMAN, MACKENZIE			
06:04		53-56	V 3	GOOD! JUMPER by BELL, NAKIAH
05:59	TURNOVER (BADPASS) by ALEXANDER, KENTORIA			
05:32		55-56	V 1	GOOD! JUMPER by BAUMAN, SYDNEY
05:32	TURNOVER (TRAVEL) L. COLEMAN, MACKENTIE			ASSIST by BELL, NAKIAH
05:02	TURNOVER (TRAVEL) by COLEMAN, MACKENZIE			
05:02	SUB OUT: COLEMAN, MACKENZIE			
05:02 05:02	SUB IN: CANTRELL, LACY			CLID OLIT, DALIMANI CVDNIEV
				SUB OUT: BAUMAN, SYDNEY
05:02 04:36				SUB IN: AKUEN, ALEK
04:36				TURNOVER (BADPASS) by ALSTON, JAY'NEE
04:36	SUB OUT: HARRIS, AKIA			
04:36	SUB IN: BROCK, JORDAN			
04:30	MISSED JUMPER by CANTRELL, LACY			
04:21				BLOCK by AKUEN, ALEK
04:21	REBOUND (OFF) by TEAM			SECONO J PROCES, FILLING
04:13	GOOD! LAYUP by CANTRELL, LACY	55-58	V 3	
03:38		57-58	V 1	GOOD! JUMPER by KING, CHRISTEN
03:20				SUB OUT: AKUEN, ALEK
03:20				SUB IN: BAUMAN, SYDNEY
03:07	MISSED 3PTR by BROCK, JORDAN			
03:07				BLOCK by TROECKLER, ALLIE
03:04				REBOUND (DEF) by TROECKLER, ALLIE
03:04				FOUL (OFF) by KING, CHRISTEN
03:04				TURNOVER (OFFENSIVE) by KING, CHRISTEN
02:40	MISSED LAYUP by BRADY, KESHA			
02:37				REBOUND (DEF) by TROECKLER, ALLIE
02:19	FOUL (PERSONAL) by BRADY, KESHA			
02:19		58-58	Т	GOOD! FT by KING, CHRISTEN
02:19	SUB OUT: BRADY, KESHA			
02:19	SUB IN: HARRIS, AKIA			

HOME: SI	Margin	Score	VISITORS: Tennessee Tech	Time
			MISSED LAYUP by CANTRELL, LACY	01:46
REBOUND (DEF) by BAUMAN, SYD				01:41
GOOD! LAYUP by TROECKLER, A	H 3	61-58		01:18
ASSIST by BELL, NAP				01:18
TIMEOUT 30				01:18
	Т	61-61	GOOD! 3PTR by BROCK, JORDAN	01:07
			ASSIST by ALEXANDER, KENTORIA	01:07
GOOD! LAYUP by KING, CHRISTEN [I	H 2	63-61		00:47
			MISSED LAYUP by CANTRELL, LACY	00:28
			REBOUND (OFF) by ALEXANDER, KENTORIA	00:25
			TIMEOUT TEAM	00:21
			SUB OUT: BUCKNER, ABBY	00:21
			SUB IN: WILKINSON, ANACIA	00:21
FOUL (PERSONAL) by BAUMAN, SYD				00:14
· · · · · · · · · · · · · · · · · · ·			MISSED FT by BROCK, JORDAN	00:14
			REBOUND (OFF) by TEAM	00:14
			MISSED FT by BROCK, JORDAN	00:14
REBOUND (DEF) by KING, CHRIS				00:13
TIMEOUT 30				00:13
			SUB OUT: WILKINSON, ANACIA	00:13
			SUB IN: BUCKNER, ABBY	00:13
			SUB OUT: CANTRELL, LACY	00:13
			SUB IN: BRADY, KESHA	00:13
			FOUL (PERSONAL) by BUCKNER, ABBY	00:12
MISSED FT by BAUMAN, SYD			, ,	00:12
REBOUND (OFF) by T				00:12
neseens (enrys) n			SUB OUT: HARRIS, AKIA	00:12
			SUB IN: WILKINSON, ANACIA	00:12
MISSED FT by BAUMAN, SYD			COD III. THE MINOSIN, THE CONT	00:12
REBOUND (OFF) by TROECKLER, A				00:12
TEBESTE (ST.) Sy Tree English			FOUL (PERSONAL) by BRADY, KESHA	00:11
MISSED FT by BELL, NAP			1 0 0 2 (1 2 1 1 0 0 1 1 1 2 1 )	00:11
REBOUND (OFF) by T				00:11
THE BOOKED (CITY BY TH			SUB OUT: WILKINSON, ANACIA	00:11
			SUB IN: CANTRELL, LACY	00:11
MISSED FT by BELL, NAP			SSS III STATISTICS, ETGT	00:11
MICOLD I I SY DELL, IWA			REBOUND (DEF) by ALEXANDER, KENTORIA	00:11
			MISSED 3PTR by BUCKNER, ABBY	00:04
			REBOUND (OFF) by CANTRELL, LACY	00:04
			MISSED 3PTR by BUCKNER, ABBY	00:00
REBOUND (DEF) by Ti			MIGGED OF TRUY DOORNER, ADD I	00:00

### Tennessee Tech 61, SIUE 63

Points from (This Period)	TTU	SIE
In the Paint	4	4
Off Turns	2	4
2nd Chance	4	0
Fast Break	0	1
Bench	3	2

#### Official Scoring/Possession Reference Chart Tennessee Tech vs SIUE Period 1





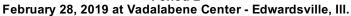
#### Period 1 Starters:

Tennessee Tech: 00 HARRIS,AKIA; 11 ALEXANDER,KENTORIA; 14 BUCKNER,ABBY; 44 CANTRELL,LACY; 2 BROCK,JORDAN; SIUE: 1 KING,CHRISTEN; 2 BELL,NAKIAH; 5 ALSTON,JAY'NEE; 14 JONES,MICAH; 34 BAUMAN,SYDNEY;

Time	VISITORS: Tennessee Tech	Score	Margin	HOME: SIUE
08:36		1-0	H 1	GOOD! FT by BAUMAN, SYDNEY
08:36		2-0	H 2	GOOD! FT by BAUMAN, SYDNEY
08:22	GOOD! LAYUP by CANTRELL, LACY	2-2	Т	
07:33		4-2	H 2	GOOD! LAYUP by BAUMAN, SYDNEY [FB]
07:16	GOOD! 3PTR by BUCKNER, ABBY	4-5	V 1	
06:57		6-5	H 1	GOOD! JUMPER by ALSTON, JAY'NEE
05:54	GOOD! LAYUP by ALEXANDER, KENTORIA	6-7	V 1	
05:46		8-7	H 1	GOOD! JUMPER by KING, CHRISTEN
05:26	GOOD! LAYUP by CANTRELL, LACY	8-9	V 1	
05:26	GOOD! FT by CANTRELL, LACY	8-10	V 2	
04:40		11-10	H 1	GOOD! 3PTR by ALSTON, JAY'NEE
03:45		13-10	H 3	GOOD! JUMPER by BAUMAN, SYDNEY
03:14	GOOD! LAYUP by WILKINSON, ANACIA	13-12	H 1	
02:20	GOOD! FT by HARRIS, AKIA	13-13	Т	
02:20	GOOD! FT by HARRIS, AKIA	13-14	V 1	
02:03		15-14	H 1	GOOD! LAYUP by KING, CHRISTEN
00:43		17-14	H 3	GOOD! JUMPER by KEITH, MIKIA [PNT]
00:28	GOOD! 3PTR by ALEXANDER, KENTORIA	17-17	Т	

Tennessee Tech 17, SIUE 17

#### Official Scoring/Possession Reference Chart Tennessee Tech vs SIUE Period 2





#### Period 2 Starters:

Tennessee Tech: 00 HARRIS,AKIA; 11 ALEXANDER,KENTORIA; 14 BUCKNER,ABBY; 44 CANTRELL,LACY; 2 BROCK,JORDAN; SIUE: 1 KING,CHRISTEN; 2 BELL,NAKIAH; 5 ALSTON,JAY'NEE; 14 JONES,MICAH; 34 BAUMAN,SYDNEY;

Time	VISITORS: Tennessee Tech	Score	Margin	HOME: SIUE
09:27	GOOD! JUMPER by HARRIS, AKIA [PNT]	17-19	V 2	
08:54		19-19	Т	GOOD! JUMPER by ALSTON, JAY'NEE [PNT]
06:17	GOOD! JUMPER by COLEMAN, MACKENZIE [PNT]	19-21	V 2	
05:58		20-21	V 1	GOOD! FT by HALL, MIKALA
05:58		21-21	Т	GOOD! FT by HALL, MIKALA
05:46	GOOD! FT by HARRIS, AKIA	21-22	V 1	
05:46	GOOD! FT by HARRIS, AKIA	21-23	V 2	
05:30		23-23	Т	GOOD! LAYUP by BAUMAN, SYDNEY [PNT]
05:21	GOOD! LAYUP by ALEXANDER, KENTORIA	23-25	V 2	
04:43		25-25	Т	GOOD! LAYUP by BAUMAN, SYDNEY [FB]
04:21		27-25	H 2	GOOD! LAYUP by HALL, MIKALA [FB]
04:07	GOOD! 3PTR by BRADY, KESHA	27-28	V 1	
03:33	GOOD! 3PTR by BROCK, JORDAN	27-31	V 4	
01:56	GOOD! JUMPER by BUCKNER, ABBY	27-33	V 6	
01:39	GOOD! FT by BRADY, KESHA [FB]	27-34	V 7	
01:39	GOOD! FT by BRADY, KESHA [FB]	27-35	V 8	
00:38	GOOD! LAYUP by BRADY, KESHA	27-37	V 10	

Tennessee Tech 37, SIUE 27

### Official Scoring/Possession Reference Chart Tennessee Tech vs SIUE Period 3



#### Period 3 Starters:

Tennessee Tech: 00 HARRIS,AKIA; 11 ALEXANDER,KENTORIA; 14 BUCKNER,ABBY; 44 CANTRELL,LACY; 2 BROCK,JORDAN; SIUE: 1 KING,CHRISTEN; 2 BELL,NAKIAH; 5 ALSTON,JAY'NEE; 14 JONES,MICAH; 34 BAUMAN,SYDNEY;

Time	VISITORS: Tennessee Tech	Score	Margin	HOME: SIUE
09:30	GOOD! 3PTR by BROCK, JORDAN	27-40	V 13	
09:06		29-40	V 11	GOOD! LAYUP by TROECKLER, ALLIE
08:54	GOOD! 3PTR by BROCK, JORDAN	29-43	V 14	
08:10	GOOD! LAYUP by CANTRELL, LACY	29-45	V 16	
07:56		30-45	V 15	GOOD! FT by BAUMAN, SYDNEY
07:39		32-45	V 13	GOOD! LAYUP by KING, CHRISTEN [FB]
07:02		34-45	V 11	GOOD! LAYUP by BAUMAN, SYDNEY
06:42		36-45	V 9	GOOD! LAYUP by KING, CHRISTEN [PNT]
05:44		38-45	V 7	GOOD! LAYUP by BAUMAN, SYDNEY
05:07		41-45	V 4	GOOD! 3PTR by BELL, NAKIAH
04:18		42-45	V 3	GOOD! FT by TROECKLER, ALLIE
03:36		44-45	V 1	GOOD! LAYUP by KING, CHRISTEN [PNT]
03:36		45-45	Т	GOOD! FT by KING, CHRISTEN
03:21	GOOD! FT by CANTRELL, LACY	45-46	V 1	
03:21	GOOD! FT by CANTRELL, LACY	45-47	V 2	
03:07		47-47	Т	GOOD! LAYUP by KING, CHRISTEN [PNT]
02:50	GOOD! LAYUP by CANTRELL, LACY	47-49	V 2	
02:50	GOOD! FT by CANTRELL, LACY	47-50	V 3	
02:01	GOOD! LAYUP by CANTRELL, LACY [PNT]	47-52	V 5	
02:01	GOOD! FT by CANTRELL, LACY	47-53	V 6	
00:36		50-53	V 3	GOOD! 3PTR by KING, CHRISTEN

Tennessee Tech 53, SIUE 50

## Official Scoring/Possession Reference Chart Tennessee Tech vs SIUE Period 4 February 28, 2019 at Vadalabene Center - Edwardsville, III.



#### Period 4 Starters:

Tennessee Tech: 00 HARRIS,AKIA; 11 ALEXANDER,KENTORIA; 14 BUCKNER,ABBY; 44 CANTRELL,LACY; 2 BROCK,JORDAN; SIUE: 1 KING,CHRISTEN; 2 BELL,NAKIAH; 5 ALSTON,JAY'NEE; 14 JONES,MICAH; 34 BAUMAN,SYDNEY;

Time	VISITORS: Tennessee Tech	Score	Margin	HOME: SIUE
07:55	GOOD! LAYUP by BRADY, KESHA	50-55	V 5	
07:48		51-55	V 4	GOOD! FT by KING, CHRISTEN [FB]
07:26	GOOD! FT by BRADY, KESHA	51-56	V 5	
06:04		53-56	V 3	GOOD! JUMPER by BELL, NAKIAH
05:32		55-56	V 1	GOOD! JUMPER by BAUMAN, SYDNEY
04:13	GOOD! LAYUP by CANTRELL, LACY	55-58	V 3	
03:38		57-58	V 1	GOOD! JUMPER by KING, CHRISTEN
02:19		58-58	Т	GOOD! FT by KING, CHRISTEN
02:19		59-58	H 1	GOOD! FT by KING, CHRISTEN
01:18		61-58	H 3	GOOD! LAYUP by TROECKLER, ALLIE
01:07	GOOD! 3PTR by BROCK, JORDAN	61-61	Т	
00:47		63-61	H 2	GOOD! LAYUP by KING, CHRISTEN [PNT]

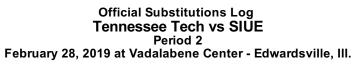
Tennessee Tech 61, SIUE 63

# Official Substitutions Log Tennessee Tech vs SIUE Period 1 February 28, 2019 at Vadalabene Center - Edwardsville, III.



VISITORS: Tennessee Tech	Time	Score	HOME: SIUE
00 HARRIS,AKIA			1 KING, CHRISTEN
11 ALEXANDER, KENTORIA			2 BELL,NAKIAH
14 BUCKNER, ABBY			5 ALSTON,JAY'NEE
44 CANTRELL, LACY			14 JONES,MICAH
2 BROCK, JORDAN			34 BAUMAN, SYDNEY
SUB OUT: 2 BROCK, JORDAN	07:54	2-2	
SUB IN: 20 BRADY,KESHA	07:54		
	05:26	9-8	SUB OUT: JONES,MICAH
	05:26		SUB IN: TROECKLER, ALLIE
SUB OUT: 00 HARRIS,AKIA	05:26		
SUB IN: 2 BROCK, JORDAN	05:26		
SUB OUT: 14 BUCKNER, ABBY	05:26		
SUB IN: 15 WILKINSON, ANACIA	05:26		
SUB OUT: 44 CANTRELL,LACY	05:26		
SUB IN: 33 COLEMAN, MACKENZIE	05:26		
	02:29	12-13	SUB OUT: BELL,NAKIAH
	02:29		SUB IN: KEITH, MIKIA
SUB OUT: 11 ALEXANDER, KENTORIA	02:29		
SUB IN: 00 HARRIS,AKIA	02:29		
SUB OUT: 15 WILKINSON, ANACIA	02:29		
SUB IN: 14 BUCKNER, ABBY	02:29		
	02:03	14-15	SUB OUT: BAUMAN, SYDNEY
	02:03		SUB IN: AKUEN,ALEK
SUB OUT: 20 BRADY,KESHA	01:45	14-15	
SUB IN: 11 ALEXANDER, KENTORIA	01:45		
	01:11	14-15	SUB OUT: KING, CHRISTEN
	01:11		SUB IN: HALL, MIKALA

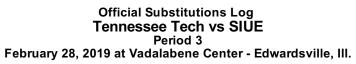
Tennessee Tech 17, SIUE 17





VISITORS: Tennessee Tech	Time	Score	HOME: SIUE
00 HARRIS,AKIA			1 KING, CHRISTEN
11 ALEXANDER,KENTORIA			2 BELL,NAKIAH
14 BUCKNER, ABBY			5 ALSTON, JAY'NEE
44 CANTRELL, LACY			14 JONES,MICAH
2 BROCK, JORDAN			34 BAUMAN, SYDNEY
	07:08	19-19	SUB OUT: TROECKLER,ALLIE
	07:08		SUB IN: BAUMAN, SYDNEY
SUB OUT: 2 BROCK, JORDAN	07:08		
SUB IN: 14 BUCKNER, ABBY	07:08		
SUB OUT: 15 WILKINSON, ANACIA	07:08		
SUB IN: 20 BRADY, KESHA	07:08		
SUB OUT: 44 CANTRELL,LACY	07:08		
SUB IN: 33 COLEMAN, MACKENZIE	07:08		
	05:58	21-20	SUB OUT: ALSTON, JAY'NEE
	05:58		SUB IN: BELL,NAKIAH
	04:21	25-27	SUB OUT: AKUEN,ALEK
	04:21		SUB IN: KOEHLER,KAI
	04:21		SUB OUT: HALL,MIKALA
	04:21		SUB IN: JONES, MICAH
SUB OUT: 00 HARRIS,AKIA	04:21		
SUB IN: 2 BROCK, JORDAN	04:21		
	02:59	31-27	SUB OUT: KEITH, MIKIA
	02:59		SUB IN: ALSTON, JAY'NEE
	02:10	31-27	SUB OUT: JONES,MICAH
	02:10		SUB IN: TROECKLER, ALLIE
	01:39	34-27	SUB OUT: BAUMAN, SYDNEY
	01:39		SUB IN: AKUEN,ALEK
	01:18	35-27	SUB OUT: KOEHLER,KAI
	01:18		SUB IN: HALL, MIKALA

Tennessee Tech 37, SIUE 27





VISITORS: Tennessee Tech	Time	Score	HOME: SIUE
00 HARRIS,AKIA			1 KING, CHRISTEN
11 ALEXANDER, KENTORIA			2 BELL,NAKIAH
14 BUCKNER,ABBY			5 ALSTON, JAY'NEE
44 CANTRELL,LACY			14 JONES,MICAH
2 BROCK, JORDAN			34 BAUMAN, SYDNEY
SUB OUT: 44 CANTRELL,LACY	07:56	45-29	
SUB IN: 20 BRADY,KESHA	07:56		
SUB OUT: 00 HARRIS,AKIA	07:56		
SUB IN: 33 COLEMAN, MACKENZIE	07:56		
SUB OUT: 33 COLEMAN, MACKENZIE	06:57	45-34	
SUB IN: 15 WILKINSON,ANACIA	06:57		
SUB OUT: 14 BUCKNER, ABBY	05:37	45-38	
SUB IN: 44 CANTRELL,LACY	05:37		
	03:21	46-45	SUB OUT: BAUMAN,SYDNEY
	03:21		SUB IN: AKUEN,ALEK
	02:05	50-47	SUB OUT: AKUEN,ALEK
	02:05		SUB IN: BAUMAN, SYDNEY

Tennessee Tech 53, SIUE 50

# Official Substitutions Log Tennessee Tech vs SIUE Period 4 February 28, 2019 at Vadalabene Center - Edwardsville, III.



VISITORS: Tennessee Tech	Time	Score	HOME: SIUE
00 HARRIS,AKIA			1 KING,CHRISTEN
11 ALEXANDER, KENTORIA			2 BELL,NAKIAH
14 BUCKNER, ABBY			5 ALSTON, JAY'NEE
44 CANTRELL,LACY			14 JONES,MICAH
2 BROCK, JORDAN			34 BAUMAN, SYDNEY
SUB OUT: 2 BROCK, JORDAN	08:59	-	
SUB IN: 20 BRADY,KESHA	08:59		
SUB OUT: 44 CANTRELL,LACY	07:26	56-51	
SUB IN: 33 COLEMAN, MACKENZIE	07:26		
SUB OUT: 33 COLEMAN, MACKENZIE	05:02	56-55	
SUB IN: 44 CANTRELL, LACY	05:02		
	05:02		SUB OUT: BAUMAN, SYDNEY
	05:02		SUB IN: AKUEN,ALEK
SUB OUT: 00 HARRIS,AKIA	04:36	56-55	
SUB IN: 2 BROCK, JORDAN	04:36		
	03:20	58-57	SUB OUT: AKUEN,ALEK
	03:20		SUB IN: BAUMAN, SYDNEY
SUB OUT: 20 BRADY,KESHA	02:19	58-58	
SUB IN: 00 HARRIS,AKIA	02:19		
SUB OUT: 14 BUCKNER, ABBY	00:21	61-63	
SUB IN: 15 WILKINSON, ANACIA	00:21		
SUB OUT: 15 WILKINSON,ANACIA	00:13	61-63	
SUB IN: 14 BUCKNER, ABBY	00:13		
SUB OUT: 44 CANTRELL,LACY	00:13		
SUB IN: 20 BRADY,KESHA	00:13		
SUB OUT: 00 HARRIS,AKIA	00:12	61-63	
SUB IN: 15 WILKINSON,ANACIA	00:12		
SUB OUT: 15 WILKINSON,ANACIA	00:11	61-63	
SUB IN: 44 CANTRELL, LACY	00:11		

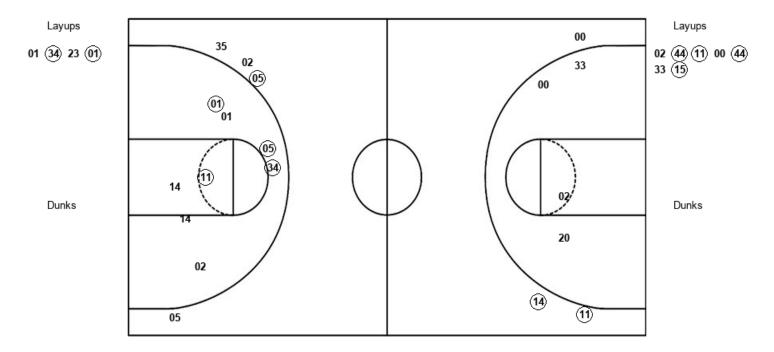
Tennessee Tech 61, SIUE 63

## Official Shot Chart Tennessee Tech vs SIUE PERIOD 1 Shots February 28, 2019 at Vadalabene Center - Edwardsville, III.





#### SIUE



SIE : Period 1	Made	Att	Pct
Layups	2	4	50.0
Dunks	0	0	0
2PT Field Goals	6	12	50.0
3PT Field Goals	1	4	25.0
Total Field Goals	7	16	43.8

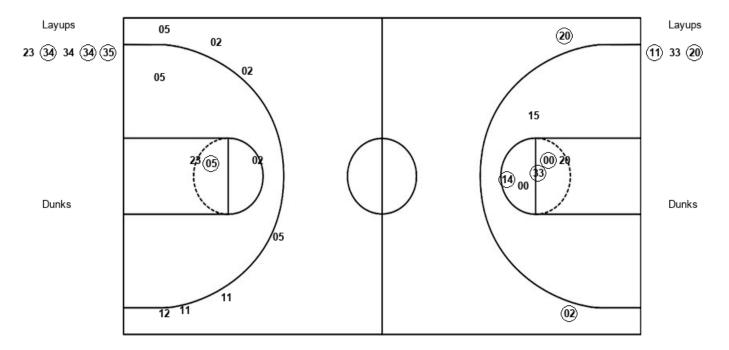
TTU : Period 1	Made	Att	Pct
Layups	4	7	57.1
Dunks	0	0	0
2PT Field Goals	4	11	36.4
3PT Field Goals	2	3	66.7
Total Field Goals	6	14	42.9

# Official Shot Chart Tennessee Tech vs SIUE PERIOD 2 Shots February 28, 2019 at Vadalabene Center - Edwardsville, III.





#### SIUE



SIE : Period 2	Made	Att	Pct
Layups	3	5	60.0
Dunks	0	0	0
2PT Field Goals	4	9	44.4
3PT Field Goals	0	7	0.00
Total Field Goals	4	16	25.0

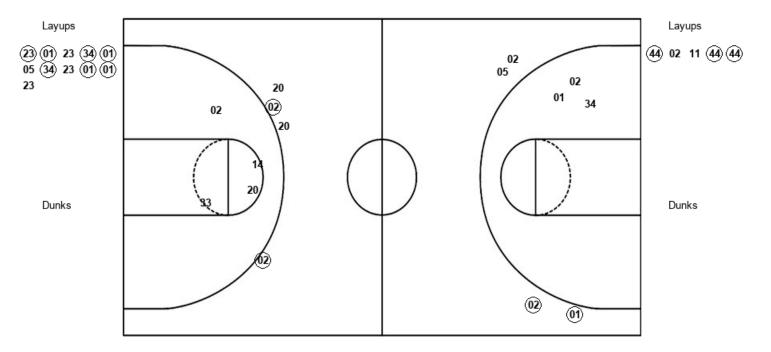
TTU : Period 2	Made	Att	Pct
Layups	2	3	66.7
Dunks	0	0	0
2PT Field Goals	5	9	55.6
3PT Field Goals	2	2	100.0
Total Field Goals	7	11	63.6

### Official Shot Chart Tennessee Tech vs SIUE PERIOD 3 Shots

February 28, 2019 at Vadalabene Center - Edwardsville, III.



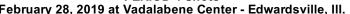
#### SIUE



SIE : Period 3	Made	Att	Pct
Layups	7	11	63.6
Dunks	0	0	0
2PT Field Goals	7	14	50.0
3PT Field Goals	2	4	50.0
Total Field Goals	9	18	50.0

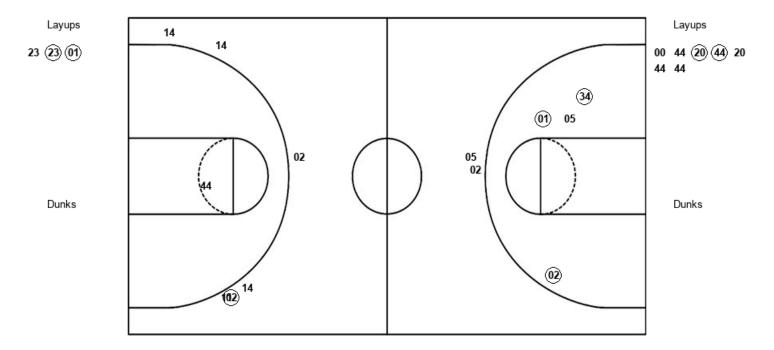
TTU: Period 3	Made	Att	Pct
Layups	3	5	60.0
Dunks	0	0	0
2PT Field Goals	3	9	33.3
3PT Field Goals	2	4	50.0
Total Field Goals	5	13	38.5

# Official Shot Chart Tennessee Tech vs SIUE PERIOD 4 Shots February 28, 2019 at Vadalabene Center - Edwardsville, III.





#### SIUE



SIE : Period 4	Made	Att	Pct
Layups	2	3	66.7
Dunks	0	0	0
2PT Field Goals	5	7	71.4
3PT Field Goals	0	2	0.00
Total Field Goals	5	9	55.6

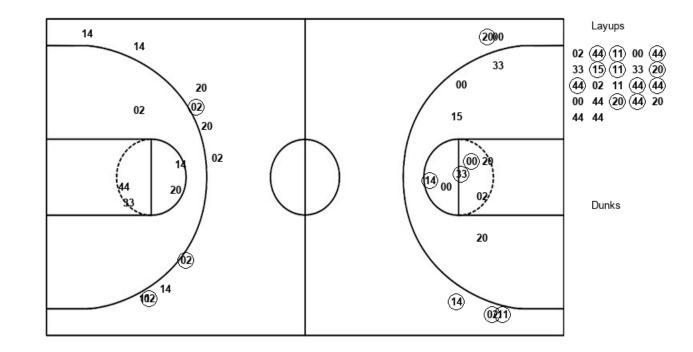
TTU : Period 4	Made	Att	Pct
Layups	2	7	28.6
Dunks	0	0	0
2PT Field Goals	2	8	25.0
3PT Field Goals	1	6	16.7
Total Field Goals	3	14	21.4

### Official Shot Chart Tennessee Tech vs SIUE Tennessee Tech Team Shots February 28, 2019 at Vadalabene Center - Edwardsville, III.





Dunks



TTU : Period 1	Made	Att	Pct
Layups	4	7	57.1
Dunks	0	0	0
2PT Field Goals	4	11	36.4
3PT Field Goals	2	3	66.7
Total Field Goals	6	14	42.9

TTU : Period 3	Made	Att	Pct
Layups	3	5	60.0
Dunks	0	0	0
2PT Field Goals	3	9	33.3
3PT Field Goals	2	4	50.0
Total Field Goals	5	13	38.5

TTU : Period 2	Made	Att	Pct
Layups	2	3	66.7
Dunks	0	0	0
2PT Field Goals	5	9	55.6
3PT Field Goals	2	2	100.0
Total Field Goals	7	11	63.6

TTU : Period 4	Made	Att	Pct
Layups	2	7	28.6
Dunks	0	0	0
2PT Field Goals	2	8	25.0
3PT Field Goals	1	6	16.7
Total Field Goals	3	14	21.4

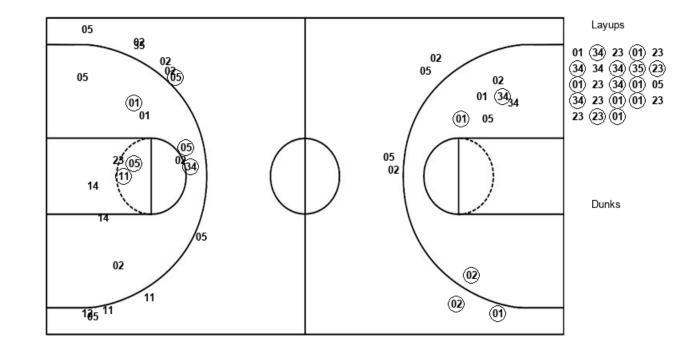
### Official Shot Chart Tennessee Tech vs SIUE SIUE Team Shots

#### February 28, 2019 at Vadalabene Center - Edwardsville, III.





Dunks



SIE : Period 1	Made	Att	Pct
Layups	2	4	50.0
Dunks	0	0	0
2PT Field Goals	6	12	50.0
3PT Field Goals	1	4	25.0
Total Field Goals	7	16	43.8

SIE : Period 3	Made	Att	Pct
Layups	7	11	63.6
Dunks	0	0	0
2PT Field Goals	7	14	50.0
3PT Field Goals	2	4	50.0
Total Field Goals	9	18	50.0

SIE : Period 2	Made	Att	Pct
Layups	3	5	60.0
Dunks	0	0	0
2PT Field Goals	4	9	44.4
3PT Field Goals	0	7	0.00
Total Field Goals	4	16	25.0

SIE : Period 4	Made	Att	Pct
Layups	2	3	66.7
Dunks	0	0	0
2PT Field Goals	5	7	71.4
3PT Field Goals	0	2	0.00
Total Field Goals	5	9	55.6