FINAL SCORE



Appalachian St.

94

UT Arlington

99

January 11, 2019 ● College Park Center - Arlington, Texas

FINAL STATISTICS

Official Box Score Appalachian St. vs UT Arlington Game Totals -- Final Statistics January 11, 2019 at College Park Center - Arlington, Texas

Appalachian St. 94

	TOTALS		94	31-61	7-15	25-30	5	32	37	29	15	23	1	3	250	
	Team						0	0	0	0		0				
20	Bigott, Brooke		3	1-1	0-0	1-2	1	1	2	2	1	1	0	0	13	-6
14	Hampton, Armani		0	0-0	0-0	0-0	0	0	0	0	0	0	0	0	2	-4
04	Mathews, Nicola		2	0-2	0-1	2-2	0	0	0	0	1	1	0	0	11	0
03	Wilson, Tierra		17	5-12	2-6	5-6	0	0	0	2	1	0	0	1	34	-2
01	Calder, Maya		16	6-9	0-0	4-5	1	10	11	4	1	2	1	0	32	-2
42	Plummer, Bayley		2	1-4	0-0	0-0	2	8	10	4	2	2	0	0	26	2
34	Story, Madi		0	0-3	0-1	0-0	0	2	2	6	0	1	0	0	14	-3
30	Gosnell, Lainey		19	6-11	3-4	4-4	1	6	7	4	0	6	0	0	37	-4
23	Polacek, Ashley		26	9-10	2-3	6-6	0	2	2	2	5	8	0	1	45	-4
05	Stanley, Pre		9	3-9	0-0	3-5	0	3	3	5	4	2	0	1	36	-2
No.	Player	S	Pts	FG	3FG	FT	OR	DR	TR	PF	Α	TO	Blk	Stl	Min	+/-

Shooting By Period						
Period	FG	FG%	3FG	3FG%	FT	FT%
1st Qtr	7-15	47%	1-2	50%	5-6	83%
2nd Qtr	6-13	46%	0-2	00%	1-2	50%
3rd Qtr	7-14	50%	3-6	50%	4-4	100%
4th Qtr	7-10	70%	1-1	100%	11-13	85%
5th Qtr	3-4	75%	1-1	100%	2-3	67%
6th Qtr	1-5	20%	1-3	33%	2-2	100%
1st Half	13-28	46%	1-4	25%	6-8	75%
2nd Half	14-24	58%	4-7	57%	15-17	88%
Game	31-61	50.8%	7-15	46.7%	25-30	83.3%

Last FG: 6th-02:39 Biggest Run: 7-0 Largest lead: By 3 at 1-02:12 Technical Fouls: None.

UT Arlington 99

	TOTALS		gg	33-74	8-19	25-35	13	23	36	27	23	16	5	15	250	
	Team						0	0	0	0		0				
24	Evans, Aysia		1	0-2	0-1	1-2	0	0	0	3	1	0	0	0	9	-1
20	Chastain, Claire		10	4-6	2-2	0-0	0	0	0	5	1	1	0	1	16	-1
13	Machado, Daiane		0	0-2	0-0	0-0	0	2	2	0	1	1	0	0	8	-10
03	Dossey, Misty		0	0-0	0-0	0-0	0	0	0	1	0	1	1	0	2	-3
01	Mcgowen, Laurynn		8	1-4	0-1	6-10	1	2	3	3	1	2	1	1	24	-4
41	Ferrell, Katie		21	8-18	0-0	5-6	5	12	17	4	6	3	2	3	47	13
21	Milton, Terryn		7	2-10	0-3	3-4	2	3	5	3	7	2	0	2	42	3
12	Alexander, Brooke		8	3-10	2-6	0-0	1	1	2	1	1	1	0	0	25	14
02	Billie, Lauren		15	5-6	3-4	2-2	2	1	3	5	1	2	0	2	31	7
00	Johnson, Cierra		29	10-16	1-2	8-11	2	2	4	2	4	3	1	6	46	7
No.	Player	S	Pts	FG	3FG	FT	OR	DR	TR	PF	Α	TO	Blk	Stl	Min	+/-

Shooting By Period						
Period	FG	FG%	3FG	3FG%	FT	FT%
1st Qtr	9-13	69%	3-3	100%	5-6	83%
2nd Qtr	4-14	29%	2-8	25%	1-4	25%
3rd Qtr	8-19	42%	2-5	40%	8-9	89%
4th Qtr	7-15	47%	1-2	50%	2-2	100%
5th Qtr	3-6	50%	0-1	00%	3-6	50%
6th Qtr	2-7	29%	0-0	0%	6-8	75%
1st Half	13-27	48%	5-11	45%	6-10	60%
2nd Half	15-34	44%	3-7	43%	10-11	91%
Game	33-74	44.6%	8-19	42.1%	25-35	71.4%

Last FG: 6th-00:01 Biggest Run: 10-0 Largest lead: By 10 at 2-04:46 Technical Fouls: None.

Game Notes: Officials: Bill Larence, Jennifer White, Ashley Gilpin Attendance: 836

Start Time: 2019-01-11 01:02:25 End Time: 2019-01-11 03:35:21 Game Duration: 152 Conference Game;

	Score	1st	2nd	3rd	4th	5th	6th	TOT
	ASU	20	13	21	26	9	5	94
ľ	LITA	26	4.4	26	17	٥	10	00

ASU led for 4:31. UTA led for 36:58. Game was tied for 8:31. Times tied: 24 Lead Changes: 12

Points from	ASU	UTA
In the Paint	30	32
Off Turns	16	19
2nd Chance	10	11
Fast Break	13	22
Bench	38	19

Official Box Score Appalachian St. vs UT Arlington First Half Statistics Only January 11, 2019 at College Park Center - Arlington, Texas

Appalachian St. 33

No.	Player	S	Pts	FG	3FG	FT	OR	DR	TR	PF	Α	TO	Blk	Stl	Min	+/-
05	Stanley, Pre		2	1-4	0-0	0-0	0	1	1	2	2	1	0	0	14	-11
14	Hampton, Armani		0	0-0	0-0	0-0	0	0	0	0	0	0	0	0	2	-2
20	Bigott, Brooke		3	1-1	0-0	1-2	1	0	1	1	0	0	0	0	7	0
23	Polacek, Ashley		6	3-4	0-1	0-0	0	0	0	2	0	3	0	0	15	-3
30	Gosnell, Lainey		2	1-2	0-0	0-0	1	1	2	1	0	1	0	0	8	-4
34	Story, Madi		0	0-2	0-0	0-0	0	1	1	2	0	1	0	0	6	-10
42	Plummer, Bayley		0	0-2	0-0	0-0	2	5	7	1	1	1	0	0	16	-5
01	Calder, Maya		8	3-4	0-0	2-2	0	4	4	1	1	1	0	0	11	5
03	Wilson, Tierra		10	4-7	1-2	1-2	0	0	0	0	0	0	0	1	13	10
04	Mathews, Nicola		2	0-2	0-1	2-2	0	0	0	0	1	1	0	0	7	0
	Team		0	0-0	0-0	0-0	0	0	0	0	0	0	0	0	0	
	TOTALS		33	13-28	1-4	6-8	4	12	16	10	5	9	0	1	100	

Shooting By Period

Shooting by Penot	,					
Period	FG	FG%	3FG	3FG%	FT	FT%
1st Qtr	7-15	47%	1-2	50%	5-6	83%
2nd Qtr	6-13	46%	0-2	00%	1-2	50%
1st Half	13-28	46%	1-4	25%	6-8	75%
Game	31-61	50.8%	7-15	46.7%	25-30	83.3%

Last FG Half: ASU 2nd-00:23

UT Arlington 37

Player	S F	ts	FG	3FG	FT	OR	DR	TR	PF	Α	TO	Blk	Stl	Min	+/-
Johnson, Cierra		2	1-2	0-0	0-2	1	2	3	1	3	2	1	3	15	6
Mcgowen, Laurynn		5	1-2	0-1	3-4	0	1	1	1	0	0	0	0	9	-8
Billie, Lauren		6	2-2	2-2	0-0	0	1	1	2	1	1	0	0	10	16
Dossey, Misty		0	0-0	0-0	0-0	0	0	0	1	0	1	1	0	2	-3
Alexander, Brooke		8	3-7	2-5	0-0	1	0	1	0	1	1	0	0	14	11
Machado, Daiane		0	0-2	0-0	0-0	0	2	2	0	1	1	0	0	8	-10
Chastain, Claire		3	1-1	1-1	0-0	0	0	0	2	0	1	0	0	4	-4
Milton, Terryn		2	1-4	0-1	0-0	0	1	1	1	1	0	0	0	15	6
Evans, Aysia		1	0-1	0-1	1-2	0	0	0	2	1	0	0	0	6	-6
Ferrell, Katie	1	0	4-6	0-0	2-2	1	4	5	1	2	1	1	2	17	12
Team		0	0-0	0-0	0-0	0	0	0	0	0	0	0	0	0	
TOTALS	3	7	13-27	5-11	6-10	3	11	14	11	10	8	3	5	100	
	Payer Johnson, Cierra Mcgowen, Laurynn Billie, Lauren Dossey, Misty Alexander, Brooke Machado, Daiane Chastain, Claire Milton, Terryn Evans, Aysia Ferrell, Katie Team	Player S F Johnson, Cierra Mcgowen, Laurynn Billie, Lauren Dossey, Misty Alexander, Brooke Machado, Daiane Chastain, Claire Milton, Terryn Evans, Aysia Ferrell, Katie 1 Team	Player S Pts Johnson, Cierra 2 Mcgowen, Laurynn 5 Billie, Lauren 6 Dossey, Misty 0 Alexander, Brooke 8 Machado, Daiane 0 Chastain, Claire 3 Milton, Terryn 2 Evans, Aysia 1 Ferrell, Katie 10 Team 0	Player S Pts FG Johnson, Cierra 2 1-2 Mcgowen, Laurynn 5 1-2 Billie, Lauren 6 2-2 Dossey, Misty 0 0-0 Alexander, Brooke 8 3-7 Machado, Daiane 0 0-2 Chastain, Claire 3 1-1 Milton, Terryn 2 1-4 Evans, Aysia 1 0-1 Ferrell, Katie 10 4-6 Team 0 0-0	Player S Pts FG 3FG Johnson, Cierra 2 1-2 0-0 Mcgowen, Laurynn 5 1-2 0-1 Billie, Lauren 6 2-2 2-2 Dossey, Misty 0 0-0 0-0 Alexander, Brooke 8 3-7 2-5 Machado, Daiane 0 0-2 0-0 Chastain, Claire 3 1-1 1-1 Milton, Terryn 2 1-4 0-1 Evans, Aysia 1 0-1 0-1 Ferrell, Katie 10 4-6 0-0 Team 0 0-0 0-0	Player S Pts FG 3FG FT Johnson, Cierra 2 1-2 0-0 0-2 Mcgowen, Laurynn 5 1-2 0-1 3-4 Billie, Lauren 6 2-2 2-2 0-0 Dossey, Misty 0 0-0 0-0 0-0 Alexander, Brooke 8 3-7 2-5 0-0 Machado, Daiane 0 0-2 0-0 0-0 Chastain, Claire 3 1-1 1-1 0-0 Milton, Terryn 2 1-4 0-1 0-0 Evans, Aysia 1 0-1 0-1 1-2 Ferrell, Katie 10 4-6 0-0 2-2 Team 0 0-0 0-0 0-0	Player S Pts FG 3FG FT OR Johnson, Cierra 2 1-2 0-0 0-2 1 Mcgowen, Laurynn 5 1-2 0-1 3-4 0 Billie, Lauren 6 2-2 2-2 0-0 0 Dossey, Misty 0 0-0 0-0 0-0 0 Alexander, Brooke 8 3-7 2-5 0-0 1 Machado, Daiane 0 0-2 0-0 0-0 0 Chastain, Claire 3 1-1 1-1 0-0 0 Milton, Terryn 2 1-4 0-1 0-0 0 Evans, Aysia 1 0-1 0-1 1-2 0 Ferrell, Katie 10 4-6 0-0 2-2 1 Team 0 0-0 0-0 0-0 0	Player S Pts FG 3FG FT OR DR Johnson, Cierra 2 1-2 0-0 0-2 1 2 Mcgowen, Laurynn 5 1-2 0-1 3-4 0 1 Billie, Lauren 6 2-2 2-2 0-0 0 0 1 Dossey, Misty 0 0-0 0-0 0-0 0 0 0 0 Alexander, Brooke 8 3-7 2-5 0-0 1 0 0 0 Alexander, Brooke 8 3-7 2-5 0-0 1 0	Player S Pts FG 3FG FT OR DR TR Johnson, Cierra 2 1-2 0-0 0-2 1 2 3 Mcgowen, Laurynn 5 1-2 0-1 3-4 0 1 1 Billie, Lauren 6 2-2 2-2 0-0 0 1 1 Dossey, Misty 0 0-0 0-0 0-0 0 0 0 0 Alexander, Brooke 8 3-7 2-5 0-0 1 0 1 Machado, Daiane 0 0-2 0-0 0-0 0 2 2 Chastain, Claire 3 1-1 1-1 0-0 0 0 0 Milton, Terryn 2 1-4 0-1 0-0 0 1 1 Evans, Aysia 1 0-1 0-1 1-2 0 0 0 Ferrell, Katie 10 4-6 0-0	Player S Pts FG 3FG FT OR DR TR PF Johnson, Cierra 2 1-2 0-0 0-2 1 2 3 1 Mcgowen, Laurynn 5 1-2 0-1 3-4 0 1 1 1 1 Billie, Lauren 6 2-2 2-2 0-0 0 1 1 2 Dossey, Misty 0 0-0 0-0 0-0 0 0 0 1 1 2 Alexander, Brooke 8 3-7 2-5 0-0 1 0 1 0 Machado, Daiane 0 0-2 0-0 0-0 0 2 2 0 Chastain, Claire 3 1-1 1-1 0-0 0 0 2 2 Milton, Terryn 2 1-4 0-1 0-0 0 1 1 1 Evans, Aysia 1 0-1	Player S Pts FG 3FG FT OR DR TR PF A Johnson, Cierra 2 1-2 0-0 0-2 1 2 3 1 3 Mcgowen, Laurynn 5 1-2 0-1 3-4 0 1 1 1 0 Billie, Lauren 6 2-2 2-2 0-0 0 1 1 2 1 Dossey, Misty 0 0-0 0-0 0-0 0 0 0 1 0 1 0 Alexander, Brooke 8 3-7 2-5 0-0 1 0 1 0 1 0 1 0 1 0 1 0 1 0 1 0 1 0 1 0 1 0 1 0 1 0 1 0 1 0 1 0 1 0 1 0 1 0	Player S Pts FG 3FG FT OR DR TR PF A TO Johnson, Cierra 2 1-2 0-0 0-2 1 2 3 1 3 2 Mcgowen, Laurynn 5 1-2 0-1 3-4 0 1 1 1 0 0 Billie, Lauren 6 2-2 2-2 0-0 0 1 1 2 1 1 Dossey, Misty 0 0-0 0-0 0-0 0 0 0 1 0 1 0 1 0 1 0 1 0 1 0 1 0 1 0 1 0 1 0 1 0 1 0 1 0 1 0 1 0 1 0 1 0 1 1 1 1 1 1 1 1 1 1 1	Player S Pts FG 3FG FT OR DR TR PF A TO Blk Johnson, Cierra 2 1-2 0-0 0-2 1 2 3 1 3 2 1 Mcgowen, Laurynn 5 1-2 0-1 3-4 0 1 1 1 0 0 0 Billie, Lauren 6 2-2 2-2 0-0 0 1 1 2 1 1 0 Dossey, Misty 0 0-0 0-0 0 0 0 1 0 1 1 0 1 1 0 1 1 0 1 1 0 1 0 1 0 1 0 1 1 0 1 0 1 0 1 1 0 1 1 0 1 1 0 1 1 0 1 1 0	Player S Pts FG 3FG FT OR DR TR PF A TO Blk Stl Johnson, Cierra 2 1-2 0-0 0-2 1 2 3 1 3 2 1 3 Mcgowen, Laurynn 5 1-2 0-1 3-4 0 1 1 1 0 <td>Player S Pts FG 3FG FT OR DR TR PF A TO Blk Stl Min Johnson, Cierra 2 1-2 0-0 0-2 1 2 3 1 3 2 1 3 15 Mcgowen, Laurynn 5 1-2 0-1 3-4 0 1 1 1 0 0 0 9 Billie, Lauren 6 2-2 2-2 0-0 0 1 1 2 1 1 0<</td>	Player S Pts FG 3FG FT OR DR TR PF A TO Blk Stl Min Johnson, Cierra 2 1-2 0-0 0-2 1 2 3 1 3 2 1 3 15 Mcgowen, Laurynn 5 1-2 0-1 3-4 0 1 1 1 0 0 0 9 Billie, Lauren 6 2-2 2-2 0-0 0 1 1 2 1 1 0<

Shooting By Period

Period	FG	FG%	3FG	3FG%	FT	FT%
1st Qtr	9-13	69%	3-3	100%	5-6	83%
2nd Qtr	4-14	29%	2-8	25%	1-4	25%
1st Half	13-27	48%	5-11	45%	6-10	60%
Game	33-74	44.6%	8-19	42.1%	25-35	71.4%

Last FG Half: UTA 2nd-04:46

<u>Game Notes:</u>
Officials: Bill Larence, Jennifer White, Ashley Gilpin Attendance: 836

Start Time: 2019-01-11 01:02:25 End Time: 2019-01-11 03:35:21 Game Duration: 152 Conference Game;

Score	1st	2nd	3rd	4th	5th	6th	TOT
ASU	20	13	21	26	9	5	94
UTA	26	11	26	17	9	10	99

Points from (This Period)	ASU	UTA
In the Paint	14	8
Off Turns	8	7
2nd Chance	8	4
Fast Break	5	10
Bench	23	9

Official Box Score Appalachian St. vs UT Arlington First Quarter Statistics Only January 11, 2019 at College Park Center - Arlington, Texas

Appalachian St. 20

No.	Player	S	Pts	FG	3FG	FT	OR	DR	TR	PF	Α	TO	Blk	Stl	Min	+/-
		3						DK		FF_	A	10	DIK		IVIII I	
05	Stanley, Pre		2	1-3	0-0	0-0	0	0	0	1	1	1	0	0	7	-8
23	Polacek, Ashley		2	1-1	0-0	0-0	0	0	0	1	0	2	0	0	8	-6
30	Gosnell, Lainey		0	0-1	0-0	0-0	0	0	0	0	0	0	0	0	4	-7
34	Story, Madi		0	0-2	0-0	0-0	0	1	1	2	0	1	0	0	6	-10
42	Plummer, Bayley		0	0-1	0-0	0-0	1	2	3	1	1	1	0	0	8	-5
01	Calder, Maya		4	1-1	0-0	2-2	0	1	1	0	1	0	0	0	3	4
03	Wilson, Tierra		8	3-4	1-1	1-2	0	0	0	0	0	0	0	0	7	2
04	Mathews, Nicola		2	0-1	0-1	2-2	0	0	0	0	0	0	0	0	3	4
14	Hampton, Armani		0	0-0	0-0	0-0	0	0	0	0	0	0	0	0	2	-2
20	Bigott, Brooke		2	1-1	0-0	0-0	1	0	1	0	0	0	0	0	2	-2
	Team						0	0	0	0		0				
	TOTALS		20	7-15	1-2	5-6	2	4	6	5	3	5	0	0	50	

Shooting By Period

Oncouning by I onco	•					
Period	FG	FG%	3FG	3FG%	FT	FT%
1st Qtr	7-15	47%	1-2	50%	5-6	83%
2nd Qtr	6-13	46%	0-2	00%	1-2	50%
1st Half	7-15	47%	1-2	50%	5-6	83%
1st Half	13-28	46%	1-4	25%	6-8	75%
Game	31-61	50.8%	7-15	46.7%	25-30	83.3%

UT Arlington 26

	g															
No.	Player	S	Pts	FG	3FG	FT	OR	DR	TR	PF	Α	TO	Blk	Stl	Min	+/-
00	Johnson, Cierra		2	1-2	0-0	0-0	0	1	1	1	1	2	0	0	7	5
02	Billie, Lauren		3	1-1	1-1	0-0	0	1	1	1	1	1	0	0	6	10
12	Alexander, Brooke		5	2-2	1-1	0-0	1	0	1	0	1	1	0	0	6	10
21	Milton, Terryn		0	0-0	0-0	0-0	0	1	1	1	1	0	0	0	5	8
41	Ferrell, Katie		8	3-5	0-0	2-2	0	2	2	1	1	0	1	2	9	11
01	Mcgowen, Laurynn		4	1-1	0-0	2-2	0	0	0	1	0	0	0	0	5	-2
03	Dossey, Misty		0	0-0	0-0	0-0	0	0	0	0	0	0	0	0	0	0
13	Machado, Daiane		0	0-1	0-0	0-0	0	1	1	0	1	1	0	0	4	-4
20	Chastain, Claire		3	1-1	1-1	0-0	0	0	0	2	0	1	0	0	4	-4
24	Evans, Aysia		1	0-0	0-0	1-2	0	0	0	1	1	0	0	0	4	-4
	Team						0	0	0	0		0				
	TOTALS		26	9-13	3-3	5-6	1	6	7	8	7	6	1	2	50	

Shooting By Period

Period	FG	FG%	3FG	3FG%	FT	FT%
1st Qtr	9-13	69%	3-3	100%	5-6	83%
2nd Qtr	4-14	29%	2-8	25%	1-4	25%
1st Half	9-13	69%	3-3	100%	5-6	83%
1st Half	13-27	48%	5-11	45%	6-10	60%
Game	33-74	44.6%	8-19	42.1%	25-35	71.4%

<u>Game Notes:</u>
Officials: Bill Larence, Jennifer White, Ashley Gilpin Attendance: 836

Start Time: 2019-01-11 01:02:25 End Time: 2019-01-11 03:35:21 Game Duration: 152 Conference Game;

Score	1st	2nd	3rd	4th	5th	6th	TOT
ASU	20	13	21	26	9	5	94
UTA	26	11	26	17	9	10	99

roints from (This reflou)	ASU	UIA
In the Paint	6	6
Off Turns	6	7
2nd Chance	4	0
Fast Break	4	7
Bench	16	8

Official Play-By-Play Appalachian St. vs UT Arlington First Quarter January 11, 2019 at College Park Center - Arlington, Texas

Period 1

Starters:
Appalachian St.: 5 STANLEY, PRE; 23 POLACEK, ASHLEY; 30 GOSNELL, LAINEY; 34 STORY, MADI; 42 PLUMMER, BAYLEY; UT Arlington: 0 JOHNSON, CIERRA; 2 BILLIE, LAUREN; 12 ALEXANDER, BROOKE; 21 MILTON, TERRYN; 41 FERRELL, KATIE;

Time	VISITORS: Appalachian St.	Score	Margin	HOME: UT Arlington
09:45		3-0	H 3	GOOD! 3PTR by ALEXANDER,BROOKE
09:45	MICOSED LAVUED L. COCNET LANDSY			ASSIST by BILLIE,LAUREN
09:13 09:06	MISSED LAYUP by GOSNELL, LAINEY			REBOUND (DEF) by FERRELL,KATIE
09:00		5-0	H 5	GOOD! JUMPER by FERRELL,KATIE
09:01				ASSIST by ALEXANDER, BROOKE
08:43				FOUL (PERSONAL) by MILTON, TERRYN
08:34	MISSED JUMPER by PLUMMER, BAYLEY			
08:34				BLOCK by FERRELL,KATIE
08:18 08:16				REBOUND (DEF) by JOHNSON, CIERRA
08:07		8-0	H 8	TURNOVER (BADPASS) by JOHNSON,CIERRA GOOD! 3PTR by BILLIE,LAUREN
08:07		0 0	110	ASSIST by MILTON, TERRYN
08:07	MISSED JUMPER by STORY, MADI			,
08:07				REBOUND (DEF) by FERRELL,KATIE
07:57	TURNOVER (BADPASS) by POLACEK, ASHLEY			
07:57		10.0	11.40	STEAL by FERRELL,KATIE
07:52 07:52		10-0	H 10	GOOD! LAYUP by ALEXANDER,BROOKE [FB] ASSIST by FERRELL,KATIE
07:50	TIMEOUT TEAM			ASSIST BY FERRELL, RATIE
07:33	MISSED JUMPER by STANLEY,PRE			
07:29	,			REBOUND (DEF) by MILTON, TERRYN
07:24				MISSED LAYUP by FERRELL,KATIE
07:20	REBOUND (DEF) by STORY,MADI			
07:16	MISSED LAYUP by STORY,MADI			
07:11	REBOUND (OFF) by PLUMMER,BAYLEY	10.0	11.0	
07:09 07:09	GOOD! JUMPER by POLACEK,ASHLEY ASSIST by PLUMMER,BAYLEY	10-2	H 8	
06:48	AGGIGT BY PLOWWLIN, BATTLET			MISSED LAYUP by JOHNSON,CIERRA
06:44	REBOUND (DEF) by PLUMMER,BAYLEY			micell Liver by controlling liver
06:38	TURNOVER (TRAVEL) by STANLEY,PRE			
06:38	SUB OUT: GOSNELL, LAINEY			
06:38	SUB IN: WILSON, TIERRA			
06:19				FOUL (PERSONAL) by JOHNSON, CIERRA
06:19	COORL HIMPER IN CTANLEY PRE	40.4	11.0	TURNOVER (OTHER) by JOHNSON,CIERRA
06:10 05:52	GOOD! JUMPER by STANLEY,PRE	10-4 12-4	H 6	COOR HIMPER by FERRELL KATIE
05:52		12-4	по	GOOD! JUMPER by FERRELL,KATIE ASSIST by JOHNSON,CIERRA
05:30	MISSED JUMPER by STANLEY,PRE			Addies by Josintoon, Sierra
05:26				REBOUND (DEF) by BILLIE, LAUREN
05:10				MISSED JUMPER by FERRELL,KATIE
05:02				REBOUND (OFF) by ALEXANDER, BROOKE
05:02				TURNOVER (BADPASS) by BILLIE, LAUREN
05:02				SUB OUT: MILTON, TERRYN
05:02 05:02	SUB OUT: PLUMMER,BAYLEY			SUB IN: MCGOWEN,LAURYNN
05:02	SUB IN: CALDER, MAYA			
04:56	TURNOVER (BADPASS) by POLACEK, ASHLEY			
04:56				STEAL by FERRELL,KATIE
04:54	FOUL (PERSONAL) by STORY, MADI			
04:54		13-4	H 9	GOOD! FT by FERRELL,KATIE [FB]
04:54		14-4	H 10	GOOD! FT by FERRELL,KATIE [FB]
04:47	OCCULANCIDA CALBERTANA IRUT	11.0		FOUL (PERSONAL) by MCGOWEN, LAURYNN
04:32	GOOD! LAYUP by CALDER,MAYA [PNT] ASSIST by STANLEY,PRE	14-6	H 8	
04:32 04:19	AUDIOI DY STANLLT, FRE	16-6	H 10	GOOD! LAYUP by MCGOWEN,LAURYNN [PNT]
04:19	FOUL (OFF) by STORY,MADI	10-0	11 10	COOD. EXTOR BY MICOOMEN, ENOUTHING [FINT]
04:06	TURNOVER (OFFENSIVE) by STORY,MADI			
04:06	SUB OUT: POLACEK, ASHLEY			
04:06	SUB IN: MATHEWS,NICOLA			
04:06	SUB OUT: STORY,MADI			
04:06	SUB IN: PLUMMER,BAYLEY			THENOVED /TRAVELVE ALEVANDED 2222/5
03:59 03:51				TURNOVER (TRAVEL) by ALEXANDER, BROOKE FOUL (PERSONAL) by BILLIE, LAUREN
03:51				SUB OUT: BILLIE, LAUREN
03:51				SUB IN: EVANS,AYSIA
03:51				SUB OUT: ALEXANDER, BROOKE
03:51				SUB IN: CHASTAIN,CLAIRE
03:51				SUB OUT: FERRELL,KATIE
03:51				SUB IN: MACHADO, DAIANE
03:45				FOUL (PERSONAL) by EVANS,AYSIA
03:45 03:45	GOOD! FT by MATHEWS,NICOLA	16-7	H 9	FOUL (PERSONAL) by EVANS,AYSIA
03:45 03:45 03:45	SUB OUT: STANLEY,PRE	16-7	H 9	FOUL (PERSONAL) by EVANS, AYSIA
03:45 03:45		16-7	H 9	FOUL (PERSONAL) by EVANS, AYSIA

HOME: UT Arlingto	Margin	Score	VISITORS: Appalachian St.	Time
ASSIST by MACHADO, DAIAN				03:25
	H 8	18-10	GOOD! JUMPER by WILSON, TIERRA	03:12
MISSED JUMPER by MACHADO, DAIAN				02:57
			REBOUND (DEF) by CALDER, MAYA	02:52
	H 5	18-13	GOOD! 3PTR by WILSON,TIERRA	02:44
			ASSIST by CALDER, MAYA	02:44
			FOUL (PERSONAL) by POLACEK, ASHLEY	02:34
SUB OUT: JOHNSON,CIERF				02:34
SUB IN: FERRELL,KAT				02:34
			SUB OUT: CALDER,MAYA	02:34
			SUB IN: HAMPTON,ARMANI	02:34
			SUB OUT: POLACEK, ASHLEY	02:34
			SUB IN: STANLEY,PRE	02:34
FOUL (OFF) by CHASTAIN,CLAIF				02:31
TURNOVER (OFFENSIVE) by CHASTAIN, CLAIF				02:31
	H 3	18-15	GOOD! LAYUP by WILSON, TIERRA [FB]	02:26
			FOUL (PERSONAL) by STANLEY,PRE	02:11
GOOD! FT by MCGOWEN, LAURYN	H 4	19-15		02:11
·			SUB OUT: STANLEY,PRE	02:11
			SUB IN: BIGOTT, BROOKE	02:11
GOOD! FT by MCGOWEN, LAURYN	H 5	20-15		02:11
·			MISSED 3PTR by MATHEWS,NICOLA	01:49
			REBOUND (OFF) by BIGOTT,BROOKE	01:43
	H 3	20-17	GOOD! LAYUP by BIGOTT,BROOKE	01:42
			FOUL (PERSONAL) by PLUMMER, BAYLEY	01:35
GOOD! FT by EVANS,AYSIA [F	H 4	21-17		01:35
MISSED FT by EVANS, AYS				01:35
•			REBOUND (DEF) by PLUMMER, BAYLEY	01:32
			TURNOVER (3SEC) by PLUMMER, BAYLEY	01:14
GOOD! 3PTR by CHASTAIN,CLAIF	H 7	24-17		01:01
ASSIST by EVANS,AYS				01:01
FOUL (PERSONAL) by CHASTAIN, CLAIF				00:51
,,,,			MISSED FT by WILSON, TIERRA	00:51
			REBOUND (OFF) by TEAM	00:51
			SUB OUT: HAMPTON, ARMANI	00:51
			SUB IN: CALDER,MAYA	00:51
			SUB OUT: PLUMMER,BAYLEY	00:51
			SUB IN: GOSNELL, LAINEY	00:51
	H 6	24-18	GOOD! FT by WILSON,TIERRA	00:51
GOOD! JUMPER by FERRELL,KATIE [F	H 8	26-18	COOD. 1 1 DJ 11120CH, HEILH IV	00:51
FOUL (PERSONAL) by FERRELL,KAT	., ,	25 10		00:50
. 302 (. 2.133.0.2, 3) 1 21111222,1011	H 7	26-19	GOOD! FT by CALDER,MAYA [FB]	00:50
	H 6	26-20	GOOD! FT by CALDER,MAYA [FB]	00:50
TURNOVER (BADPASS) by MACHADO, DAIAN		20 20		00:41
TOTATOVER (BABT ACC) by MACHADO, DAIA			SUB OUT: MATHEWS,NICOLA	00:41
			SUB IN: POLACEK, ASHLEY	00:41
			MISSED JUMPER by WILSON, TIERRA	00:41
REBOUND (DEF) by MACHADO, DAIAN			WILCOLD COME LIX BY WILCON, HEINING	00:01

Appalachian St. 20, UT Arlington 26

Points from (This Period)	ASU	UTA
In the Paint	6	6
Off Turns	6	7
2nd Chance	4	0
Fast Break	4	7
Bench	16	8

Official Box Score Appalachian St. vs UT Arlington Second Quarter Statistics Only January 11, 2019 at College Park Center - Arlington, Texas

Appalachian St. 13

No.	Player	S	Pts	FG	3FG	FT	OR	DR	TR	PF	Α	TO	Blk	Stl	Min	+/-
05	Stanley, Pre		0	0-1	0-0	0-0	0	1	1	1	1	0	0	0	7	-3
23	Polacek, Ashley		4	2-3	0-1	0-0	0	0	0	1	0	1	0	0	7	3
30	Gosnell, Lainey		2	1-1	0-0	0-0	1	1	2	1	0	1	0	0	4	3
34	Story, Madi		0	0-0	0-0	0-0	0	0	0	0	0	0	0	0	0	0
42	Plummer, Bayley		0	0-1	0-0	0-0	1	3	4	0	0	0	0	0	8	0
01	Calder, Maya		4	2-3	0-0	0-0	0	3	3	1	0	1	0	0	8	1
03	Wilson, Tierra		2	1-3	0-1	0-0	0	0	0	0	0	0	0	1	6	8
04	Mathews, Nicola		0	0-1	0-0	0-0	0	0	0	0	1	1	0	0	4	-4
14	Hampton, Armani		0	0-0	0-0	0-0	0	0	0	0	0	0	0	0	0	0
20	Bigott, Brooke		1	0-0	0-0	1-2	0	0	0	1	0	0	0	0	5	2
	Team						0	0	0	0		0				
	TOTALS		13	6-13	0-2	1-2	2	8	10	5	2	4	0	1	50	

Shooting By Period

Shouling by I enou						
Period	FG	FG%	3FG	3FG%	FT	FT%
3rd Qtr	7-14	50%	3-6	50%	4-4	100%
4th Qtr	7-10	70%	1-1	100%	11-13	85%
2nd Half	6-13	46%	0-2	00%	1-2	50%
2nd Half	14-24	58%	4-7	57%	15-17	88%
Game	31-61	50.8%	7-15	46.7%	25-30	83.3%

UT Arlington 11

	g															
No.	Player	S	Pts	FG	3FG	FT	OR	DR	TR	PF	Α	TO	Blk	Stl	Min	+/-
00	Johnson, Cierra		0	0-0	0-0	0-2	1	1	2	0	2	0	1	3	8	1
02	Billie, Lauren		3	1-1	1-1	0-0	0	0	0	1	0	0	0	0	4	6
12	Alexander, Brooke		3	1-5	1-4	0-0	0	0	0	0	0	0	0	0	8	1
21	Milton, Terryn		2	1-4	0-1	0-0	0	0	0	0	0	0	0	0	10	-2
41	Ferrell, Katie		2	1-1	0-0	0-0	1	2	3	0	1	1	0	0	8	1
01	Mcgowen, Laurynn		1	0-1	0-1	1-2	0	1	1	0	0	0	0	0	4	-6
03	Dossey, Misty		0	0-0	0-0	0-0	0	0	0	1	0	1	1	0	2	-3
13	Machado, Daiane		0	0-1	0-0	0-0	0	1	1	0	0	0	0	0	4	-6
20	Chastain, Claire		0	0-0	0-0	0-0	0	0	0	0	0	0	0	0	0	0
24	Evans, Aysia		0	0-1	0-1	0-0	0	0	0	1	0	0	0	0	2	-2
	Team						0	0	0	0		0				
	TOTALS		11	4-14	2-8	1-4	2	5	7	3	3	2	2	3	50	

Shooting By Period

oncoming by I onco						
Period	FG	FG%	3FG	3FG%	FT	FT%
3rd Qtr	8-19	42%	2-5	40%	8-9	89%
4th Qtr	7-15	47%	1-2	50%	2-2	100%
2nd Half	4-14	29%	2-8	25%	1-4	25%
2nd Half	15-34	44%	3-7	43%	10-11	91%
Game	33-74	44.6%	8-19	42.1%	25-35	71.4%

<u>Game Notes:</u>
Officials: Bill Larence, Jennifer White, Ashley Gilpin Attendance: 836

Start Time: 2019-01-11 01:02:25 End Time: 2019-01-11 03:35:21 Game Duration: 152 Conference Game;

Score	1st	2nd	3rd	4th	5th	6th	TOT
ASU	20	13	21	26	9	5	94
UTA	26	11	26	17	9	10	99

Points from (This Period)	ASU	UTA
In the Paint	8	2
Off Turns	2	0
2nd Chance	4	4
Fast Break	1	3
Bench	7	1

Official Play-By-Play Appalachian St. vs UT Arlington Second Quarter January 11, 2019 at College Park Center - Arlington, Texas

Period 2 Starters:

Starters:
Appalachian St.: 5 STANLEY, PRE; 23 POLACEK, ASHLEY; 30 GOSNELL, LAINEY; 34 STORY, MADI; 42 PLUMMER, BAYLEY; UT Arlington: 0 JOHNSON, CIERRA; 2 BILLIE, LAUREN; 12 ALEXANDER, BROOKE; 21 MILTON, TERRYN; 41 FERRELL, KATIE;

09:58	VISITORS: Appalachian St.	Score	Margin	HOME: UT Arlington
				SUB OUT: MCGOWEN,LAURYNN
09:58				SUB IN: ALEXANDER, BROOKE
09:58				SUB OUT: MACHADO, DAIANE
09:58				SUB IN: JOHNSON, CIERRA
09:58				SUB OUT: CHASTAIN, CLAIRE
09:58				SUB IN: MILTON, TERRYN
09:58	SUB OUT: BIGOTT,BROOKE			5-5-111 111-1111
09:58	SUB IN: STANLEY,PRE			
09:57	COB IIV. CITAVEET, I IVE			FOUL (PERSONAL) by EVANS,AYSIA
09:41	GOOD! JUMPER by POLACEK, ASHLEY	26-22	H 4	TOOL (I ENCOUNTE) BY EVAIVO, ATOIA
09:41	ASSIST by STANLEY, PRE	20-22	114	
09:41	ASSIST BY STAINLET, PRE			MICCED 2DTD by MILTON TEDDYN
	DEDOUND (DEE) L. OALDED MAY(A			MISSED 3PTR by MILTON, TERRYN
09:12	REBOUND (DEF) by CALDER,MAYA			
09:00	MISSED LAYUP by WILSON, TIERRA			
08:56				REBOUND (DEF) by FERRELL,KATIE
08:47				MISSED 3PTR by EVANS,AYSIA
08:42	REBOUND (DEF) by STANLEY,PRE			
08:26	MISSED 3PTR by WILSON, TIERRA			
08:22				REBOUND (DEF) by FERRELL,KATIE
08:08				MISSED JUMPER by MILTON, TERRYN
08:04				REBOUND (OFF) by JOHNSON, CIERRA
07:55	FOUL (PERSONAL) by GOSNELL, LAINEY			, , ,
07:55	, , , ,			SUB OUT: EVANS,AYSIA
07:55				SUB IN: BILLIE, LAUREN
07:55	SUB OUT: WILSON TIEDDA			SOD III. DILLIL,LAUREN
	SUB OUT: WILSON,TIERRA			
07:55	SUB IN: MATHEWS, NICOLA			
07:55	SUB OUT: GOSNELL, LAINEY			
07:55	SUB IN: PLUMMER,BAYLEY			
07:39	FOUL (PERSONAL) by CALDER, MAYA			
07:35		29-22	H 7	GOOD! 3PTR by BILLIE,LAUREN
07:35				ASSIST by FERRELL,KATIE
07:14	TURNOVER (BADPASS) by POLACEK, ASHLEY			
07:14				STEAL by JOHNSON, CIERRA
06:52				MISSED 3PTR by ALEXANDER, BROOKE
06:48	REBOUND (DEF) by TEAM			, , , , , , , , , , , , , , , , , , , ,
06:48	SUB OUT: POLACEK,ASHLEY			
06:48	SUB IN: BIGOTT,BROOKE			
06:40				
	TURNOVER (LOSTBALL) by MATHEWS,NICOLA			OTEAL IN TOURISON OFFIDA
06:40				STEAL by JOHNSON,CIERRA
06:31				MISSED JUMPER by MILTON, TERRYN
06:27	REBOUND (DEF) by PLUMMER,BAYLEY			
06:09	MISSED JUMPER by MATHEWS,NICOLA			
06:05	REBOUND (OFF) by PLUMMER,BAYLEY			
06:03	GOOD! LAYUP by CALDER,MAYA [PNT]	29-24	H 5	
05:48		31-24	H 7	GOOD! JUMPER by FERRELL, KATIE [PNT]
05:48				ASSIST by JOHNSON, CIERRA
05:32	GOOD! LAYUP by CALDER, MAYA [PNT]	31-26	H 5	
05:32	ASSIST by MATHEWS, NICOLA			
05:22		33-26	H 7	GOOD! JUMPER by MILTON, TERRYN
04:54	MISSED JUMPER by STANLEY,PRE	00 20	****	000D: 001111 E1(10) 1111E1(11)
				BLOCK by JOHNSON,CIERRA
04:54				•
04:47		00.00	Ц 10	REBOUND (DEF) by JOHNSON, CIERRA
04:46		36-26	H 10	GOOD! 3PTR by ALEXANDER,BROOKE [FB]
04:46				ASSIST by JOHNSON, CIERRA
04:40	TURNOVER (BADPASS) by CALDER,MAYA			
04:40				STEAL by JOHNSON, CIERRA
04:30				MISSED 3PTR by ALEXANDER, BROOKE
04:24	REBOUND (DEF) by CALDER,MAYA			
04:19				FOUL (PERSONAL) by BILLIE, LAUREN
04:19				
04:19				SUB OUT: JOHNSON,CIERRA
04:19				SUB IN: DOSSEY,MISTY
04:19				SUB OUT: BILLIE,LAUREN
04:19				SUB IN: MCGOWEN,LAURYNN
04:19				SUB OUT: FERRELL,KATIE
04:19	OUR OUT MATUEWO ::: 5 5: :			SUB IN: MACHADO, DAIANE
04:19	SUB OUT: MATHEWS,NICOLA			
04:19	SUB IN: POLACEK, ASHLEY			
04:19	SUB OUT: STANLEY,PRE			
04:19	SUB IN: WILSON,TIERRA			
04:19	MISSED FT by BIGOTT, BROOKE			
	REBOUND (OFF) by TEAM			
04:19	GOOD! FT by BIGOTT,BROOKE [FB]	36-27	H 9	
04:19	GOOD. IT BY BIGGITI, BIGGITE [I B]			MISSED 3PTR by ALEXANDER BROOKE
	REBOUND (DEF) by CALDER,MAYA			MISSED 3PTR by ALEXANDER,BROOKE

Time	VISITORS: Appalachian St.	Score	Margin	HOME: UT Arlington
03:40	MISSED JUMPER by CALDER, MAYA			
03:40				BLOCK by DOSSEY, MISTY
03:35				REBOUND (DEF) by MCGOWEN, LAURYNN
03:14				TURNOVER (TRAVEL) by DOSSEY, MISTY
03:14	SUB OUT: CALDER,MAYA			
03:14	SUB IN: GOSNELL, LAINEY			
03:14	SUB OUT: BIGOTT, BROOKE			
03:14	SUB IN: STANLEY,PRE			
02:58	MISSED 3PTR by POLACEK, ASHLEY			
02:53	REBOUND (OFF) by GOSNELL, LAINEY			
02:52	GOOD! LAYUP by GOSNELL, LAINEY [PNT]	36-29	H 7	
02:30				MISSED JUMPER by ALEXANDER, BROOKE
02:26	REBOUND (DEF) by GOSNELL, LAINEY			
02:26	TURNOVER (OTHER) by GOSNELL, LAINEY			
02:26				SUB OUT: DOSSEY,MISTY
02:26				SUB IN: JOHNSON, CIERRA
02:26				SUB OUT: ALEXANDER, BROOKE
02:26				SUB IN: FERRELL,KATIE
02:11				TURNOVER (BADPASS) by FERRELL, KATIE
02:11	STEAL by WILSON, TIERRA			
02:04	MISSED LAYUP by PLUMMER, BAYLEY			
02:00				REBOUND (DEF) by MACHADO, DAIANE
01:46				MISSED JUMPER by MACHADO, DAIANE
01:42				REBOUND (OFF) by FERRELL,KATIE
01:41	FOUL (PERSONAL) by STANLEY,PRE			(2) - ,
01:41		37-29	H 8	GOOD! FT by MCGOWEN, LAURYNN
01:41	SUB OUT: GOSNELL, LAINEY	0, 20		occentration and a second a second and a second a second and a second a second and a second and a second and
01:41	SUB IN: CALDER, MAYA			
01:41	SUB OUT: STANLEY.PRE			
01:41	SUB IN: BIGOTT,BROOKE			
01:41	COS IIII SICOTI, SICORE			MISSED FT by MCGOWEN, LAURYNN
01:39	REBOUND (DEF) by PLUMMER, BAYLEY			micoes i i sy micoemen,enemini
01:20	GOOD! JUMPER by POLACEK, ASHLEY	37-31	H 6	
01:01	FOUL (PERSONAL) by BIGOTT, BROOKE	07 01	110	
00:34	FOUL (PERSONAL) by POLACEK, ASHLEY			
00:34				MISSED FT by JOHNSON, CIERRA
00:34				REBOUND (OFF) by TEAM
00:34	SUB OUT: POLACEK, ASHLEY			TEDOCHO (CIT) by TEXWI
00:34	SUB IN: MATHEWS,NICOLA			
00:34	OOD III. III III III OODA			MISSED FT by JOHNSON,CIERRA
00:34	REBOUND (DEF) by PLUMMER,BAYLEY			WIGGED I I by JOHNSON, CIERRA
00:32	GOOD! LAYUP by WILSON, TIERRA	37-33	H 4	
00:23	GOOD: EATOF BY WILSON, HEINIA	37-33	114	MISSED 3PTR by MCGOWEN, LAURYNN
00:00	REBOUND (DEF) by TEAM			IVIIOGED OF IT BY IVICOUVEN, LAURTINI

Appalachian St. 33, UT Arlington 37

Points from (This Period)	ASU	UTA
In the Paint	8	2
Off Turns	2	0
2nd Chance	4	4
Fast Break	1	3
Bench	7	1

Official Box Score Appalachian St. vs UT Arlington Second Half Statistics Only January 11, 2019 at College Park Center - Arlington, Texas

Appalachian St. 47

No.	Player	S	Pts	FG	3FG	FT	OR	DR	TR	PF	Α	TO	Blk	Stl	Min	+/-
05	Stanley, Pre		7	2-4	0-0	3-5	0	2	2	1	2	0	0	1	14	8
14	Hampton, Armani		0	0-0	0-0	0-0	0	0	0	0	0	0	0	0	0	0
20	Bigott, Brooke		0	0-0	0-0	0-0	0	1	1	0	1	1	0	0	5	-2
23	Polacek, Ashley		15	5-5	1-1	4-4	0	0	0	0	3	1	0	1	20	4
30	Gosnell, Lainey		12	3-6	2-3	4-4	0	3	3	2	0	3	0	0	19	5
34	Story, Madi		0	0-1	0-1	0-0	0	1	1	3	0	0	0	0	8	7
42	Plummer, Bayley		2	1-2	0-0	0-0	0	2	2	3	1	1	0	0	10	6
01	Calder, Maya		6	2-4	0-0	2-2	1	1	2	1	0	0	1	0	11	-3
03	Wilson, Tierra		5	1-2	1-2	2-2	0	0	0	1	0	0	0	0	12	-5
04	Mathews, Nicola		0	0-0	0-0	0-0	0	0	0	0	0	0	0	0	0	0
	Team		0	0-0	0-0	0-0	0	0	0	0	0	0	0	0	0	
	TOTALS		47	14-24	4-7	15-17	1	10	11	11	7	6	1	2	100	

Shooting By Period FG% 3FG% FT% <u>Period</u> FG 3FG 3rd Qtr 7-14 50% 3-6 50% 4-4 100% 85% 4th Qtr 7-10 70% 1-1 100% 11-13 2nd Half 14-24 58% 4-7 57% 15-17 88% Game 31-61 50.8% 7-15 46.7% 25-30 83.3%

Last FG Half: ASU 4th-00:50

UT Arlington 43

	•															
No.	Player	S P	ts	FG	3FG	FT	OR	DR	TR	PF	Α	TO	Blk	Stl	Min	+/-
00	Johnson, Cierra	1	6	5-9	1-2	5-5	1	0	1	1	1	1	0	1	20	-4
01	Mcgowen, Laurynn		2	0-0	0-0	2-2	0	0	0	2	0	1	0	0	8	4
02	Billie, Lauren		9	3-3	1-1	2-2	2	0	2	2	0	1	0	1	17	-11
03	Dossey, Misty		0	0-0	0-0	0-0	0	0	0	0	0	0	0	0	0	0
12	Alexander, Brooke		0	0-2	0-1	0-0	0	1	1	1	0	0	0	0	4	-5
13	Machado, Daiane		0	0-0	0-0	0-0	0	0	0	0	0	0	0	0	0	0
20	Chastain, Claire		7	3-5	1-1	0-0	0	0	0	2	1	0	0	1	12	3
21	Milton, Terryn		2	1-4	0-2	0-0	1	0	1	2	5	2	0	1	17	-8
24	Evans, Aysia		0	0-1	0-0	0-0	0	0	0	1	0	0	0	0	3	5
41	Ferrell, Katie		7	3-10	0-0	1-2	4	6	10	2	2	2	1	0	20	-4
	Team		0	0-0	0-0	0-0	0	0	0	0	0	0	0	0	0	
	TOTALS	4	3	15-34	3-7	10-11	8	7	15	13	9	7	1	4	100	

Shooting By Period FT% FG% 3FG% Period 3FG FT 3rd Qtr 8-19 42% 2-5 40% 8-9 89% 4th Qtr 7-15 47% 1-2 50% 2-2 100% 2nd Half 44% 3-7 43% 91% 15-34 10-11 Game 33-74 44.6% 8-19 42.1% 25-35 71.4%

Last FG Half: UTA 4th-01:41

<u>Game Notes:</u>
Officials: Bill Larence, Jennifer White, Ashley Gilpin Attendance: 836

Start Time: 2019-01-11 01:02:25 End Time: 2019-01-11 03:35:21 Game Duration: 152 Conference Game;

Score	1st	2nd	3rd	4th	5th	6th	TOT
ASU	20	13	21	26	9	5	94
UTA	26	11	26	17	9	10	99

Points from (This Period)	ASU	UTA
In the Paint	14	14
Off Turns	8	3
2nd Chance	2	7
Fast Break	8	8
Bench	11	9

Official Box Score Appalachian St. vs UT Arlington Third Quarter Statistics Only January 11, 2019 at College Park Center - Arlington, Texas

Appalachian St. 61

Nio	Dlavor	c	Dto	FC	250	ГТ	OD	DD	TD	DE	۸	TO	DIL	CH	N /lim	. /
No.	Player	S	Pts	FG	3FG	FT	OR	DR	TR	PF	<u> </u>	TO	Blk	Stl	Min	+/-
05	Stanley, Pre		0	0-1	0-0	0-0	0	1	1	1	2	0	0	0	4	-1
23	Polacek, Ashley		7	2-2	1-1	2-2	0	0	0	0	2	1	0	1	10	-5
30	Gosnell, Lainey		7	2-5	1-2	2-2	0	1	1	1	0	1	0	0	9	-4
34	Story, Madi		0	0-1	0-1	0-0	0	1	1	1	0	0	0	0	4	2
42	Plummer, Bayley		2	1-1	0-0	0-0	0	2	2	2	1	1	0	0	7	3
01	Calder, Maya		2	1-2	0-0	0-0	0	0	0	1	0	0	0	0	4	-9
03	Wilson, Tierra		3	1-2	1-2	0-0	0	0	0	1	0	0	0	0	6	-9
04	Mathews, Nicola		0	0-0	0-0	0-0	0	0	0	0	0	0	0	0	0	0
14	Hampton, Armani		0	0-0	0-0	0-0	0	0	0	0	0	0	0	0	0	0
20	Bigott, Brooke		0	0-0	0-0	0-0	0	1	1	0	1	1	0	0	5	-2
	Team						0	0	0	0		0				
_	TOTALS		21	7-14	3-6	4-4	0	6	6	7	6	4	0	1	50	

Shooting By Period

Daried	FG	EC0/	250	3FG%	FT	ET0/
<u>Period</u>	гu	FG%	3FG			FT%
5th Qtr	3-4	75%	1-1	100%	2-3	67%
6th Qtr	1-5	20%	1-3	33%	2-2	100%
2nd Half	4-9	44%	2-4	50%	4-5	80%
Game	31-61	50.8%	7-15	46.7%	25-30	83.3%

UT Arlington 62

	•															
No.	Player	S	Pts	FG	3FG	FT	OR	DR	TR	PF	Α	TO	Blk	StI	Min	+/-
00	Johnson, Cierra		12	4-5	1-1	3-3	1	0	1	0	0	0	0	1	10	5
02	Billie, Lauren		2	0-0	0-0	2-2	2	0	2	1	0	1	0	1	7	0
12	Alexander, Brooke		0	0-2	0-1	0-0	0	1	1	1	0	0	0	0	4	-5
21	Milton, Terryn		0	0-3	0-2	0-0	0	0	0	0	1	1	0	1	7	0
41	Ferrell, Katie		3	1-4	0-0	1-2	2	5	7	0	1	1	1	0	10	5
01	Mcgowen, Laurynn		2	0-0	0-0	2-2	0	0	0	1	0	1	0	0	3	5
03	Dossey, Misty		0	0-0	0-0	0-0	0	0	0	0	0	0	0	0	0	0
13	Machado, Daiane		0	0-0	0-0	0-0	0	0	0	0	0	0	0	0	0	0
20	Chastain, Claire		7	3-4	1-1	0-0	0	0	0	0	1	0	0	1	6	10
24	Evans, Aysia		0	0-1	0-0	0-0	0	0	0	1	0	0	0	0	3	5
	Team						0	0	0	0		0				
	TOTALS		26	8-19	2-5	8-9	5	6	11	4	3	4	1	4	50	

Shooting By Period

Period	FG	FG%	3FG	3FG%	FT	FT%
5th Qtr	3-6	50%	0-1	00%	3-6	50%
6th Qtr	2-7	29%	0-0	0%	6-8	75%
2nd Half	5-13	38%	0-1	00%	9-14	64%
Game	33-74	44 6%	8-19	42 1%	25-35	71 4%

<u>Game Notes:</u>
Officials: Bill Larence, Jennifer White, Ashley Gilpin Attendance: 836

Start Time: 2019-01-11 01:02:25 End Time: 2019-01-11 03:35:21 Game Duration: 152 Conference Game;

ı	Score	151	ZIIU	əi u	4111	่อเท	oui	101
	ASU	20	13	21	26	9	5	94
•	UTA	26	11	26	17	9	10	99

Points from (This F	Period) ASU	UIA
In the Paint	8	8
Off Turns	2	3
2nd Chance	0	3
Fast Break	4	4
Bench	5	9

Official Play-By-Play Appalachian St. vs UT Arlington Third Quarter January 11, 2019 at College Park Center - Arlington, Texas

Period 3 Starters:

Starters:
Appalachian St.: 5 STANLEY, PRE; 23 POLACEK, ASHLEY; 30 GOSNELL, LAINEY; 34 STORY, MADI; 42 PLUMMER, BAYLEY; UT Arlington: 0 JOHNSON, CIERRA; 2 BILLIE, LAUREN; 12 ALEXANDER, BROOKE; 21 MILTON, TERRYN; 41 FERRELL, KATIE;

Time	VISITORS: Appalachian St.	Score	Margin	HOME: UT Arlington
09:32				MISSED JUMPER by ALEXANDER,BROOKE
09:29	REBOUND (DEF) by STORY, MADI			
09:23	TURNOVER (BADPASS) by POLACEK, ASHLEY			OTEAL by JOHNOON OIEDDA
09:23 09:08				STEAL by JOHNSON,CIERRA MISSED LAYUP by FERRELL,KATIE
09:02				REBOUND (OFF) by FERRELL,KATIE
08:50				MISSED 3PTR by MILTON, TERRYN
08:47	REBOUND (DEF) by PLUMMER,BAYLEY			,
08:38	GOOD! 3PTR by POLACEK,ASHLEY	37-36	H 1	
08:38	ASSIST by STANLEY,PRE			
08:23		40-36	H 4	GOOD! 3PTR by JOHNSON,CIERRA
08:10	GOOD! LAYUP by POLACEK, ASHLEY	40-38	H 2	TURNOVER (RRIPRINIO) L. MILTON TERRIVA
07:42	MICOED ODED by COONELL LAINEY			TURNOVER (DRIBBLING) by MILTON, TERRYN
07:21 07:18	MISSED 3PTR by GOSNELL,LAINEY			REBOUND (DEF) by FERRELL,KATIE
07:10				TURNOVER (LOSTBALL) by FERRELL,KATIE
07:17	STEAL by POLACEK, ASHLEY			10111101211 (20013) 1211 1211112
07:11	GOOD! LAYUP by PLUMMER, BAYLEY [FB]	40-40	Т	
07:11	ASSIST by STANLEY,PRE			
06:57				MISSED JUMPER by FERRELL,KATIE
06:53				REBOUND (OFF) by BILLIE,LAUREN
06:46				MISSED 3PTR by ALEXANDER,BROOKE
06:42	REBOUND (DEF) by PLUMMER,BAYLEY			
06:36 06:30	MISSED 3PTR by STORY,MADI			DEBOLIND (DEE) by ALEYANDED BROOKE
06:30				REBOUND (DEF) by ALEXANDER,BROOKE MISSED 3PTR by MILTON,TERRYN
06:22	REBOUND (DEF) by STANLEY,PRE			WIIGGED OF THE BY WILLION, TERRETIN
06:19	MISSED JUMPER by STANLEY,PRE			
06:15				REBOUND (DEF) by FERRELL,KATIE
06:15	FOUL (PERSONAL) by STORY, MADI			, , ,
06:15	SUB OUT: STORY,MADI			
06:15	SUB IN: WILSON, TIERRA			
05:58				MISSED JUMPER by FERRELL,KATIE
05:54	REBOUND (DEF) by TEAM			
05:54 05:54	SUB OUT: STANLEY,PRE SUB IN: BIGOTT,BROOKE			
05:41	SUB IN. BIGUTT, BROOKE			FOUL (PERSONAL) by ALEXANDER, BROOKE
05:41	GOOD! FT by GOSNELL, LAINEY	40-41	V 1	1 OUE (1 ENGONAL) BY ALEXANDER, BROOKE
05:41		10 11		SUB OUT: ALEXANDER,BROOKE
05:41				SUB IN: CHASTAIN,CLAIRE
05:41	GOOD! FT by GOSNELL, LAINEY	40-42	V 2	
05:32				MISSED LAYUP by CHASTAIN,CLAIRE
05:29				REBOUND (OFF) by JOHNSON,CIERRA
05:29	FOUL (PERSONAL) by PLUMMER, BAYLEY			
05:29 05:29	CUD OUT, DUIMMED DAVI EV	41-42	V 1	GOOD! FT by FERRELL,KATIE
05:29	SUB OUT: PLUMMER,BAYLEY SUB IN: CALDER,MAYA			
05:29	OD III. OALDER,WATA			MISSED FT by FERRELL,KATIE
05:28				REBOUND (OFF) by BILLIE,LAUREN
05:19		43-42	H 1	GOOD! JUMPER by CHASTAIN, CLAIRE
05:04	GOOD! 3PTR by WILSON,TIERRA	43-45	V 2	·
05:04	ASSIST by POLACEK, ASHLEY			
04:52		45-45	Т	GOOD! JUMPER by JOHNSON,CIERRA [PNT]
04:52	COOR OPEN A COONEY A COOR		1/0	ASSIST by CHASTAIN,CLAIRE
04:38	GOOD! 3PTR by GOSNELL, LAINEY	45-48	V 3	
04:38 04:25	ASSIST by POLACEK, ASHLEY FOUL (PERSONAL) by GOSNELL, LAINEY			
04:25	I GOL (FLINGOWAL) BY GOSNELL, LAINET			
04:25	SUB OUT: BIGOTT,BROOKE			
04:25	SUB IN: STANLEY,PRE			
04:25		46-48	V 2	GOOD! FT by JOHNSON,CIERRA
04:25		47-48	V 1	GOOD! FT by JOHNSON,CIERRA
04:15	TURNOVER (LOSTBALL) by GOSNELL, LAINEY			
04:15				STEAL by BILLIE, LAUREN
04:07		50-48	H 2	GOOD! 3PTR by CHASTAIN,CLAIRE
04:07	EQUIL (DED CONAL) by CTANLEY DD5			ASSIST by MILTON, TERRYN
04:05 04:05	FOUL (PERSONAL) by STANLEY,PRE SUB OUT: STANLEY,PRE			
04:05	SUB IN: BIGOTT, BROOKE			
04:03	FOUL (PERSONAL) by WILSON, TIERRA			
04:03		51-48	H 3	GOOD! FT by BILLIE,LAUREN [FB]
04:03	SUB OUT: CALDER,MAYA	2.7.10		
04:03	SUB IN: PLUMMER, BAYLEY			
04:03		52-48	H 4	GOOD! FT by BILLIE,LAUREN [FB]
03:52	GOOD! LAYUP by GOSNELL, LAINEY	52-50	H 2	
03:52	ASSIST by PLUMMER, BAYLEY			

Time	VISITORS: Appalachian St.	Score	Margin	HOME: UT Arlington
03:33				MISSED JUMPER by MILTON, TERRYN
03:28	REBOUND (DEF) by GOSNELL, LAINEY			
03:13	MISSED LAYUP by GOSNELL, LAINEY			
03:13				BLOCK by FERRELL,KATIE
03:07				REBOUND (DEF) by FERRELL,KATIE
03:02		54-50	H 4	GOOD! LAYUP by JOHNSON, CIERRA [FB]
02:50	TURNOVER (BADPASS) by BIGOTT, BROOKE			
02:50				STEAL by MILTON, TERRYN
02:46				FOUL (OFF) by BILLIE, LAUREN
02:46				TURNOVER (OFFENSIVE) by BILLIE, LAUREN
02:46				SUB OUT: MILTON, TERRYN
02:46				SUB IN: MCGOWEN, LAURYNN
02:46				SUB OUT: BILLIE,LAUREN
02:46				SUB IN: EVANS,AYSIA
02:46	SUB OUT: GOSNELL, LAINEY			000 1111 2171110,711 0171
02:46	SUB IN: CALDER,MAYA			
02:32	TURNOVER (BADPASS) by PLUMMER,BAYLEY			
02:32	TOTATOVER (BIBITIOS) BY TESTIMERA, BITTEET			STEAL by CHASTAIN,CLAIRE
02:26				FOUL (OFF) by MCGOWEN,LAURYNN
02:26				TURNOVER (OFFENSIVE) by MCGOWEN, LAURYNN
02:20	MISSED 3PTR by WILSON,TIERRA			TORNOVER (OF LENSIVE) BY MCGOWEN, EAGITTING
02:14	WIGGED OF IT BY WIEGON, HERRA			REBOUND (DEF) by TEAM
01:58	FOUL (PERSONAL) by PLUMMER, BAYLEY			REBOOND (DEI) by TEAM
01:58	TOOL (FERSONAL) BY FEOMINIER, BATELT	55-50	H 5	GOOD! FT by MCGOWEN,LAURYNN
01:58	SUB OUT: PLUMMER,BAYLEY	55-50	ПЭ	GOOD! FT by MCGOWEN,LAURYNN
01:58				
01:58	SUB IN: GOSNELL, LAINEY			
	SUB OUT: BIGOTT,BROOKE			
01:58	SUB IN: STORY,MADI	50.50	11.0	COORLET IV. MOCOWEN LAURYAN
01:58	MICOSED LAYGUEL CALIBED MAYO	56-50	H 6	GOOD! FT by MCGOWEN,LAURYNN
01:51	MISSED LAYUP by CALDER,MAYA			DEBOUND (DEE) L. FERRELL WATE
01:47		50.50		REBOUND (DEF) by FERRELL,KATIE
01:39		58-50	H 8	GOOD! JUMPER by CHASTAIN, CLAIRE
01:39				ASSIST by FERRELL,KATIE
01:26				FOUL (PERSONAL) by EVANS,AYSIA
01:26	GOOD! FT by POLACEK, ASHLEY	58-51	H 7	
01:26	SUB OUT: STORY,MADI			
01:26	SUB IN: BIGOTT,BROOKE			
01:26	GOOD! FT by POLACEK, ASHLEY	58-52	H 6	
01:10		60-52	H 8	GOOD! JUMPER by JOHNSON,CIERRA [PNT]
01:10	FOUL (PERSONAL) by CALDER, MAYA			
01:10		61-52	H 9	GOOD! FT by JOHNSON,CIERRA
00:56	MISSED LAYUP by GOSNELL, LAINEY			
00:51				REBOUND (DEF) by FERRELL,KATIE
00:34				MISSED LAYUP by EVANS,AYSIA
00:30				REBOUND (OFF) by FERRELL,KATIE
00:28				MISSED LAYUP by JOHNSON,CIERRA
00:24	REBOUND (DEF) by BIGOTT,BROOKE			
00:22	GOOD! LAYUP by CALDER,MAYA [FB]	61-54	H 7	
00:22	ASSIST by BIGOTT, BROOKE			
00:01		63-54	H 9	GOOD! LAYUP by FERRELL,KATIE

Appalachian St. 54, UT Arlington 63

Points from (This Period)	ASU	UTA
In the Paint	8	8
Off Turns	2	3
2nd Chance	0	3
Fast Break	4	4
Bench	5	9

Official Box Score Appalachian St. vs UT Arlington Fourth Quarter Statistics Only January 11, 2019 at College Park Center - Arlington, Texas

Appalachian St. 26

No.	Player	S	Pts	FG	3FG	FT	OR	DR	TR	PF	Α	TO	Blk	Stl	Min	+/-
05	Stanley, Pre		7	2-3	0-0	3-5	0	1	1	0	0	0	0	1	10	9
23	Polacek, Ashley		8	3-3	0-0	2-2	0	0	0	0	1	0	0	0	10	9
30	Gosnell, Lainey		5	1-1	1-1	2-2	0	2	2	1	0	2	0	0	10	9
34	Story, Madi		0	0-0	0-0	0-0	0	0	0	2	0	0	0	0	4	5
42	Plummer, Bayley		0	0-1	0-0	0-0	0	0	0	1	0	0	0	0	3	3
01	Calder, Maya		4	1-2	0-0	2-2	1	1	2	0	0	0	1	0	7	6
03	Wilson, Tierra		2	0-0	0-0	2-2	0	0	0	0	0	0	0	0	6	4
04	Mathews, Nicola		0	0-0	0-0	0-0	0	0	0	0	0	0	0	0	0	0
14	Hampton, Armani		0	0-0	0-0	0-0	0	0	0	0	0	0	0	0	0	0
20	Bigott, Brooke		0	0-0	0-0	0-0	0	0	0	0	0	0	0	0	0	0
	Team						0	0	0	0		0				
	TOTALS		26	7-10	1-1	11-13	1	4	5	4	1	2	1	1	50	

Shooting By Period

Period	FG	FG%	3FG	3FG%	FT	FT%
Game	31-61	50.8%	7-15	46.7%	25-30	83.3%

UT Arlington 17

	•															
No.	Player	S	Pts	FG	3FG	FT	OR	DR	TR	PF	Α	TO	Blk	Stl	Min	+/-
00	Johnson, Cierra		4	1-4	0-1	2-2	0	0	0	1	1	1	0	0	10	-9
02	Billie, Lauren		7	3-3	1-1	0-0	0	0	0	1	0	0	0	0	10	-11
12	Alexander, Brooke		0	0-0	0-0	0-0	0	0	0	0	0	0	0	0	0	0
21	Milton, Terryn		2	1-1	0-0	0-0	1	0	1	2	4	1	0	0	10	-8
41	Ferrell, Katie		4	2-6	0-0	0-0	2	1	3	2	1	1	0	0	10	-9
01	Mcgowen, Laurynn		0	0-0	0-0	0-0	0	0	0	1	0	0	0	0	5	-1
03	Dossey, Misty		0	0-0	0-0	0-0	0	0	0	0	0	0	0	0	0	0
13	Machado, Daiane		0	0-0	0-0	0-0	0	0	0	0	0	0	0	0	0	0
20	Chastain, Claire		0	0-1	0-0	0-0	0	0	0	2	0	0	0	0	6	-7
24	Evans, Aysia		0	0-0	0-0	0-0	0	0	0	0	0	0	0	0	0	0
	Team						0	0	0	0		0				
	TOTAL S		17	7-15	1-2	2-2	3	1	4	9	6	3	0	0	50	

Shooting By Period

<u>Period</u>	FG	FG%	3FG	3FG%	FT	FT%
Game	33-74	44.6%	8-19	42.1%	25-35	71.4%

<u>Game Notes:</u>
Officials: Bill Larence, Jennifer White, Ashley Gilpin Attendance: 836

Start Time: 2019-01-11 01:02:25 End Time: 2019-01-11 03:35:21 Game Duration: 152 Conference Game;

Score	1st	2nd	3rd	4th	5th	6th	TOT
ASU	20	13	21	26	9	5	94
LITA	26	11	26	17	٥	10	- 00

Points from (This Period)	ASU	UTA
In the Paint	6	6
Off Turns	6	0
2nd Chance	2	4
Fast Break	4	4
Bench	6	0

Official Play-By-Play Appalachian St. vs UT Arlington Fourth Quarter January 11, 2019 at College Park Center - Arlington, Texas

Period 4 Starters:

Starters:
Appalachian St.: 5 STANLEY, PRE; 23 POLACEK, ASHLEY; 30 GOSNELL, LAINEY; 34 STORY, MADI; 42 PLUMMER, BAYLEY; UT Arlington: 0 JOHNSON, CIERRA; 2 BILLIE, LAUREN; 12 ALEXANDER, BROOKE; 21 MILTON, TERRYN; 41 FERRELL, KATIE;

Time	VISITORS: Appalachian St.	Score	Margin	HOME: UT Arlington
09:48				FOUL (PERSONAL) by MCGOWEN, LAURYNN
09:38	OCCUPIET IN COCNIET LAINEY	00.55	11.0	FOUL (PERSONAL) by FERRELL,KATIE
09:38 09:38	GOOD! FT by GOSNELL,LAINEY	63-55	H 8	SUB OUT: MCGOWEN,LAURYNN
09:38				SUB IN: MILTON, TERRYN
09:38	GOOD! FT by GOSNELL, LAINEY	63-56	H 7	
09:12	FOUL (PERSONAL) by STORY, MADI			
09:12 09:12	SUB OUT: STORY,MADI SUB IN: WILSON,TIERRA			
08:57	30B IN. WILSON, HERRIA			MISSED JUMPER by FERRELL,KATIE
08:55				REBOUND (OFF) by FERRELL,KATIE
08:55	FOUL (PERSONAL) by PLUMMER, BAYLEY			
08:55	SUB OUT: PLUMMER,BAYLEY			
08:55 08:37	SUB IN: CALDER,MAYA	65-56	H 9	GOOD! JUMPER by JOHNSON,CIERRA
08:37		03-30	11 3	ASSIST by MILTON, TERRYN
08:22	TURNOVER (BADPASS) by GOSNELL, LAINEY			
08:07				MISSED LAYUP by FERRELL,KATIE
08:04	REBOUND (DEF) by STANLEY, PRE	05.50	11.7	
07:59 07:59	GOOD! JUMPER by STANLEY,PRE [FB/PNT]	65-58	H 7	FOUL (PERSONAL) by BILLIE, LAUREN
07:59	GOOD! FT by STANLEY,PRE [FB]	65-59	H 6	1 OOE (1 ENGONAE) BY BILLIE, EAGNEN
07:44	FOUL (PERSONAL) by GOSNELL, LAINEY			
07:37				FOUL (OFF) by FERRELL,KATIE
07:37	COORLARTS IN COORSELL LAINEY	05.00	11.0	TURNOVER (OFFENSIVE) by FERRELL,KATIE
07:23 07:23	GOOD! 3PTR by GOSNELL,LAINEY ASSIST by POLACEK,ASHLEY	65-62	H 3	
07:14	Addict by I deader, Adried I			TIMEOUT TEAM
07:03		67-62	H 5	GOOD! LAYUP by BILLIE,LAUREN
07:03				ASSIST by MILTON, TERRYN
06:40	GOOD! JUMPER by STANLEY,PRE [PNT]	67-64	H 3	MICOSED HUMBER I JOURNOUM OFFIRM
06:11 06:11	BLOCK by CALDER,MAYA			MISSED JUMPER by JOHNSON, CIERRA
06:05	BEOOK BY CAEBER, WAT A			REBOUND (OFF) by FERRELL,KATIE
06:04				MISSED JUMPER by FERRELL,KATIE
06:02	REBOUND (DEF) by CALDER,MAYA			
06:02	00001571 0410504444	07.05		FOUL (PERSONAL) by MILTON, TERRYN
06:02 06:02	GOOD! FT by CALDER,MAYA GOOD! FT by CALDER,MAYA	67-65 67-66	H 2	
06:02	COOD. I I BY O'NEDER, WILLIAM	07 00		MISSED JUMPER by CHASTAIN, CLAIRE
06:02	REBOUND (DEF) by GOSNELL, LAINEY			,
06:00				FOUL (PERSONAL) by CHASTAIN, CLAIRE
05:36 05:36	MISSED FT by STANLEY,PRE REBOUND (OFF) by TEAM			
05:30	GOOD! FT by STANLEY,PRE [FB]	67-67	T	
05:20				MISSED 3PTR by JOHNSON,CIERRA
05:20				REBOUND (OFF) by MILTON, TERRYN
05:20		69-67	H 2	GOOD! JUMPER by FERRELL,KATIE [PNT]
05:20 04:59				ASSIST by MILTON, TERRYN FOUL (PERSONAL) by CHASTAIN, CLAIRE
04:59	GOOD! FT by WILSON,TIERRA	69-68	H 1	1 OUE (I EROONAE) by OHAOTAIN, OLAIRE
04:59				
04:59	GOOD! FT by WILSON,TIERRA	69-69	Т	
04:35				SUB OUT: CHASTAIN,CLAIRE
04:35 04:26				SUB IN: MCGOWEN,LAURYNN MISSED JUMPER by FERRELL,KATIE
04:24				REBOUND (OFF) by TEAM
04:03	MISSED LAYUP by STANLEY,PRE			. , ,
03:58	REBOUND (OFF) by CALDER,MAYA			
03:58	GOOD! LAYUP by CALDER,MAYA [PNT]	69-71	V 2	COOD LAVID IN MILTON TERRYN (ER/RAT
03:52 03:36	MISSED JUMPER by CALDER, MAYA	71-71	Т	GOOD! LAYUP by MILTON, TERRYN [FB/PNT]
03:33				REBOUND (DEF) by FERRELL,KATIE
03:23		74-71	H 3	GOOD! 3PTR by BILLIE,LAUREN
03:23				ASSIST by MILTON, TERRYN
03:13	TIMEOUT 30SEC			
03:13 03:13	SUB OUT: CALDER,MAYA SUB IN: PLUMMER,BAYLEY			
03:13	SUB OUT: WILSON,TIERRA			
03:13	SUB IN: STORY,MADI			
03:03	TURNOVER (BADPASS) by GOSNELL, LAINEY			
03:00	OTEAL IN OTANIEW DDE			TURNOVER (BADPASS) by MILTON, TERRYN
03:00 03:00	STEAL by STANLEY,PRE			FOUL (PERSONAL) by MILTON, TERRYN
03:00	MISSED FT by STANLEY,PRE			TOOL (FLASONAL) BY MILTON, TERRYN
	REBOUND (OFF) by TEAM			

Time	VISITORS: Appalachian St.	Score	Margin	HOME: UT Arlington
03:00	GOOD! FT by STANLEY,PRE	74-72	H 2	
02:33		76-72	H 4	GOOD! JUMPER by BILLIE,LAUREN
02:33				ASSIST by FERRELL,KATIE
02:01	GOOD! JUMPER by POLACEK, ASHLEY	76-74	H 2	
01:41		78-74	H 4	GOOD! JUMPER by FERRELL,KATIE
01:41				ASSIST by JOHNSON, CIERRA
01:30	GOOD! JUMPER by POLACEK, ASHLEY	78-76	H 2	
01:28	TIMEOUT 30SEC			
01:28	SUB OUT: PLUMMER,BAYLEY			
01:28	SUB IN: CALDER,MAYA			
01:00				TURNOVER (TRAVEL) by JOHNSON, CIERRA
00:50	GOOD! JUMPER by POLACEK, ASHLEY	78-78	T	
00:29				MISSED JUMPER by JOHNSON, CIERRA
00:25	REBOUND (DEF) by GOSNELL, LAINEY			·
00:10				FOUL (PERSONAL) by JOHNSON, CIERRA
00:10	GOOD! FT by POLACEK, ASHLEY	78-79	V 1	, , , ,
00:10	GOOD! FT by POLACEK, ASHLEY	78-80	V 2	
00:09				TIMEOUT 30SEC
00:09				SUB OUT: BILLIE,LAUREN
00:09				SUB IN: CHASTAIN, CLAIRE
00:09				TIMEOUT 30SEC
00:09				TIMEOUT 30SEC
00:01	TIMEOUT 30SEC			
00:01				SUB OUT: MCGOWEN, LAURYNN
00:01				SUB IN: DOSSEY, MISTY
00:01				SUB OUT: CHASTAIN, CLAIRE
00:01				SUB IN: BILLIE,LAUREN
00:01	SUB OUT: CALDER,MAYA			
00:01	SUB IN: PLUMMER,BAYLEY			
00:00	FOUL (PERSONAL) by STORY, MADI			
00:00	SUB OUT: STORY,MADI			
00:00	SUB IN: WILSON, TIERRA			
00:00		79-80	V 1	GOOD! FT by JOHNSON, CIERRA [FB]
00:00		80-80	Т	GOOD! FT by JOHNSON, CIERRA [FB]
00:00	MISSED JUMPER by PLUMMER, BAYLEY			
00:00				REBOUND (DEF) by TEAM

Appalachian St. 80, UT Arlington 80

Points from (This Period)	ASU	UTA
In the Paint	6	6
Off Turns	6	0
2nd Chance	2	4
Fast Break	4	4
Bench	6	0

Official Box Score Appalachian St. vs UT Arlington Overtime Statistics Only January 11, 2019 at College Park Center - Arlington, Texas

Appalachian St. 14

י יף י	alaoriiair oti i i															
No.	Player	S	Pts	FG	3FG	FT	OR	DR	TR	PF	Α	TO	Blk	Stl	Min	+/-
05	Stanley, Pre		0	0-1	0-0	0-0	0	0	0	2	0	1	0	0	8	1
14	Hampton, Armani		0	0-0	0-0	0-0	0	0	0	0	0	0	0	0	0	-2
20	Bigott, Brooke		0	0-0	0-0	0-0	0	0	0	1	0	0	0	0	0	-4
23	Polacek, Ashley		5	1-1	1-1	2-2	0	2	2	0	2	4	0	0	10	-5
30	Gosnell, Lainey		5	2-3	1-1	0-0	0	2	2	1	0	2	0	0	10	-5
34	Story, Madi		0	0-0	0-0	0-0	0	0	0	1	0	0	0	0	0	0
42	Plummer, Bayley		0	0-0	0-0	0-0	0	1	1	0	0	0	0	0	1	1
01	Calder, Maya		2	1-1	0-0	0-1	0	5	5	2	0	1	0	0	9	-4
03	Wilson, Tierra		2	0-3	0-2	2-2	0	0	0	1	1	0	0	0	9	-7
04	Mathews, Nicola		0	0-0	0-0	0-0	0	0	0	0	0	0	0	0	3	0
	Team		0	0-0	0-0	0-0	0	0	0	0	0	0	0	0	0	
	TOTALS		14	4-9	2-4	4-5	0	10	10	8	3	8	0	0	50	

Shooting By Period

Period 5th Qtr FG FG% 3FG 3FG% FT FT% 3-4 75% 1-1 100% 2-3 67% 6th Qtr 1-5 20% 1-3 33% 2-2 100% 2nd Half 44% 2-4 50% 80% 4-9 4-5 31-61 50.8% 7-15 46.7% 25-30 83.3% Game

Last FG Half: ASU 6th-02:39

UT Arlington 19

No. Hayer of the form of the first t		TOTALS		19	5-13	0-1	9-14	2	5	7	3	1	1	1		50	Ť
No. Player S Pts FG 3FG FT OR DR TR PF A TO Blk Stl Min +/-	00	Johnson, Cierra		11	4-5	0-0	3-4	0	0	0	0	0	0	0	2	10	5
	No.	Player	S	Pts		3FG	FT	OR	DR	TR	PF	Α	TO	Blk	Stl	Min	+/-

No.	Player	S	Pts	FG	3FG	FT	OR	DR	TR	PF	Α	TO	Blk	Stl	Min	+/-
01	Mcgowen, Laurynn		1	0-2	0-0	1-4	1	1	2	0	1	1	1	1	7	0
02	Billie, Lauren		0	0-1	0-1	0-0	0	0	0	1	0	0	0	1	5	2
03	Dossey, Misty		0	0-0	0-0	0-0	0	0	0	0	0	0	0	0	0	0
12	Alexander, Brooke		0	0-1	0-0	0-0	0	0	0	0	0	0	0	0	7	8
13	Machado, Daiane		0	0-0	0-0	0-0	0	0	0	0	0	0	0	0	0	0
20	Chastain, Claire		0	0-0	0-0	0-0	0	0	0	1	0	0	0	0	1	0
21	Milton, Terryn		3	0-2	0-0	3-4	1	2	3	0	1	0	0	1	10	5
24	Evans, Aysia		0	0-0	0-0	0-0	0	0	0	0	0	0	0	0	0	0
41	Ferrell, Katie		4	1-2	0-0	2-2	0	2	2	1	2	0	0	1	10	5
	Team		0	0-0	0-0	0-0	0	0	0	0	0	0	0	0	0	
	TOTALS		19	5-13	0-1	9-14	2	5	7	3	4	1	1	6	50	

Shooting By Period

Period	FG	FG%	3FG	3FG%	FT	FT%
5th Qtr	3-6	50%	0-1	00%	3-6	50%
6th Qtr	2-7	29%	0-0	0%	6-8	75%
2nd Half	5-13	38%	0-1	00%	9-14	64%
Game	33-74	44.6%	8-19	42.1%	25-35	71.4%

Last FG Half: UTA 6th-00:01

<u>Game Notes:</u>
Officials: Bill Larence, Jennifer White, Ashley Gilpin Attendance: 836

Start Time: 2019-01-11 01:02:25
End Time: 2019-01-11 03:35:21
Game Duration: 152
Conference Game:

Score	1st	2nd	3rd	4th	5th	6th	TOT
ASU	20	13	21	26	9	5	94
UTA	26	11	26	17	9	10	99

Points from (This Period)	ASU	UTA
In the Paint	2	10
Off Turns	0	9
2nd Chance	0	0
Fast Break	0	4
Bench	4	1

Official Play-By-Play Appalachian St. vs UT Arlington Overtime January 11, 2019 at College Park Center - Arlington, Texas

Starters:
Appalachian St.: 5 STANLEY, PRE; 23 POLACEK, ASHLEY; 30 GOSNELL, LAINEY; 34 STORY, MADI; 42 PLUMMER, BAYLEY; UT Arlington: 0 JOHNSON, CIERRA; 2 BILLIE, LAUREN; 12 ALEXANDER, BROOKE; 21 MILTON, TERRYN; 41 FERRELL, KATIE;

Time	VISITORS: Appalachian St.	Score	Margin	HOME: UT Arlington
04:56	GOOD! JUMPER by GOSNELL, LAINEY	80-82	V 2	-
04:56	ASSIST by POLACEK, ASHLEY			
04:35	FOUL (PERSONAL) by GOSNELL, LAINEY			
04:35		81-82	V 1	GOOD! FT by FERRELL,KATIE
04:35		82-82	T	GOOD! FT by FERRELL,KATIE
04:35				SUB OUT: CHASTAIN,CLAIRE
04:35				SUB IN: MCGOWEN, LAURYNN
04:24	MISSED JUMPER by STANLEY,PRE			
04:22				REBOUND (DEF) by FERRELL,KATIE
04:18				TURNOVER (DRIBBLING) by MCGOWEN, LAURYNN
04:07	TURNOVER (LOSTBALL) by GOSNELL, LAINEY			
04:07				STEAL by JOHNSON,CIERRA
03:46	FOUL (PERSONAL) by WILSON, TIERRA			
03:46				MISSED FT by MCGOWEN, LAURYNN
03:46				REBOUND (OFF) by TEAM
03:46				MISSED FT by MCGOWEN, LAURYNN
03:44	REBOUND (DEF) by GOSNELL, LAINEY			
03:33	GOOD! 3PTR by POLACEK, ASHLEY	82-85	V 3	
03:33	ASSIST by WILSON, TIERRA			
03:14				MISSED 3PTR by BILLIE,LAUREN
03:12	REBOUND (DEF) by CALDER,MAYA			
02:47	TURNOVER (LOSTBALL) by CALDER, MAYA			
02:47				STEAL by JOHNSON,CIERRA
02:47				SUB OUT: MCGOWEN, LAURYNN
02:47				SUB IN: CHASTAIN,CLAIRE
02:22		84-85	V 1	GOOD! JUMPER by FERRELL,KATIE [PNT]
02:12	GOOD! LAYUP by CALDER,MAYA [PNT]	84-87	V 3	
02:12				FOUL (PERSONAL) by CHASTAIN, CLAIRE
02:12				SUB OUT: CHASTAIN,CLAIRE
02:12				SUB IN: ALEXANDER, BROOKE
02:11	MISSED FT by CALDER, MAYA			
02:08				REBOUND (DEF) by MILTON, TERRYN
01:49		86-87	V 1	GOOD! LAYUP by JOHNSON,CIERRA [PNT]
01:49				ASSIST by FERRELL,KATIE
01:49	FOUL (PERSONAL) by CALDER, MAYA			
01:49		87-87	T	GOOD! FT by JOHNSON, CIERRA
01:27	TURNOVER (BADPASS) by POLACEK, ASHLEY			· · · · · · · · · · · · · · · · · · ·
01:27				STEAL by BILLIE, LAUREN
00:59				MISSED LAYUP by MILTON, TERRYN
00:54	REBOUND (DEF) by POLACEK, ASHLEY			<u> </u>
00:54	TURNOVER (OTHER) by POLACEK, ASHLEY			
00:34		89-87	H 2	GOOD! LAYUP by JOHNSON,CIERRA [PNT]
00:34				ASSIST by MILTON, TERRYN
00:34	FOUL (PERSONAL) by STORY, MADI			<u> </u>
00:34				MISSED FT by JOHNSON,CIERRA
00:32	REBOUND (DEF) by CALDER, MAYA			,,.
00:23				FOUL (PERSONAL) by BILLIE, LAUREN
00:23				SUB OUT: BILLIE, LAUREN
00:23				SUB IN: MCGOWEN, LAURYNN
00:23	GOOD! FT by POLACEK, ASHLEY	89-88	H 1	, -
00:23	GOOD! FT by POLACEK, ASHLEY	89-89	Т	
00:23				TIMEOUT 30SEC
00:01				MISSED JUMPER by MCGOWEN, LAURYNN
00:01	REBOUND (DEF) by CALDER, MAYA			

Appalachian St. 89, UT Arlington 89

Points from (This Period)	ASU	UTA
In the Paint	2	6
Off Turns	0	4
2nd Chance	0	0
Fast Break	0	0
Bench	2	0

Starters:
Appalachian St.: 5 STANLEY, PRE; 23 POLACEK, ASHLEY; 30 GOSNELL, LAINEY; 34 STORY, MADI; 42 PLUMMER, BAYLEY; UT Arlington: 0 JOHNSON, CIERRA; 2 BILLIE, LAUREN; 12 ALEXANDER, BROOKE; 21 MILTON, TERRYN; 41 FERRELL, KATIE;

Time	VISITORS: Appalachian St.	Score	Margin	HOME: UT Arlington
04:51	MISSED JUMPER by WILSON, TIERRA			
04:47				REBOUND (DEF) by FERRELL,KATIE
04:31				MISSED LAYUP by MILTON, TERRYN
04:28				REBOUND (OFF) by MILTON, TERRYN
04:02				MISSED JUMPER by FERRELL,KATIE
03:58				REBOUND (OFF) by MCGOWEN, LAURYNN
03:55	DEDOUBLE (DEE) L. COONELL LAWEY			MISSED JUMPER by MCGOWEN, LAURYNN
03:52	REBOUND (DEF) by GOSNELL, LAINEY			
03:46	MISSED 3PTR by WILSON,TIERRA			DEPOLIND (DEE) II. MILTON TERRYAL
03:42	FOUL (PERCONAL) by CALDER MAYA			REBOUND (DEF) by MILTON, TERRYN
03:25	FOUL (PERSONAL) by CALDER,MAYA	00.00	11.4	COOR ET I MILTON TERRYN
03:25 03:25		90-89	H 1	GOOD! FT by MILTON, TERRYN
03:25	REBOUND (DEF) by CALDER,MAYA			MISSED FT by MILTON, TERRYN
03:08	TURNOVER (TRAVEL) by STANLEY,PRE			
03:08	SUB OUT: WILSON, TIERRA			
03:08	SUB IN: MATHEWS,NICOLA			
02:52	FOUL (PERSONAL) by STANLEY,PRE			
02:52	1 OOL (FERSONAL) BY STANLET, FILE	91-89	H 2	GOOD! FT by MCGOWEN,LAURYNN
02:52		31-03	11 2	MISSED FT by MCGOWEN, LAURYNN
02:32	REBOUND (DEF) by CALDER,MAYA			MIGGED I I BY MCGOWEN, LAOKTINI
02:49	GOOD! 3PTR by GOSNELL, LAINEY	91-92	V 1	
02:39	ASSIST by POLACEK, ASHLEY	31-32	VI	
02:39	AGGIOT BY FOLAGER, AGRILLET			MISSED JUMPER by ALEXANDER, BROOKE
02:20	REBOUND (DEF) by POLACEK, ASHLEY			WISSED JUWPER BY ALEXANDER, BROOKE
01:55	TURNOVER (BADPASS) by POLACEK, ASHLEY			
01:55	TORNOVER (BADPASS) BY POLACER, ASHLET			STEAL by MILTON, TERRYN
01:54	FOUL (PERSONAL) by STANLEY,PRE			STEAL BY WILLION, TERRYIN
01:54	SUB OUT: STANLEY,PRE			
01:54	SUB IN: WILSON, TIERRA			
01:54	SOB IN: WILSON, HERICA	92-92	Т	GOOD! FT by MILTON, TERRYN [FB]
01:54	SUB OUT: CALDER,MAYA	32-32	' I	GOOD: I I by MILTON, ILINITIN [I b]
01:54	SUB IN: PLUMMER,BAYLEY			
01:54	SOB IN. PEOIVIVIEN, BATEET	93-92	H 1	GOOD! FT by MILTON, TERRYN [FB]
01:37	TURNOVER (BADPASS) by POLACEK, ASHLEY	93-92	11.1	GOOD: I I by MILTON, ILINITIN [I b]
01:37	TOTALOUTE (BABI AGG) BY TOLAGER, AGTILL T			STEAL by MCGOWEN,LAURYNN
01:08				MISSED JUMPER by JOHNSON,CIERRA
01:05	REBOUND (DEF) by PLUMMER,BAYLEY			WHOOLD TOWN LIK BY TOTHIOON, OILINIA
01:05	TREBOOND (BEI) BY I EOMMER, BY I EE I			FOUL (PERSONAL) by FERRELL,KATIE
01:05	GOOD! FT by WILSON,TIERRA	93-93	T	1 OOL (1 EROOMAL) BY 1 ERRICLE, TO THE
01:05	SUB OUT: PLUMMER,BAYLEY	00 00		
01:05	SUB IN: CALDER,MAYA			
01:05	GOOD! FT by WILSON,TIERRA	93-94	V 1	
00:45	Coop. 11 by 1112con, 112. III.	95-94	H 1	GOOD! LAYUP by JOHNSON,CIERRA [PNT]
00:45				ASSIST by MCGOWEN,LAURYNN
00:22	MISSED 3PTR by WILSON,TIERRA			7.66.16.1 By INGGOTTER, ENGINEER
00:22				BLOCK by MCGOWEN, LAURYNN
00:22	REBOUND (OFF) by TEAM			
00:14	TIMEOUT 30SEC			
00:14				
00:14	MISSED JUMPER by GOSNELL, LAINEY			
00:11	SUB OUT: CALDER,MAYA			
00:11	SUB IN: HAMPTON,ARMANI			
00:11	SUB OUT: MATHEWS.NICOLA			
00:11	SUB IN: BIGOTT,BROOKE			
00:10				REBOUND (DEF) by MCGOWEN, LAURYNN
00:10				TIMEOUT 30SEC
00:10	FOUL (PERSONAL) by BIGOTT, BROOKE			. , , , , , , , , , , , , , , , , , , ,
00:10	, , , , , , , , , , , , , , , , , , , ,	96-94	H 2	GOOD! FT by JOHNSON, CIERRA [FB]
00:10		97-94	H 3	GOOD! FT by JOHNSON,CIERRA [FB]
00:10	SUB OUT: HAMPTON,ARMANI			,,,,,,
00:10	SUB IN: CALDER,MAYA			
00:10	TIMEOUT 30SEC			
00:03	TURNOVER (BADPASS) by GOSNELL, LAINEY			
00:03				STEAL by FERRELL,KATIE
		99-94	H 5	GOOD! LAYUP by JOHNSON,CIERRA
00:01		99-94		GOOD! LATUE DE JUNISON CIERRA

Appalachian St. 94, UT Arlington 99

Points from (This Period)	ASU	UTA
In the Paint	0	4
Off Turns	0	5
2nd Chance	0	0
Fast Break	0	4
Bench	2	1

Official Scoring/Possession Reference Chart Appalachian St. vs UT Arlington Period 1 January 11, 2019 at College Park Center - Arlington, Texas

Period 1

Starters:
Appalachian St.: 5 STANLEY, PRE; 23 POLACEK, ASHLEY; 30 GOSNELL, LAINEY; 34 STORY, MADI; 42 PLUMMER, BAYLEY; UT Arlington: 0 JOHNSON, CIERRA; 2 BILLIE, LAUREN; 12 ALEXANDER, BROOKE; 21 MILTON, TERRYN; 41 FERRELL, KATIE;

Time	VISITORS: Appalachian St.	Score	Margin	HOME: UT Arlington
09:45		3-0	Н3	GOOD! 3PTR by ALEXANDER, BROOKE
09:01		5-0	H 5	GOOD! JUMPER by FERRELL,KATIE
08:07		8-0	H8	GOOD! 3PTR by BILLIE, LAUREN
07:52		10-0	H 10	GOOD! LAYUP by ALEXANDER, BROOKE [FB]
07:09	GOOD! JUMPER by POLACEK, ASHLEY	10-2	H 8	
06:10	GOOD! JUMPER by STANLEY, PRE	10-4	H 6	
05:52		12-4	H8	GOOD! JUMPER by FERRELL,KATIE
04:54		13-4	Н9	GOOD! FT by FERRELL,KATIE [FB]
04:54		14-4	H 10	GOOD! FT by FERRELL,KATIE [FB]
04:32	GOOD! LAYUP by CALDER,MAYA [PNT]	14-6	H8	
04:19		16-6	H 10	GOOD! LAYUP by MCGOWEN,LAURYNN [PNT]
03:45	GOOD! FT by MATHEWS,NICOLA	16-7	Н9	
03:45	GOOD! FT by MATHEWS,NICOLA	16-8	H 8	
03:25		18-8	H 10	GOOD! JUMPER by JOHNSON,CIERRA [PNT]
03:12	GOOD! JUMPER by WILSON, TIERRA	18-10	H8	
02:44	GOOD! 3PTR by WILSON, TIERRA	18-13	H 5	
02:26	GOOD! LAYUP by WILSON, TIERRA [FB]	18-15	Н3	
02:11		19-15	H4	GOOD! FT by MCGOWEN, LAURYNN
02:11		20-15	H 5	GOOD! FT by MCGOWEN, LAURYNN
01:42	GOOD! LAYUP by BIGOTT, BROOKE	20-17	Н3	
01:35		21-17	H4	GOOD! FT by EVANS, AYSIA [FB]
01:01		24-17	H7	GOOD! 3PTR by CHASTAIN,CLAIRE
00:51	GOOD! FT by WILSON, TIERRA	24-18	H 6	
00:51		26-18	Н8	GOOD! JUMPER by FERRELL,KATIE [FB]
00:50	GOOD! FT by CALDER,MAYA [FB]	26-19	H7	
00:50	GOOD! FT by CALDER,MAYA [FB]	26-20	H 6	

Appalachian St. 20, UT Arlington 26

Official Scoring/Possession Reference Chart Appalachian St. vs UT Arlington Period 2 January 11, 2019 at College Park Center - Arlington, Texas

Period 2

Starters:
Appalachian St.: 5 STANLEY, PRE; 23 POLACEK, ASHLEY; 30 GOSNELL, LAINEY; 34 STORY, MADI; 42 PLUMMER, BAYLEY; UT Arlington: 0 JOHNSON, CIERRA; 2 BILLIE, LAUREN; 12 ALEXANDER, BROOKE; 21 MILTON, TERRYN; 41 FERRELL, KATIE;

Time	VISITORS: Appalachian St.	Score	Margin	HOME: UT Arlington
09:41	GOOD! JUMPER by POLACEK, ASHLEY	26-22	H4	
07:35		29-22	H 7	GOOD! 3PTR by BILLIE,LAUREN
06:03	GOOD! LAYUP by CALDER,MAYA [PNT]	29-24	H 5	
05:48		31-24	H 7	GOOD! JUMPER by FERRELL,KATIE [PNT]
05:32	GOOD! LAYUP by CALDER,MAYA [PNT]	31-26	H 5	
05:22		33-26	H 7	GOOD! JUMPER by MILTON, TERRYN
04:46		36-26	H 10	GOOD! 3PTR by ALEXANDER, BROOKE [FB]
04:19	GOOD! FT by BIGOTT, BROOKE [FB]	36-27	H 9	
02:52	GOOD! LAYUP by GOSNELL, LAINEY [PNT]	36-29	H 7	
01:41		37-29	H8	GOOD! FT by MCGOWEN, LAURYNN
01:20	GOOD! JUMPER by POLACEK, ASHLEY	37-31	H 6	
00:23	GOOD! LAYUP by WILSON, TIERRA	37-33	H4	

Appalachian St. 33, UT Arlington 37

Official Scoring/Possession Reference Chart Appalachian St. vs UT Arlington Period 3 January 11, 2019 at College Park Center - Arlington, Texas

Period 3

Starters:
Appalachian St.: 5 STANLEY, PRE; 23 POLACEK, ASHLEY; 30 GOSNELL, LAINEY; 34 STORY, MADI; 42 PLUMMER, BAYLEY; UT Arlington: 0 JOHNSON, CIERRA; 2 BILLIE, LAUREN; 12 ALEXANDER, BROOKE; 21 MILTON, TERRYN; 41 FERRELL, KATIE;

Time	VISITORS: Appalachian St.	Score	Margin	HOME: UT Arlington
08:38	GOOD! 3PTR by POLACEK, A SHLEY	37-36	H1	
08:23		40-36	H4	GOOD! 3PTR by JOHNSON,CIERRA
08:10	GOOD! LAYUP by POLACEK, ASHLEY	40-38	H2	
07:11	GOOD! LAYUP by PLUMMER, BAYLEY [FB]	40-40	Т	
05:41	GOOD! FT by GOSNELL, LAINEY	40-41	V 1	
05:41	GOOD! FT by GOSNELL, LAINEY	40-42	V 2	
05:29		41-42	V 1	GOOD! FT by FERRELL,KATIE
05:19		43-42	H1	GOOD! JUMPER by CHASTAIN,CLAIRE
05:04	GOOD! 3PTR by WILSON,TIERRA	43-45	V 2	
04:52		45-45	Т	GOOD! JUMPER by JOHNSON,CIERRA [PNT]
04:38	GOOD! 3PTR by GOSNELL, LAINEY	45-48	V 3	
04:25		46-48	V 2	GOOD! FT by JOHNSON,CIERRA
04:25		47-48	V 1	GOOD! FT by JOHNSON, CIERRA
04:07		50-48	H2	GOOD! 3PTR by CHASTAIN,CLAIRE
04:03		51-48	Н3	GOOD! FT by BILLIE,LAUREN [FB]
04:03		52-48	H4	GOOD! FT by BILLIE,LAUREN [FB]
03:52	GOOD! LAYUP by GOSNELL, LAINEY	52-50	H2	
03:02		54-50	H4	GOOD! LAYUP by JOHNSON,CIERRA [FB]
01:58		55-50	H 5	GOOD! FT by MCGOWEN, LAURYNN
01:58		56-50	H 6	GOOD! FT by MCGOWEN, LAURYNN
01:39		58-50	Н8	GOOD! JUMPER by CHASTAIN,CLAIRE
01:26	GOOD! FT by POLACEK, ASHLEY	58-51	H7	
01:26	GOOD! FT by POLACEK, ASHLEY	58-52	H 6	
01:10		60-52	Н8	GOOD! JUMPER by JOHNSON,CIERRA [PNT]
01:10		61-52	H 9	GOOD! FT by JOHNSON,CIERRA
00:22	GOOD! LAYUP by CALDER,MAYA [FB]	61-54	H7	
00:01		63-54	H9	GOOD! LAYUP by FERRELL,KATIE

Appalachian St. 54, UT Arlington 63

Official Scoring/Possession Reference Chart Appalachian St. vs UT Arlington Period 4 January 11, 2019 at College Park Center - Arlington, Texas

Period 4

Starters:
Appalachian St.: 5 STANLEY, PRE; 23 POLACEK, ASHLEY; 30 GOSNELL, LAINEY; 34 STORY, MADI; 42 PLUMMER, BAYLEY; UT Arlington: 0 JOHNSON, CIERRA; 2 BILLIE, LAUREN; 12 ALEXANDER, BROOKE; 21 MILTON, TERRYN; 41 FERRELL, KATIE;

Time	VISITORS: Appalachian St.	Score	Margin	HOME: UT Arlington
09:38	GOOD! FT by GOSNELL, LAINEY	63-55	H8	
09:38	GOOD! FT by GOSNELL, LAINEY	63-56	H7	
08:37		65-56	H 9	GOOD! JUMPER by JOHNSON,CIERRA
07:59	GOOD! JUMPER by STANLEY, PRE [FB/PNT]	65-58	H7	
07:59	GOOD! FT by STANLEY, PRE [FB]	65-59	H 6	
07:23	GOOD! 3PTR by GOSNELL, LAINEY	65-62	Н3	
07:03		67-62	H 5	GOOD! LAYUP by BILLIE, LAUREN
06:40	GOOD! JUMPER by STANLEY, PRE [PNT]	67-64	Н3	
06:02	GOOD! FT by CALDER,MAYA	67-65	H2	
06:02	GOOD! FT by CALDER,MAYA	67-66	H1	
05:22	GOOD! FT by STANLEY,PRE [FB]	67-67	Т	
05:20		69-67	H2	GOOD! JUMPER by FERRELL,KATIE [PNT]
04:59	GOOD! FT by WILSON, TIERRA	69-68	H1	
04:59	GOOD! FT by WILSON, TIERRA	69-69	Т	
03:58	GOOD! LAYUP by CALDER,MAYA [PNT]	69-71	V 2	
03:52		71-71	Т	GOOD! LAYUP by MILTON, TERRYN [FB/PNT]
03:23		74-71	Н3	GOOD! 3PTR by BILLIE,LAUREN
03:00	GOOD! FT by STANLEY,PRE	74-72	H2	
02:33		76-72	H 4	GOOD! JUMPER by BILLIE, LAUREN
02:01	GOOD! JUMPER by POLACEK, ASHLEY	76-74	H2	
01:41		78-74	H 4	GOOD! JUMPER by FERRELL,KATIE
01:30	GOOD! JUMPER by POLACEK, ASHLEY	78-76	H2	
00:50	GOOD! JUMPER by POLACEK, ASHLEY	78-78	Т	
00:10	GOOD! FT by POLACEK, ASHLEY	78-79	V 1	
00:10	GOOD! FT by POLACEK, ASHLEY	78-80	V 2	
00:00		79-80	V 1	GOOD! FT by JOHNSON, CIERRA [FB]
00:00		80-80	Т	GOOD! FT by JOHNSON, CIERRA [FB]

Appalachian St. 80, UT Arlington 80

Official Scoring/Possession Reference Chart Appalachian St. vs UT Arlington Period 5 January 11, 2019 at College Park Center - Arlington, Texas

Period 5

Starters:
Appalachian St.: 5 STANLEY, PRE; 23 POLACEK, ASHLEY; 30 GOSNELL, LAINEY; 34 STORY, MADI; 42 PLUMMER, BAYLEY; UT Arlington: 0 JOHNSON, CIERRA; 2 BILLIE, LAUREN; 12 ALEXANDER, BROOKE; 21 MILTON, TERRYN; 41 FERRELL, KATIE;

Time	VISITORS: Appalachian St.	Score	Margin	HOME: UT Arlington
04:56	GOOD! JUMPER by GOSNELL, LAINEY	80-82	V 2	
04:35		81-82	V 1	GOOD! FT by FERRELL, KATIE
04:35		82-82	Т	GOOD! FT by FERRELL,KATIE
03:33	GOOD! 3PTR by POLACEK, ASHLEY	82-85	V 3	
02:22		84-85	V 1	GOOD! JUMPER by FERRELL,KATIE [PNT]
02:12	GOOD! LAYUP by CALDER,MAYA [PNT]	84-87	V 3	
01:49		86-87	V 1	GOOD! LAYUP by JOHNSON,CIERRA [PNT]
01:49		87-87	Т	GOOD! FT by JOHNSON,CIERRA
00:34		89-87	H2	GOOD! LAYUP by JOHNSON,CIERRA [PNT]
00:23	GOOD! FT by POLACEK, ASHLEY	89-88	H1	
00:23	GOOD! FT by POLACEK, ASHLEY	89-89	Т	

Appalachian St. 89, UT Arlington 89

Official Scoring/Possession Reference Chart Appalachian St. vs UT Arlington Period 6 January 11, 2019 at College Park Center - Arlington, Texas

Period 6

Starters:
Appalachian St.: 5 STANLEY, PRE; 23 POLACEK, ASHLEY; 30 GOSNELL, LAINEY; 34 STORY, MADI; 42 PLUMMER, BAYLEY; UT Arlington: 0 JOHNSON, CIERRA; 2 BILLIE, LAUREN; 12 ALEXANDER, BROOKE; 21 MILTON, TERRYN; 41 FERRELL, KATIE;

Time	VISITORS: Appalachian St.	Score	Margin	HOME: UT Arlington
03:25		90-89	H1	GOOD! FT by MILTON, TERRYN
02:52		91-89	H2	GOOD! FT by MCGOWEN, LAURYNN
02:39	GOOD! 3PTR by GOSNELL, LAINEY	91-92	V 1	
01:54		92-92	Т	GOOD! FT by MILTON, TERRYN [FB]
01:54		93-92	H1	GOOD! FT by MILTON, TERRYN [FB]
01:05	GOOD! FT by WILSON, TIERRA	93-93	Т	
01:05	GOOD! FT by WILSON, TIERRA	93-94	V 1	
00:45		95-94	H1	GOOD! LAYUP by JOHNSON,CIERRA [PNT]
00:10		96-94	H2	GOOD! FT by JOHNSON,CIERRA [FB]
00:10		97-94	Н3	GOOD! FT by JOHNSON,CIERRA [FB]
00:01		99-94	Н5	GOOD! LAYUP by JOHNSON,CIERRA

Appalachian St. 94, UT Arlington 99

Official Substitutions Log Appalachian St. vs UT Arlington Period 1 January 11, 2019 at College Park Center - Arlington, Texas

VISITORS: Appalachian St.	Time	Score	HOME: UT Arlington
5 STANLEY,PRE			0 JOHNSON,CIERRA
23 POLACEK, ASHLEY			2 BILLIE,LAUREN
30 GOSNELL,LAINEY			12 ALEXANDER, BROOKE
34 STORY,MADI			21 MILTON, TERRYN
42 PLUMMER,BAYLEY			41 FERRELL,KATIE
SUB OUT: 30 GOSNELL, LAINEY	06:38	2-10	
SUB IN: 3 WILSON, TIERRA	06:38		
	05:02	4-12	SUB OUT: MILTON, TERRYN
	05:02		SUB IN: MCGOWEN, LAURYNN
SUB OUT: 42 PLUMMER,BAYLEY	05:02		
SUB IN: 1 CALDER,MAYA	05:02		
SUB OUT: 23 POLACEK, ASHLEY	04:06	6-16	
SUB IN: 4 MATHEWS,NICOLA	04:06		
SUB OUT: 34 STORY,MADI	04:06		
SUB IN: 42 PLUMMER,BAYLEY	04:06		
	03:51	6-16	SUB OUT: BILLIE,LAUREN
	03:51		SUB IN: EVANS,AYSIA
	03:51		SUB OUT: ALEXANDER, BROOKE
	03:51		SUB IN: CHASTAIN,CLAIRE
	03:51		SUB OUT: FERRELL,KATIE
	03:51		SUB IN: MACHADO, DAIANE
SUB OUT: 5 STANLEY,PRE	03:45	7-16	
SUB IN: 23 POLACEK, ASHLEY	03:45		
	02:34	13-18	SUB OUT: JOHNSON, CIERRA
	02:34		SUB IN: FERRELL,KATIE
SUB OUT: 1 CALDER,MAYA	02:34		
SUB IN: 14 HAMPTON,ARMANI	02:34		
SUB OUT: 23 POLACEK, ASHLEY	02:34		
SUB IN: 5 STANLEY,PRE	02:34		
SUB OUT: 5 STANLEY,PRE	02:11	15-19	
SUB IN: 20 BIGOTT, BROOKE	02:11		
SUB OUT: 14 HAMPTON.ARMANI	00:51	17-24	
SUB IN: 1 CALDER, MAYA	00:51		
SUB OUT: 42 PLUMMER,BAYLEY	00:51		
SUB IN: 30 GOSNELL, LAINEY	00:51		
SUB OUT: 4 MATHEWS,NICOLA	00:41	20-26	
SUB IN: 23 POLACEK, ASHLEY	00:41		

Appalachian St. 20, UT Arlington 26

Official Substitutions Log Appalachian St. vs UT Arlington Period 2 January 11, 2019 at College Park Center - Arlington, Texas

VISITORS: Appalachian St.	Time	Score	HOME: UT Arlington
5 STANLEY,PRE			0 JOHNSON,CIERRA
23 POLACEK, ASHLEY			2 BILLIE,LAUREN
30 GOSNELL, LAINEY			12 ALEXANDER, BROOKE
34 STORY,MADI			21 MILTON, TERRYN
42 PLUMMER,BAYLEY			41 FERRELL,KATIE
	09:58	-	SUB OUT: MCGOWEN, LAURYNN
	09:58		SUB IN: ALEXANDER, BROOKE
	09:58		SUB OUT: MACHADO, DAIANE
	09:58		SUB IN: JOHNSON, CIERRA
	09:58		SUB OUT: CHASTAIN,CLAIRE
	09:58		SUB IN: MILTON, TERRYN
SUB OUT: 20 BIGOTT, BROOKE	09:58		
SUB IN: 5 STANLEY,PRE	09:58		
	07:55	22-26	SUB OUT: EVANS,AYSIA
	07:55		SUB IN: BILLIE, LAUREN
SUB OUT: 3 WILSON, TIERRA	07:55		
SUB IN: 4 MATHEWS,NICOLA	07:55		
SUB OUT: 30 GOSNELL, LAINEY	07:55		
SUB IN: 42 PLUMMER, BAYLEY	07:55		
SUB OUT: 23 POLACEK.ASHLEY	06:48	22-29	
SUB IN: 20 BIGOTT, BROOKE	06:48		
<u> </u>	04:19	26-36	SUB OUT: JOHNSON,CIERRA
	04:19		SUB IN: DOSSEY,MISTY
	04:19		SUB OUT: BILLIE,LAUREN
	04:19		SUB IN: MCGOWEN, LAURYNN
	04:19		SUB OUT: FERRELL,KATIE
	04:19		SUB IN: MACHADO, DAIANE
SUB OUT: 4 MATHEWS,NICOLA	04:19		
SUB IN: 23 POLACEK, ASHLEY	04:19		
SUB OUT: 5 STANLEY,PRE	04:19		
SUB IN: 3 WILSON, TIERRA	04:19		
SUB OUT: 1 CALDER,MAYA	03:14	27-36	
SUB IN: 30 GOSNELL, LAINEY	03:14	2. 00	
SUB OUT: 20 BIGOTT.BROOKE	03:14		
SUB IN: 5 STANLEY,PRE	03:14		
000 1111 0 0 11111121 1,1 112	02:26	29-36	SUB OUT: DOSSEY,MISTY
	02:26	20 00	SUB IN: JOHNSON, CIERRA
	02:26		SUB OUT: ALEXANDER, BROOKE
	02:26		SUB IN: FERRELL,KATIE
SUB OUT: 30 GOSNELL,LAINEY	01:41	29-37	OOD IIV. I ERIVELE, IVAIIE
SUB IN: 1 CALDER, MAYA	01:41	20 01	
SUB OUT: 5 STANLEY,PRE	01:41		
SUB IN: 20 BIGOTT, BROOKE	01:41		
SUB OUT: 23 POLACEK, ASHLEY	01:41	31-37	
·		31-31	
SUB IN: 4 MATHEWS,NICOLA	00:34		

Appalachian St. 33, UT Arlington 37

Official Substitutions Log Appalachian St. vs UT Arlington Period 3 January 11, 2019 at College Park Center - Arlington, Texas

VISITORS: Appalachian St.	Time	Score	HOME: UT Arlington
5 STANLEY,PRE			0 JOHNSON,CIERRA
23 POLACEK, ASHLEY			2 BILLIE,LAUREN
30 GOSNELL, LAINEY			12 ALEXANDER, BROOKE
34 STORY,MADI			21 MILTON, TERRYN
42 PLUMMER,BAYLEY			41 FERRELL,KATIE
SUB OUT: 34 STORY,MADI	06:15	40-40	
SUB IN: 3 WILSON, TIERRA	06:15		
SUB OUT: 5 STANLEY,PRE	05:54	40-40	
SUB IN: 20 BIGOTT, BROOKE	05:54		
	05:41	41-40	SUB OUT: ALEXANDER, BROOKE
	05:41		SUB IN: CHASTAIN,CLAIRE
SUB OUT: 42 PLUMMER,BAYLEY	05:29	42-41	
SUB IN: 1 CALDER,MAYA	05:29		
SUB OUT: 20 BIGOTT, BROOKE	04:25	48-45	
SUB IN: 5 STANLEY,PRE	04:25		
SUB OUT: 5 STANLEY,PRE	04:05	48-50	
SUB IN: 20 BIGOTT, BROOKE	04:05		
SUB OUT: 1 CALDER,MAYA	04:03	48-51	
SUB IN: 42 PLUMMER,BAYLEY	04:03		
	02:46	50-54	SUB OUT: MILTON, TERRYN
	02:46		SUB IN: MCGOWEN, LAURYNN
	02:46		SUB OUT: BILLIE,LAUREN
	02:46		SUB IN: EVANS,AYSIA
SUB OUT: 30 GOSNELL, LAINEY	02:46		
SUB IN: 1 CALDER, MAYA	02:46		
SUB OUT: 42 PLUMMER, BAYLEY	01:58	50-55	
SUB IN: 30 GOSNELL, LAINEY	01:58		
SUB OUT: 20 BIGOTT,BROOKE	01:58		
SUB IN: 34 STORY,MADI	01:58		
SUB OUT: 34 STORY,MADI	01:26	51-58	
SUB IN: 20 BIGOTT, BROOKE	01:26		

Appalachian St. 54, UT Arlington 63

Official Substitutions Log Appalachian St. vs UT Arlington Period 4 January 11, 2019 at College Park Center - Arlington, Texas

5 STANLEY,PRE 23 POLACEK,ASHLEY 30 GOSNELL,LAINEY 34 STORY,MADI 42 PLUMMER,BAYLEY 09:38 09:38 SUB OUT: 34 STORY,MADI 09:12 SUB IN: 3 WILSON,TIERRA 09:12 SUB OUT: 42 PLUMMER,BAYLEY 08:55		0 JOHNSON,CIERRA 2 BILLIE,LAUREN
30 GOSNELL, LAINEY 34 STORY, MADI 42 PLUMMER, BAYLEY 09:38 SUB OUT: 34 STORY, MADI 509:12 SUB IN: 3 WILSON, TIERRA 69:12 SUB OUT: 42 PLUMMER, BAYLEY 68:55		2 DILLIE LALIDEN
34 STORY,MADI 42 PLUMMER,BAYLEY 09:38 SUB OUT: 34 STORY,MADI SUB IN: 3 WILSON,TIERRA 09:12 SUB OUT: 42 PLUMMER,BAYLEY 08:55		2 BILLIE, LAUREN
42 PLUMMER,BAYLEY 99:38 09:38 SUB OUT: 34 STORY,MADI 99:12 SUB IN: 3 WILSON,TIERRA 99:12 SUB OUT: 42 PLUMMER,BAYLEY 08:55		12 ALEXANDER, BROOKE
09:38 09:38 SUB OUT: 34 STORY,MADI 09:12 SUB IN: 3 WILSON,TIERRA 09:12 SUB OUT: 42 PLUMMER,BAYLEY 08:55		21 MILTON, TERRYN
09:38 SUB OUT: 34 STORY,MADI 09:12 SUB IN: 3 WILSON,TIERRA 09:12 SUB OUT: 42 PLUMMER,BAYLEY 08:55		41 FERRELL,KATIE
SUB OUT: 34 STORY,MADI 09:12 SUB IN: 3 WILSON,TIERRA 09:12 SUB OUT: 42 PLUMMER,BAYLEY 08:55	55-63	SUB OUT: MCGOWEN, LAURYNN
SUB IN: 3 WILSON, TIERRA 09:12 SUB OUT: 42 PLUMMER, BAYLEY 08:55		SUB IN: MILTON, TERRYN
SUB OUT: 42 PLUMMER,BAYLEY 08:55	56-63	
·		
	56-63	
SUB IN: 1 CALDER,MAYA 08:55		
04:35	69-69	SUB OUT: CHASTAIN,CLAIRE
04:35		SUB IN: MCGOWEN, LAURYNN
SUB OUT: 1 CALDER,MAYA 03:13	71-74	
SUB IN: 42 PLUMMER,BAYLEY 03:13		
SUB OUT: 3 WILSON, TIERRA 03:13		
SUB IN: 34 STORY,MADI 03:13		
SUB OUT: 42 PLUMMER, BAYLEY 01:28	76-78	
SUB IN: 1 CALDER,MAYA 01:28		
00:09	80-78	SUB OUT: BILLIE,LAUREN
00:09		SUB IN: CHASTAIN,CLAIRE
00:01	80-78	SUB OUT: MCGOWEN, LAURYNN
00:01		SUB IN: DOSSEY, MISTY
00:01		SUB OUT: CHASTAIN,CLAIRE
00:01		SUB IN: BILLIE,LAUREN
SUB OUT: 1 CALDER,MAYA 00:01		
SUB IN: 42 PLUMMER,BAYLEY 00:01		
SUB OUT: 34 STORY,MADI 00:00		
SUB IN: 3 WILSON, TIERRA 00:00	80-78	

Appalachian St. 80, UT Arlington 80

Official Substitutions Log Appalachian St. vs UT Arlington Period 5 January 11, 2019 at College Park Center - Arlington, Texas

VISITORS: Appalachian St.	Time	Score	HOME: UT Arlington
5 STANLEY,PRE			0 JOHNSON,CIERRA
23 POLACEK, ASHLEY			2 BILLIE,LAUREN
30 GOSNELL, LAINEY			12 ALEXANDER, BROOKE
34 STORY,MADI			21 MILTON, TERRYN
42 PLUMMER,BAYLEY			41 FERRELL,KATIE
	04:35	82-82	SUB OUT: CHASTAIN,CLAIRE
	04:35		SUB IN: MCGOWEN, LAURYNN
	02:47	85-82	SUB OUT: MCGOWEN, LAURYNN
	02:47		SUB IN: CHASTAIN,CLAIRE
	02:12	87-84	SUB OUT: CHASTAIN,CLAIRE
	02:12		SUB IN: ALEXANDER, BROOKE
	00:23	87-89	SUB OUT: BILLIE,LAUREN
	00:23		SUB IN: MCGOWEN, LAURYNN

Appalachian St. 89, UT Arlington 89

Official Substitutions Log Appalachian St. vs UT Arlington Period 6 January 11, 2019 at College Park Center - Arlington, Texas

VISITORS: Appalachian St.	Time	Score	HOME: UT Arlington
5 STANLEY,PRE			0 JOHNSON,CIERRA
23 POLACEK, ASHLEY			2 BILLIE,LAUREN
30 GOSNELL, LAINEY			12 ALEXANDER, BROOKE
34 STORY,MADI			21 MILTON, TERRYN
42 PLUMMER,BAYLEY			41 FERRELL,KATIE
SUB OUT: 3 WILSON, TIERRA	03:08	89-90	
SUB IN: 4 MATHEWS,NICOLA	03:08		
SUB OUT: 5 STANLEY,PRE	01:54	92-91	
SUB IN: 3 WILSON, TIERRA	01:54		
SUB OUT: 1 CALDER,MAYA	01:54		
SUB IN: 42 PLUMMER,BAYLEY	01:54		
SUB OUT: 42 PLUMMER,BAYLEY	01:05	93-93	
SUB IN: 1 CALDER,MAYA	01:05		
SUB OUT: 1 CALDER,MAYA	00:11	94-95	
SUB IN: 14 HAMPTON,ARMANI	00:11		
SUB OUT: 4 MATHEWS, NICOLA	00:11		
SUB IN: 20 BIGOTT, BROOKE	00:11		
SUB OUT: 14 HAMPTON,ARMANI	00:10	94-97	
SUB IN: 1 CALDER,MAYA	00:10		

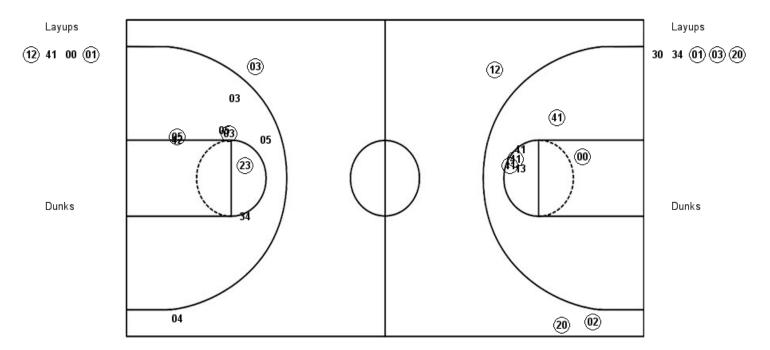
Appalachian St. 94, UT Arlington 99

Official Shot Chart Appalachian St. vs UT Arlington PERIOD 1 Shots

PERIOD 1 Shots

January 11, 2019 at College Park Center - Arlington, Texas

UT Arlington

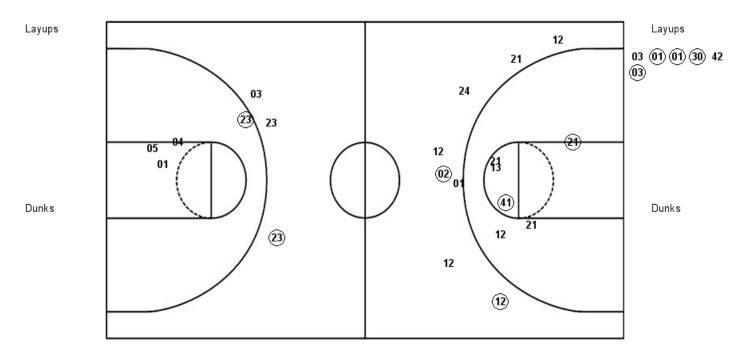


UTA : Period 1	Made	Att	Pct
Layups	2	4	50.0
Dunks	0	0	0
2PT Field Goals	6	10	60.0
3PT Field Goals	3	3	100.0
Total Field Goals	9	13	69.2

ASU: Period 1	Made	Att	Pct
Layups	3	5	60.0
Dunks	0	0	0
2PT Field Goals	6	13	46.2
3PT Field Goals	1	2	50.0
Total Field Goals	7	15	46.7

Official Shot Chart Appalachian St. vs UT Arlington PERIOD 2 Shots January 11, 2019 at College Park Center - Arlington, Texas

UT Arlington

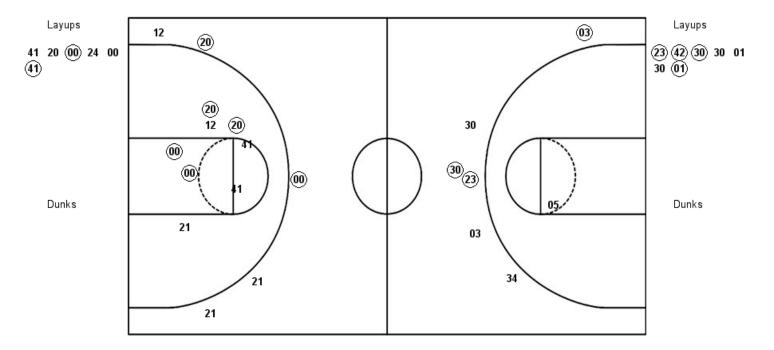


UTA : Period 2	Made	Att	Pct
Layups	0	0	0
Dunks	0	0	0
2PT Field Goals	2	6	33.3
3PT Field Goals	2	8	25.0
Total Field Goals	4	14	28.6

ASU: Period 2	Made	Att	Pct
Layups	4	6	66.7
Dunks	0	0	0
2PT Field Goals	6	11	54.5
3PT Field Goals	0	2	0.00
Total Field Goals	6	13	46.2

Official Shot Chart Appalachian St. vs UT Arlington PERIOD 3 Shots January 11, 2019 at College Park Center - Arlington, Texas

UT Arlington

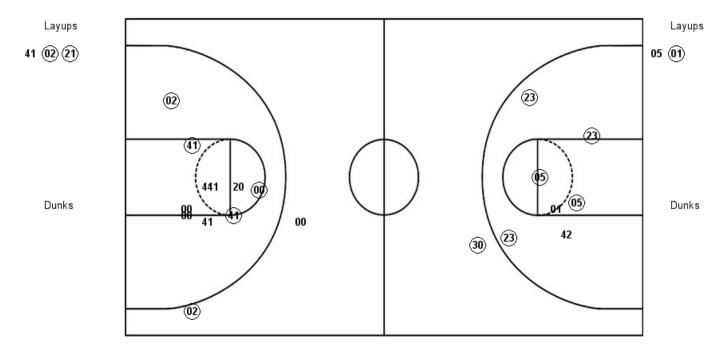


UTA : Period 3	Made	Att	Pct
Layups	2	6	33.3
Dunks	0	0	0
2PT Field Goals	6	14	42.9
3PT Field Goals	2	5	40.0
Total Field Goals	8	19	42.1

ASU: Period 3	Made	Att	Pct
Layups	4	7	57.1
Dunks	0	0	0
2PT Field Goals	4	8	50.0
3PT Field Goals	3	6	50.0
Total Field Goals	7	14	50.0

Official Shot Chart Appalachian St. vs UT Arlington PERIOD 4 Shots January 11, 2019 at College Park Center - Arlington, Texas

UT Arlington

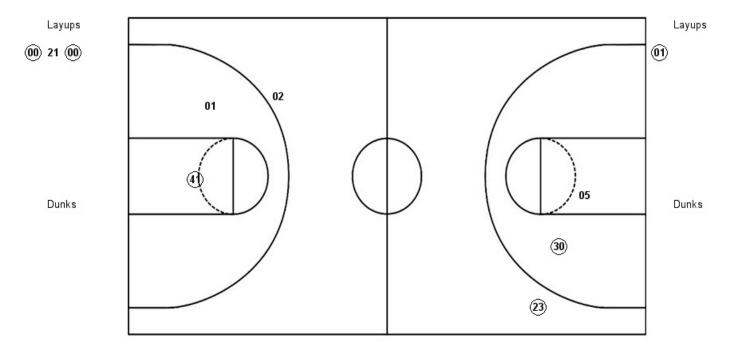


UTA : Period 4	Made	Att	Pct
Layups	2	3	66.7
Dunks	0	0	0
2PT Field Goals	6	13	46.2
3PT Field Goals	1	2	50.0
Total Field Goals	7	15	46.7

ASU: Period 4	Made	Att	Pct
Layups	1	2	50.0
Dunks	0	0	0
2PT Field Goals	6	9	66.7
3PT Field Goals	1	1	100.0
Total Field Goals	7	10	70.0

Official Shot Chart Appalachian St. vs UT Arlington PERIOD 5 Shots January 11, 2019 at College Park Center - Arlington, Texas

UT Arlington

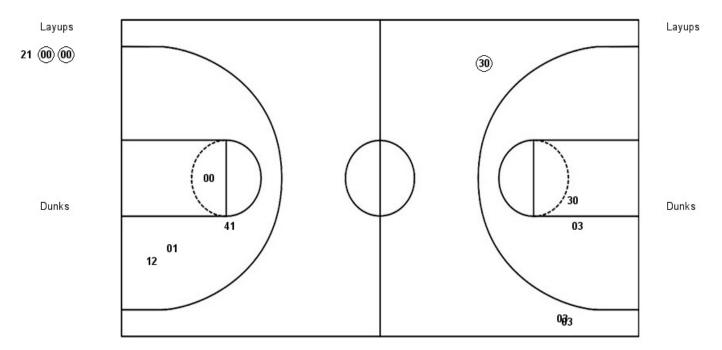


UTA : Period 5	Made	Att	Pct
Layups	2	3	66.7
Dunks	0	0	0
2PT Field Goals	3	5	60.0
3PT Field Goals	0	1	0.00
Total Field Goals	3	6	50.0

ASU: Period 5	Made	Att	Pct
Layups	1	1	100.0
Dunks	0	0	0
2PT Field Goals	2	3	66.7
3PT Field Goals	1	1	100.0
Total Field Goals	3	4	75.0

Official Shot Chart Appalachian St. vs UT Arlington PERIOD 6 Shots January 11, 2019 at College Park Center - Arlington, Texas

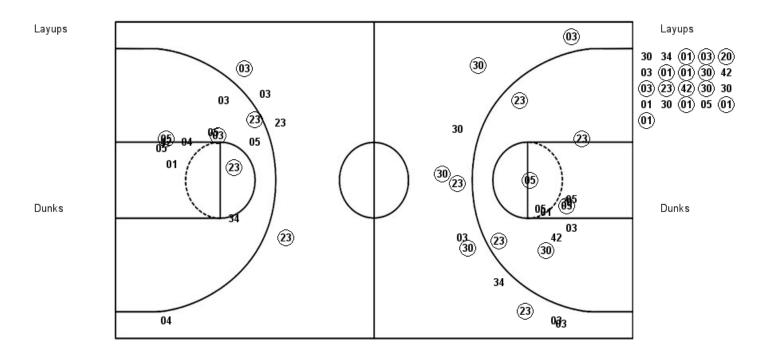
UT Arlington



UTA : Period 6	Made	Att	Pct
Layups	2	3	66.7
Dunks	0	0	0
2PT Field Goals	2	7	28.6
3PT Field Goals	0	0	0
Total Field Goals	2	7	28.6

ASU: Period 6	Made	Att	Pct
Layups	0	0	0
Dunks	0	0	0
2PT Field Goals	0	2	00.0
3PT Field Goals	1	3	33.3
Total Field Goals	1	5	20.0

Official Shot Chart Appalachian St. vs UT Arlington Appalachian St. Team Shots January 11, 2019 at College Park Center - Arlington, Texas



ASU: Period 2

3PT Field Goals

Total Field Goals

ASU: Period 1	Made	Att	Pct
Layups	3	5	60.0
Dunks	0	0	0
2PT Field Goals	6	13	46.2
3PT Field Goals	1	2	50.0
Total Field Goals	7	15	46.7
ASU: Period 3	Made	Att	Pct
Layups	4	7	57.1
Dunks	0	0	0
2PT Field Goals	4	8	50.0
3PT Field Goals	3	6	50.0
Total Field Goals	7	14	50.0
ASU: Period 5	Made	Att	Pct
Layups	1	1	100.0
Dunks	0	0	0
2PT Field Goals	2	3	66.7
3PT Field Goals	1	1	100.0
Total Field Goals	3	4	75.0

Layups	4	6	66.7
Dunks	0	0	0
2PT Field Goals	6	11	54.5
3PT Field Goals	0	2	0.00
Total Field Goals	6	13	46.2
ASU: Period 4	Made	Att	Pct
Layups	1	2	50.0
Dunks	0	0	0
2PT Field Goals	6	9	66.7
3PT Field Goals	1	1	100.0
Total Field Goals	7	10	70.0
ASU: Period 6	Made	Att	Pct
Layups	0	0	0
Dunks	0	0	0
2PT Field Goals	0	2	0.00

Made

33.3 **20.0**

Att

Pct

Official Shot Chart Appalachian St. vs UT Arlington UT Arlington Team Shots January 11, 2019 at College Park Center - Arlington, Texas

Layups Layups 12 12 (20) 12 41 00 01 41 21 (12) 20 (00) 24 00 (41) 41 (02) (21) (00) 21 24 02 (02) 00 21 00 00 **Ø** 12 **41**) 20) <u>(00)</u> 12 (00) @₀, (00) (41)Dunks Dunks 00 21 21 12 01 12 12 21 (12) **(02)**21 (02) (20)

UTA : Period 1	Made	Att	Pct
Layups	2	4	50.0
Dunks	0	0	0
2PT Field Goals	6	10	60.0
3PT Field Goals	3	3	100.0
Total Field Goals	9	13	69.2
UTA: Period 3	Made	Att	Pct
Layups	2	6	33.3
Dunks	0	0	0
2PT Field Goals	6	14	42.9
3PT Field Goals	2	5	40.0
Total Field Goals	8	19	42.1
UTA : Period 5	Made	Att	Pct
Layups	2	3	66.7
Dunks	0	0	0
2PT Field Goals	3	5	60.0
3PT Field Goals	0	1	0.00
Total Field Goals	3	6	50.0

UTA: Period 2	Made	Att	Pct
Layups	0	0	0
Dunks	0	0	0
2PT Field Goals	2	6	33.3
3PT Field Goals	2	8	25.0
Total Field Goals	4	14	28.6
UTA : Period 4	Made	Att	Pct
Layups	2	3	66.7
Dunks	0	0	0
2PT Field Goals	6	13	46.2
3PT Field Goals	1	2	50.0
Total Field Goals	7	15	46.7
UTA : Period 6	Made	Att	Pct
Layups	2	3	66.7
Dunks	0	0	0
2PT Field Goals	2	7	28.6
3PT Field Goals	0	0	0
Total Field Goals	2	7	28.6