

January 27, 2019 • Alaska Airlines Arena - Seattle, WA

FINAL STATISTICS

Official Box Score Oregon vs Washington Game Totals -- Final Statistics January 27, 2019 at Alaska Airlines Arena - Seattle, WA



Oregon 76

No.	Player	S	Pts	FG	3FG	FT	OR	DR	TR	PF	Α	то	Blk	Stl	Min	+/-
00	SABALLY, SATOU		8	4-12	0-5	0-0	0	6	6	1	4	2	1	1	32	20
05	CAZORLA, MAITE		11	4-7	2-4	1-1	0	1	1	1	7	3	0	3	34	20
20	IONESCU, SABRINA		13	5-16	1-6	2-2	2	6	8	3	9	4	1	0	38	22
21	BOLEY, ERIN		31	11-16	9-13	0-0	2	3	5	1	1	2	0	1	32	22
24	HEBARD, RUTHY		7	3-7	0-0	1-2	3	5	8	2	0	0	0	0	32	18
03	CHAVEZ, TAYLOR		0	0-0	0-0	0-0	0	0	0	0	0	0	1	0	10	-5
14	GIOMI, LYDIA		0	0-1	0-0	0-0	0	1	1	3	0	0	0	0	7	0
32	GILDON, OTI		6	3-4	0-0	0-1	2	1	3	0	0	0	0	0	14	-2
	TEAM						2	1	3	0		0				
	TOTALS		76	30-63	12-28	4-6	11	24	35	11	21	11	3	5	199	

Shooting By Period

Period	FG	FG%	3FG	3FG%	FT	FT%
1st Qtr	7-18	39%	2-8	25%	0-0	0%
2nd Qtr	7-14	50%	4-6	67%	2-2	100%
3rd Qtr	9-18	50%	3-7	43%	1-2	50%
4th Qtr	7-13	54%	3-7	43%	1-2	50%
1st Half	14-32	44%	6-14	43%	2-2	100%
2nd Half	16-31	52%	6-14	43%	2-4	50%
Game	30-63	47.6%	12-28	42.9%	4-6	66.7%

Last FG: 4th-01:43 Biggest Run: 11-0 Largest lead: By 22 at 4-08:32 Technical Fouls: None.

Washington 57

	TOTALS		57	18-47	10-27	11-16	6	22	28	11	13	16	3	5	199	
	ТЕАМ						1	5	6	0		1				
20	ROOKS, KHAYLA		0	0-1	0-0	0-0	0	1	1	2	2	1	0	0	11	-2
15	VAN DYKE, HALEY		6	1-3	1-2	3-4	1	3	4	0	2	0	1	0	21	2
12	HAGSTROM, MONTANA		6	2-4	2-4	0-0	0	2	2	0	2	1	0	0	12	-5
01	JOHNSON, HANNAH		3	1-2	1-2	0-0	0	2	2	2	3	2	1	1	16	-4
53	REES, DARCY		9	3-5	1-1	2-4	2	2	4	1	1	3	1	2	28	-16
44	PETERSON, MISSY		13	4-9	3-8	2-2	1	2	3	1	1	4	0	1	35	-22
24	MOSER, JENNA		6	1-6	0-3	4-6	1	1	2	2	0	2	0	1	26	-18
04	MELGOZA, AMBER		10	4-11	2-3	0-0	0	2	2	1	1	2	0	0	28	-13
03	HENSON, MAI-LONI		4	2-6	0-4	0-0	0	2	2	2	1	0	0	0	21	-17
No.	Player	S	Pts	FG	3FG	FT	OR	DR	TR	PF	Α	то	Blk	Stl	Min	+/-

Game	18-47	38.3%	10-27	37.0%	11-16	68.8%
1st Half 2nd Half	7-22	44% 32%	6-15 4-12	40% 33%	1-4 10-12	25% 83%
	11-25	43%				25%
3rd Qtr 4th Qtr	1-8 6-14	13% 43%	1-4 3-8	25% 38%	6-8 4-4	75% 100%
2nd Qtr	4-10	40%	2-7	29%	1-4	25%
1st Qtr	7-15	47%	4-8	50%	0-0	0%
Period	FG	FG%	3FG	3FG%	FT	FT%
Shooting By Per	riod					

Last FG: 4th-00:22 Biggest Run: 11-0 Largest lead: By 5 at 2-07:35 Technical Fouls: None.

Game Notes:	Score	1st	2nd	3rd	4th	TOT	Points from	ORE	WSH
Officials: Brenda Pantoja, Robert Scofield, Lorena Ahumada	ORE	16	20	22	18	76	In the Paint	30	14
Attendance: 4295	WSH	18	11	9	19	57	Off Turns	19	6
Start Time: 2019-01-27 22:06:20							2nd Chance	6	2
End Time: 2019-01-27 23:49:58	ORE led for 3	0:16. WS	SH led fo	or 7:33.			Fast Break	4	7
Game Duration: 103 Conference Game;	Game was tie Times tied: 6)2. ead Char	iges: 7			Bench	6	15

Official Box Score Oregon vs Washington First Half Statistics Only January 27, 2019 at Alaska Airlines Arena - Seattle, WA



Oregon 36

No.	Player	S	Pts	FG	3FG	FT	OR	DR	TR	PF	Α	TO	Blk	Stl	Min	+/-
00	SABALLY, SATOU		4	2-8	0-3	0-0	0	4	4	0	0	0	1	0	17	3
14	GIOMI, LYDIA		0	0-1	0-0	0-0	0	0	0	0	0	0	0	0	2	-4
20	IONESCU, SABRINA		4	1-7	0-3	2-2	0	4	4	0	6	1	0	0	18	10
21	BOLEY, ERIN		19	7-8	5-6	0-0	0	2	2	1	0	1	0	1	18	11
24	HEBARD, RUTHY		6	3-5	0-0	0-0	2	3	5	1	0	0	0	0	18	11
32	GILDON, OTI		0	0-0	0-0	0-0	0	0	0	0	0	0	0	0	6	0
03	CHAVEZ, TAYLOR		0	0-0	0-0	0-0	0	0	0	0	0	0	1	0	5	-8
05	CAZORLA, MAITE		3	1-3	1-2	0-0	0	0	0	0	4	2	0	2	17	12
	TEAM		0	0-0	0-0	0-0	2	1	3	0	0	0	0	0	0	
	TOTALS		36	14-32	6-14	2-2	4	14	18	2	10	4	2	3	100	

Shooting By Period Period	FG	FG%	3FG	3FG%	FT	FT%
1st Qtr	7-18	39%	2-8	25%	0-0	0%
2nd Qtr	7-14	50%	4-6	67%	2-2	100%
1st Half	14-32	44%	6-14	43%	2-2	100%
Game	30-63	47.6%	12-28	42.9%	4-6	66.7%

Last FG Half: ORE 2nd-00:45

Washington 29

No.	Player	S	Pts	FG	3FG	FT	OR	DR	TR	PF	Α	ТО	Blk	Stl	Min	+/-
01	JOHNSON, HANNAH		0	0-0	0-0	0-0	0	0	0	1	2	0	1	0	7	-2
03	HENSON, MAI-LONI		2	1-4	0-3	0-0	0	2	2	0	0	0	0	0	11	-13
04	MELGOZA, AMBER		8	3-7	2-3	0-0	0	1	1	1	0	1	0	0	15	-6
12	HAGSTROM, MONTANA		3	1-2	1-2	0-0	0	2	2	0	2	1	0	0	7	-1
15	VAN DYKE, HALEY		4	1-3	1-2	1-2	0	3	3	0	2	0	1	0	13	7
20	ROOKS, KHAYLA		0	0-0	0-0	0-0	0	1	1	1	1	1	0	0	6	1
24	MOSER, JENNA		0	0-0	0-0	0-0	0	1	1	2	0	1	0	0	12	-4
44	PETERSON, MISSY		8	3-6	2-5	0-0	1	0	1	0	1	3	0	0	16	-12
53	REES, DARCY		4	2-3	0-0	0-2	1	0	1	0	1	0	0	0	13	-5
	TEAM		0	0-0	0-0	0-0	0	4	4	0	0	1	0	0	0	
	TOTALS		29	11-25	6-15	1-4	2	14	16	5	9	8	2	0	100	

Shooting By Period							1
Period	FG	FG%	3FG	3FG%	FT	FT%	L
1st Qtr	7-15	47%	4-8	50%	0-0	0%	
2nd Qtr	4-10	40%	2-7	29%	1-4	25%	
1st Half	11-25	44%	6-15	40%	1-4	25%	
Game	18-47	38.3%	10-27	37.0%	11-16	68.8%	

Last FG Half: WSH 2nd-00:29

Game Notes:	Score	1st	2nd	3rd	4th	TOT	Points from (This Period)	ORE	WSH
Officials: Brenda Pantoja, Robert Scofield, Lorena Ahumada	ORE	16	20	22	18	76	In the Paint	14	8
Attendance: 4295	WSH	18	11	9	19	57	Off Turns	5	2
Start Time: 2019-01-27 22:06:20							2nd Chance	2	0
End Time: 2019-01-27 23:49:58							Fast Break	0	3
Game Duration: 103							Bench	0	7

Conference Game;

Official Box Score Oregon vs Washington First Quarter Statistics Only January 27, 2019 at Alaska Airlines Arena - Seattle, WA



Oregon 16

No.	Player	S	Pts	FG	3FG	FT	OR	DR	TR	PF	Α	TO	Blk	Stl	Min	+/-
00	SABALLY, SATOU		4	2-5	0-2	0-0	0	1	1	0	0	0	1	0	10	-2
05	CAZORLA, MAITE		3	1-2	1-1	0-0	0	0	0	0	2	1	0	1	7	3
20	IONESCU, SABRINA		0	0-4	0-3	0-0	0	1	1	0	3	0	0	0	9	-2
21	BOLEY, ERIN		7	3-4	1-2	0-0	0	2	2	0	0	0	0	1	9	-1
24	HEBARD, RUTHY		2	1-2	0-0	0-0	0	1	1	0	0	0	0	0	8	2
03	CHAVEZ, TAYLOR		0	0-0	0-0	0-0	0	0	0	0	0	0	1	0	4	-5
14	GIOMI, LYDIA		0	0-1	0-0	0-0	0	0	0	0	0	0	0	0	2	-4
32	GILDON, OTI		0	0-0	0-0	0-0	0	0	0	0	0	0	0	0	1	-1
	TEAM						1	1	2	0		0				
	TOTALS		16	7-18	2-8	0-0	1	6	7	0	5	1	2	2	50	

Shooting By Period						
Period	FG	FG%	3FG	3FG%	FT	FT%
1st Qtr	7-18	39%	2-8	25%	0-0	0%
2nd Qtr	7-14	50%	4-6	67%	2-2	100%
1st Half	7-18	39%	2-8	25%	0-0	0%
1st Half	14-32	44%	6-14	43%	2-2	100%
Game	30-63	47.6%	12-28	42.9%	4-6	66.7%

Washington 18

No.	Player	S	Pts	FG	3FG	FT	OR	DR	TR	PF	Α	TO	Blk	Stl	Min	+/-
03	HENSON, MAI-LONI		2	1-2	0-1	0-0	0	0	0	0	0	0	0	0	6	-3
04	MELGOZA, AMBER		8	3-6	2-3	0-0	0	1	1	0	0	1	0	0	10	2
24	MOSER, JENNA		0	0-0	0-0	0-0	0	0	0	1	0	1	0	0	6	-1
44	PETERSON, MISSY		2	1-2	0-1	0-0	1	0	1	0	1	2	0	0	6	-3
53	REES, DARCY		0	0-1	0-0	0-0	1	0	1	0	0	0	0	0	7	-3
01	JOHNSON, HANNAH		0	0-0	0-0	0-0	0	0	0	1	1	0	1	0	3	5
12	HAGSTROM, MONTANA		3	1-1	1-1	0-0	0	2	2	0	2	1	0	0	4	5
15	VAN DYKE, HALEY		3	1-3	1-2	0-0	0	3	3	0	1	0	1	0	7	8
20	ROOKS, KHAYLA		0	0-0	0-0	0-0	0	1	1	1	0	1	0	0	1	0
	ТЕАМ						0	3	3	0		0				
	TOTALS		18	7-15	4-8	0-0	2	10	12	3	5	6	2	0	50	

Shooting By Period						
Period	FG	FG%	3FG	3FG%	FT	FT%
1st Qtr	7-15	47%	4-8	50%	0-0	0%
2nd Qtr	4-10	40%	2-7	29%	1-4	25%
1st Half	7-15	47%	4-8	50%	0-0	0%
1st Half	11-25	44%	6-15	40%	1-4	25%
Game	18-47	38.3%	10-27	37.0%	11-16	68.8%

Game Notes:	Score	1st	2nd	3rd	4th	TOT	Points from (This Period)	ORE	WSH
Officials: Brenda Pantoja, Robert Scofield, Lorena Ahumada	ORE	16	20	22	18	76	In the Paint	8	4
Attendance: 4295	WSH	18	11	9	19	57	Off Turns	3	2
Start Time: 2019-01-27 22:06:20							2nd Chance	2	0
End Time: 2019-01-27 23:49:58							Fast Break	0	2
Game Duration: 103 Conference Game;							Bench	0	6

Official Play-By-Play Oregon vs Washington First Quarter January 27, 2019 at Alaska Airlines Arena - Seattle, WA



Period 1

Starters: Oregon: 0 SABALLY,SATOU; 20 IONESCU,SABRINA; 21 BOLEY,ERIN; 24 HEBARD,RUTHY; 5 CAZORLA,MAITE; Washington: 3 HENSON,MAI-LONI; 4 MELGOZA,AMBER; 24 MOSER,JENNA; 44 PETERSON,MISSY; 53 REES,DARCY;

Time	VISITORS: Oregon	Score	Margin	HOME: Washington
09:34		2-0	H 2	GOOD! JUMPER by MELGOZA, AMBER
09:20	GOOD! LAYUP by SABALLY, SATOU	2-2	Т	
09:02				TURNOVER (BADPASS) by PETERSON, MISSY
09:02	STEAL by BOLEY, ERIN GOOD! 3PTR by CAZORLA, MAITE	2.5	V 3	
08:49 08:49	ASSIST by IONESCU, SABRINA	2-5	V 3	
08:49	ASSIST BY TONESCO, SABRINA			TURNOVER (BADPASS) by MOSER, JENNA
08:42	STEAL by CAZORLA, MAITE			TURNOVER (BADFASS) BY MOSER, SENNA
08:37	MISSED LAYUP by CAZORLA, MAITE			
08:37	WISSED LATOF BY GAZOREA, WATE			REBOUND (DEF) by TEAM
08:16				MISSED JUMPER by MELGOZA, AMBER
08:16	BLOCK by SABALLY, SATOU			
08:13	REBOUND (DEF) by HEBARD, RUTHY			
08:06	GOOD! 3PTR by BOLEY, ERIN	2-8	V 6	
08:06	ASSIST by CAZORLA, MAITE			
08:04				TIMEOUT 30SEC
08:04				SUB OUT: MOSER, JENNA
08:04				SUB IN: ROOKS, KHAYLA
07:36				TURNOVER (BADPASS) by MELGOZA, AMBER
07:23	MISSED 3PTR by SABALLY, SATOU			
07:20				REBOUND (DEF) by ROOKS, KHAYLA
07:14				FOUL (OFF) by ROOKS, KHAYLA
07:14				TURNOVER (OFFENSIVE) by ROOKS, KHAYLA
07:02	TURNOVER (BADPASS) by CAZORLA, MAITE			· • · · · · · · · · · · · · · · · · · ·
07:02	······································			SUB OUT: ROOKS, KHAYLA
07:02				SUB IN: VAN DYKE, HALEY
06:39		4-8	V 4	GOOD! LAYUP by HENSON, MAI-LONI
06:39				ASSIST by PETERSON, MISSY
06:29	MISSED 3PTR by IONESCU, SABRINA			······································
06:27				REBOUND (DEF) by TEAM
06:03				MISSED 3PTR by HENSON, MAI-LONI
05:58				REBOUND (OFF) by PETERSON, MISSY
05:39				MISSED 3PTR by VAN DYKE, HALEY
05:34				REBOUND (OFF) by REES, DARCY
05:32				MISSED 3PTR by PETERSON, MISSY
05:28	REBOUND (DEF) by SABALLY, SATOU			······································
05:15	GOOD! JUMPER by SABALLY, SATOU [PNT]	4-10	V 6	
04:59				MISSED 3PTR by MELGOZA, AMBER
04:55	REBOUND (DEF) by BOLEY, ERIN			
04:49	GOOD! JUMPER by BOLEY, ERIN	4-12	V 8	
04:49	ASSIST by CAZORLA, MAITE			
04:39				MISSED LAYUP by REES, DARCY
04:36	REBOUND (DEF) by IONESCU, SABRINA			
04:31	MISSED 3PTR by SABALLY, SATOU			
04:26				REBOUND (DEF) by VAN DYKE, HALEY
04:18		7-12	V 5	GOOD! 3PTR by MELGOZA, AMBER
04:18				ASSIST by VAN DYKE, HALEY
04:06	MISSED 3PTR by IONESCU, SABRINA			
04:03				REBOUND (DEF) by MELGOZA, AMBER
04:00		9-12	V 3	GOOD! JUMPER by PETERSON, MISSY [FB]
03:43	MISSED 3PTR by BOLEY, ERIN			
03:41				REBOUND (DEF) by VAN DYKE, HALEY
03:39				TURNOVER (BADPASS) by PETERSON, MISSY
03:39				SUB OUT: PETERSON, MISSY
03:39				SUB IN: JOHNSON, HANNAH
03:39				SUB OUT: REES, DARCY
03:39				SUB IN: MOSER, JENNA
03:39	SUB OUT: CAZORLA, MAITE			
03:39	SUB IN: CHAVEZ, TAYLOR			
03:39	SUB OUT: HEBARD, RUTHY			
03:39	SUB IN: GIOMI, LYDIA			
03:39				SUB OUT: HENSON, MAI-LONI
03:39				SUB IN: HAGSTROM, MONTANA
03:27	MISSED JUMPER by IONESCU, SABRINA			
03:21				REBOUND (DEF) by VAN DYKE, HALEY
03:20		12-12	Т	GOOD! 3PTR by VAN DYKE, HALEY
03:20				ASSIST by HAGSTROM, MONTANA
02:57				FOUL (PERSONAL) by MOSER, JENNA
02:47	MISSED JUMPER by SABALLY, SATOU			

Time	VISITORS: Oregon	Score	Margin	HOME: Washington
02:47				BLOCK by JOHNSON, HANNAH
02:28		15-12	H 3	GOOD! 3PTR by HAGSTROM, MONTANA
02:28				ASSIST by JOHNSON, HANNAH
02:01	MISSED JUMPER by GIOMI, LYDIA			
02:01				BLOCK by VAN DYKE, HALEY
02:00	REBOUND (OFF) by TEAM			
01:58	GOOD! JUMPER by BOLEY, ERIN	15-14	H 1	
01:58	ASSIST by IONESCU, SABRINA			
01:35				MISSED JUMPER by VAN DYKE, HALEY
01:35	BLOCK by CHAVEZ, TAYLOR			
01:31	REBOUND (DEF) by BOLEY, ERIN			
01:26				FOUL (PERSONAL) by JOHNSON, HANNAH
01:26	SUB OUT: BOLEY, ERIN			
01:26	SUB IN: GILDON, OTI			
01:26	SUB OUT: GIOMI, LYDIA			
01:26	SUB IN: HEBARD, RUTHY			
01:22	GOOD! JUMPER by HEBARD, RUTHY [PNT]	15-16	V 1	
01:22	ASSIST by IONESCU, SABRINA			
00:59		18-16	H 2	GOOD! 3PTR by MELGOZA, AMBER
00:59				ASSIST by HAGSTROM, MONTANA
00:45	MISSED 3PTR by IONESCU, SABRINA			
00:41				REBOUND (DEF) by HAGSTROM, MONTANA
00:39				TURNOVER (BADPASS) by HAGSTROM, MONTANA
00:39				SUB OUT: JOHNSON, HANNAH
00:39				SUB IN: REES, DARCY
00:39	SUB OUT: IONESCU, SABRINA			
00:39	SUB IN: CAZORLA, MAITE			
00:25	MISSED LAYUP by HEBARD, RUTHY			
00:24				REBOUND (DEF) by TEAM
00:01				MISSED JUMPER by MELGOZA, AMBER
00:01	REBOUND (DEF) by TEAM			

Oregon 16, Washington 18

Points from (This Period)	ORE	WSH
In the Paint	8	4
Off Turns	3	2
2nd Chance	2	0
Fast Break	0	2
Bench	0	6

Official Box Score Oregon vs Washington Second Quarter Statistics Only January 27, 2019 at Alaska Airlines Arena - Seattle, WA



Oregon 20

No.	Player	S I	Pts	FG	3FG	FT	OR	DR	TR	PF	Α	TO	Blk	Stl	Min	+/-
00	SABALLY, SATOU		0	0-3	0-1	0-0	0	3	3	0	0	0	0	0	7	5
05	CAZORLA, MAITE		0	0-1	0-1	0-0	0	0	0	0	2	1	0	1	10	9
20	IONESCU, SABRINA		4	1-3	0-0	2-2	0	3	3	0	3	1	0	0	9	12
21	BOLEY, ERIN		12	4-4	4-4	0-0	0	0	0	1	0	1	0	0	9	12
24	HEBARD, RUTHY		4	2-3	0-0	0-0	2	2	4	1	0	0	0	0	10	9
03	CHAVEZ, TAYLOR		0	0-0	0-0	0-0	0	0	0	0	0	0	0	0	1	-3
14	GIOMI, LYDIA		0	0-0	0-0	0-0	0	0	0	0	0	0	0	0	0	0
32	GILDON, OTI		0	0-0	0-0	0-0	0	0	0	0	0	0	0	0	5	1
	TEAM						1	0	1	0		0				
	TOTALS	2	20	7-14	4-6	2-2	3	8	11	2	5	3	0	1	50	

Shooting By Period						
Period	FG	FG%	3FG	3FG%	FT	FT%
3rd Qtr	9-18	50%	3-7	43%	1-2	50%
4th Qtr	7-13	54%	3-7	43%	1-2	50%
2nd Half	7-14	50%	4-6	67%	2-2	100%
2nd Half	16-31	52%	6-14	43%	2-4	50%
Game	30-63	47.6%	12-28	42.9%	4-6	66.7%

Washington 11

No.	Player	S	Pts	FG	3FG	FT	OR	DR	TR	PF	Α	TO	Blk	Stl	Min	+/-
03	HENSON, MAI-LONI		0	0-2	0-2	0-0	0	2	2	0	0	0	0	0	5	-10
04	MELGOZA, AMBER		0	0-1	0-0	0-0	0	0	0	1	0	0	0	0	5	-8
24	MOSER, JENNA		0	0-0	0-0	0-0	0	1	1	1	0	0	0	0	6	-3
44	PETERSON, MISSY		6	2-4	2-4	0-0	0	0	0	0	0	1	0	0	10	-9
53	REES, DARCY		4	2-2	0-0	0-2	0	0	0	0	1	0	0	0	6	-2
01	JOHNSON, HANNAH		0	0-0	0-0	0-0	0	0	0	0	1	0	0	0	4	-7
12	HAGSTROM, MONTANA		0	0-1	0-1	0-0	0	0	0	0	0	0	0	0	3	-6
15	VAN DYKE, HALEY		1	0-0	0-0	1-2	0	0	0	0	1	0	0	0	6	-1
20	ROOKS, KHAYLA		0	0-0	0-0	0-0	0	0	0	0	1	0	0	0	5	1
	TEAM						0	1	1	0		1				
	TOTALS		11	4-10	2-7	1-4	0	4	4	2	4	2	0	0	50	

Shooting By Period Period	FG	FG%	3FG	3FG%	FT	FT%
Period	гu	FG%	აიც	36.0%	F1	F I 70
3rd Qtr	1-8	13%	1-4	25%	6-8	75%
4th Qtr	6-14	43%	3-8	38%	4-4	100%
2nd Half	4-10	40%	2-7	29%	1-4	25%
2nd Half	7-22	32%	4-12	33%	10-12	83%
Game	18-47	38.3%	10-27	37.0%	11-16	68.8%

Game Notes:	Score	1st	2nd	3rd	4th	тот	Points from (This Period)	ORE	WSH
Officials: Brenda Pantoja, Robert Scofield, Lorena Ahumada	ORE	16	20	22	18	76	In the Paint	6	4
Attendance: 4295	WSH	18	11	9	19	57	Off Turns	2	0
Start Time: 2019-01-27 22:06:20							2nd Chance	0	0
End Time: 2019-01-27 23:49:58							Fast Break	0	1
Game Duration: 103 Conference Game;							Bench	0	1

Official Play-By-Play Oregon vs Washington Second Quarter January 27, 2019 at Alaska Airlines Arena - Seattle, WA



Period 2

Starters: Oregon: 0 SABALLY,SATOU; 20 IONESCU,SABRINA; 21 BOLEY,ERIN; 24 HEBARD,RUTHY; 5 CAZORLA,MAITE; Washington: 3 HENSON,MAI-LONI; 4 MELGOZA,AMBER; 24 MOSER,JENNA; 44 PETERSON,MISSY; 53 REES,DARCY;

	ORS: Oregon	Score	Margin	HOME: Washington
	JUMPER by SABALLY, SATOU			
)		21-16	H 5	REBOUND (DEF) by MOSER, JENNA
)		21-10	по	GOOD! 3PTR by PETERSON, MISSY ASSIST by REES, DARCY
	3PTR by CAZORLA, MAITE			AGGIOT BY NEED, DANOT
7	·····, ····, ····			REBOUND (DEF) by TEAM
7				TURNOVER (BADPASS) by PETERSON, MISSY
STEAL	by CAZORLA, MAITE			
7 TURNO	VER (OTHER) by CAZORLA, MAITE			
SUB OL	JT: SABALLY, SATOU			
SUB IN	IONESCU, SABRINA			
	JT: CHAVEZ, TAYLOR			
	BOLEY, ERIN			
5				MISSED 3PTR by PETERSON, MISSY
	ND (DEF) by IONESCU, SABRINA	01.10		
	JUMPER by HEBARD, RUTHY [PNT]	21-18	H 3	
5		23-18	H 5	GOOD! LAYUP by REES, DARCY [PNT] ASSIST by VAN DYKE, HALEY
	3PTR by BOLEY, ERIN	23-21	H 2	ASSIST BY VAN DTRE, HALET
	by IONESCU, SABRINA	20-21	112	
	PERSONAL) by BOLEY, ERIN			
3				SUB OUT: ROOKS, KHAYLA
3				SUB IN: HENSON, MAI-LONI
3		24-21	H 3	GOOD! FT by VAN DYKE, HALEY [FB]
3				MISSED FT by VAN DYKE, HALEY
B REBOU	ND (DEF) by HEBARD, RUTHY			
	JUMPER by HEBARD, RUTHY			
)				REBOUND (DEF) by HENSON, MAI-LONI
1				MISSED 3PTR by HENSON, MAI-LONI
REBOU	ND (DEF) by IONESCU, SABRINA			
GOOD!	JUMPER by IONESCU, SABRINA [PNT]	24-23	H1	
FOUL (PERSONAL) by HEBARD, RUTHY			
9				MISSED FT by REES, DARCY
)				REBOUND (OFF) by TEAM
	JT: GILDON, OTI			
	SABALLY, SATOU			
)				SUB OUT: VAN DYKE, HALEY
)				SUB IN: MELGOZA, AMBER
				MISSED FT by REES, DARCY
	ND (DEF) by HEBARD, RUTHY			
GOOD!	FT by IONESCU, SABRINA	24-24	т	FOUL (PERSONAL) by MELGOZA, AMBER
7 GOOD:	TT BY TONESCO, SABRINA	24-24		SUB OUT: REES, DARCY
7				SUB IN: JOHNSON, HANNAH
	FT by IONESCU, SABRINA	24-25	V 1	
3		27-25	H 2	GOOD! 3PTR by PETERSON, MISSY
3				ASSIST by JOHNSON, HANNAH
	3PTR by BOLEY, ERIN	27-28	V 1	· · · · · · · · · · · · · · · · · · ·
6 ASSIST	by IONESCU, SABRINA			
1				MISSED 3PTR by PETERSON, MISSY
B REBOU	ND (DEF) by SABALLY, SATOU			
3				FOUL (PERSONAL) by MOSER, JENNA
3				
3				SUB OUT: MOSER, JENNA
3				SUB IN: HAGSTROM, MONTANA
) 3PTR by SABALLY, SATOU			
	ND (OFF) by HEBARD, RUTHY			
	JUMPER by IONESCU, SABRINA			
	ND (OFF) by HEBARD, RUTHY			
	JUMPER by SABALLY, SATOU			
	ND (OFF) by TEAM			
	JUMPER by IONESCU, SABRINA			
				REBOUND (DEF) by HENSON, MAI-LONI
				MISSED JUMPER by MELGOZA, AMBER
	ND (DEF) by SABALLY, SATOU	07.04	V 4	
	3PTR by BOLEY, ERIN	27-31	V 4	
) ASSIST	by IONESCU, SABRINA			MISSED 3PTR by HAGSTROM, MONTANA
2	ND (DEF) by SABALLY, SATOU			

Time	VISITORS: Oregon	Score	Margin	HOME: Washington
01:46	ASSIST by CAZORLA, MAITE			
01:30				MISSED 3PTR by HENSON, MAI-LONI
01:26	REBOUND (DEF) by IONESCU, SABRINA			
01:26	TURNOVER (TRAVEL) by IONESCU, SABRINA			
01:26				SUB OUT: JOHNSON, HANNAH
01:26				SUB IN: VAN DYKE, HALEY
01:26				SUB OUT: HAGSTROM, MONTANA
01:26				SUB IN: ROOKS, KHAYLA
01:26				SUB OUT: HENSON, MAI-LONI
01:26				SUB IN: REES, DARCY
01:14				TIMEOUT 30SEC
00:56				TURNOVER (SHOTCLOCK) by
00:45	GOOD! JUMPER by HEBARD, RUTHY	27-36	V 9	
00:45	ASSIST by CAZORLA, MAITE			
00:29		29-36	V 7	GOOD! LAYUP by REES, DARCY [PNT]
00:29				ASSIST by ROOKS, KHAYLA
00:02	TURNOVER (TRAVEL) by BOLEY, ERIN			
00:02				SUB OUT: VAN DYKE, HALEY
00:02				SUB IN: MOSER, JENNA

Oregon 36, Washington 29

Points from (This Period)	ORE	WSH
In the Paint	6	4
Off Turns	2	0
2nd Chance	0	0
Fast Break	0	1
Bench	0	1

Official Box Score Oregon vs Washington Second Half Statistics Only January 27, 2019 at Alaska Airlines Arena - Seattle, WA



Oregon 40

No.	Player	S	Pts	FG	3FG	FT	OR	DR	TR	PF	Α	TO	Blk	Stl	Min	+/-
00	SABALLY, SATOU		4	2-4	0-2	0-0	0	2	2	1	4	2	0	1	15	17
14	GIOMI, LYDIA		0	0-0	0-0	0-0	0	1	1	3	0	0	0	0	5	4
20	IONESCU, SABRINA		9	4-9	1-3	0-0	2	2	4	3	3	3	1	0	20	12
21	BOLEY, ERIN		12	4-8	4-7	0-0	2	1	3	0	1	1	0	0	14	11
24	HEBARD, RUTHY		1	0-2	0-0	1-2	1	2	3	1	0	0	0	0	14	7
32	GILDON, OTI		6	3-4	0-0	0-1	2	1	3	0	0	0	0	0	8	-2
03	CHAVEZ, TAYLOR		0	0-0	0-0	0-0	0	0	0	0	0	0	0	0	6	3
05	CAZORLA, MAITE		8	3-4	1-2	1-1	0	1	1	1	3	1	0	1	17	8
	TEAM		0	0-0	0-0	0-0	0	0	0	0	0	0	0	0	0	
	TOTALS		40	16-31	6-14	2-4	7	10	17	9	11	7	1	2	99	

Shooting By Period						
Period	FG	FG%	3FG	3FG%	FT	FT%
3rd Qtr	9-18	50%	3-7	43%	1-2	50%
4th Qtr	7-13	54%	3-7	43%	1-2	50%
2nd Half	16-31	52%	6-14	43%	2-4	50%
Game	30-63	47.6%	12-28	42.9%	4-6	66.7%

Washington 28

03 HEN 04 MEL 12 HAG 15 VAN	INSON, HANNAH NSON, MAI-LONI LGOZA, AMBER	3 2	1-2	1-2	0-0	0	2	2	4	4	0	0	4	4.0	
04 MEL 12 HAG 15 VAN		2				0	2	2	1		2	0	1	10	-2
12 HAG 15 VAN	GOZA, AMBER	2	1-2	0-1	0-0	0	0	0	2	1	0	0	0	10	-4
15 VAN		2	1-4	0-0	0-0	0	1	1	0	1	1	0	0	12	-7
	GSTROM, MONTANA	3	1-2	1-2	0-0	0	0	0	0	0	0	0	0	6	-4
20 000	N DYKE, HALEY	2	0-0	0-0	2-2	1	0	1	0	0	0	0	0	8	-5
20 ROC	OKS, KHAYLA	0	0-1	0-0	0-0	0	0	0	1	1	0	0	0	6	-3
24 MOS	SER, JENNA	6	1-6	0-3	4-6	1	0	1	0	0	1	0	1	15	-14
44 PET	FERSON, MISSY	5	1-3	1-3	2-2	0	2	2	1	0	1	0	1	19	-10
53 REE	ES, DARCY	5	1-2	1-1	2-2	1	2	3	1	0	3	1	2	14	-11
TEA	M	0	0-0	0-0	0-0	1	1	2	0	0	0	0	0	0	
тот		28	7-22	4-12	10-12								5	99	

Shooting By Period							
Period	FG	FG%	3FG	3FG%	FT	FT%	Lá
3rd Qtr	1-8	13%	1-4	25%	6-8	75%	
4th Qtr	6-14	43%	3-8	38%	4-4	100%	
2nd Half	7-22	32%	4-12	33%	10-12	83%	
Game	18-47	38.3%	10-27	37.0%	11-16	68.8%	

Last FG Half: WSH 4th-00:22

Last FG Half: ORE 4th-01:43

Game Notes:	Score	1st	2nd	3rd	4th	TOT	Points from (This Period)	ORE	WSH
Officials: Brenda Pantoja, Robert Scofield, Lorena Ahumada	ORE	16	20	22	18	76	In the Paint	16	6
Attendance: 4295	WSH	18	11	9	19	57	Off Turns	14	4
Start Time: 2019-01-27 22:06:20							2nd Chance	4	2
End Time: 2019-01-27 23:49:58							Fast Break	4	4
Game Duration: 103 Conference Game;							Bench	6	8

Official Box Score Oregon vs Washington Third Quarter Statistics Only January 27, 2019 at Alaska Airlines Arena - Seattle, WA



Oregon 40

No.	Player	S	Pts	FG	3FG	FT	OR	DR	TR	PF	Α	TO	Blk	Stl	Min	+/-
00	SABALLY, SATOU		2	1-2	0-1	0-0	0	2	2	1	3	1	0	1	10	13
05	CAZORLA, MAITE		6	2-3	1-2	1-1	0	1	1	0	1	0	0	0	7	9
20	IONESCU, SABRINA		4	2-5	0-1	0-0	2	1	3	2	2	1	1	0	10	13
21	BOLEY, ERIN		6	2-3	2-3	0-0	1	0	1	0	1	1	0	0	7	11
24	HEBARD, RUTHY		0	0-2	0-0	0-0	1	0	1	1	0	0	0	0	7	7
03	CHAVEZ, TAYLOR		0	0-0	0-0	0-0	0	0	0	0	0	0	0	0	3	4
14	GIOMI, LYDIA		0	0-0	0-0	0-0	0	0	0	2	0	0	0	0	2	5
32	GILDON, OTI		4	2-3	0-0	0-1	1	1	2	0	0	0	0	0	4	3
	TEAM						0	0	0	0		0				
	TOTALS		22	9-18	3-7	1-2	5	5	10	6	7	3	1	1	50	

Shooting By Period Period	FG	FG%	3FG	3FG%	FT	FT%
2nd Half	0-0	0%	0-0	0%	0-0	0%
Game	30-63	47.6%	12-28	42.9%	4-6	66.7%

Washington 28

No.	Player	S	Pts	FG	3FG	FT	OR	DR	TR	PF	А	то	Blk	Stl	Min	+/-
-	,	0		-			-		0	4	1	0		0		
03	HENSON, MAI-LONI		0	0-1	0-1	0-0	0	0	0	1	1	0	0	0	6	-9
04	MELGOZA, AMBER		0	0-1	0-0	0-0	0	0	0	0	0	1	0	0	7	-9
24	MOSER, JENNA		2	0-3	0-2	2-4	0	0	0	0	0	0	0	1	10	-13
44	PETERSON, MISSY		2	0-0	0-0	2-2	0	2	2	1	0	1	0	1	9	-11
53	REES, DARCY		3	1-2	1-1	0-0	0	0	0	0	0	2	1	0	7	-11
01	JOHNSON, HANNAH		0	0-0	0-0	0-0	0	1	1	0	0	0	0	0	3	-2
12	HAGSTROM, MONTANA		0	0-0	0-0	0-0	0	0	0	0	0	0	0	0	0	0
15	VAN DYKE, HALEY		2	0-0	0-0	2-2	1	0	1	0	0	0	0	0	5	-6
20	ROOKS, KHAYLA		0	0-1	0-0	0-0	0	0	0	0	0	0	0	0	3	-4
	TEAM						0	1	1	0		0				
	TOTALS		9	1-8	1-4	6-8	1	4	5	2	1	4	1	2	50	

Shooting By Period Period	FG	FG%	3FG	3FG%	FT	FT%
2nd Half	0-0	0%	0-0	0%	0-0	0%
Game	18-47	38.3%	10-27	37.0%	11-16	68.8%

Game Notes:	Score	1st	2nd	3rd	4th	TOT	Points from (This Period)	ORE	WSH
Officials: Brenda Pantoja, Robert Scofield, Lorena Ahumada	ORE	16	20	22	18	76	In the Paint	10	0
Attendance: 4295	WSH	18	11	9	19	57	Off Turns	6	0
Start Time: 2019-01-27 22:06:20							2nd Chance	4	2
End Time: 2019-01-27 23:49:58							Fast Break	3	0
Game Duration: 103 Conference Game;							Bench	4	2

Official Play-By-Play Oregon vs Washington Third Quarter January 27, 2019 at Alaska Airlines Arena - Seattle, WA



Period 3

Starters: Oregon: 0 SABALLY,SATOU; 20 IONESCU,SABRINA; 21 BOLEY,ERIN; 24 HEBARD,RUTHY; 5 CAZORLA,MAITE; Washington: 3 HENSON,MAI-LONI; 4 MELGOZA,AMBER; 24 MOSER,JENNA; 44 PETERSON,MISSY; 53 REES,DARCY;

HOME: Washington	Margin	Score	VISITORS: Oregon	Time
			MISSED LAYUP by HEBARD, RUTHY	09:43
BLOCK by REES, DARC				09:43
REBOUND (DEF) by PETERSON, MISS				09:40
			FOUL (PERSONAL) by HEBARD, RUTHY	09:40
MISSED JUMPER by MOSER, JENN				09:09
		00.00		09:09
	V 9	29-38	GOOD! JUMPER by IONESCU, SABRINA	08:55 08:55
GOOD! 3PTR by REES, DARC	V 6	32-38	ASSIST by SABALLY, SATOU	08:23
ASSIST by HENSON, MAI-LON	10	52-50		08:23
······································	V 9	32-41	GOOD! 3PTR by CAZORLA, MAITE	08:08
			ASSIST by IONESCU, SABRINA	08:08
TURNOVER (BADPASS) by PETERSON, MISS				07:38
			STEAL by SABALLY, SATOU	07:38
			TURNOVER (BADPASS) by IONESCU, SABRINA	07:26
STEAL by PETERSON, MISS				07:26
TURNOVER (BADPASS) by MELGOZA, AMBE				07:16
			MISSED LAYUP by HEBARD, RUTHY	07:04
REBOUND (DEF) by TEAI				07:03
MISSED 3PTR by HENSON, MAI-LON				06:42
			REBOUND (DEF) by CAZORLA, MAITE	06:39
			MISSED JUMPER by IONESCU, SABRINA REBOUND (OFF) by BOLEY, ERIN	06:29 06:27
			TURNOVER (BADPASS) by BOLEY, ERIN	06:24
STEAL by MOSER, JENN				06:24
MISSED 3PTR by MOSER, JENN				06:20
			REBOUND (DEF) by IONESCU, SABRINA	06:16
	V 12	32-44	GOOD! 3PTR by BOLEY, ERIN [FB]	06:11
			ASSIST by SABALLY, SATOU	06:11
TURNOVER (LOSTBALL) by REES, DARC				05:42
SUB OUT: MELGOZA, AMBE				05:42
SUB IN: ROOKS, KHAYL				05:42
			SUB OUT: HEBARD, RUTHY	05:42
			SUB IN: GIOMI, LYDIA	05:42
	V 14	32-46	GOOD! LAYUP by CAZORLA, MAITE [PNT]	05:29
			ASSIST by BOLEY, ERIN	05:29
FOUL (PERSONAL) by HENSON, MAI-LON	V 15	32-47	GOOD! FT by CAZORLA, MAITE	05:29 05:29
	V 15	52-41	FOUL (PERSONAL) by IONESCU, SABRINA	05:24
GOOD! FT by PETERSON, MISS	V 14	33-47		05:24
SUB OUT: HENSON, MAI-LON				05:24
SUB IN: VAN DYKE, HALE				05:24
GOOD! FT by PETERSON, MISS	V 13	34-47		05:24
			MISSED 3PTR by CAZORLA, MAITE	05:09
			REBOUND (OFF) by IONESCU, SABRINA	05:05
	V 15	34-49	GOOD! LAYUP by SABALLY, SATOU [PNT]	04:59
			ASSIST by CAZORLA, MAITE	04:59
			FOUL (PERSONAL) by GIOMI, LYDIA	04:31
				04:31
TURNOVER (3SEC) by REES, DARC	>/ 40	04.50		04:12
	V 18	34-52	GOOD! 3PTR by BOLEY, ERIN	03:50
MISSED JUMPER by ROOKS, KHAYL			ASSIST by SABALLY, SATOU	03:50 03:41
REBOUND (OFF) by VAN DYKE, HALE				03:38
ALBOOND (OFF) BY VAN DIRE, HALE			FOUL (PERSONAL) by GIOMI, LYDIA	03:38
GOOD! FT by VAN DYKE, HALE	V 17	35-52		03:38
			SUB OUT: GIOMI, LYDIA	03:38
			SUB IN: GILDON, OTI	03:38
GOOD! FT by VAN DYKE, HALE	V 16	36-52		03:38
			MISSED 3PTR by IONESCU, SABRINA	03:25
			REBOUND (OFF) by IONESCU, SABRINA	03:21
			TURNOVER (TRAVEL) by SABALLY, SATOU	03:06
SUB OUT: ROOKS, KHAYL				03:06
SUB IN: MELGOZA, AMBE				03:06
			SUB OUT: CAZORLA, MAITE	03:06
			SUB IN: CHAVEZ, TAYLOR	03:06
MISSED JUMPER by REES, DARC				02:51
			REBOUND (DEF) by SABALLY, SATOU	02:47
			MISSED 3PTR by BOLEY, ERIN	02:37

Time	VISITORS: Oregon	Score	Margin	HOME: Washington
02:32	GOOD! LAYUP by GILDON, OTI [PNT]	36-54	V 18	
02:32				FOUL (PERSONAL) by PETERSON, MISSY
02:32				SUB OUT: REES, DARCY
02:32				SUB IN: JOHNSON, HANNAH
02:32	SUB OUT: BOLEY, ERIN			
02:32	SUB IN: HEBARD, RUTHY			
02:32	MISSED FT by GILDON, OTI			
02:32				REBOUND (DEF) by JOHNSON, HANNAH
02:04				MISSED JUMPER by MELGOZA, AMBER
02:04	REBOUND (DEF) by TEAM			
02:04	BLOCK by IONESCU, SABRINA			
01:50	GOOD! LAYUP by IONESCU, SABRINA	36-56	V 20	
01:40	FOUL (PERSONAL) by IONESCU, SABRINA			
01:40				MISSED FT by MOSER, JENNA
01:40				REBOUND (OFF) by TEAM
01:40				MISSED FT by MOSER, JENNA
01:40	REBOUND (DEF) by GILDON, OTI			
01:35	MISSED 3PTR by SABALLY, SATOU			
01:32				REBOUND (DEF) by PETERSON, MISSY
01:09	FOUL (PERSONAL) by SABALLY, SATOU			
01:09		37-56	V 19	GOOD! FT by MOSER, JENNA
01:09		38-56	V 18	GOOD! FT by MOSER, JENNA
01:09				SUB OUT: PETERSON, MISSY
01:09				SUB IN: HENSON, MAI-LONI
00:46	GOOD! LAYUP by GILDON, OTI [PNT]	38-58	V 20	
00:46	ASSIST by IONESCU, SABRINA			
00:16				MISSED 3PTR by MOSER, JENNA
00:12	REBOUND (DEF) by SABALLY, SATOU			
00:01	MISSED LAYUP by IONESCU, SABRINA			
00:00	REBOUND (OFF) by HEBARD, RUTHY			
00:00	MISSED LAYUP by GILDON, OTI			
00:00	REBOUND (OFF) by TEAM			

Oregon 58, Washington 38

Points from (This Period)	ORE	WSH
In the Paint	10	0
Off Turns	6	0
2nd Chance	4	2
Fast Break	3	0
Bench	4	2

Official Box Score Oregon vs Washington Fourth Quarter Statistics Only January 27, 2019 at Alaska Airlines Arena - Seattle, WA



Oregon 18

00 SABALLY, SATOU 2	1-2 1-1	0-1	0-0	0	0	0	0			-	-	_	
	1 1			•	0	0	0	1	1	0	0	5	4
05 CAZORLA, MAITE 2	1-1	0-0	0-0	0	0	0	1	2	1	0	1	10	-1
20 IONESCU, SABRINA 5	2-4	1-2	0-0	0	1	1	1	1	2	0	0	10	-1
21 BOLEY, ERIN 6	2-5	2-4	0-0	1	1	2	0	0	0	0	0	7	0
24 HEBARD, RUTHY 1	0-0	0-0	1-2	0	2	2	0	0	0	0	0	7	0
03 CHAVEZ, TAYLOR 0	0-0	0-0	0-0	0	0	0	0	0	0	0	0	3	-1
14 GIOMI, LYDIA 0	0-0	0-0	0-0	0	1	1	1	0	0	0	0	3	-1
32 GILDON, OTI 2	1-1	0-0	0-0	1	0	1	0	0	0	0	0	4	-5
ТЕАМ				0	0	0	0		0				
TOTALS 18	7-13	3-7	1-2	2	5	7	3	4	4	0	1	49	

Shooting By Period Period	FG	FG%	3FG	3FG%	FT	FT%
Game	30-63	47.6%	12-28	42.9%	4-6	66.7%

Washington 19

No.	Player	S	Pts	FG	3FG	FT	OR	DR	TR	PF	Α	ТО	Blk	Stl	Min	+/-
03	HENSON, MAI-LONI		2	1-1	0-0	0-0	0	0	0	1	0	0	0	0	4	5
04	MELGOZA, AMBER		2	1-3	0-0	0-0	0	1	1	0	1	0	0	0	5	2
24	MOSER, JENNA		4	1-3	0-1	2-2	1	0	1	0	0	1	0	0	5	-1
44	PETERSON, MISSY		3	1-3	1-3	0-0	0	0	0	0	0	0	0	0	10	1
53	REES, DARCY		2	0-0	0-0	2-2	1	2	3	1	0	1	0	2	7	0
01	JOHNSON, HANNAH		3	1-2	1-2	0-0	0	1	1	1	1	2	0	1	7	0
12	HAGSTROM, MONTANA		3	1-2	1-2	0-0	0	0	0	0	0	0	0	0	6	-4
15	VAN DYKE, HALEY		0	0-0	0-0	0-0	0	0	0	0	0	0	0	0	3	1
20	ROOKS, KHAYLA		0	0-0	0-0	0-0	0	0	0	1	1	0	0	0	3	1
	TEAM						1	0	1	0		0				
	TOTALS		19	6-14	3-8	4-4	3	4	7	4	3	4	0	3	49	

Shooting By Period Period	FG	FG%	3FG	3FG%	FT	FT%
Game	18-47	38.3%	10-27	37.0%	11-16	68.8%

Game Notes:	Score	1st	2nd	3rd	4th	TOT	Points from (This Period)	ORE	WSH
Officials: Brenda Pantoja, Robert Scofield, Lorena Ahumada	ORE	16	20	22	18	76	In the Paint	6	6
Attendance: 4295	WSH	18	11	9	19	57	Off Turns	8	4
Start Time: 2019-01-27 22:06:20						•••	2nd Chance	0	0
End Time: 2019-01-27 23:49:58							Fast Break	1	4
Game Duration: 103							Bench	2	6
								1	4

Game Duration: **103** Conference Game;

Official Play-By-Play Oregon vs Washington Fourth Quarter January 27, 2019 at Alaska Airlines Arena - Seattle, WA



Period 4

Starters: Oregon: 0 SABALLY,SATOU; 20 IONESCU,SABRINA; 21 BOLEY,ERIN; 24 HEBARD,RUTHY; 5 CAZORLA,MAITE; Washington: 3 HENSON,MAI-LONI; 4 MELGOZA,AMBER; 24 MOSER,JENNA; 44 PETERSON,MISSY; 53 REES,DARCY;

Time	VISITORS: Oregon	Score	Margin	HOME: Washington
10:00				SUB OUT: MOSER, JENNA
10:00				SUB IN: PETERSON, MISSY
09:31		40-58	V 18	GOOD! JUMPER by HENSON, MAI-LONI [PNT]
09:15	GOOD! LAYUP by GILDON, OTI	40-60	V 20	
09:15 09:03	ASSIST by IONESCU, SABRINA			FOUL (OFF) by JOHNSON, HANNAH
09:03				TURNOVER (OFFENSIVE) by JOHNSON, HANNAH
09:03				FOUL (PERSONAL) by ROOKS, KHAYLA
08:32	GOOD! JUMPER by IONESCU, SABRINA	40-62	V 22	
08:17		43-62	V 19	GOOD! 3PTR by PETERSON, MISSY
08:17				ASSIST by MELGOZA, AMBER
07:54	GOOD! LAYUP by CAZORLA, MAITE [PNT]	43-64	V 21	
07:36		46-64	V 18	GOOD! 3PTR by JOHNSON, HANNAH
07:36				ASSIST by ROOKS, KHAYLA
07:29				FOUL (PERSONAL) by HENSON, MAI-LONI
07:29				SUB OUT: ROOKS, KHAYLA
07:29				SUB IN: REES, DARCY
07:29				SUB OUT: MELGOZA, AMBER
07:29				SUB IN: MOSER, JENNA
07:29	SUB OUT: CHAVEZ, TAYLOR			
07:29	SUB IN: BOLEY, ERIN			
07:29	MISSED 3PTR by BOLEY, ERIN			
07:29	REBOUND (OFF) by GILDON, OTI			
07:29	MISSED FT by HEBARD, RUTHY			
07:29		40.05	N/ 40	
07:29	GOOD! FT by HEBARD, RUTHY [FB]	46-65	V 19	
07:25 07:25	REBOUND (DEF) by HEBARD, RUTHY			MISSED JUMPER by MOSER, JENNA
06:50	FOUL (OFF) by CAZORLA, MAITE			
06:50	TURNOVER (OFFENSIVE) by CAZORLA, MAITE			
06:37		48-65	V 17	GOOD! LAYUP by MOSER, JENNA
06:19	TURNOVER (BADPASS) by IONESCU, SABRINA	40.00	V 11	
06:19				STEAL by JOHNSON, HANNAH
06:14	FOUL (PERSONAL) by IONESCU, SABRINA			
06:14		49-65	V 16	GOOD! FT by MOSER, JENNA [FB]
06:14		50-65	V 15	GOOD! FT by MOSER, JENNA [FB]
06:14				SUB OUT: HENSON, MAI-LONI
06:14				SUB IN: HAGSTROM, MONTANA
05:51	MISSED 3PTR by BOLEY, ERIN			
05:48				REBOUND (DEF) by REES, DARCY
05:41				MISSED 3PTR by JOHNSON, HANNAH
05:37				REBOUND (OFF) by TEAM
05:37				FOUL (OFF) by REES, DARCY
05:37				TURNOVER (OFFENSIVE) by REES, DARCY
05:37	SUB OUT: GILDON, OTI			
05:37	SUB IN: SABALLY, SATOU			
05:27	TURNOVER (BADPASS) by SABALLY, SATOU			
05:27				STEAL by REES, DARCY
05:22				MISSED 3PTR by PETERSON, MISSY
05:18				REBOUND (OFF) by REES, DARCY MISSED 3PTR by MOSER, JENNA
05:17	REBOUND (DEF) by HEBARD, RUTHY			IVIIOSED OF IT DY IVIOSER, JENNA
05:07	TIMEOUT 30SEC			
04:48	MISSED 3PTR by SABALLY, SATOU			
04:45				REBOUND (DEF) by JOHNSON, HANNAH
04:40				MISSED 3PTR by PETERSON, MISSY
04:37				REBOUND (OFF) by MOSER, JENNA
04:26				TURNOVER (3SEC) by JOHNSON, HANNAH
04:26				
04:08	GOOD! 3PTR by IONESCU, SABRINA	50-68	V 18	
04:08	ASSIST by CAZORLA, MAITE			
03:44				TURNOVER (BADPASS) by MOSER, JENNA
03:44	STEAL by CAZORLA, MAITE			
03:36	GOOD! 3PTR by BOLEY, ERIN	50-71	V 21	
03:36	ASSIST by CAZORLA, MAITE			
03:14		53-71	V 18	GOOD! 3PTR by HAGSTROM, MONTANA
03:14				ASSIST by JOHNSON, HANNAH
02:53	GOOD! LAYUP by SABALLY, SATOU [PNT]	53-73	V 20	
02:49				TIMEOUT 30SEC
02:49				SUB OUT: JOHNSON, HANNAH

Time	VISITORS: Oregon	Score	Margin	HOME: Washington
02:49				SUB IN: MELGOZA, AMBER
02:49				SUB OUT: MOSER, JENNA
02:49				SUB IN: VAN DYKE, HALEY
02:49	SUB OUT: HEBARD, RUTHY			
02:49	SUB IN: GIOMI, LYDIA			
02:28	FOUL (PERSONAL) by GIOMI, LYDIA			
02:28		54-73	V 19	GOOD! FT by REES, DARCY
02:28		55-73	V 18	GOOD! FT by REES, DARCY
02:06	MISSED 3PTR by IONESCU, SABRINA			
02:02				REBOUND (DEF) by MELGOZA, AMBER
01:56				MISSED LAYUP by MELGOZA, AMBER
01:52	REBOUND (DEF) by IONESCU, SABRINA			
01:43	GOOD! 3PTR by BOLEY, ERIN	55-76	V 21	
01:43	ASSIST by SABALLY, SATOU			
01:28				MISSED 3PTR by HAGSTROM, MONTANA
01:24	REBOUND (DEF) by BOLEY, ERIN			
01:09	TURNOVER (BADPASS) by IONESCU, SABRINA			
01:09				STEAL by REES, DARCY
01:00				MISSED JUMPER by MELGOZA, AMBER
00:57	REBOUND (DEF) by GIOMI, LYDIA			
00:33	MISSED JUMPER by IONESCU, SABRINA			
00:30	REBOUND (OFF) by BOLEY, ERIN			
00:29	MISSED JUMPER by BOLEY, ERIN			
00:27				REBOUND (DEF) by REES, DARCY
00:22		57-76	V 19	GOOD! JUMPER by MELGOZA, AMBER [FB/PNT]

Oregon 76, Washington 57

Points from (This Period)	ORE	WSH
In the Paint	6	6
Off Turns	8	4
2nd Chance	0	0
Fast Break	1	4
Bench	2	6

Official Scoring/Possession Reference Chart Oregon vs Washington Period 1 January 27, 2019 at Alaska Airlines Arena - Seattle, WA



Period 1 <u>Starters:</u>

Oregon: 0. SABALLY, SATOU; 20 IONESCU, SABRINA; 21 BOLEY, ERIN; 24 HEBARD, RUTHY; 5 CAZORLA, MAITE; Washington: 3 HENSON, MAI-LONI; 4 MELGOZA, AMBER; 24 MOSER, JENNA; 44 PETERSON, MISSY; 53 REES, DARCY;

Time	VISITORS: Oregon	Score	Margin	HOME: Washington
09:34		2-0	H 2	GOOD! JUMPER by MELGOZA, AMBER
09:20	GOOD! LAYUP by SABALLY, SATOU	2-2	Т	
08:49	GOOD! 3PTR by CAZORLA, MAITE	2-5	V 3	
08:06	GOOD! 3PTR by BOLEY, ERIN	2-8	V 6	
06:39		4-8	V 4	GOOD! LAYUP by HENSON, MAI-LONI
05:15	GOOD! JUMPER by SABALLY, SATOU [PNT]	4-10	V 6	
04:49	GOOD! JUMPER by BOLEY, ERIN	4-12	V 8	
04:18		7-12	V 5	GOOD! 3PTR by MELGOZA, AMBER
04:00		9-12	V 3	GOOD! JUMPER by PETERSON, MISSY [FB]
03:20		12-12	Т	GOOD! 3PTR by VAN DYKE, HALEY
02:28		15-12	Н 3	GOOD! 3PTR by HAGSTROM, MONTANA
01:58	GOOD! JUMPER by BOLEY, ERIN	15-14	H 1	
01:22	GOOD! JUMPER by HEBARD, RUTHY [PNT]	15-16	V 1	
00:59		18-16	H 2	GOOD! 3PTR by MELGOZA, AMBER

Oregon 16, Washington 18

Official Scoring/Possession Reference Chart Oregon vs Washington Period 2 January 27, 2019 at Alaska Airlines Arena - Seattle, WA



Period 2 Starters:

Oregon: 0. SABALLY, SATOU; 20 IONESCU, SABRINA; 21 BOLEY, ERIN; 24 HEBARD, RUTHY; 5 CAZORLA, MAITE; Washington: 3 HENSON, MAI-LONI; 4 MELGOZA, AMBER; 24 MOSER, JENNA; 44 PETERSON, MISSY; 53 REES, DARCY;

Time	VISITORS: Oregon	Score	Margin	HOME: Washington
09:40		21-16	H 5	GOOD! 3PTR by PETERSON, MISSY
07:55	GOOD! JUMPER by HEBARD, RUTHY [PNT]	21-18	H 3	
07:35		23-18	H 5	GOOD! LAYUP by REES, DARCY [PNT]
07:16	GOOD! 3PTR by BOLEY, ERIN	23-21	H 2	
06:48		24-21	H 3	GOOD! FT by VAN DYKE, HALEY [FB]
05:58	GOOD! JUMPER by IONESCU, SABRINA [PNT]	24-23	H 1	
05:07	GOOD! FT by IONESCU, SABRINA	24-24	Т	
05:07	GOOD! FT by IONESCU, SABRINA	24-25	V 1	
04:46		27-25	H 2	GOOD! 3PTR by PETERSON, MISSY
04:26	GOOD! 3PTR by BOLEY, ERIN	27-28	V 1	
02:40	GOOD! 3PTR by BOLEY, ERIN	27-31	V 4	
01:46	GOOD! 3PTR by BOLEY, ERIN	27-34	V 7	
00:45	GOOD! JUMPER by HEBARD, RUTHY	27-36	V 9	
00:29		29-36	V 7	GOOD! LAYUP by REES, DARCY [PNT]

Oregon 36, Washington 29

Official Scoring/Possession Reference Chart Oregon vs Washington Period 3 January 27, 2019 at Alaska Airlines Arena - Seattle, WA



Period 3 Starters:

Oregon: 0 SABALLY,SATOU; 20 IONESCU,SABRINA; 21 BOLEY,ERIN; 24 HEBARD,RUTHY; 5 CAZORLA,MAITE; Washington: 3 HENSON,MAI-LONI; 4 MELGOZA,AMBER; 24 MOSER,JENNA; 44 PETERSON,MISSY; 53 REES,DARCY;

Time	VISITORS: Oregon	Score	Margin	HOME: Washington
08:55	GOOD! JUMPER by IONESCU, SABRINA	29-38	V 9	
08:23		32-38	V 6	GOOD! 3PTR by REES, DARCY
08:08	GOOD! 3PTR by CAZORLA, MAITE	32-41	V 9	
06:11	GOOD! 3PTR by BOLEY, ERIN [FB]	32-44	V 12	
05:29	GOOD! LAYUP by CAZORLA, MAITE [PNT]	32-46	V 14	
05:29	GOOD! FT by CAZORLA, MAITE	32-47	V 15	
05:24		33-47	V 14	GOOD! FT by PETERSON, MISSY
05:24		34-47	V 13	GOOD! FT by PETERSON, MISSY
04:59	GOOD! LAYUP by SABALLY, SATOU [PNT]	34-49	V 15	
03:50	GOOD! 3PTR by BOLEY, ERIN	34-52	V 18	
03:38		35-52	V 17	GOOD! FT by VAN DYKE, HALEY
03:38		36-52	V 16	GOOD! FT by VAN DYKE, HALEY
02:32	GOOD! LAYUP by GILDON, OTI [PNT]	36-54	V 18	
01:50	GOOD! LAYUP by IONESCU, SABRINA	36-56	V 20	
01:09		37-56	V 19	GOOD! FT by MOSER, JENNA
01:09		38-56	V 18	GOOD! FT by MOSER, JENNA
00:46	GOOD! LAYUP by GILDON, OTI [PNT]	38-58	V 20	

Oregon 58, Washington 38

Official Scoring/Possession Reference Chart Oregon vs Washington Period 4 January 27, 2019 at Alaska Airlines Arena - Seattle, WA



Period 4 Starters:

Oregon: 0. SABALLY, SATOU; 20 IONESCU, SABRINA; 21 BOLEY, ERIN; 24 HEBARD, RUTHY; 5 CAZORLA, MAITE; Washington: 3 HENSON, MAI-LONI; 4 MELGOZA, AMBER; 24 MOSER, JENNA; 44 PETERSON, MISSY; 53 REES, DARCY;

Time	VISITORS: Oregon	Score	Margin	HOME: Washington
09:31		40-58	V 18	GOOD! JUMPER by HENSON, MAI-LONI [PNT]
09:15	GOOD! LAYUP by GILDON, OTI	40-60	V 20	
08:32	GOOD! JUMPER by IONESCU, SABRINA	40-62	V 22	
08:17		43-62	V 19	GOOD! 3PTR by PETERSON, MISSY
07:54	GOOD! LAYUP by CAZORLA, MAITE [PNT]	43-64	V 21	
07:36		46-64	V 18	GOOD! 3PTR by JOHNSON, HANNAH
07:29	GOOD! FT by HEBARD, RUTHY [FB]	46-65	V 19	
06:37		48-65	V 17	GOOD! LAYUP by MOSER, JENNA
06:14		49-65	V 16	GOOD! FT by MOSER, JENNA [FB]
06:14		50-65	V 15	GOOD! FT by MOSER, JENNA [FB]
04:08	GOOD! 3PTR by IONESCU, SABRINA	50-68	V 18	
03:36	GOOD! 3PTR by BOLEY, ERIN	50-71	V 21	
03:14		53-71	V 18	GOOD! 3PTR by HAGSTROM, MONTANA
02:53	GOOD! LAYUP by SABALLY, SATOU [PNT]	53-73	V 20	
02:28		54-73	V 19	GOOD! FT by REES, DARCY
02:28		55-73	V 18	GOOD! FT by REES, DARCY
01:43	GOOD! 3PTR by BOLEY, ERIN	55-76	V 21	
00:22		57-76	V 19	GOOD! JUMPER by MELGOZA, AMBER [FB/PNT]

Oregon 76, Washington 57

Official Substitutions Log Oregon vs Washington Period 1 January 27, 2019 at Alaska Airlines Arena - Seattle, WA



VISITORS: Oregon	Time	Score	HOME: Washington
0 SABALLY,SATOU			3 HENSON, MAI-LONI
20 IONESCU, SABRINA			4 MELGOZA, AMBER
21 BOLEY,ERIN			24 MOSER, JENNA
24 HEBARD, RUTHY			44 PETERSON, MISSY
5 CAZORLA, MAITE			53 REES, DARCY
	08:04	8-2	SUB OUT: MOSER, JENNA
	08:04		SUB IN: ROOKS, KHAYLA
	07:02	8-2	SUB OUT: ROOKS,KHAYLA
	07:02		SUB IN: VAN DYKE, HALEY
	03:39	12-9	SUB OUT: PETERSON, MISSY
	03:39		SUB IN: JOHNSON, HANNAH
	03:39		SUB OUT: REES,DARCY
	03:39		SUB IN: MOSER, JENNA
SUB OUT: 5 CAZORLA, MAITE	03:39		
SUB IN: 3 CHAVEZ, TAYLOR	03:39		
SUB OUT: 24 HEBARD, RUTHY	03:39		
SUB IN: 14 GIOMI, LYDIA	03:39		
	03:39		SUB OUT: HENSON, MAI-LONI
	03:39		SUB IN: HAGSTROM, MONTANA
SUB OUT: 21 BOLEY,ERIN	01:26	14-15	
SUB IN: 32 GILDON, OTI	01:26		
SUB OUT: 14 GIOMI,LYDIA	01:26		
SUB IN: 24 HEBARD, RUTHY	01:26		
	00:39	16-18	SUB OUT: JOHNSON, HANNAH
	00:39		SUB IN: REES, DARCY
SUB OUT: 20 IONESCU, SABRINA	00:39		
SUB IN: 5 CAZORLA, MAITE	00:39		

Oregon 16, Washington 18



Official Substitutions Log Oregon vs Washington Period 2 January 27, 2019 at Alaska Airlines Arena - Seattle, WA

VISITORS: Oregon	Time	Score	HOME: Washington
0 SABALLY,SATOU			3 HENSON, MAI-LONI
20 IONESCU, SABRINA			4 MELGOZA, AMBER
21 BOLEY, ERIN			24 MOSER, JENNA
24 HEBARD, RUTHY			44 PETERSON, MISSY
5 CAZORLA, MAITE			53 REES,DARCY
SUB OUT: 0 SABALLY, SATOU	08:57	16-21	
SUB IN: 20 IONESCU, SABRINA	08:57		
SUB OUT: 3 CHAVEZ, TAYLOR	08:57		
SUB IN: 21 BOLEY, ERIN	08:57		
	06:48	21-23	SUB OUT: ROOKS,KHAYLA
	06:48		SUB IN: HENSON, MAI-LONI
SUB OUT: 32 GILDON,OTI	05:29	23-24	
SUB IN: 0 SABALLY, SATOU	05:29		
	05:29		SUB OUT: VAN DYKE, HALEY
	05:29		SUB IN: MELGOZA, AMBER
	05:07	24-24	SUB OUT: REES,DARCY
	05:07		SUB IN: JOHNSON, HANNAH
	04:03	28-27	SUB OUT: MOSER, JENNA
	04:03		SUB IN: HAGSTROM, MONTANA
	01:26	34-27	SUB OUT: JOHNSON, HANNAH
	01:26		SUB IN: VAN DYKE, HALEY
	01:26		SUB OUT: HAGSTROM, MONTANA
	01:26		SUB IN: ROOKS,KHAYLA
	01:26		SUB OUT: HENSON, MAI-LONI
	01:26		SUB IN: REES, DARCY
	00:02	36-29	SUB OUT: VAN DYKE, HALEY
	00:02		SUB IN: MOSER, JENNA

Oregon 36, Washington 29

Official Substitutions Log Oregon vs Washington Period 3 January 27, 2019 at Alaska Airlines Arena - Seattle, WA



VISITORS: Oregon	Time	Score	HOME: Washington
0 SABALLY,SATOU			3 HENSON, MAI-LONI
20 IONESCU, SABRINA			4 MELGOZA, AMBER
21 BOLEY,ERIN			24 MOSER, JENNA
24 HEBARD, RUTHY			44 PETERSON, MISSY
5 CAZORLA, MAITE			53 REES, DARCY
	05:42	44-32	SUB OUT: MELGOZA, AMBER
	05:42		SUB IN: ROOKS,KHAYLA
SUB OUT: 24 HEBARD, RUTHY	05:42		
SUB IN: 14 GIOMI, LYDIA	05:42		
	05:24	47-33	SUB OUT: HENSON, MAI-LONI
	05:24		SUB IN: VAN DYKE, HALEY
SUB OUT: 14 GIOMI,LYDIA	03:38	52-35	
SUB IN: 32 GILDON, OTI	03:38		
	03:06	52-36	SUB OUT: ROOKS,KHAYLA
	03:06		SUB IN: MELGOZA, AMBER
SUB OUT: 5 CAZORLA, MAITE	03:06		
SUB IN: 3 CHAVEZ, TAYLOR	03:06		
	02:32	54-36	SUB OUT: REES, DARCY
	02:32		SUB IN: JOHNSON, HANNAH
SUB OUT: 21 BOLEY,ERIN	02:32		
SUB IN: 24 HEBARD, RUTHY	02:32		
	01:09	56-38	SUB OUT: PETERSON, MISSY
	01:09		SUB IN: HENSON, MAI-LONI

Oregon 58, Washington 38

Official Substitutions Log Oregon vs Washington Period 4 January 27, 2019 at Alaska Airlines Arena - Seattle, WA

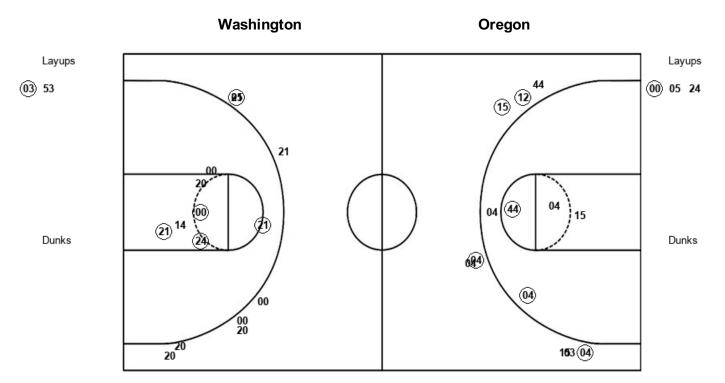


VISITORS: Oregon	Time	Score	HOME: Washington
0 SABALLY,SATOU			3 HENSON, MAI-LONI
20 IONESCU, SABRINA			4 MELGOZA, AMBER
21 BOLEY, ERIN			24 MOSER, JENNA
24 HEBARD, RUTHY			44 PETERSON, MISSY
5 CAZORLA, MAITE			53 REES,DARCY
	10:00	-	SUB OUT: MOSER, JENNA
	10:00		SUB IN: PETERSON, MISSY
	07:29	64-46	SUB OUT: ROOKS,KHAYLA
	07:29		SUB IN: REES, DARCY
	07:29		SUB OUT: MELGOZA, AMBER
	07:29		SUB IN: MOSER, JENNA
SUB OUT: 3 CHAVEZ, TAYLOR	07:29		
SUB IN: 21 BOLEY, ERIN	07:29		
	06:14	65-50	SUB OUT: HENSON, MAI-LONI
	06:14		SUB IN: HAGSTROM, MONTANA
SUB OUT: 32 GILDON,OTI	05:37	65-50	
SUB IN: 0 SABALLY, SATOU	05:37		
	02:49	73-53	SUB OUT: JOHNSON, HANNAH
	02:49		SUB IN: MELGOZA, AMBER
	02:49		SUB OUT: MOSER, JENNA
	02:49		SUB IN: VAN DYKE, HALEY
SUB OUT: 24 HEBARD, RUTHY	02:49		
SUB IN: 14 GIOMI,LYDIA	02:49		

Oregon 76, Washington 57

Official Shot Chart Oregon vs Washington PERIOD 1 Shots January 27, 2019 at Alaska Airlines Arena - Seattle, WA





WSH : Period 1	Made	Att	Pct
Layups	1	2	50.0
Dunks	0	0	0
2PT Field Goals	3	7	42.9
3PT Field Goals	4	8	50.0
Total Field Goals	7	15	46.7

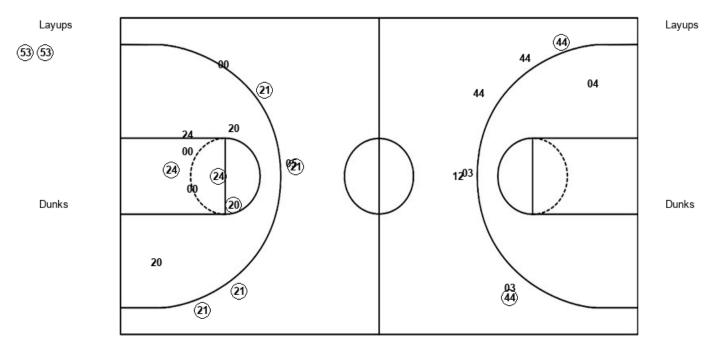
ORE : Period 1	Made	Att	Pct
Layups	1	3	33.3
Dunks	0	0	0
2PT Field Goals	5	10	50.0
3PT Field Goals	2	8	25.0
Total Field Goals	7	18	38.9

Official Shot Chart Oregon vs Washington PERIOD 2 Shots January 27, 2019 at Alaska Airlines Arena - Seattle, WA



Washington



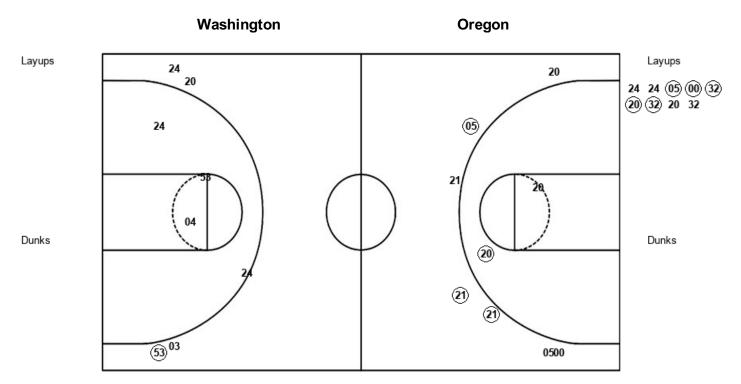


WSH : Period 2	Made	Att	Pct
Layups	2	2	100.0
Dunks	0	0	0
2PT Field Goals	2	3	66.7
3PT Field Goals	2	7	28.6
Total Field Goals	4	10	40.0

ORE : Period 2	Made	Att	Pct
Layups	0	0	0
Dunks	0	0	0
2PT Field Goals	3	8	37.5
3PT Field Goals	4	6	66.7
Total Field Goals	7	14	50.0

Official Shot Chart Oregon vs Washington PERIOD 3 Shots January 27, 2019 at Alaska Airlines Arena - Seattle, WA





WSH : Period 3	Made	Att	Pct
Layups	0	0	0
Dunks	0	0	0
2PT Field Goals	0	4	00.0
3PT Field Goals	1	4	25.0
Total Field Goals	1	8	12.5

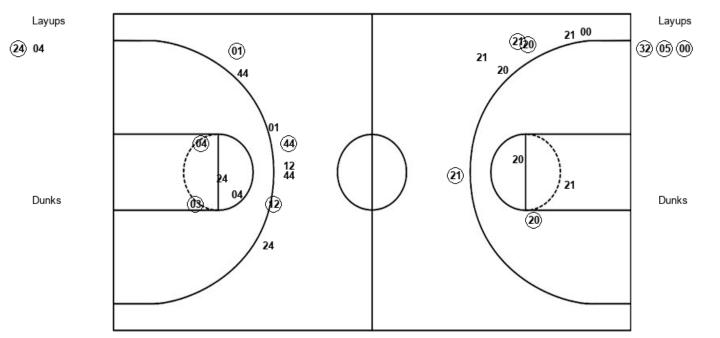
ORE : Period 3	Made	Att	Pct
Layups	5	9	55.6
Dunks	0	0	0
2PT Field Goals	6	11	54.5
3PT Field Goals	3	7	42.9
Total Field Goals	9	18	50.0

Official Shot Chart Oregon vs Washington PERIOD 4 Shots January 27, 2019 at Alaska Airlines Arena - Seattle, WA





Oregon

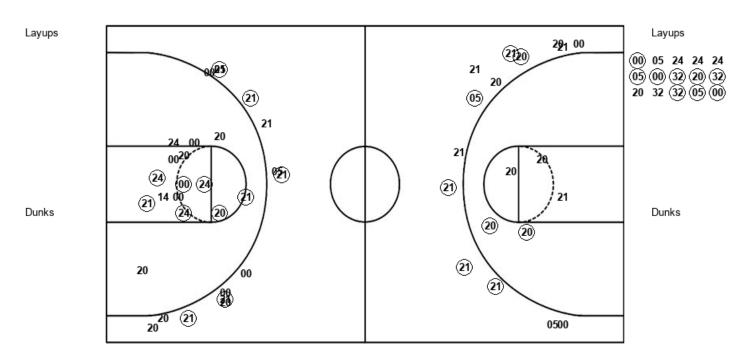


WSH : Period 4	Made	Att	Pct
Layups	1	2	50.0
Dunks	0	0	0
2PT Field Goals	3	6	50.0
3PT Field Goals	3	8	37.5
Total Field Goals	6	14	42.9

ORE : Period 4	Made	Att	Pct
Layups	3	3	100.0
Dunks	0	0	0
2PT Field Goals	4	6	66.7
3PT Field Goals	3	7	42.9
Total Field Goals	7	13	53.8

Official Shot Chart Oregon vs Washington Oregon Team Shots January 27, 2019 at Alaska Airlines Arena - Seattle, WA



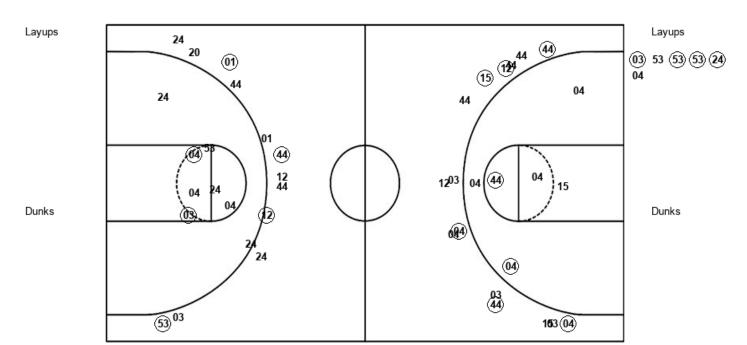


ORE : Period 1 Att Made Pct Layups Dunks 3 33.3 1 0 0 0 2PT Field Goals 5 10 50.0 3PT Field Goals 25.0 2 8 **Total Field Goals** 7 18 38.9 ORE : Period 3 Made Att Pct Layups 9 55.6 5 Dunks 0 0 0 2PT Field Goals 6 11 54.5 3PT Field Goals 42.9 3 7 Total Field Goals 9 18 50.0

ORE : Period 2	Made	Att	Pct
Layups	0	0	0
Dunks	0	0	0
2PT Field Goals	3	8	37.5
3PT Field Goals	4	6	66.7
Total Field Goals	7	14	50.0
ORE : Period 4	Made	Att	Pct
ORE : Period 4 Layups	Made 3	Att 3	Pct 100.0
Layups	3	3	100.0
Layups Dunks	3 0	3 0	100.0
Layups Dunks 2PT Field Goals	3 0 4	3 0 6	100.0 0 66.7

Official Shot Chart **Oregon vs Washington** Washington Team Shots January 27, 2019 at Alaska Airlines Arena - Seattle, WA





WSH : Period 1	Made	Att	Pct
Layups	1	2	50.0
Dunks	0	0	0
2PT Field Goals	3	7	42.9
3PT Field Goals	4	8	50.0
Total Field Goals	7	15	46.7
WSH : Period 3	Made	Att	Pct
WSH : Period 3 Layups	Made 0	Att 0	Pct 0
Layups	0	0	0
Layups Dunks	0	0	0
Layups Dunks 2PT Field Goals	0 0 0	0 0 4	0 0 00.0

WSH : Period 2	Made	Att	Pct
Layups	2	2	100.0
Dunks	0	0	0
2PT Field Goals	2	3	66.7
3PT Field Goals	2	7	28.6
Total Field Goals	4	10	40.0
WSH : Period 4	Made	Att	Pct
Layups	1	2	50.0
Dunks	0	0	0
Dunks 2PT Field Goals	0	0	0 50.0
			•
2PT Field Goals	3	6	50.0