FINAL SCORE

Florida Tech

64



Palm Beach Atl.

81



March 02, 2019 • Rubin Arena - West Palm Beach, Fla.

FINAL STATISTICS

Official Box Score Florida Tech vs Palm Beach Atl. **Game Totals -- Final Statistics** March 02, 2019 at Rubin Arena - West Palm Beach, Fla.



Florida Tech 64

No.	Player	S	Pts	FG	3FG	FT	OR	DR	TR	PF	Α	TO	Blk	Stl	Min	+/-
02	SCHANEVILLE, TREY		11	4-6	3-5	0-0	1	2	3	0	1	2	0	1	32	-20
04	MURPHY, DEREK		23	6-21	2-7	9-11	4	6	10	3	1	1	0	1	40	-17
13	NOBLE, MEKHII		2	1-1	0-0	0-0	0	2	2	1	0	0	0	0	4	-4
15	VALSSON, VALUR		2	1-7	0-4	0-0	0	3	3	1	4	4	0	0	28	-17
35	PEFANIS, ANTONIS		7	3-9	1-5	0-0	0	1	1	2	0	1	0	2	18	-13
05	WRIGHT, DARIUS		7	2-6	1-2	2-2	1	4	5	0	3	3	0	0	21	-7
10	CRAIK, HARRY		3	1-2	1-2	0-0	0	0	0	1	0	0	0	0	7	2
12	CUMMINGS, CHRIS		0	0-5	0-1	0-0	0	2	2	0	0	0	0	2	11	3
21	PAPAI, MATE		2	1-1	0-0	0-0	2	2	4	2	1	0	0	0	20	-10
22	BERNHARD, PHIL		0	0-0	0-0	0-0	0	0	0	0	0	0	0	0	2	-2
23	JORDAN, NIEJA		7	3-3	0-0	1-3	1	2	3	4	1	0	0	1	16	-2
34	ELLINGTON, GARRETT		0	0-0	0-0	0-0	0	0	0	0	0	0	1	0	1	2
	TEAM						0	1	1	1		1				
_	TOTALS		64	22-61	8-26	12-16	9	25	34	15	11	12	1	7	198	

Game	22-61	36 1%	8-26	30.8%	12-16	75.0%
2nd Half	10-30	33%	3-14	21%	8-10	80%
1st Half	12-31	39%	5-12	42%	4-6	67%
Shooting By Period Period	FG	FG%	3FG	3FG%	FT	FT%

Last FG: 2nd-02:46 Biggest Run: 10-0 Largest lead: By 0 at -Technical Fouls: None.

Palm Beach Atl. 81

No.	Player	S	Pts	FG	3FG	FT	OR	DR	TR	PF	Α	TO	Blk	Stl	Min	+/-
00	CARPINELLO, CASEY		6	2-8	2-4	0-0	0	3	3	0	1	0	0	2	18	12
05	JACKSON, DE'ONDRE		13	5-8	1-3	2-2	1	5	6	1	3	1	0	1	23	19
11	STONES, MICHAEL		10	4-7	0-1	2-2	1	4	5	2	5	1	0	1	25	14
12	WARTHEN, BAKARI		14	6-11	0-4	2-2	0	5	5	2	3	0	1	2	31	5
23	JASMIN, JULES		3	1-4	0-0	1-2	2	3	5	2	1	1	0	0	25	16
02	MOEMEKA, ANDREW		14	5-9	0-0	4-5	1	4	5	2	1	4	2	0	22	12
03	JOHNSON, MATTHEW		0	0-3	0-1	0-0	0	1	1	1	1	2	0	1	15	3
04	WILSON, PAXTON		9	2-2	2-2	3-4	0	2	2	1	1	0	0	2	22	7
30	EDWARDS, CALEB		12	5-9	1-3	1-2	2	1	3	2	0	1	1	0	16	-3
	TEAM						2	3	5	0		0				
	TOTALS		81	30-61	6-18	15-19	9	31	40	13	16	10	4	9	198	

Game	30-61	49.2%	6-18	33.3%	15-19	78.9%
2nd Half	15-31	48%	3-6	50%	9-11	82%
1st Half	15-30	50%	3-12	25%	6-8	75%
Period	FG	FG%	3FG	3FG%	FT	FT%

Last FG: 2nd-01:21 Biggest Run: 13-0 Largest lead: By 23 at 2-08:15 Technical Fouls: None.

<u>Game Notes:</u>
Officials: Marc Ellard, Kenneth Tolten, Terry Jones

Attendance: 172

Start Time: 2019-03-02 21:36:53 End Time: 2019-03-02 23:22:03 Game Duration: 105 Conference Game;

Score	1st	2nd	TOT
FIT	33	31	64
PBA	39	42	81

FIT led for 0:00. PBA led for 38:58. Game was tied for 0:37. Times tied: 0 Lead Changes: 0

Points from	FIT	PBA
In the Paint	24	48
Off Turns	7	13
2nd Chance	13	13
Fast Break	0	14
Bench	19	35

Official Box Score Florida Tech vs Palm Beach Atl. First Half Statistics Only March 02, 2019 at Rubin Arena - West Palm Beach, Fla.



Florida Tech 33

No.	Player	S	Pts	FG	3FG	FT	OR	DR	TR	PF	Α	TO	Blk	Stl	Min	+/-
02	SCHANEVILLE, TREY		8	3-4	2-3	0-0	0	1	1	0	1	1	0	1	20	-6
04	MURPHY, DEREK		11	3-14	2-5	3-4	2	3	5	0	0	0	0	1	20	-6
13	NOBLE, MEKHII		0	0-0	0-0	0-0	0	2	2	1	0	0	0	0	2	-5
15	VALSSON, VALUR		2	1-5	0-3	0-0	0	1	1	1	4	4	0	0	20	-4
35	PEFANIS, ANTONIS		7	3-5	1-1	0-0	0	0	0	0	0	0	0	2	10	3
05	WRIGHT, DARIUS		0	0-1	0-0	0-0	0	1	1	0	2	1	0	0	10	-9
10	CRAIK, HARRY		0	0-0	0-0	0-0	0	0	0	0	0	0	0	0	0	0
12	CUMMINGS, CHRIS		0	0-0	0-0	0-0	0	0	0	0	0	0	0	0	0	-2
21	PAPAI, MATE		2	1-1	0-0	0-0	2	2	4	2	1	0	0	0	11	3
22	BERNHARD, PHIL		0	0-0	0-0	0-0	0	0	0	0	0	0	0	0	0	0
23	JORDAN, NIEJA		3	1-1	0-0	1-2	0	2	2	1	0	0	0	1	7	-4
34	ELLINGTON, GARRETT		0	0-0	0-0	0-0	0	0	0	0	0	0	0	0	0	0
	TEAM						0	0	0	0		1				
_	TOTALS		33	12-31	5-12	4-6	4	12	16	5	8	7	0	5	100	

Shooting By Period

Period	FG	FG%	3FG	3FG%	FT	FT%
1st Half	12-31	39%	5-12	42%	4-6	67%
Game	22-61	36.1%	8-26	30.8%	12-16	75.0%

Last FG Half: FIT 2nd-02:46

Palm Beach Atl. 39

	=															
No.	Player	S	Pts	FG	3FG	FT	OR	DR	TR	PF	Α	TO	Blk	Stl	Min	+/-
00	CARPINELLO, CASEY		0	0-2	0-1	0-0	0	2	2	0	0	0	0	1	9	7
05	JACKSON, DE'ONDRE		6	2-4	0-2	2-2	0	2	2	1	3	1	0	0	12	13
11	STONES, MICHAEL		6	3-5	0-0	0-0	1	3	4	0	3	0	0	1	13	0
12	WARTHEN, BAKARI		8	4-8	0-3	0-0	0	3	3	1	1	0	0	2	16	-1
23	JASMIN, JULES		1	0-1	0-0	1-2	1	0	1	0	0	0	0	0	12	1
02	MOEMEKA, ANDREW		4	1-2	0-0	2-2	0	2	2	1	1	3	2	0	10	4
03	JOHNSON, MATTHEW		0	0-1	0-1	0-0	0	0	0	0	0	2	0	1	7	6
04	WILSON, PAXTON		7	2-2	2-2	1-2	0	1	1	0	1	0	0	0	11	-1
30	EDWARDS, CALEB		7	3-5	1-3	0-0	1	0	1	0	0	1	1	0	10	1
	TEAM						1	2	3	0		0				
	TOTALS		39	15-30	3-12	6-8	4	15	19	3	9	7	3	5	100	

Shooting By Period

Period	FG	FG%	3FG	3FG%	FT	FT%
1st Half	15-30	50%	3-12	25%	6-8	75%
Game	30-61	49.2%	6-18	33.3%	15-19	78.9%

Last FG Half: PBA 2nd-01:21

<u>Game Notes:</u>
Officials: Marc Ellard, Kenneth Tolten, Terry Jones Attendance: 172

Start Time: 2019-03-02 21:36:53
End Time: 2019-03-02 23:22:03
Game Duration: 105
Conference Game:

Score	1st	2nd	TOT
FIT	33	31	64
PBA	39	42	81

Points from (This Period)	FII	PBA
In the Paint	12	24
Off Turns	5	11
2nd Chance	4	7
Fast Break	0	12
Bench	5	18

Official Play-By-Play Florida Tech vs Palm Beach Atl. First Half March 02, 2019 at Rubin Arena - West Palm Beach, Fla.



Period 1

Starters:
Florida Tech: 13 NOBLE, MEKHII; 15 VALSSON, VALUR; 35 PEFANIS, ANTONIS; 2 SCHANEVILLE, TREY; 4 MURPHY, DEREK;
Palm Beach Atl.: 0 CARPINELLO, CASEY; 5 JACKSON, DE'ONDRE; 11 STONES, MICHAEL; 12 WARTHEN, BAKARI; 23 JASMIN, JULES;

Time	VISITORS: Florida Tech	Score	Margin	HOME: Palm Beach Atl.
19:53	MISSED LAYUP by PEFANIS, ANTONIS			
19:50				REBOUND (DEF) by CARPINELLO, CASEY
19:46	DEDOLIND (DEE) L. MODUE MEI(IIII			MISSED LAYUP by CARPINELLO, CASEY
19:42 19:42	REBOUND (DEF) by NOBLE, MEKHII			
19:42	TURNOVER (OTHER) by	2-0	H 2	GOOD! DUNK by WARTHEN, BAKARI
19:27		2-0	п2	ASSIST by STONES, MICHAEL
19:08	MISSED LAYUP by PEFANIS, ANTONIS			Addid by Stones, Michael
19:05	REBOUND (OFF) by MURPHY, DEREK			
19:04	MISSED JUMPER by MURPHY, DEREK			
19:01				REBOUND (DEF) by STONES, MICHAEL
18:58		4-0	H 4	GOOD! DUNK by JACKSON, DE'ONDRE [FB]
18:58				ASSIST by STONES, MICHAEL
18:46	MISSED 3PTR by MURPHY, DEREK			
18:46				REBOUND (DEF) by CARPINELLO, CASEY
18:46				MISSED 3PTR by WARTHEN, BAKARI
18:46	REBOUND (DEF) by NOBLE, MEKHII			
18:15	MISSED LAYUP by MURPHY, DEREK			
18:12				REBOUND (DEF) by STONES, MICHAEL
18:03				MISSED 3PTR by JACKSON, DE'ONDRE
18:00	FOUR (PERSONNAL LITERAL PROPERTY AND ADMINISTRATION OF THE PROPERTY AND ADMINISTRATION			REBOUND (OFF) by STONES, MICHAEL
17:47	FOUL (PERSONAL) by NOBLE, MEKHII		11.5	0000: ==:
17:47	QUID QUIT, DEFANIO, ANITONIC	5-0	H 5	GOOD! FT by JASMIN, JULES
17:47	SUB OUT: PEFANIS, ANTONIS			
17:47	SUB IN: WRIGHT, DARIUS			
17:47	SUB OUT: NOBLE, MEKHII			
17:47 17:47	SUB IN: JORDAN, NIEJA			MISSED FT by JASMIN, JULES
17:47	REBOUND (DEF) by WRIGHT, DARIUS			MISSED FI DY JASMIN, JULES
17:36	TURNOVER (BADPASS) by VALSSON, VALUR			
17:36	TORNOVER (BABI AGG) BY VALOGOIN, VALOR			STEAL by STONES, MICHAEL
17:31		7-0	H 7	GOOD! LAYUP by STONES, MICHAEL
17:07	MISSED LAYUP by VALSSON, VALUR	7.0	1117	COOD. EXTOR BY CTOTALS, MICHAELE
17:04				REBOUND (DEF) by JACKSON, DE'ONDRE
17:02		9-0	H 9	GOOD! LAYUP by STONES, MICHAEL [FB/PNT]
17:02				ASSIST by JACKSON, DE'ONDRE
16:45	GOOD! JUMPER by SCHANEVILLE, TREY	9-2	H 7	•
16:24				MISSED LAYUP by STONES, MICHAEL
16:22	REBOUND (DEF) by JORDAN, NIEJA			
16:16	GOOD! 3PTR by SCHANEVILLE, TREY	9-5	H 4	
16:16	ASSIST by WRIGHT, DARIUS			
16:01				MISSED LAYUP by JASMIN, JULES
15:59	REBOUND (DEF) by MURPHY, DEREK			
15:47	TURNOVER (LOSTBALL) by VALSSON, VALUR			
15:47				STEAL by WARTHEN, BAKARI
15:42		11-5	H 6	GOOD! DUNK by WARTHEN, BAKARI [FB]
15:20	GOOD! LAYUP by JORDAN, NIEJA	11-7	H 4	
15:20	ASSIST by WRIGHT, DARIUS			MICOED COTO L. CARDINELLO CACTA
15:11	DEDOLIND (DEE) by TODDAN ME IA			MISSED 3PTR by CARPINELLO, CASEY
15:08 14:58	REBOUND (DEF) by JORDAN, NIEJA			FOLII (DEDSONNI) by MADTHEN DAKADI
14:58				FOUL (PERSONAL) by WARTHEN, BAKARI
14:58				SUB OUT: CARPINELLO, CASEY
14:58				SUB IN: MOEMEKA, ANDREW
14:58				SUB OUT: STONES, MICHAEL
14:58				SUB IN: JOHNSON, MATTHEW
14:58				SUB OUT: WARTHEN, BAKARI
14:58				SUB IN: WILSON, PAXTON
14:58				SUB OUT: JASMIN, JULES
14:58				SUB IN: EDWARDS, CALEB
14:58	MISSED FT by JORDAN, NIEJA			, 0,122
14:58	REBOUND (OFF) by TEAM			
14:58	GOOD! FT by JORDAN, NIEJA	11-8	H 3	
14:30				MISSED 3PTR by JOHNSON, MATTHEW
14:27	REBOUND (DEF) by MURPHY, DEREK			
14:07	MISSED 3PTR by SCHANEVILLE, TREY			
14:07				BLOCK by EDWARDS, CALEB
14:03				REBOUND (DEF) by WILSON, PAXTON
14:02		13-8	H 5	GOOD! DUNK by EDWARDS, CALEB [FB]
				ASSIST by WILSON, PAXTON

Time	VISITORS: Florida Tech	Score	Margin	HOME: Palm Beach Atl.
13:30	GOOD! LAYUP by VALSSON, VALUR	13-10	H 3	
13:18				MISSED JUMPER by MOEMEKA, ANDREW
13:15		10.10		REBOUND (OFF) by EDWARDS, CALEB
13:08		16-10	H 6	GOOD! 3PTR by EDWARDS, CALEB
13:08 12:57	MISSED 3PTR by MURPHY, DEREK			ASSIST by JACKSON, DE'ONDRE
12:53	WISSED SFIR BY WORFHT, DEREK			REBOUND (DEF) by JACKSON, DE'ONDRE
12:48		18-10	H 8	GOOD! DUNK by MOEMEKA, ANDREW
12:48		10-10	110	ASSIST by JACKSON, DE'ONDRE
12:23	MISSED JUMPER by MURPHY, DEREK			redict by thereon, be onbite
12:20				REBOUND (DEF) by MOEMEKA, ANDREW
12:16	FOUL (PERSONAL) by JORDAN, NIEJA			, , , , , , , , , , , , , , , , , , ,
12:16		19-10	H 9	GOOD! FT by JACKSON, DE'ONDRE [FB]
12:16				SUB OUT: EDWARDS, CALEB
12:16				SUB IN: JASMIN, JULES
12:16	SUB OUT: JORDAN, NIEJA			
12:16	SUB IN: PAPAI, MATE			
12:16		20-10	H 10	GOOD! FT by JACKSON, DE'ONDRE [FB]
12:16				SUB OUT: JACKSON, DE'ONDRE
12:16				SUB IN: WARTHEN, BAKARI
11:50	MISSED JUMPER by WRIGHT, DARIUS			DEDOUND (DEE) L. MOENEYA ANDDEW
11:47	FOUR (DEDCOMAL) by DADAL MATE			REBOUND (DEF) by MOEMEKA, ANDREW
11:29 11:29	FOUL (PERSONAL) by PAPAI, MATE			
11:29	SUB OUT: WRIGHT, DARIUS			
11:29	SUB IN: PEFANIS, ANTONIS			
11:29	SSS III I EI/IIIO, /III/OIIIO	21-10	H 11	GOOD! FT by MOEMEKA, ANDREW
11:29		22-10	H 12	GOOD! FT by MOEMEKA, ANDREW
11:05	MISSED JUMPER by MURPHY, DEREK			
11:05	i i			BLOCK by MOEMEKA, ANDREW
11:00				REBOUND (DEF) by WARTHEN, BAKARI
10:57				TURNOVER (LOSTBALL) by MOEMEKA, ANDREW
10:57	STEAL by PEFANIS, ANTONIS			
10:57				SUB OUT: MOEMEKA, ANDREW
10:57				SUB IN: STONES, MICHAEL
10:57				SUB OUT: JOHNSON, MATTHEW
10:57				SUB IN: EDWARDS, CALEB
10:42	GOOD! LAYUP by PEFANIS, ANTONIS	22-12	H 10	
10:42	ASSIST by PAPAI, MATE			
10:26	DEDOUBLE (DEE) L. DADAL MATE			MISSED 3PTR by WARTHEN, BAKARI
10:22	REBOUND (DEF) by PAPAI, MATE	22-15	H 7	
10:12	GOOD! 3PTR by MURPHY, DEREK	22-15	п/	
09:52	ASSIST by VALSSON, VALUR	25-15	H 10	GOOD! 3PTR by WILSON, PAXTON
09:30	MISSED 3PTR by VALSSON, VALUR	20-10	1110	GOOD: SI TIV BY WILDON, I ARTON
09:25	REBOUND (OFF) by PAPAI, MATE			
09:23	GOOD! 3PTR by MURPHY, DEREK	25-18	H 7	
09:11				MISSED 3PTR by EDWARDS, CALEB
09:08	REBOUND (DEF) by MURPHY, DEREK			,
08:58	GOOD! LAYUP by PAPAI, MATE	25-20	H 5	
08:58	ASSIST by VALSSON, VALUR			
08:40		28-20	H 8	GOOD! 3PTR by WILSON, PAXTON
08:40				ASSIST by STONES, MICHAEL
08:31				SUB OUT: JASMIN, JULES
08:31				SUB IN: JACKSON, DE'ONDRE
08:31	SUB OUT: PEFANIS, ANTONIS			
08:31	SUB IN: WRIGHT, DARIUS			
08:26	TURNOVER (LOSTBALL) by VALSSON, VALUR			AT-11
08:26				STEAL by WARTHEN, BAKARI
08:22	MICOSED OPTO L. MURDUNA DEDEKA			TURNOVER (BADPASS) by JACKSON, DE'ONDRE
07:59 07:56	MISSED 3PTR by MURPHY, DEREK			REBOUND (DEF) by TEAM
07:56				KEBUUND (DEF) BY TEAM
07:56				SUB OUT: WILSON, PAXTON
07:56				SUB IN: CARPINELLO, CASEY
07:39		30-20	H 10	GOOD! DUNK by EDWARDS, CALEB
07:39		00 20		ASSIST by WARTHEN, BAKARI
07:27	TURNOVER (TRAVEL) by VALSSON, VALUR			
07:19		32-20	H 12	GOOD! JUMPER by WARTHEN, BAKARI [PNT]
06:50				FOUL (PERSONAL) by JACKSON, DE'ONDRE
06:50	GOOD! FT by MURPHY, DEREK	32-21	H 11	
06:50	GOOD! FT by MURPHY, DEREK	32-22	H 10	
06:28				MISSED 3PTR by JACKSON, DE'ONDRE
06:26	REBOUND (DEF) by VALSSON, VALUR			
06:11	MISSED JUMPER by MURPHY, DEREK			
06:08				REBOUND (DEF) by WARTHEN, BAKARI
06:00				SUB OUT: EDWARDS, CALEB
06:00				SUB IN: MOEMEKA, ANDREW
05:48				MISSED 3PTR by WARTHEN, BAKARI
05:46	REBOUND (DEF) by PAPAI, MATE			

Time	VISITORS: Florida Tech	Score	Margin	HOME: Palm Beach Atl.
05:38	MISSED 3PTR by VALSSON, VALUR			
05:32	REBOUND (OFF) by PAPAI, MATE			
05:30	MISSED 3PTR by VALSSON, VALUR			
05:25				REBOUND (DEF) by WARTHEN, BAKARI
05:23	FOUL (PERSONAL) by VALSSON, VALUR			CUID OUT, CTONICS MICHAEL
05:23 05:23				SUB OUT: STONES, MICHAEL SUB IN: JOHNSON, MATTHEW
05:23				SUB OUT: WARTHEN, BAKARI
05:23				SUB IN: JASMIN, JULES
05:19				TURNOVER (LOSTBALL) by MOEMEKA, ANDREW
05:19	STEAL by MURPHY, DEREK			
05:09	TURNOVER (BADPASS) by WRIGHT, DARIUS			
05:09				STEAL by CARPINELLO, CASEY
04:49		34-22	H 12	GOOD! LAYUP by JACKSON, DE'ONDRE
04:34	MISSED JUMPER by MURPHY, DEREK			
04:33	REBOUND (OFF) by MURPHY, DEREK			
04:31				FOUL (PERSONAL) by MOEMEKA, ANDREW
04:31	MISSED FT by MURPHY, DEREK			
04:31	REBOUND (OFF) by TEAM			
04:31	SUB OUT: WRIGHT, DARIUS			
04:31	SUB IN: PEFANIS, ANTONIS	24.00	11.44	
04:31	GOOD! FT by MURPHY, DEREK	34-23	H 11	THEN OVER (2000) IN MODALICA, AND DENA
04:15 04:15				TURNOVER (3SEC) by MOEMEKA, ANDREW
04:15				SUB OUT: CARPINELLO, CASEY
04:15				SUB IN: WILSON, PAXTON SUB OUT: JACKSON, DE'ONDRE
04:15				SUB IN: WARTHEN, BAKARI
03:53	MISSED JUMPER by MURPHY, DEREK			SOB IN. WARTIEN, BARARI
03:50	WIGOLD TOWN LIVBY WORKTH, DEILER			REBOUND (DEF) by TEAM
03:50				1.2500.15 (521.7 8) 1.2.1111
03:28				TURNOVER (LOSTBALL) by JOHNSON, MATTHEW
03:28	STEAL by PEFANIS, ANTONIS			, , , , , , , , , , , , , , , , , , , ,
03:21	GOOD! 3PTR by SCHANEVILLE, TREY	34-26	H 8	
03:21	ASSIST by VALSSON, VALUR			
03:11				TURNOVER (LOSTBALL) by JOHNSON, MATTHEW
03:11	STEAL by SCHANEVILLE, TREY			
03:05	TURNOVER (LOSTBALL) by SCHANEVILLE, TREY			
03:05				STEAL by JOHNSON, MATTHEW
02:36				MISSED JUMPER by STONES, MICHAEL
02:29				REBOUND (OFF) by JASMIN, JULES
02:23				SUB OUT: JOHNSON, MATTHEW
02:23	FOUR (PERSONALLY BARAL MATE			SUB IN: STONES, MICHAEL
02:23 02:23	FOUL (PERSONAL) by PAPAI, MATE			MISSED ET by MILSON DAYTON
02:23				MISSED FT by WILSON, PAXTON REBOUND (OFF) by TEAM
02:23				SUB OUT: JASMIN, JULES
02:23				SUB IN: EDWARDS, CALEB
02:23		35-26	H 9	GOOD! FT by WILSON, PAXTON
02:12	GOOD! 3PTR by PEFANIS, ANTONIS	35-29	H 6	COOD. IT BY WILCON, I TOUTON
02:12	ASSIST by VALSSON, VALUR			
02:02				MISSED 3PTR by EDWARDS, CALEB
01:58				REBOUND (OFF) by TEAM
01:31		37-29	H 8	GOOD! JUMPER by WARTHEN, BAKARI
01:31				ASSIST by MOEMEKA, ANDREW
01:06	GOOD! JUMPER by MURPHY, DEREK	37-31	H 6	
01:05	TIMEOUT 30SEC			
01:05	SUB OUT: VALSSON, VALUR			
01:05	SUB IN: CUMMINGS, CHRIS			
01:05	SUB OUT: PAPAI, MATE			
01:05	SUB IN: JORDAN, NIEJA			
00:56	OTTALL LOPPAN ATT			TURNOVER (LOSTBALL) by EDWARDS, CALEB
00:56	STEAL by JORDAN, NIEJA			
00:40	MISSED LAYUP by MURPHY, DEREK			BLOOK! MOENEYA AVETTI
00:40				BLOCK by MOEMEKA, ANDREW
00:36		20.24	ЦО	REBOUND (DEF) by STONES, MICHAEL
00:36 00:36		39-31	H 8	GOOD! LAYUP by STONES, MICHAEL [FB] TIMEOUT 30SEC
00:36	SUB OUT: CUMMINGS, CHRIS			TIMEOUT 30SEC
00:36	SUB IN: VALSSON, VALUR			
00:30	GOOD! LAYUP by PEFANIS, ANTONIS	39-33	H 6	
00:29	ASSIST by SCHANEVILLE, TREY	00 00		
00:05				MISSED JUMPER by WARTHEN, BAKARI
00:02	REBOUND (DEF) by SCHANEVILLE, TREY			, , , , , , , , , , , , , , , , , , , ,
	· · · · · · · · · · · · · · · · · · ·			

Points from (This Period)	FIT	PBA
In the Paint	12	24
Off Turns	5	11
2nd Chance	4	7
Fast Break	0	12
Bench	5	18

Official Box Score Florida Tech vs Palm Beach Atl. Second Half Statistics Only March 02, 2019 at Rubin Arena - West Palm Beach, Fla.



Florida Tech 31

No.	Player	S	Pts	FG	3FG	FT	OR	DR	TR	PF	Α	TO	Blk	Stl	Min	+/-
02	SCHANEVILLE, TREY		3	1-2	1-2	0-0	1	1	2	0	0	1	0	0	12	-14
04	MURPHY, DEREK		12	3-7	0-2	6-7	2	3	5	3	1	1	0	0	20	-11
13	NOBLE, MEKHII		2	1-1	0-0	0-0	0	0	0	0	0	0	0	0	2	1
15	VALSSON, VALUR		0	0-2	0-1	0-0	0	2	2	0	0	0	0	0	9	-13
35	PEFANIS, ANTONIS		0	0-4	0-4	0-0	0	1	1	2	0	1	0	0	8	-16
05	WRIGHT, DARIUS		7	2-5	1-2	2-2	1	3	4	0	1	2	0	0	11	2
10	CRAIK, HARRY		3	1-2	1-2	0-0	0	0	0	1	0	0	0	0	7	2
12	CUMMINGS, CHRIS		0	0-5	0-1	0-0	0	2	2	0	0	0	0	2	10	5
21	PAPAI, MATE		0	0-0	0-0	0-0	0	0	0	0	0	0	0	0	9	-13
22	BERNHARD, PHIL		0	0-0	0-0	0-0	0	0	0	0	0	0	0	0	2	-2
23	JORDAN, NIEJA		4	2-2	0-0	0-1	1	0	1	3	1	0	0	0	9	2
34	ELLINGTON, GARRETT		0	0-0	0-0	0-0	0	0	0	0	0	0	1	0	1	2
	TEAM						0	1	1	1		0				
	TOTALS		31	10-30	3-14	8-10	5	13	18	10	3	5	1	2	98	

Shooting By Period

Period	FG	FG%	3FG	3FG%	FT	FT%
2nd Half	10-30	33%	3-14	21%	8-10	80%
Game	22-61	36.1%	8-26	30.8%	12-16	75.0%

Last FG Half: FIT -

Palm Beach Atl. 42

	2040 / 12														
No.	Player	S Pts	FG	3FG	FT	OR	DR	TR	PF	Α	TO	Blk	Stl	Min	+/-
00	CARPINELLO, CASEY	6	2-6	2-3	0-0	0	1	1	0	1	0	0	1	9	5
05	JACKSON, DE'ONDRE	7	3-4	1-1	0-0	1	3	4	0	0	0	0	1	11	6
11	STONES, MICHAEL	4	1-2	0-1	2-2	0	1	1	2	2	1	0	0	12	14
12	WARTHEN, BAKARI	6	2-3	0-1	2-2	0	2	2	1	2	0	1	0	15	6
23	JASMIN, JULES	2	1-3	0-0	0-0	1	3	4	2	1	1	0	0	13	15
02	MOEMEKA, ANDREW	10	4-7	0-0	2-3	1	2	3	1	0	1	0	0	12	8
03	JOHNSON, MATTHEW	0	0-2	0-0	0-0	0	1	1	1	1	0	0	0	8	-3
04	WILSON, PAXTON	2	0-0	0-0	2-2	0	1	1	1	0	0	0	2	11	8
30	EDWARDS, CALEB	5	2-4	0-0	1-2	1	1	2	2	0	0	0	0	6	-4
	TEAM					1	1	2	0		0				
	TOTALS	42	15-31	3-6	9-11	5	16	21	10	7	3	1	4	98	

Shooting By Period

Period	FG	FG%	3FG	3FG%	FT	FT%
2nd Half	15-31	48%	3-6	50%	9-11	82%
Game	30-61	49.2%	6-18	33.3%	15-19	78.9%

Last FG Half: PBA -

<u>Game Notes:</u>
Officials: Marc Ellard, Kenneth Tolten, Terry Jones
Attendance: 172

Start Time: 2019-03-02 21:36:53 End Time: 2019-03-02 23:22:03 Game Duration: 105 Conference Game;

Score	1st	2nd	TOT
FIT	33	31	64
PBA	39	42	81

Points from (This Period)	FIT	PBA
In the Paint	12	24
Off Turns	2	2
2nd Chance	9	6
Fast Break	0	2
Bench	14	17

Official Play-By-Play Florida Tech vs Palm Beach Atl. Second Half March 02, 2019 at Rubin Arena - West Palm Beach, Fla.



Period 2

Starters:
Florida Tech: 13 NOBLE, MEKHII; 15 VALSSON, VALUR; 35 PEFANIS, ANTONIS; 2 SCHANEVILLE, TREY; 4 MURPHY, DEREK;
Palm Beach Atl.: 0 CARPINELLO, CASEY; 5 JACKSON, DE'ONDRE; 11 STONES, MICHAEL; 12 WARTHEN, BAKARI; 23 JASMIN, JULES;

Time	VISITORS: Florida Tech	Score	Margin	HOME: Palm Beach Atl.
19:35				MISSED JUMPER by CARPINELLO, CASEY
19:35	BLOCK by ELLINGTON, GARRETT			
19:29	REBOUND (DEF) by PEFANIS, ANTONIS	20.00	11.0	
19:27 19:15	GOOD! 3PTR by SCHANEVILLE, TREY	39-36	H 3	
19:15	SUB OUT: ELLINGTON, GARRETT SUB IN: PEFANIS, ANTONIS			
19:05	300 IIV. PELANIS, ANTONIS			MISSED JUMPER by JACKSON, DE'ONDRE
19:05				REBOUND (OFF) by TEAM
18:57		42-36	H 6	GOOD! 3PTR by JACKSON, DE'ONDRE
18:29	MISSED 3PTR by PEFANIS, ANTONIS			22.22. 31. 11.13, 21.13.13.14, 22.21.12.12
18:26				REBOUND (DEF) by JASMIN, JULES
18:22		45-36	H 9	GOOD! 3PTR by CARPINELLO, CASEY
18:05				FOUL (PERSONAL) by STONES, MICHAEL
17:58	MISSED 3PTR by VALSSON, VALUR			
17:55				REBOUND (DEF) by WARTHEN, BAKARI
17:51		48-36	H 12	GOOD! 3PTR by CARPINELLO, CASEY
17:51				ASSIST by WARTHEN, BAKARI
17:38				FOUL (PERSONAL) by JASMIN, JULES
17:25	MISSED 3PTR by PEFANIS, ANTONIS			
17:22				REBOUND (DEF) by JACKSON, DE'ONDRE
17:08		50-36	H 14	GOOD! JUMPER by WARTHEN, BAKARI [PNT]
16:46	MISSED 3PTR by PEFANIS, ANTONIS			
16:44				REBOUND (DEF) by CARPINELLO, CASEY
16:31	FOUL (PERSONAL) by PEFANIS, ANTONIS			
16:31				SUB OUT: WARTHEN, BAKARI
16:31				SUB IN: MOEMEKA, ANDREW
16:31				SUB OUT: JASMIN, JULES
16:31				SUB IN: JOHNSON, MATTHEW
16:13 16:10	REBOUND (DEF) by VALSSON, VALUR			MISSED 3PTR by CARPINELLO, CASEY
16:07	REBOUND (DEF) by VALSSON, VALOR			FOUL (PERSONAL) by JASMIN, JULES
16:07				SUB OUT: STONES, MICHAEL
16:07				SUB IN: JASMIN, JULES
15:55	TURNOVER (LOSTBALL) by PEFANIS, ANTONIS			005 III. 070MIII, 00EE0
15:55	15.4.6.121.(256.157.22) 29 1 217.4.46, 7.4.16.46			STEAL by JACKSON, DE'ONDRE
15:55	FOUL (PERSONAL) by PEFANIS, ANTONIS			CTENE By CHORCOTT, BE CHERE
15:40	,,,			MISSED LAYUP by JOHNSON, MATTHEW
15:39	REBOUND (DEF) by TEAM			, , , , , , , , , , , , , , , , , , ,
15:39				
15:39				SUB OUT: CARPINELLO, CASEY
15:39				SUB IN: WILSON, PAXTON
15:39				SUB OUT: JACKSON, DE'ONDRE
15:39				SUB IN: WARTHEN, BAKARI
15:39				SUB OUT: JASMIN, JULES
15:39				SUB IN: EDWARDS, CALEB
15:20				FOUL (PERSONAL) by WILSON, PAXTON
15:09	MISSED 3PTR by PEFANIS, ANTONIS			
15:05				REBOUND (DEF) by JOHNSON, MATTHEW
14:52		52-36	H 16	GOOD! LAYUP by EDWARDS, CALEB
14:40				FOUL (PERSONAL) by MOEMEKA, ANDREW
14:40	GOOD! FT by MURPHY, DEREK	52-37	H 15	
14:40	GOOD! FT by MURPHY, DEREK	52-38	H 14	
14:26	FOUL (PERSONAL) by MURPHY, DEREK	50.00	1145	COOR ET LA MARTHEN CAMAR
14:26		53-38	H 15	GOOD! FT by WARTHEN, BAKARI
14:26		54-38	H 16	GOOD! FT by WARTHEN, BAKARI
14:12	MISSED ET by MI IDDLY DEDEV			FOUL (PERSONAL) by EDWARDS, CALEB
14:12 14:12	MISSED FT by MURPHY, DEREK REBOUND (OFF) by TEAM			
14:12	GOOD! FT by MURPHY, DEREK	54-39	H 15	
13:53	SOOD. IT BY MICH III, DEILER	34-33	1110	MISSED LAYUP by MOEMEKA, ANDREW
13:50				REBOUND (OFF) by MOEMEKA, ANDREW
13:50				MISSED LAYUP by MOEMEKA, ANDREW
13:50				REBOUND (OFF) by EDWARDS, CALEB
13:50	FOUL (PERSONAL) by MURPHY, DEREK			(3, 2), (7.1.2.5)
13:50	,	55-39	H 16	GOOD! FT by EDWARDS, CALEB
13:50	TIMEOUT 30SEC	55 55		
13:50				
13:50				MISSED FT by EDWARDS, CALEB
13:50	REBOUND (DEF) by VALSSON, VALUR			-
13:26	TURNOVER (BADPASS) by SCHANEVILLE, TREY			

Time	VISITORS: Florida Tech	Score	Margin	HOME: Palm Beach Atl.
13:26				STEAL by WILSON, PAXTON
13:09				MISSED JUMPER by MOEMEKA, ANDREW
13:06	REBOUND (DEF) by SCHANEVILLE, TREY			
12:52	MISSED LAYUP by VALSSON, VALUR			
12:50		57.00	11.40	REBOUND (DEF) by MOEMEKA, ANDREW
12:37		57-39	H 18	GOOD! DUNK by EDWARDS, CALEB
12:37	MICOED OPTO In COLLAND VILLE TODAY			ASSIST by JOHNSON, MATTHEW
12:22 12:19	MISSED 3PTR by SCHANEVILLE, TREY REBOUND (OFF) by MURPHY, DEREK			
12:18	GOOD! LAYUP by MURPHY, DEREK	57-41	H 16	
12:18	GOOD: EATOR BY MORETTI, DEILER	37-41	1110	FOUL (PERSONAL) by EDWARDS, CALEB
12:18				SUB OUT: JOHNSON, MATTHEW
12:18				SUB IN: JACKSON, DE'ONDRE
12:18				SUB OUT: WARTHEN, BAKARI
12:18				SUB IN: STONES, MICHAEL
12:18				SUB OUT: EDWARDS, CALEB
12:18				SUB IN: JASMIN, JULES
12:18	GOOD! FT by MURPHY, DEREK	57-42	H 15	
12:00		59-42	H 17	GOOD! DUNK by MOEMEKA, ANDREW
12:00				ASSIST by STONES, MICHAEL
11:40	MISSED 3PTR by MURPHY, DEREK			
11:37				REBOUND (DEF) by JASMIN, JULES
11:28		61-42	H 19	GOOD! LAYUP by JASMIN, JULES
11:27	TIMEOUT 30SEC			
11:27				
11:27	SUB OUT: SCHANEVILLE, TREY			
11:27	SUB IN: CRAIK, HARRY			
11:27	SUB OUT: VALSSON, VALUR			
11:27	SUB IN: CUMMINGS, CHRIS			
11:27	SUB OUT: PAPAI, MATE			
11:27	SUB IN: WRIGHT, DARIUS			
11:27	SUB OUT: PEFANIS, ANTONIS			
11:27	SUB IN: JORDAN, NIEJA			
10:59	MISSED 3PTR by CRAIK, HARRY			
10:56				REBOUND (DEF) by JACKSON, DE'ONDRE
10:49	FOUL (PERSONAL) by CRAIK, HARRY			
10:48				MISSED LAYUP by JASMIN, JULES
10:43	REBOUND (DEF) by MURPHY, DEREK			
10:31	MISSED LAYUP by CUMMINGS, CHRIS			
10:28	REBOUND (OFF) by WRIGHT, DARIUS			
10:25	MISSED LAYUP by CUMMINGS, CHRIS			
10:22				REBOUND (DEF) by MOEMEKA, ANDREW
10:18				TURNOVER (BADPASS) by STONES, MICHAEL
10:18	STEAL by CUMMINGS, CHRIS			
10:01	GOOD! LAYUP by MURPHY, DEREK	61-44	H 17	
09:47		63-44	H 19	GOOD! DUNK by MOEMEKA, ANDREW
09:47	FOUR (OFF) L. MUDDING DEDEK			ASSIST by STONES, MICHAEL
09:34	FOUL (OFF) by MURPHY, DEREK			
09:34	TURNOVER (OFFENSIVE) by MURPHY, DEREK			SUB OUT: MOEMEKA, ANDREW
09:34				SUB IN: CARPINELLO, CASEY
09:34 09:34				SUB OUT: WILSON, PAXTON
09:34				SUB IN: WARTHEN, BAKARI
09:34				TURNOVER (BADPASS) by JASMIN, JULES
09:29	MISSED II IMPED by MI IDDHY DEDEK			TORNOVER (BADEAGO) by JAGIVIIN, JOLES
09:13	MISSED JUMPER by MURPHY, DEREK			REBOUND (DEF) by STONES, MICHAEL
09:10				MISSED LAYUP by JASMIN, JULES
08:57	REBOUND (DEF) by CUMMINGS, CHRIS			IVIIOULD LATUR BY SACIVITY, JULES
08:51	MISSED 3PTR by WRIGHT, DARIUS			
08:47				REBOUND (DEF) by JASMIN, JULES
08:44		65-44	H 21	GOOD! LAYUP by JACKSON, DE'ONDRE [FB]
08:44	TURNOVER (BADPASS) by WRIGHT, DARIUS	00-77		COOD. ETTO by OTOTOON, DE ONDITE [I D]
08:21				STEAL by CARPINELLO, CASEY
08:15		67-44	H 23	GOOD! DUNK by STONES, MICHAEL
08:15		01 44	3	ASSIST by CARPINELLO, CASEY
08:01	GOOD! DUNK by JORDAN, NIEJA	67-46	H 21	, J. 1. 1, J. 1. 1. 1. 1. 1. 1. 1. 1. 1. 1. 1. 1. 1.
08:01				FOUL (PERSONAL) by WARTHEN, BAKARI
08:01				, , , , , , , , , , , , , , , , , , , ,
08:01				SUB OUT: STONES, MICHAEL
08:01				SUB IN: JOHNSON, MATTHEW
08:01				SUB OUT: JASMIN, JULES
08:01				SUB IN: EDWARDS, CALEB
08:01	MISSED FT by JORDAN, NIEJA			., .
08:01				REBOUND (DEF) by JACKSON, DE'ONDRE
07:51				MISSED DUNK by EDWARDS, CALEB
07:46	REBOUND (DEF) by WRIGHT, DARIUS			
07:42	GOOD! 3PTR by CRAIK, HARRY	67-49	H 18	
07:42	ASSIST by JORDAN, NIEJA			
07:18				MISSED JUMPER by CARPINELLO, CASEY

Time	VISITORS: Florida Tech	Score	Margin	HOME: Palm Beach Atl.
07:09	GOOD! 3PTR by WRIGHT, DARIUS	67-52	H 15	
07:09	ASSIST by MURPHY, DEREK			
07:05				TIMEOUT 30SEC
07:05	SUB OUT: JORDAN, NIEJA			
07:05	SUB IN: NOBLE, MEKHII			
06:45				MISSED LAYUP by EDWARDS, CALEB
06:42	REBOUND (DEF) by WRIGHT, DARIUS			
06:23	GOOD! LAYUP by NOBLE, MEKHII	67-54	H 13	
06:23	ASSIST by WRIGHT, DARIUS			
06:07				MISSED LAYUP by CARPINELLO, CASEY
6:05				REBOUND (OFF) by JACKSON, DE'ONDRE
06:01				MISSED JUMPER by JOHNSON, MATTHEW
)5:59	REBOUND (DEF) by MURPHY, DEREK			
5:52	MISSED LAYUP by MURPHY, DEREK			
5:49				REBOUND (DEF) by WARTHEN, BAKARI
5:35		69-54	H 15	GOOD! DUNK by JACKSON, DE'ONDRE
5:24				FOUL (PERSONAL) by JOHNSON, MATTHEW
5:24	GOOD! FT by MURPHY, DEREK	69-55	H 14	
5:24				SUB OUT: CARPINELLO, CASEY
5:24				SUB IN: MOEMEKA, ANDREW
5:24				SUB OUT: JOHNSON, MATTHEW
5:24				SUB IN: WILSON, PAXTON
5:24				SUB OUT: JACKSON, DE'ONDRE
5:24				SUB IN: STONES, MICHAEL
5:24				SUB OUT: EDWARDS, CALEB
5:24				SUB IN: JASMIN, JULES
5:24	SUB OUT: CRAIK, HARRY			
5:24	SUB IN: BERNHARD, PHIL			
5:24	SUB OUT: NOBLE, MEKHII			
5:24	SUB IN: JORDAN, NIEJA			
5:24	GOOD! FT by MURPHY, DEREK	69-56	H 13	
5:14	TIMEOUT TEAM			
5:02				MISSED 3PTR by WARTHEN, BAKARI
4:58				REBOUND (OFF) by JASMIN, JULES
4:49		71-56	H 15	GOOD! LAYUP by MOEMEKA, ANDREW
14:49				ASSIST by WARTHEN, BAKARI
4:35	MISSED LAYUP by WRIGHT, DARIUS			
4:31	REBOUND (OFF) by JORDAN, NIEJA			
)4:31	GOOD! LAYUP by JORDAN, NIEJA	71-58	H 13	
4:23	FOUL (PERSONAL) by JORDAN, NIEJA	1100		
4:23	TOOL (I LINCOIVIL) by CONDAIN, INLOIN	72-58	H 14	GOOD! FT by MOEMEKA, ANDREW
4:23		73-58	H 15	GOOD! FT by MOEMEKA, ANDREW
4:04	MISSED JUMPER by CUMMINGS, CHRIS	73-30	1110	OOD: IT BY MOLINERA, ANDREW
4:01	WIGGED TOWIFER BY CONNININGS, CHING			REBOUND (DEF) by TEAM
3:43	EQUIL (DEDCONAL) by TODDANI NIE IA			NEBOOND (BEI) BY TEAM
	FOUL (PERSONAL) by JORDAN, NIEJA			
3:43	CLID OLIT: DEDNILADO DUIL			
3:43	SUB OUT: BERNHARD, PHIL			
3:43 3:43	SUB IN: SCHANEVILLE, TREY			MISSED ET by MOEMEKA ANDREW
	REBOUND (DEF) by WRIGHT, DARIUS			MISSED FT by MOEMEKA, ANDREW
3:43	. , ,			
3:33	MISSED 3PTR by MURPHY, DEREK			
3:31	REBOUND (OFF) by SCHANEVILLE, TREY	70.00	11.40	
3:28	GOOD! JUMPER by WRIGHT, DARIUS	73-60	H 13	MODER OFFI ATOMES ANGUAE
3:05				MISSED 3PTR by STONES, MICHAEL
3:02	REBOUND (DEF) by MURPHY, DEREK			
2:50	MISSED 3PTR by CUMMINGS, CHRIS			
2:46	REBOUND (OFF) by MURPHY, DEREK			
2:46	GOOD! LAYUP by MURPHY, DEREK	73-62	H 11	
2:24		75-62	H 13	GOOD! DUNK by MOEMEKA, ANDREW
2:24				ASSIST by JASMIN, JULES
2:09	TURNOVER (BADPASS) by WRIGHT, DARIUS			
2:09				STEAL by WILSON, PAXTON
1:47				TURNOVER (BADPASS) by MOEMEKA, ANDREW
1:47	STEAL by CUMMINGS, CHRIS			
1:42	MISSED LAYUP by CUMMINGS, CHRIS			
1:42				BLOCK by WARTHEN, BAKARI
1:38				REBOUND (DEF) by WILSON, PAXTON
1:21		77-62	H 15	GOOD! JUMPER by WARTHEN, BAKARI [PNT]
1:05				FOUL (PERSONAL) by STONES, MICHAEL
1:05	GOOD! FT by WRIGHT, DARIUS	77-63	H 14	
1:05	SUB OUT: CUMMINGS, CHRIS			
1:05	SUB IN: CRAIK, HARRY			
1:05	FOUL (COACHTECHNICAL) by TEAM			
1:05	, , ,	78-63	H 15	GOOD! FT by STONES, MICHAEL
1:05		79-63	H 16	GOOD! FT by STONES, MICHAEL
1:05	GOOD! FT by WRIGHT, DARIUS	79-64	H 15	2222 3, 3.3.125,
1:05		73-04	5	SUB OUT: STONES, MICHAEL
1:05				SUB IN: CARPINELLO, CASEY
1.00				
11.05				CLID OLIT: MADTUENI BALADI
01:05 01:05				SUB OUT: WARTHEN, BAKARI SUB IN: JOHNSON, MATTHEW

Time	VISITORS: Florida Tech	Score	Margin	HOME: Palm Beach Atl.
00:40	FOUL (PERSONAL) by JORDAN, NIEJA			
00:40		80-64	H 16	GOOD! FT by WILSON, PAXTON
00:40				SUB OUT: JASMIN, JULES
00:40				SUB IN: EDWARDS, CALEB
00:40	SUB OUT: JORDAN, NIEJA			
00:40	SUB IN: BERNHARD, PHIL			
00:40	SUB OUT: SCHANEVILLE, TREY			
00:40	SUB IN: ELLINGTON, GARRETT			
00:40		81-64	H 17	GOOD! FT by WILSON, PAXTON
00:29	MISSED JUMPER by WRIGHT, DARIUS			
00:25				REBOUND (DEF) by EDWARDS, CALEB

Florida Tech 64, Palm Beach Atl. 81

Points from (This Period)	FIT	PBA
In the Paint	12	24
Off Turns	2	2
2nd Chance	9	6
Fast Break	0	2
Bench	14	17

Official Scoring/Possession Reference Chart Florida Tech vs Palm Beach Atl. Period 1 March 02, 2019 at Rubin Arena - West Palm Beach, Fla.



Period 1 Starters:

Florida Tech: 13 NOBLE, MEKHII; 15 VALSSON, VALUR; 35 PEFANIS, ANTONIS; 2 SCHANEVILLE, TREY; 4 MURPHY, DEREK; Palm Beach Atl.: 0 CARPINELLO, CASEY; 5 JACKSON, DE'ONDRE; 11 STONES, MICHAEL; 12 WARTHEN, BAKARI; 23 JASMIN, JULES;

Time	VISITORS: Florida Tech	Score	Margin	HOME: Palm Beach Atl.
19:27		2-0	H 2	GOOD! DUNK by WARTHEN, BAKARI
18:58		4-0	H 4	GOOD! DUNK by JACKSON, DE'ONDRE [FB]
17:47		5-0	H 5	GOOD! FT by JASMIN, JULES
17:31		7-0	H 7	GOOD! LAYUP by STONES, MICHAEL
17:02		9-0	H 9	GOOD! LAYUP by STONES, MICHAEL [FB/PNT]
16:45	GOOD! JUMPER by SCHANEVILLE, TREY	9-2	H 7	
16:16	GOOD! 3PTR by SCHANEVILLE, TREY	9-5	H 4	
15:42		11-5	H 6	GOOD! DUNK by WARTHEN, BAKARI [FB]
15:20	GOOD! LAYUP by JORDAN, NIEJA	11-7	H 4	
14:58	GOOD! FT by JORDAN, NIEJA	11-8	H 3	
14:02		13-8	H 5	GOOD! DUNK by EDWARDS, CALEB [FB]
13:30	GOOD! LAYUP by VALSSON, VALUR	13-10	H 3	
13:08		16-10	H 6	GOOD! 3PTR by EDWARDS, CALEB
12:48		18-10	H 8	GOOD! DUNK by MOEMEKA, ANDREW
12:16		19-10	H 9	GOOD! FT by JACKSON, DE'ONDRE [FB]
12:16		20-10	H 10	GOOD! FT by JACKSON, DE'ONDRE [FB]
11:29		21-10	H 11	GOOD! FT by MOEMEKA, ANDREW
11:29		22-10	H 12	GOOD! FT by MOEMEKA, ANDREW
10:42	GOOD! LAYUP by PEFANIS, ANTONIS	22-12	H 10	
10:12	GOOD! 3PTR by MURPHY, DEREK	22-15	H 7	
09:52		25-15	H 10	GOOD! 3PTR by WILSON, PAXTON
09:23	GOOD! 3PTR by MURPHY, DEREK	25-18	H 7	
08:58	GOOD! LAYUP by PAPAI, MATE	25-20	H 5	
08:40		28-20	H 8	GOOD! 3PTR by WILSON, PAXTON
07:39		30-20	H 10	GOOD! DUNK by EDWARDS, CALEB
07:19		32-20	H 12	GOOD! JUMPER by WARTHEN, BAKARI [PNT]
06:50	GOOD! FT by MURPHY, DEREK	32-21	H 11	
06:50	GOOD! FT by MURPHY, DEREK	32-22	H 10	
04:49		34-22	H 12	GOOD! LAYUP by JACKSON, DE'ONDRE
04:31	GOOD! FT by MURPHY, DEREK	34-23	H 11	
03:21	GOOD! 3PTR by SCHANEVILLE, TREY	34-26	H 8	
02:23		35-26	H 9	GOOD! FT by WILSON, PAXTON
02:12	GOOD! 3PTR by PEFANIS, ANTONIS	35-29	H 6	
01:31		37-29	H 8	GOOD! JUMPER by WARTHEN, BAKARI
01:06	GOOD! JUMPER by MURPHY, DEREK	37-31	H 6	
00:36		39-31	H 8	GOOD! LAYUP by STONES, MICHAEL [FB]
00:29	GOOD! LAYUP by PEFANIS, ANTONIS	39-33	H 6	

Florida Tech 33, Palm Beach Atl. 39

Official Scoring/Possession Reference Chart Florida Tech vs Palm Beach Atl. Period 2 March 02, 2019 at Rubin Arena - West Palm Beach, Fla.



Period 2

Starters:
Florida Tech: 13 NOBLE, MEKHII; 15 VALSSON, VALUR; 35 PEFANIS, ANTONIS; 2 SCHANEVILLE, TREY; 4 MURPHY, DEREK;
Palm Beach Atl.: 0 CARPINELLO, CASEY; 5 JACKSON, DE'ONDRE; 11 STONES, MICHAEL; 12 WARTHEN, BAKARI; 23 JASMIN, JULES;

Time	VISITORS: Florida Tech	Score	Margin	HOME: Palm Beach Atl.
19:27	GOOD! 3PTR by SCHANEVILLE, TREY	39-36	H 3	
18:57		42-36	H 6	GOOD! 3PTR by JACKSON, DE'ONDRE
18:22		45-36	H 9	GOOD! 3PTR by CARPINELLO, CASEY
17:51		48-36	H 12	GOOD! 3PTR by CARPINELLO, CASEY
17:08		50-36	H 14	GOOD! JUMPER by WARTHEN, BAKARI [PNT]
14:52		52-36	H 16	GOOD! LAYUP by EDWARDS, CALEB
14:40	GOOD! FT by MURPHY, DEREK	52-37	H 15	
14:40	GOOD! FT by MURPHY, DEREK	52-38	H 14	
14:26		53-38	H 15	GOOD! FT by WARTHEN, BAKARI
14:26		54-38	H 16	GOOD! FT by WARTHEN, BAKARI
14:12	GOOD! FT by MURPHY, DEREK	54-39	H 15	
13:50		55-39	H 16	GOOD! FT by EDWARDS, CALEB
12:37		57-39	H 18	GOOD! DUNK by EDWARDS, CALEB
12:18	GOOD! LAYUP by MURPHY, DEREK	57-41	H 16	
12:18	GOOD! FT by MURPHY, DEREK	57-42	H 15	
12:00		59-42	H 17	GOOD! DUNK by MOEMEKA, ANDREW
11:28		61-42	H 19	GOOD! LAYUP by JASMIN, JULES
10:01	GOOD! LAYUP by MURPHY, DEREK	61-44	H 17	
09:47		63-44	H 19	GOOD! DUNK by MOEMEKA, ANDREW
08:44		65-44	H 21	GOOD! LAYUP by JACKSON, DE'ONDRE [FB]
08:15		67-44	H 23	GOOD! DUNK by STONES, MICHAEL
08:01	GOOD! DUNK by JORDAN, NIEJA	67-46	H 21	
07:42	GOOD! 3PTR by CRAIK, HARRY	67-49	H 18	
07:09	GOOD! 3PTR by WRIGHT, DARIUS	67-52	H 15	
06:23	GOOD! LAYUP by NOBLE, MEKHII	67-54	H 13	
05:35		69-54	H 15	GOOD! DUNK by JACKSON, DE'ONDRE
05:24	GOOD! FT by MURPHY, DEREK	69-55	H 14	
05:24	GOOD! FT by MURPHY, DEREK	69-56	H 13	
04:49		71-56	H 15	GOOD! LAYUP by MOEMEKA, ANDREW
04:31	GOOD! LAYUP by JORDAN, NIEJA	71-58	H 13	
04:23		72-58	H 14	GOOD! FT by MOEMEKA, ANDREW
04:23		73-58	H 15	GOOD! FT by MOEMEKA, ANDREW
03:28	GOOD! JUMPER by WRIGHT, DARIUS	73-60	H 13	
02:46	GOOD! LAYUP by MURPHY, DEREK	73-62	H 11	
02:24		75-62	H 13	GOOD! DUNK by MOEMEKA, ANDREW
01:21		77-62	H 15	GOOD! JUMPER by WARTHEN, BAKARI [PNT]
01:05	GOOD! FT by WRIGHT, DARIUS	77-63	H 14	
01:05		78-63	H 15	GOOD! FT by STONES, MICHAEL
01:05		79-63	H 16	GOOD! FT by STONES, MICHAEL
01:05	GOOD! FT by WRIGHT, DARIUS	79-64	H 15	•
00:40		80-64	H 16	GOOD! FT by WILSON, PAXTON
00:40		81-64	H 17	GOOD! FT by WILSON, PAXTON

Florida Tech 64, Palm Beach Atl. 81

Official Substitutions Log Florida Tech vs Palm Beach Atl. Period 1 March 02, 2019 at Rubin Arena - West Palm Beach, Fla.



VISITORS: Florida Tech	Time	Score	HOME: Palm Beach Atl.
13 NOBLE,MEKHII			0 CARPINELLO, CASEY
15 VALSSON, VALUR			5 JACKSON, DE'ONDRE
35 PEFANIS,ANTONIS			11 STONES,MICHAEL
2 SCHANEVILLE, TREY			12 WARTHEN, BAKARI
4 MURPHY, DEREK			23 JASMIN, JULES
SUB OUT: 35 PEFANIS,ANTONIS	17:47	0-5	
SUB IN: 5 WRIGHT, DARIUS	17:47		
SUB OUT: 13 NOBLE, MEKHII	17:47		
SUB IN: 23 JORDAN,NIEJA	17:47		
	14:58	7-11	SUB OUT: CARPINELLO, CASEY
	14:58		SUB IN: MOEMEKA, ANDREW
	14:58		SUB OUT: STONES, MICHAEL
	14:58		SUB IN: JOHNSON, MATTHEW
	14:58		SUB OUT: WARTHEN, BAKARI
	14:58		SUB IN: WILSON, PAXTON
	14:58		SUB OUT: JASMIN, JULES
	14:58		SUB IN: EDWARDS, CALEB
	12:16	10-19	SUB OUT: EDWARDS,CALEB
	12:16		SUB IN: JASMIN, JULES
SUB OUT: 23 JORDAN,NIEJA	12:16		
SUB IN: 21 PAPAI,MATE	12:16		
,	12:16		SUB OUT: JACKSON, DE'ONDRE
	12:16		SUB IN: WARTHEN, BAKARI
SUB OUT: 5 WRIGHT, DARIUS	11:29	10-20	
SUB IN: 35 PEFANIS, ANTONIS	11:29		
	10:57	10-22	SUB OUT: MOEMEKA, ANDREW
	10:57	10 22	SUB IN: STONES,MICHAEL
	10:57		SUB OUT: JOHNSON,MATTHEW
	10:57		SUB IN: EDWARDS,CALEB
	08:31	20-28	SUB OUT: JASMIN, JULES
	08:31	20 20	SUB IN: JACKSON, DE'ONDRE
SUB OUT: 35 PEFANIS,ANTONIS	08:31		COD III. ONONGON, DE CHADILE
SUB IN: 5 WRIGHT, DARIUS	08:31		
333 11.1 6 111.10111,33 11.106	07:56	20-28	SUB OUT: WILSON, PAXTON
	07:56	20 20	SUB IN: CARPINELLO, CASEY
	06:00	22-32	SUB OUT: EDWARDS, CALEB
	06:00	22 02	SUB IN: MOEMEKA, ANDREW
	05:23	22-32	SUB OUT: STONES, MICHAEL
	05:23	22-02	SUB IN: JOHNSON,MATTHEW
	05:23		SUB OUT: WARTHEN, BAKARI
	05:23		SUB IN: JASMIN, JULES
SUB OUT: 5 WRIGHT, DARIUS		22-34	30B IIV. JASIVIIIV,JULES
SUB IN: 35 PEFANIS, ANTONIS	04:31	22-34	
SUB IN: 35 PEFANIS, ANTONIS	04:31	22.24	CLID OLIT, CARRINELLO CACEV
	04:15	23-34	SUB OUT: CARPINELLO, CASEY
	04:15		SUB IN: WILSON, PAXTON
	04:15		SUB OUT: JACKSON, DE'ONDRE
	04:15	00.04	SUB IN: WARTHEN, BAKARI
	02:23	26-34	SUB OUT: JOHNSON, MATTHEW
	02:23		SUB IN: STONES,MICHAEL
	02:23		SUB OUT: JASMIN, JULES
	02:23		SUB IN: EDWARDS, CALEB
SUB OUT: 15 VALSSON, VALUR	01:05	31-37	
SUB IN: 12 CUMMINGS, CHRIS	01:05		
SUB OUT: 21 PAPAI,MATE	01:05		
SUB IN: 23 JORDAN,NIEJA	01:05		
SUB OUT: 12 CUMMINGS, CHRIS	00:36	31-39	
SUB IN: 15 VALSSON, VALUR	00:36		

Florida Tech 33, Palm Beach Atl. 39

Official Substitutions Log Florida Tech vs Palm Beach Atl. Period 2



March 02, 2019 at Rubin Arena - West Palm Beach, Fla.

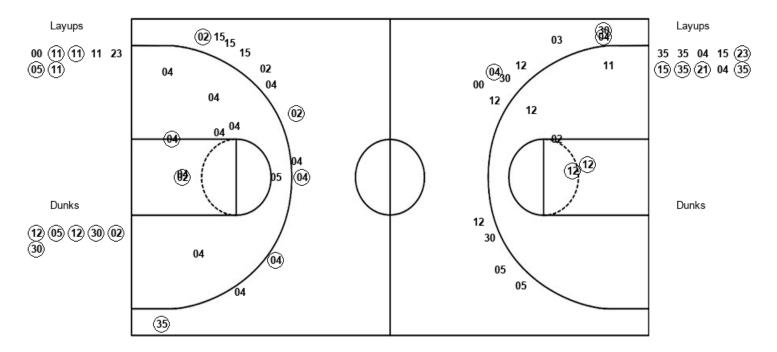
VISITORS: Florida Tech	Time	Score	HOME: Palm Beach Atl.
13 NOBLE,MEKHII			0 CARPINELLO, CASEY
15 VALSSON, VALUR			5 JACKSON, DE'ONDRE
35 PEFANIS,ANTONIS			11 STONES,MICHAEL
2 SCHANEVILLE, TREY			12 WARTHEN,BAKARI
4 MURPHY, DEREK			23 JASMIN, JULES
SUB OUT: 34 ELLINGTON, GARRETT	19:15	36-39	
SUB IN: 35 PEFANIS, ANTONIS	19:15	20.50	OUD OUT, WADTUEN DAKADI
	16:31	36-50	SUB OUT: WARTHEN, BAKARI
	16:31 16:31		SUB IN: MOEMEKA,ANDREW SUB OUT: JASMIN,JULES
	16:31		SUB IN: JOHNSON,MATTHEW
	16:07	36-50	SUB OUT: STONES, MICHAEL
	16:07	30-30	SUB IN: JASMIN, JULES
	15:39	36-50	SUB OUT: CARPINELLO, CASEY
	15:39	30 00	SUB IN: WILSON, PAXTON
	15:39		SUB OUT: JACKSON, DE'ONDRE
	15:39		SUB IN: WARTHEN,BAKARI
	15:39		SUB OUT: JASMIN, JULES
	15:39		SUB IN: EDWARDS, CALEB
	12:18	41-57	SUB OUT: JOHNSON, MATTHEW
	12:18		SUB IN: JACKSON, DE'ONDRE
	12:18		SUB OUT: WARTHEN,BAKARI
	12:18		SUB IN: STONES,MICHAEL
	12:18		SUB OUT: EDWARDS,CALEB
	12:18		SUB IN: JASMIN, JULES
SUB OUT: 2 SCHANEVILLE,TREY	11:27	42-61	
SUB IN: 10 CRAIK, HARRY	11:27		
SUB OUT: 15 VALSSON, VALUR	11:27		
SUB IN: 12 CUMMINGS, CHRIS	11:27		
SUB OUT: 21 PAPAI,MATE	11:27		
SUB IN: 5 WRIGHT, DARIUS	11:27		
SUB OUT: 35 PEFANIS,ANTONIS	11:27		
SUB IN: 23 JORDAN,NIEJA	11:27		
	09:34	44-63	SUB OUT: MOEMEKA, ANDREW
	09:34		SUB IN: CARPINELLO, CASEY
	09:34		SUB OUT: WILSON, PAXTON
	09:34		SUB IN: WARTHEN, BAKARI
	08:01	46-67	SUB OUT: STONES,MICHAEL
	08:01		SUB IN: JOHNSON, MATTHEW
	08:01		SUB OUT: JASMIN,JULES
	08:01		SUB IN: EDWARDS,CALEB
SUB OUT: 23 JORDAN,NIEJA	07:05	52-67	
SUB IN: 13 NOBLE, MEKHII	07:05		
	05:24	55-69	SUB OUT: CARPINELLO, CASEY
	05:24		SUB IN: MOEMEKA, ANDREW
	05:24		SUB OUT: JOHNSON, MATTHEW
	05:24		SUB IN: WILSON, PAXTON
	05:24		SUB OUT: JACKSON, DE'ONDRE
	05:24		SUB IN: STONES,MICHAEL SUB OUT: EDWARDS,CALEB
	05:24		·
CUR OUT: 10 CRAIK HARRY	05:24		SUB IN: JASMIN, JULES
SUB OUT: 10 CRAIK,HARRY SUB IN: 22 BERNHARD,PHIL	05:24 05:24		
SUB OUT: 13 NOBLE, MEKHII	05:24		
	05:24		
SUB IN: 23 JORDAN,NIEJA SUB OUT: 22 BERNHARD,PHIL	03:43	58-73	
SUB IN: 2 SCHANEVILLE, TREY	03:43	30-73	
SUB OUT: 12 CUMMINGS, CHRIS	03.43	63-77	
SUB IN: 10 CRAIK, HARRY	01:05	30	
10 0.0	01:05		SUB OUT: STONES,MICHAEL
	01:05		SUB IN: CARPINELLO, CASEY
	01:05		SUB OUT: WARTHEN, BAKARI
	01:05		SUB IN: JOHNSON, MATTHEW
	00:40	64-80	SUB OUT: JASMIN, JULES
	00:40		SUB IN: EDWARDS, CALEB
SUB OUT: 23 JORDAN,NIEJA	00:40		335 25 25,0 KEE
SUB IN: 22 BERNHARD, PHIL	00:40		
SUB OUT: 2 SCHANEVILLE, TREY	00:40		
SUB IN: 34 ELLINGTON, GARRETT	00:40		

Official Shot Chart Florida Tech vs Palm Beach Atl. PERIOD 1 Shots March 02, 2019 at Rubin Arena - West Palm Beach, Fla.



Palm Beach Atl.

Florida Tech



PBA : Period 1	Made	Att	Pct
Layups	4	7	57.1
Dunks	6	6	100.0
2PT Field Goals	12	18	66.7
3PT Field Goals	3	12	25.0
Total Field Goals	15	30	50.0

FIT : Period 1	Made	Att	Pct
Layups	5	10	50.0
Dunks	0	0	0
2PT Field Goals	7	19	36.8
3PT Field Goals	5	12	41.7
Total Field Goals	12	31	38.7

Official Shot Chart Florida Tech vs Palm Beach Atl. PERIOD 2 Shots

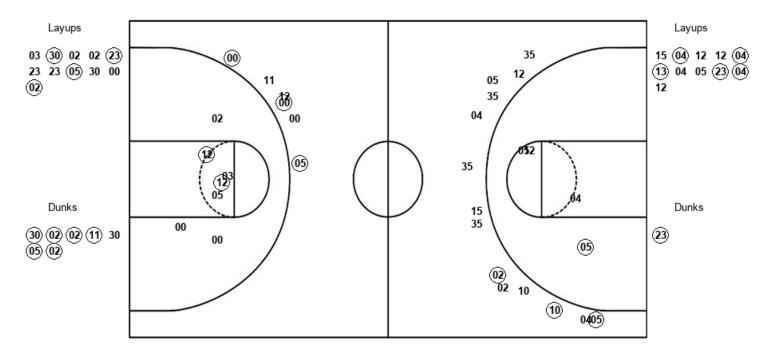
PERIOD 2 Shots

March 02, 2019 at Rubin Arena - West Palm Beach, Fla.



Palm Beach Atl.

Florida Tech



PBA : Period 2	Made	Att	Pct
Layups	4	11	36.4
Dunks	6	7	85.7
2PT Field Goals	12	25	48.0
3PT Field Goals	3	6	50.0
Total Field Goals	15	31	48.4

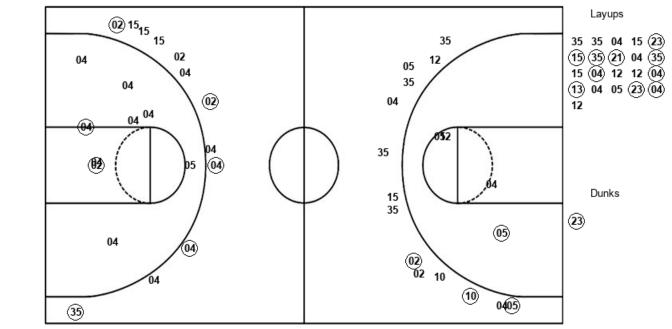
FIT : Period 2	Made	Att	Pct
Layups	5	11	45.5
Dunks	1	1	100.0
2PT Field Goals	7	16	43.8
3PT Field Goals	3	14	21.4
Total Field Goals	10	30	33.3

Official Shot Chart Florida Tech vs Palm Beach Atl. Florida Tech Team Shots March 02, 2019 at Rubin Arena - West Palm Beach, Fla.





Dunks

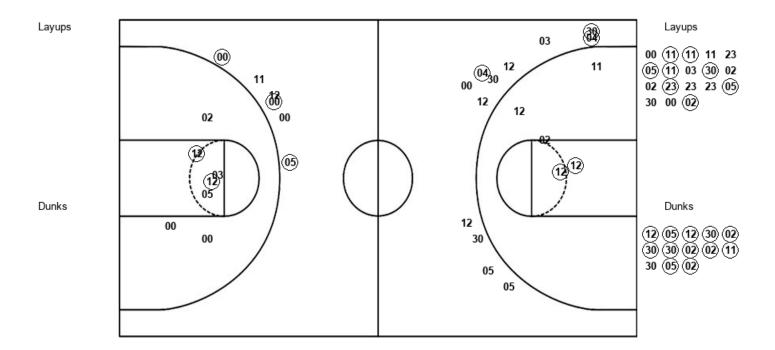


FIT : Period 1	Made	Att	Pct
Layups	5	10	50.0
Dunks	0	0	0
2PT Field Goals	7	19	36.8
3PT Field Goals	5	12	41.7
Total Field Goals	12	31	38.7

FIT : Period 2	Made	Att	Pct
Layups	5	11	45.5
Dunks	1	1	100.0
2PT Field Goals	7	16	43.8
3PT Field Goals	3	14	21.4
Total Field Goals	10	30	33.3

Official Shot Chart Florida Tech vs Palm Beach Atl. Palm Beach Atl. Team Shots March 02, 2019 at Rubin Arena - West Palm Beach, Fla.





PBA : Period 1	Made	Att	Pct
Layups	4	7	57.1
Dunks	6	6	100.0
2PT Field Goals	12	18	66.7
3PT Field Goals	3	12	25.0
Total Field Goals	15	30	50.0

PBA : Period 2	Made	Att	Pct
Layups	4	11	36.4
Dunks	6	7	85.7
2PT Field Goals	12	25	48.0
3PT Field Goals	3	6	50.0
Total Field Goals	15	31	48.4