## FINAL SCORE



## Rollins

80

## Palm Beach Atl.

**79** 



December 07, 2018 • Rubin Arena - West Palm Beach, Fla.

## FINAL STATISTICS

## Official Box Score Rollins vs Palm Beach Atl. Game Totals -- Final Statistics December 07, 2018 at Rubin Arena - West Palm Beach, Fla.



#### **Rollins 80**

No.	Player	S	Pts	FG	3FG	FT	OR	DR	TR	PF	Α	TO	Blk	Stl	Min	+/-
02	MCKIM, CONNOR		18	4-6	2-2	8-8	0	2	2	2	5	6	0	3	32	2
04	ENECHIONYIA, CHU		10	2-6	2-6	4-6	0	5	5	4	1	1	0	3	21	12
13	DAVIS, PARKER		7	2-5	1-2	2-4	0	1	1	1	1	3	0	0	18	5
21	BONNER, JAKOBI		11	4-8	0-1	3-4	0	2	2	4	1	3	0	2	24	-7
22	LOH, DANIEL		7	3-5	0-1	1-2	2	3	5	2	0	2	0	2	20	-1
00	YENOR, HUTTON		2	0-1	0-0	2-2	0	1	1	1	0	1	0	0	11	-1
10	ODUNNA, SHELDON		4	2-2	0-0	0-0	1	2	3	1	2	0	0	1	19	-5
15	CASTANEDA, ERIC		5	2-5	1-2	0-0	0	2	2	1	1	1	0	1	30	-7
20	RECIO, TREVOR		14	5-6	4-4	0-0	3	3	6	4	1	4	0	0	17	8
23	ADMIRE, BLAKE		0	0-0	0-0	0-0	0	0	0	0	0	0	0	0	4	3
34	SUSEC, MATEJ		2	1-2	0-1	0-0	0	0	0	2	0	0	0	0	2	-4
	TEAM						0	1	1	0		0				
	TOTALS		80	25-46	10-19	20-26	6	22	28	22	12	21	0	12	200	

Period 1st Half	12-22	<u>FG%</u> 55%	3FG 5-10	3FG% 50%	FT 3-4	<u>FT%</u> 75%
					• •	
2nd Half	13-24	54%	5-9	56%	17-22	77%
Game	25-46	54.3%	10-19	52.6%	20-26	76.9%

Last FG: 2nd-00:09 Biggest Run: 9-0 Largest lead: By 11 at 2-11:15 Technical Fouls: None.

#### Palm Beach Atl. 79

	TOTALS		79	30-66	11-32	8-14	17	16	33	20	18	18	0	10	200	
	TEAM						4	1	5	0		0				
33	NEELY, ZAC		2	0-3	0-2	2-2	2	0	2	3	1	1	0	0	8	2
30	EDWARDS, CALEB		0	0-0	0-0	0-0	0	0	0	0	0	1	0	0	2	-5
12	WARTHEN, BAKARI		17	7-12	3-6	0-0	1	5	6	0	3	2	0	2	24	8
04	WILSON, PAXTON		3	1-5	1-5	0-0	0	1	1	2	1	3	0	0	11	-6
03	JOHNSON, MATTHEW		7	3-5	1-3	0-0	1	3	4	1	2	0	0	1	16	-12
02	MOEMEKA, ANDREW		2	1-1	0-0	0-0	0	0	0	0	0	1	0	1	12	-9
23	JASMIN, JULES		15	6-10	0-0	3-4	4	2	6	2	0	1	0	2	28	8
21	BARBER, MALEK		2	1-3	0-1	0-1	2	1	3	5	1	5	0	1	30	0
11	STONES, MICHAEL		8	3-6	0-0	2-5	2	1	3	2	7	0	0	2	25	9
05	JACKSON, DE'ONDRE		3	1-5	0-1	1-2	0	1	1	2	0	3	0	0	16	-9
00	CARPINELLO, CASEY		20	7-16	6-14	0-0	1	1	2	3	3	1	0	1	28	9
No.	Player	S	Pts	FG	3FG	FT	OR	DR	TR	PF	Α	TO	Blk	Stl	Min	+/-

Shooting By Period <b>Period</b>	FG	FG%	3FG	3FG%	FT	FT%
1st Half	12-25	48%	2-10	20%	3-7	43%
2nd Half	18-41	44%	9-22	41%	5-7	71%
Game	30-66	45.5%	11-32	34.4%	8-14	57.1%

Last FG: 2nd-00:00 Biggest Run: 7-0 Largest lead: By 3 at 1-11:27 Technical Fouls: None.

Game Notes: Officials: Freddie Williams, , Attendance: 79

Start Time: 2018-12-07 23:05:06 End Time: 2018-12-08 00:58:41 Game Duration: 113 Conference Game;

Score	1st	2nd	TOT
RCM	32	48	80
PRΔ	29	50	70

RCM led for 32:55. PBA led for 2:54. Game was tied for 4:11.
Times tied: 8 Lead Changes: 2

Points from	RCM	PBA
In the Paint	26	34
Off Turns	23	26
2nd Chance	14	23
Fast Break	4	12
Bench	27	31

## Official Box Score Rollins vs Palm Beach Atl. First Half Statistics Only December 07, 2018 at Rubin Arena - West Palm Beach, Fla.



#### **Rollins 32**

No.	Player	SI	Pts	FG	3FG	FT	OR	DR	TR	PF	Α	TO	Blk	Stl	Min	+/-
02	MCKIM, CONNOR		5	2-4	1-1	0-0	0	0	0	1	3	1	0	1	16	0
04	ENECHIONYIA, CHU		0	0-3	0-3	0-0	0	4	4	2	1	0	0	1	9	5
13	DAVIS, PARKER		7	2-2	1-1	2-2	0	0	0	1	0	2	0	0	10	9
21	BONNER, JAKOBI		3	1-3	0-1	1-2	0	1	1	0	0	2	0	1	12	3
22	LOH, DANIEL		0	0-0	0-0	0-0	1	1	2	2	0	1	0	0	8	9
00	YENOR, HUTTON		0	0-1	0-0	0-0	0	1	1	1	0	1	0	0	7	-5
10	ODUNNA, SHELDON		2	1-1	0-0	0-0	0	0	0	0	1	0	0	1	8	0
15	CASTANEDA, ERIC		2	1-2	0-0	0-0	0	1	1	1	1	1	0	1	15	-3
20	RECIO, TREVOR		11	4-4	3-3	0-0	2	1	3	1	1	2	0	0	10	-2
23	ADMIRE, BLAKE		0	0-0	0-0	0-0	0	0	0	0	0	0	0	0	4	3
34	SUSEC, MATEJ		2	1-2	0-1	0-0	0	0	0	2	0	0	0	0	2	-4
	TEAM						0	0	0	0		0				
	TOTALS	,	32	12-22	5-10	3-4	0	0	12	11	7	10	0	5	100	

Shooting By Period

Period	FG	FG%	3FG	3FG%	FT	FT%
1st Half	12-22	55%	5-10	50%	3-4	75%
Game	25-46	54 3%	10-19	52.6%	20-26	76.9%

Last FG Half: RCM 2nd-00:09

#### Palm Beach Atl. 29

	TOTALS		29	12-25	2-10	3-7	0	0	14	6	6	10	0	6	100	
	TEAM						2	1	3	0		0				
33	NEELY, ZAC		0	0-1	0-1	0-0	0	0	0	2	0	1	0	0	2	2
30	EDWARDS, CALEB		0	0-0	0-0	0-0	0	0	0	0	0	1	0	0	2	-5
12	WARTHEN, BAKARI		2	1-2	0-0	0-0	0	1	1	0	1	1	0	1	10	-2
04	WILSON, PAXTON		0	0-2	0-2	0-0	0	0	0	2	1	1	0	0	7	-2
03	JOHNSON, MATTHEW		7	3-4	1-2	0-0	1	2	3	0	0	0	0	1	10	-2
02	MOEMEKA, ANDREW		0	0-0	0-0	0-0	0	0	0	0	0	1	0	1	8	-5
23	JASMIN, JULES		9	4-6	0-0	1-1	2	1	3	1	0	1	0	1	12	2
21	BARBER, MALEK		2	1-2	0-1	0-1	1	1	2	0	1	2	0	1	16	0
11	STONES, MICHAEL		1	0-1	0-0	1-3	0	0	0	0	1	0	0	1	10	-1
05	JACKSON, DE'ONDRE		3	1-2	0-0	1-2	0	1	1	0	0	2	0	0	10	-1
00	CARPINELLO, CASEY		5	2-5	1-4	0-0	1	0	1	1	2	0	0	0	13	-1
No.	Player	S	Pts	FG	3FG	FT	OR	DR	TR	PF	Α	TO	Blk	Stl	Min	+/-

Shooting By Period

Period	FG	FG%	3FG	3FG%	FT	FT%
1st Half	12-25	48%	2-10	20%	3-7	43%
Game	30-66	45.5%	11-32	34.4%	8-14	57.1%

Last FG Half: PBA 2nd-00:00

<u>Game Notes:</u>
Officials: **Freddie Williams,** ,
Attendance: **79** 

Start Time: 2018-12-07 23:05:06
End Time: 2018-12-08 00:58:41
Game Duration: 113
Conference Game:

Score	1st	2nd	TOT
RCM	32	48	80
PRΔ	20	50	70

Points from (This Period)	RCM	PBA
In the Paint	12	18
Off Turns	14	14
2nd Chance	8	11
Fast Break	2	7
Bench	17	9

### Official Play-By-Play Rollins vs Palm Beach Atl. First Half December 07, 2018 at Rubin Arena - West Palm Beach, Fla.



### Period 1

Time	VISITORS: Rollins	Score	Margin	HOME: Palm Beach Atl.
19:41				TURNOVER (LOSTBALL) by JACKSON, DE'ONDRE
19:16	GOOD! JUMPER by BONNER, JAKOBI	0-2	V 2	
19:16	ASSIST by ENECHIONYIA, CHU			
18:48	DEDOUBLE (DEE) 1 ENEQUIENTAL CUIT			MISSED LAYUP by JASMIN, JULES
18:45	REBOUND (DEF) by ENECHIONYIA, CHU			
18:38	TURNOVER (LOSTBALL) by DAVIS, PARKER			OTEAL IN DADDED MALEY
18:38				STEAL by BARBER, MALEK
18:31				MISSED LAYUP by JACKSON, DE'ONDRE  REBOUND (OFF) by TEAM
18:11		2-2	Т	GOOD! JUMPER by CARPINELLO, CASEY
18:11		2-2	'	ASSIST by BARBER, MALEK
17:38	MISSED 3PTR by ENECHIONYIA, CHU			ACCIOT BY BANDEIX, WALLEY
17:36	WHOOLD ST TIV BY EINEOFHOIVITA, OHO			REBOUND (DEF) by TEAM
17:15				MISSED LAYUP by STONES, MICHAEL
17:12	REBOUND (DEF) by ENECHIONYIA, CHU			modes stated by oronize, mornize
17:09	MISSED JUMPER by MCKIM, CONNOR			
17:05	, , , , , , , , , , , , , , , , , , , ,			REBOUND (DEF) by JASMIN, JULES
16:57				MISSED JUMPER by JASMIN, JULES
16:54	REBOUND (DEF) by LOH, DANIEL			
16:35	GOOD! LAYUP by DAVIS, PARKER	2-4	V 2	
16:28	FOUL (PERSONAL) by LOH, DANIEL			
16:28		3-4	V 1	GOOD! FT by STONES, MICHAEL
16:28	SUB OUT: DAVIS, PARKER			, ,
16:28	SUB IN: YENOR, HUTTON			
16:28	SUB OUT: LOH, DANIEL			
16:28	SUB IN: RECIO, TREVOR			
16:28	SUB OUT: ENECHIONYIA, CHU			
16:28	SUB IN: CASTANEDA, ERIC			
16:28				MISSED FT by STONES, MICHAEL
16:26	REBOUND (DEF) by CASTANEDA, ERIC			
16:20	MISSED LAYUP by BONNER, JAKOBI			
16:12	REBOUND (OFF) by RECIO, TREVOR			
16:12	GOOD! LAYUP by RECIO, TREVOR	3-6	V 3	
16:01				MISSED 3PTR by CARPINELLO, CASEY
15:57				REBOUND (OFF) by CARPINELLO, CASEY
15:51				MISSED 3PTR by BARBER, MALEK
15:48				REBOUND (OFF) by TEAM
15:48	FOUL (PERSONAL) by MCKIM, CONNOR			
15:48				SUB OUT: CARPINELLO, CASEY
15:48				SUB IN: MOEMEKA, ANDREW
15:48				SUB OUT: JACKSON, DE'ONDRE
15:48				SUB IN: WILSON, PAXTON
15:48				SUB OUT: STONES, MICHAEL
15:48				SUB IN: WARTHEN, BAKARI
15:48				SUB OUT: BARBER, MALEK
15:48				SUB IN: JOHNSON, MATTHEW
15:48				SUB OUT: JASMIN, JULES
15:48		2.0	_	SUB IN: NEELY, ZAC
15:27		6-6	T	GOOD! 3PTR by JOHNSON, MATTHEW
15:27	FOUR (OFF) by DECIO TREVOR			ASSIST by WILSON, PAXTON
15:08	FOUL (OFF) by RECIO, TREVOR			
15:08	TURNOVER (OFFENSIVE) by RECIO, TREVOR			MICCED 2DTD by NEEL V. ZAC
14:48	DEBOLIND (DEE) by DECLO TREVOR			MISSED 3PTR by NEELY, ZAC
14:44	REBOUND (DEF) by RECIO, TREVOR			EQUIL (DEDCONAL) by NEEL V. 7AC
14:40 14:40	MISSED ET by PONNED TAKODI			FOUL (PERSONAL) by NEELY, ZAC
	MISSED FT by BONNER, JAKOBI			
14:40 14:40	REBOUND (OFF) by TEAM GOOD! FT by BONNER, JAKOBI	6-7	V 1	
14:40	OOOD. IT BY DOMINER, UNIODI	0-7	V 1	FOUL (OFF) by NEELY, ZAC
14:11				TURNOVER (OFFENSIVE) by NEELY, ZAC
13:54	TURNOVER (TRAVEL) by BONNER, JAKOBI			I DINNOVER (OFFEINOIVE) BY INEELY, ZAC
13:54	. S. A. OVER (HOWEL) BY DOMINER, OPINODI			SUB OUT: NEELY, ZAC
13:54				SUB IN: BARBER, MALEK
13:36		8-7	H 1	GOOD! LAYUP by JOHNSON, MATTHEW
13:21	TURNOVER (BADPASS) by RECIO, TREVOR	0-1		COOD. EATOR By COTHOON, WATTHEW
13:21	. S. A. O VEIT (B/B/ /100) by NEOIO, INEVOIT			STEAL by JOHNSON, MATTHEW
13:12				TURNOVER (TRAVEL) by WILSON, PAXTON
13:12	SUB OUT: BONNER, JAKOBI			TOTALOVER (HOVEE) by WILDON, FAXTON
13:12	SUB IN: ODUNNA, SHELDON			

Time	VISITORS: Rollins	Score	Margin	HOME: Palm Beach Atl.
12:46	FOUL (OFF) by CASTANEDA, ERIC			
12:46	TURNOVER (OFFENSIVE) by CASTANEDA, ERIC			
12:28				MISSED 3PTR by JOHNSON, MATTHEW
12:22				REBOUND (OFF) by JOHNSON, MATTHEW
12:21		10-7	H 3	GOOD! LAYUP by JOHNSON, MATTHEW
12:05	GOOD! 3PTR by RECIO, TREVOR	10-10	Т	
12:05	ASSIST by MCKIM, CONNOR			
11:47				
11:47				SUB OUT: MOEMEKA, ANDREW
11:47				SUB IN: CARPINELLO, CASEY
11:47				SUB OUT: JOHNSON, MATTHEW
11:47				SUB IN: JACKSON, DE'ONDRE
11:47				SUB OUT: WILSON, PAXTON
11:47				SUB IN: JASMIN, JULES
11:47				SUB OUT: WARTHEN, BAKARI
11:47	SUB OUT: YENOR, HUTTON			SUB IN: STONES, MICHAEL
11:47	SUB IN: ADMIRE, BLAKE			
11:47	SUB OUT: MCKIM, CONNOR			
11:47	SUB IN: DAVIS, PARKER			
11:27	OOD III. DAVIO, I AIRER	13-10	H 3	GOOD! 3PTR by CARPINELLO, CASEY
11:16	GOOD! LAYUP by CASTANEDA, ERIC	13-10	H1	GOOD: 3F IN BY CANFINELEO, CASET
11:16	ASSIST by RECIO, TREVOR	13-12		
11:11	FOUL (PERSONAL) by DAVIS, PARKER			
10:47	. 112 ( Licolate) of britio, Francis			MISSED 3PTR by CARPINELLO, CASEY
10:47				REBOUND (OFF) by JASMIN, JULES
10:44				FOUL (OFF) by JASMIN, JULES
10:29				TURNOVER (OFFENSIVE) by JASMIN, JULES
10:04	GOOD! JUMPER by ODUNNA, SHELDON [PNT]	13-14	V 1	TOTALOVER (OTTENOTIVE) by SACIVITY, SOLEC
09:44	TTTE. COMMENCES OF CONTRACT OF THE CONTRACT OF	10-14		TURNOVER (BADPASS) by BARBER, MALEK
09:44	STEAL by ODUNNA, SHELDON			TOTATO VEIT (BY 15) THOO SY BY THE ELECT
09:39	MISSED LAYUP by CASTANEDA, ERIC			
09:36	REBOUND (OFF) by RECIO, TREVOR			
09:33	GOOD! 3PTR by RECIO, TREVOR	13-17	V 4	
09:33	ASSIST by ODUNNA, SHELDON			
09:31				TIMEOUT 30SEC
09:04				TURNOVER (BADPASS) by JACKSON, DE'ONDRE
09:04	STEAL by CASTANEDA, ERIC			
09:00				FOUL (PERSONAL) by CARPINELLO, CASEY
09:00	GOOD! FT by DAVIS, PARKER [FB]	13-18	V 5	,,,,,,,,,,,,,,,,,,,,,,,,,,,,,,,,,,,,,,,
09:00	GOOD! FT by DAVIS, PARKER [FB]	13-19	V 6	
09:00	, , , ,			SUB OUT: STONES, MICHAEL
09:00				SUB IN: JOHNSON, MATTHEW
09:00				SUB OUT: JACKSON, DE'ONDRE
09:00				SUB IN: WARTHEN, BAKARI
08:40		15-19	V 4	GOOD! DUNK by WARTHEN, BAKARI [PNT]
08:40				ASSIST by CARPINELLO, CASEY
08:31	TURNOVER (BADPASS) by DAVIS, PARKER			
08:31				STEAL by WARTHEN, BAKARI
08:25		17-19	V 2	GOOD! DUNK by JASMIN, JULES [FB]
08:25				ASSIST by WARTHEN, BAKARI
08:06	GOOD! 3PTR by RECIO, TREVOR	17-22	V 5	
08:06	ASSIST by CASTANEDA, ERIC			
07:35		19-22	V 3	GOOD! LAYUP by BARBER, MALEK [PNT]
07:35				ASSIST by CARPINELLO, CASEY
07:20				
07:20				SUB OUT: CARPINELLO, CASEY
07:20				SUB IN: MOEMEKA, ANDREW
07:20				SUB OUT: BARBER, MALEK
07:20				SUB IN: WILSON, PAXTON
07:20				SUB OUT: JASMIN, JULES
07:20				SUB IN: EDWARDS, CALEB
07:20	SUB OUT: ODUNNA, SHELDON			
07:20	SUB IN: MCKIM, CONNOR			
07:20	SUB OUT: CASTANEDA, ERIC			
07:20	SUB IN: ENECHIONYIA, CHU			
07:20	SUB OUT: RECIO, TREVOR			
07:20	SUB IN: BONNER, JAKOBI			
07:20	SUB OUT: ADMIRE, BLAKE			
07:20	SUB IN: LOH, DANIEL			
07:04	MISSED 3PTR by ENECHIONYIA, CHU			
07:01				REBOUND (DEF) by JOHNSON, MATTHEW
07:01	FOUL (PERSONAL) by LOH, DANIEL			
06:33				MISSED JUMPER by WARTHEN, BAKARI
06:29	REBOUND (DEF) by BONNER, JAKOBI			
06:17	TURNOVER (BADPASS) by LOH, DANIEL			
06:17				STEAL by MOEMEKA, ANDREW
06:08				MISSED 3PTR by WILSON, PAXTON
06:04	REBOUND (DEF) by ENECHIONYIA, CHU			
		19-25	V 6	

Time	VISITORS: Rollins	Score	Margin	HOME: Palm Beach Atl.
05:59	ASSIST by MCKIM, CONNOR			
05:28				TURNOVER (BADPASS) by EDWARDS, CALEB
05:28	STEAL by MCKIM, CONNOR			
05:23	GOOD! LAYUP by MCKIM, CONNOR	19-27	V 8	
05:23				SUB OUT: EDWARDS, CALEB
05:23	OUR OUT: DANGE PARKER			SUB IN: BARBER, MALEK
05:23	SUB OUT: DAVIS, PARKER			
05:23 05:19	SUB IN: CASTANEDA, ERIC			MICCED ADED by JAMI CON DAYTON
05:15	REBOUND (DEF) by ENECHIONYIA, CHU			MISSED 3PTR by WILSON, PAXTON
05:11	MISSED LAYUP by MCKIM, CONNOR			
05:08	WIEGED EXTENSIVE BY WORKING, CONTROL			REBOUND (DEF) by JOHNSON, MATTHEW
04:43				TURNOVER (BADPASS) by WARTHEN, BAKARI
04:43	STEAL by ENECHIONYIA, CHU			1011101211(5.1517100)29 17711111211, 57110111
04:43	TIMEOUT 30SEC			
04:15	MISSED 3PTR by BONNER, JAKOBI			
04:10	REBOUND (OFF) by LOH, DANIEL			
04:08				FOUL (PERSONAL) by WILSON, PAXTON
04:08				SUB OUT: WILSON, PAXTON
04:08				SUB IN: CARPINELLO, CASEY
03:55	GOOD! 3PTR by MCKIM, CONNOR	19-30	V 11	
03:39				TURNOVER (BADPASS) by BARBER, MALEK
03:39	STEAL by BONNER, JAKOBI			
03:25	MISSED 3PTR by ENECHIONYIA, CHU			
03:20				REBOUND (DEF) by WARTHEN, BAKARI
03:01				TURNOVER (TRAVEL) by MOEMEKA, ANDREW
03:01				
03:01				SUB OUT: MOEMEKA, ANDREW
03:01				SUB IN: JACKSON, DE'ONDRE
03:01				SUB OUT: JOHNSON, MATTHEW
03:01				SUB IN: STONES, MICHAEL
03:01				SUB OUT: WARTHEN, BAKARI
03:01	OUR OUT LOU RANGE			SUB IN: JASMIN, JULES
03:01	SUB OUT: LOH, DANIEL			
03:01	SUB IN: RECIO, TREVOR			
02:52	TURNOVER (LOSTBALL) by MCKIM, CONNOR			OTEAL III. IAOMINI IIII EO
02:52 02:50	FOUR (DEDCOMAL) by ENECHRONYIA CHIL			STEAL by JASMIN, JULES
02:50	FOUL (PERSONAL) by ENECHIONYIA, CHU			MISSED FT by STONES, MICHAEL
02:47				REBOUND (OFF) by BARBER, MALEK
02:42		21-30	V 9	GOOD! LAYUP by JASMIN, JULES
02:27	TURNOVER (BADPASS) by BONNER, JAKOBI	2100	¥ 0	COOD. EXTOR By Chemit, COLEC
02:27				STEAL by STONES, MICHAEL
02:21		23-30	V 7	GOOD! LAYUP by JASMIN, JULES [FB]
02:21				ASSIST by STONES, MICHAEL
02:21	FOUL (PERSONAL) by ENECHIONYIA, CHU			•
02:21	SUB OUT: ENECHIONYIA, CHU			
02:21	SUB IN: YENOR, HUTTON			
02:21	SUB OUT: RECIO, TREVOR			
02:21	SUB IN: ODUNNA, SHELDON			
02:21	SUB OUT: BONNER, JAKOBI			
02:21	SUB IN: SUSEC, MATEJ			
02:21		24-30	V 6	GOOD! FT by JASMIN, JULES [FB]
01:56	MISSED JUMPER by YENOR, HUTTON			
01:55				REBOUND (DEF) by BARBER, MALEK
01:53	FOUL (PERSONAL) by SUSEC, MATEJ			
01:49				MISSED FT by BARBER, MALEK
01:49	REBOUND (DEF) by YENOR, HUTTON			
01:38	FOUL (OFF) by YENOR, HUTTON			
01:38	TURNOVER (OFFENSIVE) by YENOR, HUTTON			
01:19	FOUL (PERSONAL) by SUSEC, MATEJ			
01:19				MISSED FT by JACKSON, DE'ONDRE
01:19				REBOUND (OFF) by TEAM
01:19	000001 100001 00000 10000	25-30	V 5	GOOD! FT by JACKSON, DE'ONDRE
01:07	GOOD! LAYUP by SUSEC, MATEJ	25-32	V 7	
01:07	ASSIST by MCKIM, CONNOR			MICOED COTO L CARDINELLO CASTIL
00:45				MISSED 3PTR by CARPINELLO, CASEY
00:41		27.00	V 5	REBOUND (OFF) by JASMIN, JULES
00:41	MICCED 2DTD by CHCCC MATE!	27-32	V 5	GOOD! LAYUP by JASMIN, JULES
00:09	MISSED 3PTR by SUSEC, MATEJ			DEPOLIND (DEE) by TACKSON, DEIGNIDDE
00:05		29-32	V 3	REBOUND (DEF) by JACKSON, DE'ONDRE GOOD! LAYUP by JACKSON, DE'ONDRE [FB/PNT]
00.01		29-32	V 3	OCOD: LATOR BY JACKSON, DE UNDRE [FB/PNI]

Points from (This Period)	RCM	PBA
In the Paint	12	18
Off Turns	14	14
2nd Chance	8	11
Fast Break	2	7
Bench	17	9

## Official Box Score Rollins vs Palm Beach Atl. Second Half Statistics Only December 07, 2018 at Rubin Arena - West Palm Beach, Fla.



#### **Rollins 48**

No.	Player	S	Pts	FG	3FG	FT	OR	DR	TR	PF	Α	TO	Blk	Stl	Min	+/-
02	MCKIM, CONNOR		13	2-2	1-1	8-8	0	2	2	1	2	5	0	2	17	2
04	ENECHIONYIA, CHU		10	2-3	2-3	4-6	0	1	1	2	0	1	0	2	13	7
13	DAVIS, PARKER		0	0-3	0-1	0-2	0	1	1	0	1	1	0	0	8	-4
21	BONNER, JAKOBI		8	3-5	0-0	2-2	0	1	1	4	1	1	0	1	13	-10
22	LOH, DANIEL		7	3-5	0-1	1-2	1	2	3	0	0	1	0	2	12	-10
00	YENOR, HUTTON		2	0-0	0-0	2-2	0	0	0	0	0	0	0	0	3	4
10	ODUNNA, SHELDON		2	1-1	0-0	0-0	1	2	3	1	1	0	0	0	11	-5
15	CASTANEDA, ERIC		3	1-3	1-2	0-0	0	1	1	0	0	0	0	0	16	-4
20	RECIO, TREVOR		3	1-2	1-1	0-0	1	2	3	3	0	2	0	0	7	10
23	ADMIRE, BLAKE		0	0-0	0-0	0-0	0	0	0	0	0	0	0	0	0	0
34	SUSEC, MATEJ		0	0-0	0-0	0-0	0	0	0	0	0	0	0	0	0	0
	TEAM						0	1	1	0		0				
	TOTALS		48	13-24	5-9	17-22	0	0	16	11	5	11	0	7	100	

Shooting By Period Period FG FG% 3FG 3FG% FT FT% 2nd Half 13-24 54% 5-9 56% 17-22 77% Game 25-46 54.3% 10-19 52.6% 20-26 76.9%

Last FG Half: RCM -

#### Palm Beach Atl. 50

00         CARPINELLO, CASEY         15         5-11         5-10         0-0         0         1         1         2         1         1         0         1           05         JACKSON, DE'ONDRE         0         0-3         0-1         0-0         0         0         0         2         0         1         0         0           11         STONES, MICHAEL         7         3-5         0-0         1-2         2         1         3         2         6         0         0         1           21         BARBER, MALEK         0         0-1         0-0         0-0         1         0         1         5         0         3         0         0           23         JASMIN, JULES         6         2-4         0-0         2-3         2         1         3         1         0															011 / 1111 00	IIII Boadii / ttii oo	
05         JACKSON, DE'ONDRE         0         0-3         0-1         0-0         0         0         2         0         1         0         0           11         STONES, MICHAEL         7         3-5         0-0         1-2         2         1         3         2         6         0         0         1           21         BARBER, MALEK         0         0-1         0-0         0-0         1         0         1         5         0         3         0         0           23         JASMIN, JULES         6         2-4         0-0         2-3         2         1         3         1         0 </th <th>Min +/-</th> <th>tl Min</th> <th>Stl</th> <th>Blk</th> <th>TO</th> <th>Α</th> <th>PF</th> <th>TR</th> <th>DR</th> <th>OR</th> <th>FT</th> <th>3FG</th> <th>FG</th> <th>Pts</th> <th>S</th> <th>Player</th> <th>No.</th>	Min +/-	tl Min	Stl	Blk	TO	Α	PF	TR	DR	OR	FT	3FG	FG	Pts	S	Player	No.
11       STONES, MICHAEL       7       3-5       0-0       1-2       2       1       3       2       6       0       0       1         21       BARBER, MALEK       0       0-1       0-0       0-0       1       0       1       5       0       3       0       0         23       JASMIN, JULES       6       2-4       0-0       2-3       2       1       3       1       0       <	15 10	1 15	1	0	1	1	2	1	1	0	0-0	5-10	5-11	15	NELLO, CASEY	CARPINELLO, CASEY	00
21       BARBER, MALEK       0       0-1       0-0       0-0       1       0       1       5       0       3       0       0         23       JASMIN, JULES       6       2-4       0-0       2-3       2       1       3       1       0 </th <td>6 -8</td> <td>0 6</td> <td>0</td> <td>0</td> <td>1</td> <td>0</td> <td>2</td> <td>0</td> <td>0</td> <td>0</td> <td>0-0</td> <td>0-1</td> <td>0-3</td> <td>0</td> <td>SON, DE'ONDRE</td> <td>JACKSON, DE'ONDRE</td> <td>05</td>	6 -8	0 6	0	0	1	0	2	0	0	0	0-0	0-1	0-3	0	SON, DE'ONDRE	JACKSON, DE'ONDRE	05
23       JASMIN, JULES       6       2-4       0-0       2-3       2       1       3       1       0	15 10	1 15	1	0	0	6	2	3	1	2	1-2	0-0	3-5	7	ES, MICHAEL	STONES, MICHAEL	11
02       MOEMEKA, ANDREW       2       1-1       0-0       0-0       0 <td>14 0</td> <td>0 14</td> <td>0</td> <td>0</td> <td>3</td> <td>0</td> <td>5</td> <td>1</td> <td>0</td> <td>1</td> <td>0-0</td> <td>0-0</td> <td>0-1</td> <td>0</td> <td>ER, MALEK</td> <td>BARBER, MALEK</td> <td>21</td>	14 0	0 14	0	0	3	0	5	1	0	1	0-0	0-0	0-1	0	ER, MALEK	BARBER, MALEK	21
03         JOHNSON, MATTHEW         0         0-1         0-1         0-0         0         1         1         1         2         0         0         0           04         WILSON, PAXTON         3         1-3         1-3         0-0         0         1         1         0         0         2         0         0           12         WARTHEN, BAKARI         15         6-10         3-6         0-0         1         4         5         0         2         1         0         1           30         EDWARDS, CALEB         0         0-0         0-0         0<	17 6	1 17	1	0	0	0	1	3	1	2	2-3	0-0	2-4	6	N, JULES	JASMIN, JULES	23
04       WILSON, PAXTON       3       1-3       1-3       0-0       0       1       1       0       0       2       0       0         12       WARTHEN, BAKARI       15       6-10       3-6       0-0       1       4       5       0       2       1       0       1         30       EDWARDS, CALEB       0       0-0       0-0       0	3 -4	ე 3	0	0	0	0	0	0	0	0	0-0	0-0	1-1	2	EKA, ANDREW	MOEMEKA, ANDREW	02
12       WARTHÉN, BAKARI       15       6-10       3-6       0-0       1       4       5       0       2       1       0       1         30       EDWARDS, CALEB       0       0-0       0-0       0	6 -10	0 6	0	0	0	2	1	1	1	0	0-0	0-1	0-1	0	SON, MATTHEW	JOHNSON, MATTHEW	03
30       EDWARDS, CALEB       0       0-0       0-0       0	4 -4	0 4	0	0	2	0	0	1	1	0	0-0	1-3	1-3	3	N, PAXTON	WILSON, PAXTON	04
33 NEELY, ZAC 2 0-2 0-1 2-2 2 0 2 1 1 0 0 0 TEAM 2 0 2 0 2 0 0	14 10	1 14	1	0	1	2	0	5	4	1	0-0	3-6	6-10	15	HEN, BAKARI	WARTHEN, BAKARI	12
	0 0	0 0	0	0	0	0	0	0	0	0	0-0	0-0	0-0	0	RDS, CALEB	EDWARDS, CALEB	30
	7 0	0 7	0	0	0	1	1	2	0	2	2-2	0-1	0-2	2	r, zac	NEELY, ZAC	33
TOTALS 50 18-41 9-22 5-7 0 0 19 14 12 8 0 4					0		0	2	0	2						TEAM	
· · · · · · · · · · · · · · · · · · ·	100	4 100	4	0	8	12	14	19	0	0	5-7	9-22	18-41	50	_S	TOTALS	

Shooting By Period Period FG FG% 3FG 3FG% FT FT% 2nd Half 9-22 5-7 71% 18-41 44% 41% Game 30-66 45.5% 11-32 34.4% 8-14 57.1%

Last FG Half: PBA -

<u>Game Notes:</u>
Officials: **Freddie Williams,** ,
Attendance: **79** 

Start Time: 2018-12-07 23:05:06 End Time: 2018-12-08 00:58:41 Game Duration: 113 Conference Game;

Score	1st	2nd	TOT
RCM	32	48	80
PBA	29	50	79

Points from (This Period)	RCM	PBA
In the Paint	14	16
Off Turns	9	12
2nd Chance	6	12
Fast Break	2	5
Bench	10	22

### Official Play-By-Play Rollins vs Palm Beach Atl. Second Half December 07, 2018 at Rubin Arena - West Palm Beach, Fla.



### Period 2

Time	VISITORS: Rollins	Score	Margin	HOME: Palm Beach Atl.
19:48	GOOD! LAYUP by LOH, DANIEL	29-34	V 5	
19:48	ASSIST by DAVIS, PARKER			
19:27				TURNOVER (BADPASS) by BARBER, MALEK
19:27	STEAL by ENECHIONYIA, CHU			
19:21	MISSED LAYUP by DAVIS, PARKER			
19:15	REBOUND (OFF) by LOH, DANIEL	00.00	1/7	
19:15 19:00	GOOD! LAYUP by LOH, DANIEL	29-36	V 7	MISSED 3PTR by JACKSON, DE'ONDRE
18:55				REBOUND (OFF) by STONES, MICHAEL
18:48		32-36	V 4	GOOD! 3PTR by CARPINELLO, CASEY
18:32	FOUL (OFF) by ENECHIONYIA, CHU	02 00		0000. 0. 11.0) 0.111 11.1110, 0.101
18:32	TURNOVER (OFFENSIVE) by ENECHIONYIA, CHU			
18:09				TURNOVER (BADPASS) by BARBER, MALEK
18:09	STEAL by LOH, DANIEL			
18:00	TURNOVER (BADPASS) by DAVIS, PARKER			
18:00				STEAL by JASMIN, JULES
17:54				MISSED LAYUP by JACKSON, DE'ONDRE
17:46	REBOUND (DEF) by BONNER, JAKOBI			
17:45	MISSED 3PTR by DAVIS, PARKER			
17:41				REBOUND (DEF) by CARPINELLO, CASEY
17:36	OTEAL IN ENEGLIONING COM			TURNOVER (BADPASS) by CARPINELLO, CASEY
17:36	STEAL by ENECHIONYIA, CHU			
17:32	FOUL (OFF) by MCKIM, CONNOR			
17:32 17:32	TURNOVER (OFFENSIVE) by MCKIM, CONNOR			SUB OUT: BARBER, MALEK
17:32				·
17:11				SUB IN: NEELY, ZAC MISSED 3PTR by CARPINELLO, CASEY
17:11				REBOUND (OFF) by NEELY, ZAC
17:08				MISSED LAYUP by NEELY, ZAC
17:08				REBOUND (OFF) by TEAM
17:08	FOUL (PERSONAL) by BONNER, JAKOBI			. == = = : (=: : / = / : = : :::
17:06				TURNOVER (TRAVEL) by JACKSON, DE'ONDRE
16:49				FOUL (PERSONAL) by CARPINELLO, CASEY
16:49	GOOD! FT by ENECHIONYIA, CHU	32-37	V 5	· · · · · · · · · · · · · · · · · · ·
16:49				SUB OUT: CARPINELLO, CASEY
16:49				SUB IN: JOHNSON, MATTHEW
16:49				SUB OUT: JACKSON, DE'ONDRE
16:49				SUB IN: WILSON, PAXTON
16:49				SUB OUT: STONES, MICHAEL
16:49				SUB IN: WARTHEN, BAKARI
16:49	MISSED FT by ENECHIONYIA, CHU			
16:47				REBOUND (DEF) by WARTHEN, BAKARI
16:31	OTEAL L. BONNED, LAKODI			TURNOVER (BADPASS) by WILSON, PAXTON
16:31	STEAL by BONNER, JAKOBI	20.40	)/ O	
16:25 16:25	GOOD! 3PTR by MCKIM, CONNOR  ASSIST by BONNER, JAKOBI	32-40	V 8	
16:25	ASSIST BY BONNER, JAKOBI	35-40	V 5	COODI 2DTD by MILEON DAYTON
16:12		33-40	VJ	GOOD! 3PTR by WILSON, PAXTON  ASSIST by NEELY, ZAC
16:02	MISSED 3PTR by LOH, DANIEL			Notice by NEELT, 210
15:58	meess of may sen, sound			REBOUND (DEF) by WILSON, PAXTON
15:52				TURNOVER (BADPASS) by WILSON, PAXTON
15:52	STEAL by MCKIM, CONNOR			. , , , , , , , , , , , , , , , , , , ,
15:48				FOUL (PERSONAL) by JOHNSON, MATTHEW
15:48				
15:48				SUB OUT: JASMIN, JULES
15:48				SUB IN: MOEMEKA, ANDREW
15:48	SUB OUT: DAVIS, PARKER			
15:48	SUB IN: ODUNNA, SHELDON			
15:48	SUB OUT: BONNER, JAKOBI			
15:48	SUB IN: CASTANEDA, ERIC			
15:48	SUB OUT: LOH, DANIEL			
15:48	SUB IN: RECIO, TREVOR			
15:48	GOOD! FT by MCKIM, CONNOR	35-41	V 6	
15:48	GOOD! FT by MCKIM, CONNOR	35-42	V 7	
15:24		37-42	V 5	GOOD! LAYUP by MOEMEKA, ANDREW
15:24				ASSIST by JOHNSON, MATTHEW
15:01	MISSED LAYUP by RECIO, TREVOR			
	MISSED LAYUP by RECIO, TREVOR REBOUND (OFF) by RECIO, TREVOR TURNOVER (BADPASS) by MCKIM, CONNOR			

Time	VISITORS: Rollins	Score	Margin	HOME: Palm Beach Atl.
14:25				ASSIST by JOHNSON, MATTHEW
14:03	GOOD! 3PTR by RECIO, TREVOR	39-45	V 6	
14:03	ASSIST by ODUNNA, SHELDON			
13:53				MISSED 3PTR by WARTHEN, BAKARI
13:50	REBOUND (DEF) by RECIO, TREVOR			
13:45	GOOD! 3PTR by ENECHIONYIA, CHU	39-48	V 9	
13:42				TIMEOUT 30SEC
13:32				MISSED 3PTR by WILSON, PAXTON
13:28	REBOUND (DEF) by ODUNNA, SHELDON			
13:03	MISSED 3PTR by ENECHIONYIA, CHU			
13:00				REBOUND (DEF) by JOHNSON, MATTHEW
12:57	FOUL (PERSONAL) by ODUNNA, SHELDON			
12:42				MISSED 3PTR by WILSON, PAXTON
12:39	REBOUND (DEF) by CASTANEDA, ERIC			
12:37				SUB OUT: MOEMEKA, ANDREW
12:37				SUB IN: CARPINELLO, CASEY
12:37				SUB OUT: JOHNSON, MATTHEW
12:37				SUB IN: STONES, MICHAEL
12:37				SUB OUT: WILSON, PAXTON
12:37				SUB IN: JASMIN, JULES
12:37				SUB OUT: WARTHEN, BAKAR
12:37				SUB IN: JACKSON, DE'ONDRE
12:37				SUB OUT: NEELY, ZAC
12:37				SUB IN: BARBER, MALEK
12:28	FOUL (OFF) by RECIO, TREVOR			
12:28	TURNOVER (OFFENSIVE) by RECIO, TREVOR			
12:13	FOUL (PERSONAL) by RECIO, TREVOR			
11:58	FOUL (PERSONAL) by ENECHIONYIA, CHU			
11:58				
11:58	SUB OUT: ENECHIONYIA, CHU			
11:58	SUB IN: LOH, DANIEL			
11:58	SUB OUT: RECIO, TREVOR			
11:58	SUB IN: BONNER, JAKOBI			
11:58		40-48	V 8	GOOD! FT by JASMIN, JULES
11:58				MISSED FT by JASMIN, JULES
11:55	REBOUND (DEF) by ODUNNA, SHELDON			
11:31				FOUL (PERSONAL) by JACKSON, DE'ONDRE
11:18				FOUL (PERSONAL) by JACKSON, DE'ONDRE
11:15	GOOD! 3PTR by CASTANEDA, ERIC	40-51	V 11	
11:15	ASSIST by MCKIM, CONNOR			
11:08				MISSED LAYUP by JACKSON, DE'ONDRE
11:07				REBOUND (OFF) by TEAM
10:52				MISSED LAYUP by STONES, MICHAEL
10:52				REBOUND (OFF) by JASMIN, JULES
10:52				MISSED DUNK by JASMIN, JULES
10:52	REBOUND (DEF) by TEAM			<u> </u>
10:40	TURNOVER (LOSTBALL) by MCKIM, CONNOR			
10:40				STEAL by STONES, MICHAEI
10:40				TIMEOUT 30SEC
10:40				SUB OUT: JACKSON, DE'ONDRE
10:40				SUB IN: WARTHEN, BAKARI
10:16				TURNOVER (BADPASS) by WARTHEN, BAKARI
10:16	STEAL by MCKIM, CONNOR			, , , , , , , , , , , , , , , , , , , ,
10:10	TURNOVER (BADPASS) by LOH, DANIEL			
09:49		42-51	V 9	GOOD! LAYUP by STONES, MICHAEL
09:49		.20.		ASSIST by WARTHEN, BAKAR
09:35	TURNOVER (BADPASS) by MCKIM, CONNOR			nooner by that the brack to
09:35	Terme ver (experience) by maxim, connect			STEAL by WARTHEN, BAKAR
09:32		44-51	V 7	GOOD! DUNK by JASMIN, JULES [FB]
09:32		44-01	· ·	ASSIST by WARTHEN, BAKAR
09:32	TIMEOUT 30SEC			AGGIOT BY WAINTILLIN, BANAN
09:32	TURNOVER (BADPASS) by MCKIM, CONNOR			
09:32	TOTALOVER (DADI AGG) BY INIGHTIVI, CONNOR			STEAL by CARPINELLO, CASEY
09:32		47-51	V 4	GOOD! 3PTR by WARTHEN, BAKAR
09:19		47-01	V 4	ASSIST by STONES, MICHAEL
	GOODI LAVI ID by ROMNED TAKODI	47-53	V 6	ASSIST BY STONES, MICHAEL
08:54 08:23	GOOD! LAYUP by BONNER, JAKOBI	47-53	V 0	MICCED HIMDER L. CTONES MICHAEL
				MISSED JUMPER by STONES, MICHAEL
08:15		40.50	VA	REBOUND (OFF) by WARTHEN, BAKAR
08:15	COODI LAVID by MOVIM COMMODITE CHT	49-53	V 4	GOOD! LAYUP by WARTHEN, BAKAR
08:11	GOOD! LAYUP by MCKIM, CONNOR [FB/PNT]	49-55	V 6	AUGOED LANGER LAGARY
08:01	DEDOLIND (DEE) by TEAM			MISSED LAYUP by JASMIN, JULES
08:01	REBOUND (DEF) by TEAM			FOUR APPROXIMATE TO THE TOTAL THE TOTAL TO T
08:01				FOUL (PERSONAL) by BARBER, MALE
08:01	OUR OUT MOVIM OCCURS			
08:01	SUB OUT: MCKIM, CONNOR			
08:01	SUB IN: DAVIS, PARKER			
07:43	MISSED 3PTR by CASTANEDA, ERIC			
07:38				REBOUND (DEF) by WARTHEN, BAKAR
07:33 07:33		52-55	V 3	GOOD! 3PTR by CARPINELLO, CASEY ASSIST by STONES, MICHAEL

Time	VISITORS: Rollins	Score	Margin	HOME: Palm Beach Atl.
07:23				FOUL (PERSONAL) by CARPINELLO, CASEY
07:23	MISSED FT by LOH, DANIEL			
07:23	REBOUND (OFF) by TEAM			
07:23	GOOD! FT by LOH, DANIEL	52-56	V 4	
07:00				TURNOVER (BADPASS) by BARBER, MALEK
07:00	STEAL by LOH, DANIEL			
06:54	MISSED LAYUP by DAVIS, PARKER			
06:50	REBOUND (OFF) by ODUNNA, SHELDON	50.50	\\ \frac{1}{2}	
06:50	GOOD! LAYUP by ODUNNA, SHELDON	52-58	V 6	AMOOFE OF THE CARRIES OF CARRIES
06:33	DEDOLIND (DEE) but OLL DANIEL			MISSED 3PTR by CARPINELLO, CASEY
06:30 06:25	REBOUND (DEF) by LOH, DANIEL MISSED LAYUP by BONNER, JAKOBI			
06:21	WISSED LATOR BY BONNER, JAKOBI			REBOUND (DEF) by JASMIN, JULES
06:19		54-58	V 4	GOOD! LAYUP by STONES, MICHAEL [FB]
05:53	GOOD! JUMPER by LOH, DANIEL	54-60	V 6	OOOD: EATOR BY STONES, MICHAEL [15]
05:34	300B. 30 2.103 2011, Brunz2	57-60	V 3	GOOD! 3PTR by WARTHEN, BAKARI
05:34				ASSIST by CARPINELLO, CASEY
05:15	MISSED JUMPER by BONNER, JAKOBI			,,,
05:11				REBOUND (DEF) by WARTHEN, BAKARI
05:07		60-60	Т	GOOD! 3PTR by CARPINELLO, CASEY
05:07				ASSIST by STONES, MICHAEL
04:43	MISSED JUMPER by LOH, DANIEL			.,
04:41	REBOUND (OFF) by TEAM			
04:41				FOUL (PERSONAL) by BARBER, MALEK
04:41				SUB OUT: STONES, MICHAEL
04:41				SUB IN: JOHNSON, MATTHEW
04:41				SUB OUT: WARTHEN, BAKARI
04:41				SUB IN: JACKSON, DE'ONDRE
04:41				SUB OUT: CARPINELLO, CASEY
04:41				SUB IN: NEELY, ZAC
04:41	SUB OUT: ODUNNA, SHELDON			
04:41	SUB IN: ENECHIONYIA, CHU			
04:41	SUB OUT: LOH, DANIEL			
04:41	SUB IN: RECIO, TREVOR			
04:41	GOOD! FT by BONNER, JAKOBI	60-61	V 1	
04:41	GOOD! FT by BONNER, JAKOBI	60-62	V 2	
04:41	SUB OUT: DAVIS, PARKER			
04:41	SUB IN: YENOR, HUTTON			
04:41	SUB OUT: BONNER, JAKOBI			
04:41	SUB IN: MCKIM, CONNOR			
04:14				MISSED 3PTR by NEELY, ZAC
04:10	REBOUND (DEF) by MCKIM, CONNOR			
04:10				FOUL (PERSONAL) by BARBER, MALEK
04:10	GOOD! FT by MCKIM, CONNOR	60-63	V 3	
04:10	GOOD! FT by MCKIM, CONNOR	60-64	V 4	
04:10				SUB OUT: BARBER, MALEK
04:10				SUB IN: WARTHEN, BAKARI
03:41	DEDOLIND (DEE) by MOVIM CONNOR			MISSED 3PTR by WARTHEN, BAKARI
03:38	REBOUND (DEF) by MCKIM, CONNOR			FOUL (PERSONAL) by NEELY, ZAC
03:38				FOUL (FERSONAL) BY NEELT, ZAC
03:38				SUB OUT: JOHNSON, MATTHEW
03:38				SUB IN: CARPINELLO, CASEY
03:38				SUB OUT: JACKSON, DE'ONDRE
03:38				SUB IN: STONES, MICHAEL
03:38				SUB OUT: NEELY, ZAC
03:38				SUB IN: BARBER, MALEK
03:38	GOOD! FT by MCKIM, CONNOR	60-65	V 5	
03:38	GOOD! FT by MCKIM, CONNOR	60-66	V 6	
03:14		62-66	V 4	GOOD! JUMPER by WARTHEN, BAKARI
03:14				FOUL (PERSONAL) by BARBER, MALEK
03:14	GOOD! FT by YENOR, HUTTON	62-67	V 5	, , , , , , , , , , , , , , , , , , , ,
03:14	GOOD! FT by YENOR, HUTTON	62-68	V 6	
02:59				MISSED 3PTR by CARPINELLO, CASEY
02:55				REBOUND (OFF) by BARBER, MALEK
02:51				MISSED JUMPER by CARPINELLO, CASEY
02:47	REBOUND (DEF) by ENECHIONYIA, CHU			<u> </u>
02:21	MISSED JUMPER by CASTANEDA, ERIC			
02:18				REBOUND (DEF) by STONES, MICHAEL
02:13				MISSED DUNK by BARBER, MALEK
02:09	REBOUND (DEF) by RECIO, TREVOR			
01:43	GOOD! 3PTR by ENECHIONYIA, CHU	62-71	V 9	
01:43	ASSIST by MCKIM, CONNOR			
01:16				MISSED 3PTR by WARTHEN, BAKARI
01:12				REBOUND (OFF) by STONES, MICHAEL
01:12		64-71	V 7	GOOD! LAYUP by STONES, MICHAEL
01:12	FOUL (OFF) by RECIO, TREVOR			
01:12	TURNOVER (OFFENSIVE) by RECIO, TREVOR			
01:12	SUB OUT: RECIO, TREVOR			

Time	VISITORS: Rollins	Score	Margin	HOME: Palm Beach Atl.
01:12	SUB OUT: YENOR, HUTTON			
01:12	SUB IN: LOH, DANIEL			
01:12		65-71	V 6	GOOD! FT by STONES, MICHAEL [FB]
01:12				MISSED FT by STONES, MICHAEL
01:12	REBOUND (DEF) by LOH, DANIEL			
01:12	TURNOVER (OFFENSIVE) by RECIO, TREVOR			
01:02	GOOD! LAYUP by BONNER, JAKOBI	65-73	V 8	
00:55				MISSED 3PTR by CARPINELLO, CASEY
00:53	REBOUND (DEF) by TEAM			
00:53				FOUL (PERSONAL) by BARBER, MALEK
00:53				SUB OUT: BARBER, MALEK
00:53				SUB IN: NEELY, ZAC
00:53	MISSED FT by ENECHIONYIA, CHU			
00:53	REBOUND (OFF) by TEAM			
00:53	GOOD! FT by ENECHIONYIA, CHU	65-74	V 9	
00:46		68-74	V 6	GOOD! 3PTR by CARPINELLO, CASEY
00:46				ASSIST by STONES, MICHAEL
00:41				FOUL (PERSONAL) by JASMIN, JULES
00:41	GOOD! FT by ENECHIONYIA, CHU	68-75	V 7	
00:41	GOOD! FT by ENECHIONYIA, CHU	68-76	V 8	
00:32				MISSED 3PTR by CARPINELLO, CASEY
00:30				REBOUND (OFF) by NEELY, ZAC
00:30	FOUL (PERSONAL) by BONNER, JAKOBI			
00:30		69-76	V 7	GOOD! FT by NEELY, ZAC
00:30	SUB OUT: LOH, DANIEL			
00:30	SUB IN: DAVIS, PARKER			
00:30		70-76	V 6	GOOD! FT by NEELY, ZAC
00:30				SUB OUT: NEELY, ZAC
00:30				SUB IN: JOHNSON, MATTHEW
00:30				FOUL (PERSONAL) by STONES, MICHAEL
00:30	GOOD! FT by MCKIM, CONNOR	70-77	V 7	
00:30				SUB OUT: JOHNSON, MATTHEW
00:30				SUB IN: NEELY, ZAC
00:30	SUB OUT: DAVIS, PARKER			
00:30	SUB IN: LOH, DANIEL			
00:30	GOOD! FT by MCKIM, CONNOR	70-78	V 8	
00:22		73-78	V 5	GOOD! 3PTR by CARPINELLO, CASEY
00:22				ASSIST by STONES, MICHAEL
00:22	FOUL (OFF) by BONNER, JAKOBI			
00:22	TURNOVER (OFFENSIVE) by BONNER, JAKOBI			
00:18				MISSED LAYUP by WARTHEN, BAKARI
00:18				REBOUND (OFF) by JASMIN, JULES
00:18		75-78	V 3	GOOD! LAYUP by JASMIN, JULES
00:18	FOUL (PERSONAL) by BONNER, JAKOBI			
00:18				SUB OUT: NEELY, ZAC
00:18				SUB IN: JOHNSON, MATTHEW
00:18	SUB OUT: LOH, DANIEL			
00:18	SUB IN: DAVIS, PARKER			
00:18		76-78	V 2	GOOD! FT by JASMIN, JULES
00:15	TIMEOUT 30SEC			
00:09	GOOD! LAYUP by BONNER, JAKOBI	76-80	V 4	
00:03				MISSED 3PTR by JOHNSON, MATTHEW
00:01				FOUL (PERSONAL) by STONES, MICHAEL
00:01	MISSED FT by DAVIS, PARKER			
00:01	REBOUND (OFF) by TEAM			
00:01	MISSED FT by DAVIS, PARKER			
00:01				REBOUND (DEF) by WARTHEN, BAKARI
00:01				TIMEOUT TEAM
00:00				SUB OUT: JOHNSON, MATTHEW
00:00				SUB IN: NEELY, ZAC
00:00		79-80	V 1	GOOD! 3PTR by WARTHEN, BAKARI
00:00	REBOUND (DEF) by DAVIS, PARKER			ASSIST by STONES, MICHAEL

#### Rollins 80, Palm Beach Atl. 79

Points from (This Period)	RCM	PBA
In the Paint	14	16
Off Turns	9	12
2nd Chance	6	12
Fast Break	2	5
Bench	10	22

### Official Scoring/Possession Reference Chart Rollins vs Palm Beach Atl. Period 1 December 07, 2018 at Rubin Arena - West Palm Beach, Fla.



Period 1

Time	VISITORS: Rollins	Score	Margin	HOME: Palm Beach Atl.
19:16	GOOD! JUMPER by BONNER, JAKOBI	0-2	V 2	
18:11		2-2	Т	GOOD! JUMPER by CARPINELLO, CASEY
16:35	GOOD! LAYUP by DAVIS, PARKER	2-4	V 2	
16:28		3-4	V 1	GOOD! FT by STONES, MICHAEL
16:12	GOOD! LAYUP by RECIO, TREVOR	3-6	V 3	
15:27		6-6	Т	GOOD! 3PTR by JOHNSON, MATTHEW
14:40	GOOD! FT by BONNER, JAKOBI	6-7	V 1	
13:36		8-7	H 1	GOOD! LAYUP by JOHNSON, MATTHEW
12:21		10-7	H 3	GOOD! LAYUP by JOHNSON, MATTHEW
12:05	GOOD! 3PTR by RECIO, TREVOR	10-10	Т	
11:27		13-10	H 3	GOOD! 3PTR by CARPINELLO, CASEY
11:16	GOOD! LAYUP by CASTANEDA, ERIC	13-12	H 1	
10:04	GOOD! JUMPER by ODUNNA, SHELDON [PNT]	13-14	V 1	
09:33	GOOD! 3PTR by RECIO, TREVOR	13-17	V 4	
09:00	GOOD! FT by DAVIS, PARKER [FB]	13-18	V 5	
09:00	GOOD! FT by DAVIS, PARKER [FB]	13-19	V 6	
08:40		15-19	V 4	GOOD! DUNK by WARTHEN, BAKARI [PNT]
08:25		17-19	V 2	GOOD! DUNK by JASMIN, JULES [FB]
08:06	GOOD! 3PTR by RECIO, TREVOR	17-22	V 5	
07:35		19-22	V 3	GOOD! LAYUP by BARBER, MALEK [PNT]
05:59	GOOD! 3PTR by DAVIS, PARKER	19-25	V 6	
05:23	GOOD! LAYUP by MCKIM, CONNOR	19-27	V 8	
03:55	GOOD! 3PTR by MCKIM, CONNOR	19-30	V 11	
02:42		21-30	V 9	GOOD! LAYUP by JASMIN, JULES
02:21		23-30	V 7	GOOD! LAYUP by JASMIN, JULES [FB]
02:21		24-30	V 6	GOOD! FT by JASMIN, JULES [FB]
01:19		25-30	V 5	GOOD! FT by JACKSON, DE'ONDRE
01:07	GOOD! LAYUP by SUSEC, MATEJ	25-32	V 7	
00:41		27-32	V 5	GOOD! LAYUP by JASMIN, JULES
00:01		29-32	V 3	GOOD! LAYUP by JACKSON, DE'ONDRE [FB/PNT]

Rollins 32, Palm Beach Atl. 29

### Official Scoring/Possession Reference Chart Rollins vs Palm Beach Atl. Period 2 December 07, 2018 at Rubin Arena - West Palm Beach, Fla.



Period 2

Time	VISITORS: Rollins	Score	Margin	HOME: Palm Beach Atl.
19:48	GOOD! LAYUP by LOH, DANIEL	29-34	V 5	
19:15	GOOD! LAYUP by LOH, DANIEL	29-36	V 7	
18:48		32-36	V 4	GOOD! 3PTR by CARPINELLO, CASEY
16:49	GOOD! FT by ENECHIONYIA, CHU	32-37	V 5	
16:25	GOOD! 3PTR by MCKIM, CONNOR	32-40	V 8	
16:12		35-40	V 5	GOOD! 3PTR by WILSON, PAXTON
15:48	GOOD! FT by MCKIM, CONNOR	35-41	V 6	
15:48	GOOD! FT by MCKIM, CONNOR	35-42	V 7	
15:24		37-42	V 5	GOOD! LAYUP by MOEMEKA, ANDREW
14:25		39-42	V 3	GOOD! DUNK by WARTHEN, BAKARI
14:03	GOOD! 3PTR by RECIO, TREVOR	39-45	V 6	·
13:45	GOOD! 3PTR by ENECHIONYIA, CHU	39-48	V 9	
11:58		40-48	V 8	GOOD! FT by JASMIN, JULES
11:15	GOOD! 3PTR by CASTANEDA, ERIC	40-51	V 11	• ,
09:49		42-51	V 9	GOOD! LAYUP by STONES, MICHAEL
09:32		44-51	V 7	GOOD! DUNK by JASMIN, JULES [FB]
09:19		47-51	V 4	GOOD! 3PTR by WARTHEN, BAKARI
08:54	GOOD! LAYUP by BONNER, JAKOBI	47-53	V 6	
08:15	Cool in the state of the state	49-53	V 4	GOOD! LAYUP by WARTHEN, BAKARI
08:11	GOOD! LAYUP by MCKIM, CONNOR [FB/PNT]	49-55	V 4	COOD: EXTOR BY WARTHER, BARVAR
07:33	COOD: DATOT By MORAIN, CONTROL [1 B) 141]	52-55	V 3	GOOD! 3PTR by CARPINELLO, CASEY
07:00	GOOD! FT by LOH, DANIEL	52-56	V 4	OCCESSION TO STANK INVELEES, GAGET
06:50	GOOD! LAYUP by ODUNNA, SHELDON	52-58	V 4	
06:19	GOOD: EATOR BY ODONNA, GILLDON	54-58	V 4	GOOD! LAYUP by STONES, MICHAEL [FB]
05:53	COOD! HIMPED by LOH DANIE!		V 4	GOOD: EATOR BY STONES, MICHAEL [LB]
05:34	GOOD! JUMPER by LOH, DANIEL	54-60 57-60	V 3	GOOD! 3PTR by WARTHEN, BAKARI
			T	
05:07	COORIET by PONNER LAYOR	60-60		GOOD! 3PTR by CARPINELLO, CASEY
04:41	GOOD! FT by BONNER, JAKOB!	60-61	V 1 V 2	
04:41	GOOD! FT by BONNER, JAKOBI	60-62		
04:10	GOOD! FT by MCKIM, CONNOR	60-63	V 3	
04:10	GOOD! FT by MCKIM, CONNOR	60-64	V 4	
03:38	GOOD! FT by MCKIM, CONNOR	60-65	V 5	
03:38	GOOD! FT by MCKIM, CONNOR	60-66	V 6	OOODI HIMPED I. WARTHEN BAKARI
03:14		62-66	V 4	GOOD! JUMPER by WARTHEN, BAKARI
03:14	GOOD! FT by YENOR, HUTTON	62-67	V 5	
03:14	GOOD! FT by YENOR, HUTTON	62-68	V 6	
01:43	GOOD! 3PTR by ENECHIONYIA, CHU	62-71	V 9	O O O D LL AVAIR L. OTONEO MICHAEL
01:12		64-71	V 7	GOOD! LAYUP by STONES, MICHAEL
01:12		65-71	V 6	GOOD! FT by STONES, MICHAEL [FB]
01:02	GOOD! LAYUP by BONNER, JAKOBI	65-73	V 8	
00:53	GOOD! FT by ENECHIONYIA, CHU	65-74	V 9	
00:46		68-74	V 6	GOOD! 3PTR by CARPINELLO, CASEY
00:41	GOOD! FT by ENECHIONYIA, CHU	68-75	V 7	
00:41	GOOD! FT by ENECHIONYIA, CHU	68-76	V 8	
00:30		69-76	V 7	GOOD! FT by NEELY, ZAC
00:30		70-76	V 6	GOOD! FT by NEELY, ZAC
00:30	GOOD! FT by MCKIM, CONNOR	70-77	V 7	
00:30	GOOD! FT by MCKIM, CONNOR	70-78	V 8	
00:22		73-78	V 5	GOOD! 3PTR by CARPINELLO, CASEY
00:18		75-78	V 3	GOOD! LAYUP by JASMIN, JULES
00:18		76-78	V 2	GOOD! FT by JASMIN, JULES
00:09	GOOD! LAYUP by BONNER, JAKOBI	76-80	V 4	

Time	VISITORS: Rollins	Score	Margin	HOME: Palm Beach Atl.
00:00		79-80	V 1	GOOD! 3PTR by WARTHEN, BAKARI

Rollins 80, Palm Beach Atl. 79

# Official Substitutions Log Rollins vs Palm Beach Atl. Period 1 December 07, 2018 at Rubin Arena - West Palm Beach, Fla.



VISITORS: Rollins	Time	Score	HOME: Palm Beach Atl.
2 MCKIM,CONNOR			5 JACKSON, DE'ONDRE
4 ENECHIONYIA, CHU			11 STONES,MICHAEL
13 DAVIS,PARKER			0 CARPINELLO, CASEY
21 BONNER, JAKOBI			21 BARBER,MALEK
22 LOH, DANIEL	10.00		23 JASMIN, JULES
SUB OUT: 13 DAVIS,PARKER SUB IN: 0 YENOR,HUTTON	16:28 16:28	4-3	
SUB OUT: 22 LOH,DANIEL	16:28		
SUB IN: 20 RECIO,TREVOR	16:28		
SUB OUT: 4 ENECHIONYIA,CHU	16:28		
SUB IN: 15 CASTANEDA, ERIC	16:28		
	15:48	6-3	SUB OUT: CARPINELLO, CASEY
	15:48		SUB IN: MOEMEKA, ANDREW
	15:48		SUB OUT: JACKSON, DE'ONDRE
	15:48		SUB IN: WILSON, PAXTON
	15:48		SUB OUT: STONES,MICHAEL
	15:48		SUB IN: WARTHEN, BAKARI
	15:48		SUB OUT: BARBER,MALEK
	15:48		SUB IN: JOHNSON, MATTHEW
	15:48		SUB OUT: JASMIN, JULES
	15:48		SUB IN: NEELY,ZAC
	13:54	7-6	SUB OUT: NEELY,ZAC
	13:54		SUB IN: BARBER,MALEK
SUB OUT: 21 BONNER, JAKOBI	13:12	7-8	
SUB IN: 10 ODUNNA, SHELDON	13:12		
	11:47	10-10	SUB OUT: MOEMEKA, ANDREW
	11:47		SUB IN: CARPINELLO, CASEY
	11:47		SUB OUT: JOHNSON, MATTHEW
	11:47		SUB IN: JACKSON, DE'ONDRE
	11:47		SUB OUT: WILSON,PAXTON
	11:47		SUB IN: JASMIN, JULES
	11:47		SUB OUT: WARTHEN,BAKARI
	11:47		SUB IN: STONES,MICHAEL
SUB OUT: 0 YENOR, HUTTON	11:47		
SUB IN: 23 ADMIRE,BLAKE	11:47		
SUB OUT: 2 MCKIM, CONNOR	11:47		
SUB IN: 13 DAVIS,PARKER	11:47		
	09:00	19-13	SUB OUT: STONES,MICHAEL
	09:00		SUB IN: JOHNSON, MATTHEW
	09:00		SUB OUT: JACKSON, DE'ONDRE
	09:00	00.40	SUB IN: WARTHEN, BAKARI
	07:20	22-19	SUB OUT: CARPINELLO, CASEY
	07:20 07:20		SUB IN: MOEMEKA,ANDREW SUB OUT: BARBER,MALEK
	07:20		SUB IN: WILSON, PAXTON
	07:20		SUB OUT: JASMIN, JULES
	07:20		SUB IN: EDWARDS.CALEB
SUB OUT: 10 ODUNNA, SHELDON	07:20		OOD IIV. EDWANDO, CALED
SUB IN: 2 MCKIM, CONNOR	07:20		
SUB OUT: 15 CASTANEDA, ERIC	07:20		
SUB IN: 4 ENECHIONYIA, CHU	07:20		
SUB OUT: 20 RECIO,TREVOR	07:20		
SUB IN: 21 BONNER, JAKOBI	07:20		
SUB OUT: 23 ADMIRE,BLAKE	07:20		
SUB IN: 22 LOH, DANIEL	07:20		
·	05:23	27-19	SUB OUT: EDWARDS, CALEB
	05:23		SUB IN: BARBER,MALEK
SUB OUT: 13 DAVIS,PARKER	05:23		
SUB IN: 15 CASTANEDA, ERIC	05:23		
	04:08	27-19	SUB OUT: WILSON, PAXTON
	04:08		SUB IN: CARPINELLO, CASEY
	03:01	30-19	SUB OUT: MOEMEKA, ANDREW
	03:01		SUB IN: JACKSON, DE'ONDRE
	03:01		SUB OUT: JOHNSON, MATTHEW
	03:01		SUB IN: STONES,MICHAEL
	03:01		SUB OUT: WARTHEN,BAKARI
	03:01		SUB IN: JASMIN, JULES
SUB OUT: 22 LOH,DANIEL	03:01		
SUB IN: 20 RECIO,TREVOR	03:01		
SUB OUT: 4 ENECHIONYIA, CHU	02:21	30-23	
SUB IN: 0 YENOR, HUTTON	02:21		
SUB OUT: 20 RECIO,TREVOR	02:21		
SUB IN: 10 ODUNNA, SHELDON	02:21		
SUB OUT: 21 BONNER, JAKOBI	02:21		
SUB IN: 34 SUSEC, MATEJ	02:21		

Rollins 32, Palm Beach Atl. 29

# Official Substitutions Log Rollins vs Palm Beach Atl. Period 2 December 07, 2018 at Rubin Arena - West Palm Beach, Fla.



VISITORS: Rollins	Time	Score	HOME: Palm Beach Atl.
2 MCKIM,CONNOR			5 JACKSON, DE'ONDRE
4 ENECHIONYIA, CHU			11 STONES,MICHAEL
13 DAVIS,PARKER			0 CARPINELLO, CASEY
21 BONNER, JAKOBI			21 BARBER,MALEK
22 LOH,DANIEL			23 JASMIN, JULES
	17:32	36-32	SUB OUT: BARBER,MALEK
	17:32		SUB IN: NEELY,ZAC
	16:49	37-32	SUB OUT: CARPINELLO, CASEY
	16:49		SUB IN: JOHNSON, MATTHEW
	16:49		SUB OUT: JACKSON, DE'ONDRE
	16:49		SUB IN: WILSON, PAXTON
	16:49		SUB OUT: STONES,MICHAEL
	16:49		SUB IN: WARTHEN, BAKARI
	15:48	40-35	SUB OUT: JASMIN, JULES
	15:48		SUB IN: MOEMEKA, ANDREW
SUB OUT: 13 DAVIS,PARKER	15:48		
SUB IN: 10 ODUNNA, SHELDON	15:48		
SUB OUT: 21 BONNER, JAKOBI	15:48		
SUB IN: 15 CASTANEDA, ERIC	15:48		
SUB OUT: 22 LOH, DANIEL	15:48		
SUB IN: 20 RECIO, TREVOR	15:48		
	12:37	48-39	SUB OUT: MOEMEKA, ANDREW
	12:37		SUB IN: CARPINELLO, CASEY
	12:37		SUB OUT: JOHNSON, MATTHEW
	12:37		SUB IN: STONES,MICHAEL
	12:37		SUB OUT: WILSON, PAXTON
	12:37		SUB IN: JASMIN, JULES
	12:37		SUB OUT: WARTHEN, BAKARI
	12:37		SUB IN: JACKSON, DE'ONDRE
	12:37		SUB OUT: NEELY,ZAC
	12:37		SUB IN: BARBER,MALEK
SUB OUT: 4 ENECHIONYIA,CHU	11:58	48-39	
SUB IN: 22 LOH, DANIEL	11:58		
SUB OUT: 20 RECIO,TREVOR	11:58		
SUB IN: 21 BONNER, JAKOBI	11:58		
	10:40	51-40	SUB OUT: JACKSON, DE'ONDRE
	10:40		SUB IN: WARTHEN, BAKARI
SUB OUT: 2 MCKIM, CONNOR	08:01	55-49	
SUB IN: 13 DAVIS,PARKER	08:01		
	04:41	60-60	SUB OUT: STONES,MICHAEL
	04:41		SUB IN: JOHNSON, MATTHEW
	04:41		SUB OUT: WARTHEN BAKARI
	04:41		SUB IN: JACKSON, DE'ONDRE
	04:41		SUB OUT: CARPINELLO, CASEY
	04:41		SUB IN: NEELY,ZAC
SUB OUT: 10 ODUNNA, SHELDON	04:41		,
SUB IN: 4 ENECHIONYIA, CHU	04:41		
SUB OUT: 22 LOH, DANIEL	04:41		
SUB IN: 20 RECIO.TREVOR	04:41		
SUB OUT: 13 DAVIS,PARKER	04:41		
SUB IN: 0 YENOR, HUTTON	04:41		
SUB OUT: 21 BONNER, JAKOBI	04:41		
SUB IN: 2 MCKIM, CONNOR	04:41		
OOB IIV. 2 MORINI, OO WOOR	04:10	64-60	SUB OUT: BARBER,MALEK
	04:10	64-60	SUB IN: WARTHEN,BAKARI
	03:38	64-60	SUB OUT: JOHNSON,MATTHEW
		04-00	SUB IN: CARPINELLO.CASEY
	03:38		
	03:38		SUB OUT: JACKSON, DE'ONDRE
	03:38		SUB IN: STONES, MICHAEL
	03:38		SUB OUT: NEELY,ZAC
OUR OUT, OR REGIO TOP (CD	03:38	74.04	SUB IN: BARBER,MALEK
SUB OUT: 20 RECIO,TREVOR	01:12	71-64	
SUB IN: 21 BONNER, JAKOBI	01:12		
SUB OUT: 0 YENOR, HUTTON	01:12		
SUB IN: 22 LOH, DANIEL	01:12	70.05	2.12
	00:53	73-65	SUB OUT: BARBER,MALEK
	00:53		SUB IN: NEELY,ZAC
SUB OUT: 22 LOH,DANIEL	00:30	76-69	
SUB IN: 13 DAVIS,PARKER	00:30		
	00:30		SUB OUT: NEELY,ZAC
	00:30		SUB IN: JOHNSON, MATTHEW
	00:30		SUB OUT: JOHNSON, MATTHEW
	00:30		SUB IN: NEELY,ZAC
SUB OUT: 13 DAVIS,PARKER	00:30		·

VISITORS: Rollins	Time	Score	HOME: Palm Beach Atl.
	00:18	78-75	SUB OUT: NEELY,ZAC
	00:18		SUB IN: JOHNSON, MATTHEW
SUB OUT: 22 LOH, DANIEL	00:18		
SUB IN: 13 DAVIS,PARKER	00:18		
	00:00	80-76	SUB OUT: JOHNSON, MATTHEW
	00:00		SUB IN: NEELY,ZAC

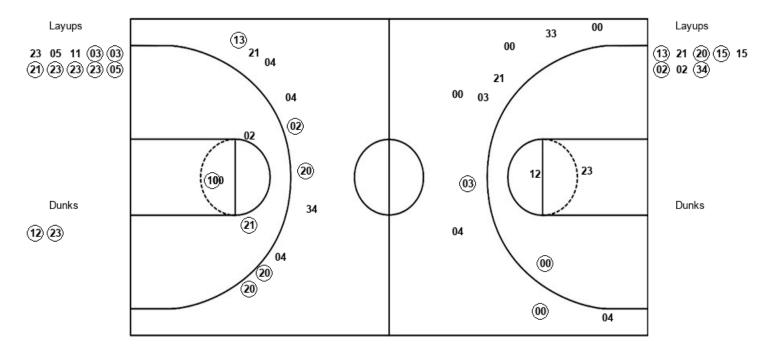
Rollins 80, Palm Beach Atl. 79

### **Official Shot Chart** Rollins vs Palm Beach Atl. PERIOD 1 Shots December 07, 2018 at Rubin Arena - West Palm Beach, Fla.



#### Palm Beach Atl.

#### **Rollins**



PBA : Period 1	Made	Att	Pct
Layups	7	10	70.0
Dunks	2	2	100.0
2PT Field Goals	10	15	66.7
3PT Field Goals	2	10	20.0
Total Field Goals	12	25	48.0

RCM : Period 1	Made	Att	Pct
Layups	5	8	62.5
Dunks	0	0	0
2PT Field Goals	7	12	58.3
3PT Field Goals	5	10	50.0
Total Field Goals	12	22	54.5

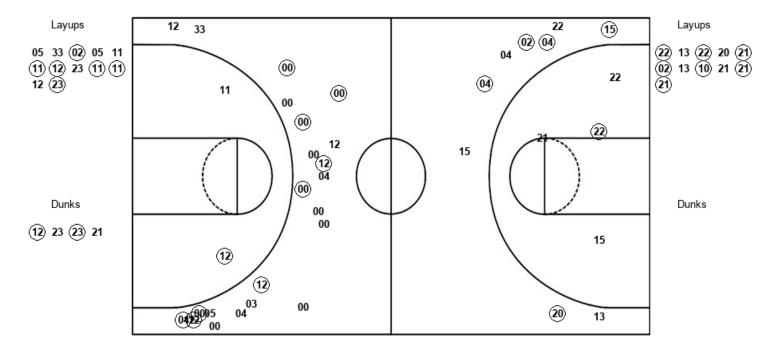
#### Official Shot Chart Rollins vs Palm Beach Atl. PERIOD 2 Shots

December 07, 2018 at Rubin Arena - West Palm Beach, Fla.



#### Palm Beach Atl.

#### **Rollins**

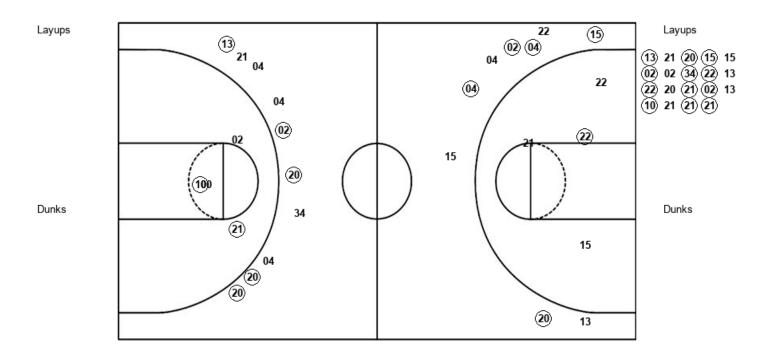


PBA : Period 2	Made	Att	Pct
Layups	6	12	50.0
Dunks	2	4	50.0
2PT Field Goals	9	19	47.4
3PT Field Goals	9	22	40.9
Total Field Goals	18	41	43.9

RCM : Period 2	Made	Att	Pct
Layups	7	11	63.6
Dunks	0	0	0
2PT Field Goals	8	15	53.3
3PT Field Goals	5	9	55.6
Total Field Goals	13	24	54.2

## Official Shot Chart Rollins vs Palm Beach Atl. Rollins Team Shots December 07, 2018 at Rubin Arena - West Palm Beach, Fla.



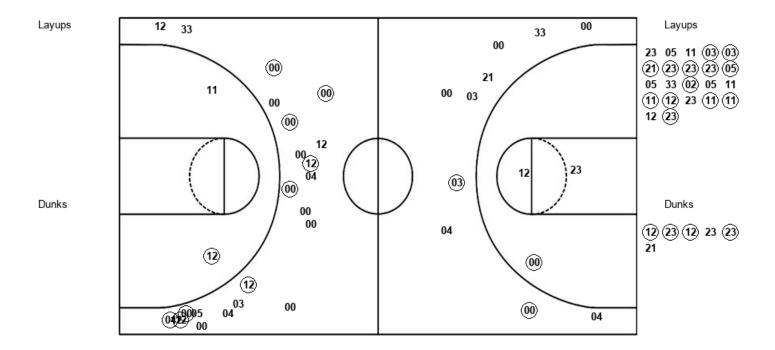


RCM : Period 1	Made	Att	Pct
Layups	5	8	62.5
Dunks	0	0	0
2PT Field Goals	7	12	58.3
3PT Field Goals	5	10	50.0
Total Field Goals	12	22	54.5

RCM : Period 2	Made	Att	Pct
Layups	7	11	63.6
Dunks	0	0	0
2PT Field Goals	8	15	53.3
3PT Field Goals	5	9	55.6
Total Field Goals	13	24	54.2

## Official Shot Chart Rollins vs Palm Beach Atl. Palm Beach Atl. Team Shots December 07, 2018 at Rubin Arena - West Palm Beach, Fla.





PBA : Period 1	Made	Att	Pct
Layups	7	10	70.0
Dunks	2	2	100.0
2PT Field Goals	10	15	66.7
3PT Field Goals	2	10	20.0
Total Field Goals	12	25	48.0

PBA : Period 2	Made	Att	Pct
Layups	6	12	50.0
Dunks	2	4	50.0
2PT Field Goals	9	19	47.4
3PT Field Goals	9	22	40.9
Total Field Goals	18	41	43.9