

January 13, 2018 • Lubbock, TX (United Supermarkets Arena)

FINAL STATISTICS

Official Basketball Box Score -- Game Totals -- Final Statistics No. 2 West Virginia vs Texas Tech 1/13/2018 1:05 p.m. at Lubbock, TX (United Supermarkets Arena)



No. 2 West Virginia 71 - 15-2 (4-1 B12)

| No. 2 | No. 2 West Virginia 71 - 15-2 (4-1 B12) | | | | | | | | | | | | | | |
|-----------------------|---|--|----------|--------|-----------------------|-------------------------|--------|----------------------|----|----|----------------------|------|----------------------|------|----------|
| | - | . , | Total | 3-Ptr | | Re | eboun | lds | _ | | _ | | | | |
| | Player | | FG-FGA | FG-FGA | FT-FTA | Off | Def | Tot | PF | ΤP | A | ТО | Blk | Stl | Min |
| 02 | CARTER, JEVON | ç | 10-22 | 5-9 | 3-4 | 0 | 3 | 3 | 4 | 28 | 2 | 3 | 0 | 3 | 39 |
| 04 | MILES JR., DAXTER | ç | J 1-7 | 1-6 | 2-2 | 1 | 0 | 1 | 5 | 5 | 5 | 3 | 0 | 1 | 32 |
| 15 | WEST,LAMONT | | 1-4 | 1-3 | 0-0 | 1 | 3 | 4 | 3 | 3 | 0 | 2 | 0 | 0 | 27 |
| 21 | HARRIS, WESLEY | | 2-3 | 2-3 | 2-2 | 0 | 0 | 0 | 4 | 8 | 0 | 1 | 1 | 1 | 16 |
| 50 | KONATE,SAGABA | | 2-6 | 0-0 | 3-4 | 4 | 7 | 11 | 4 | 7 | 1 | 1 | 0 | 0 | 23 |
| 03 | BOLDEN, JAMES | | 0-1 | 0-1 | 0-0 | 1 | 0 | 1 | 3 | 0 | 0 | 0 | 0 | 0 | 4 |
| 13 | ALLEN, TEDDY | | 0-1 | 0-0 | 0-0 | 0 | 0 | 0 | 0 | 0 | 0 | 0 | 0 | 0 | 5 |
| 14 | HARLER, CHASE | | 0-1 | 0-1 | 0-0 | 0 | 0 | 0 | 0 | 0 | 1 | 0 | 0 | 0 | 4 |
| 23 | AHMAD,ESA | | 6-12 | 2-5 | 4-7 | 2 | 4 | 6 | 2 | 18 | 1 | 1 | 0 | 0 | 34 |
| 25 | BENDER, MACIEJ | | 1-2 | 0-0 | 0-0 | 1 | 0 | 1 | 1 | 2 | 0 | 1 | 0 | 0 | 5 |
| 31 | ROUTT,LOGAN | | 0-0 | 0-0 | 0-0 | 0 | 1 | 1 | 1 | 0 | 0 | 0 | 0 | 0 | 11 |
| | TEAM | | | | | 2 | 1 | 3 | 0 | | | 1 | | | |
| | TOTALS | | 23-59 | 11-28 | 14-19 | 12 | 19 | 31 | 27 | 71 | 10 | 13 | 1 | 5 | 200 |
| | | | | | | | | | | | De | adba | ll Re | bour | nds: 6,0 |
| FG % 3FG % FT % | 1st Half: 6 1st Half: 1st Half: | 14-32 43. 7-15 46. 3-5 60. | 7% 2nd I | lalf: | 9-27 4-13 11-14 | 33.3% 30.8% 78.6% | , D | Game Game Game | : | 11 | 3-59 1-28 1-19 | | 39.0 39.3 73.7 | % | |

Texas Tech 72 - 15-2 (4-1 B12)

| | ζ , | | Total | 3-Ptr | | R | ebour | nds | | | | | | | |
|-----------------------|---------------------|----------------------|----------|--------|-----------------------|-------------------------|-------|----------------------|----|------------------|-----|-------|----------------------|-------|----------|
| ## | Player | | FG-FGA | FG-FGA | FT-FTA | Off | Def | Tot | PF | ΤP | Α | ТΟ | Blk | Stl | Min |
| 02 | SMITH, ZHAIRE | g | 3-7 | 0-1 | 3-5 | 3 | 5 | 8 | 1 | 9 | 2 | 1 | 2 | 2 | 31 |
| 05 | GRAY, JUST IN | g | 2-3 | 0-1 | 2-2 | 0 | 1 | 1 | 2 | 6 | 0 | 0 | 1 | 0 | 17 |
| 10 | ST EVENSON, NIEM | g | 0-3 | 0-2 | 6-6 | 0 | 3 | 3 | 1 | 6 | 2 | 1 | 0 | 0 | 21 |
| 12 | EVANS,KEENAN | g | 6-10 | 0-2 | 8-9 | 0 | 5 | 5 | 4 | 20 | 2 | 4 | 0 | 0 | 26 |
| 32 | ODIASE,NORENSE | С | 2-3 | 0-0 | 1-2 | 0 | 4 | 4 | 4 | 5 | 1 | 1 | 1 | 0 | 24 |
| 00 | HAMILT ON IV, TOMMY | | 1-5 | 0-1 | 0-0 | 1 | 1 | 2 | 1 | 2 | 0 | 2 | 0 | 0 | 15 |
| 01 | FRANCIS, BRANDONE | | 5-6 | 3-4 | 4-4 | 0 | 2 | 2 | 3 | 17 | 0 | 2 | 0 | 1 | 26 |
| 03 | WEBSTER, JOSH | | 0-0 | 0-0 | 0-0 | 0 | 0 | 0 | 0 | 0 | 0 | 0 | 0 | 0 | 6 |
| 23 | CULVER, JARRET T | | 2-4 | 0-1 | 0-0 | 0 | 1 | 1 | 2 | 4 | 1 | 0 | 0 | 0 | 20 |
| 25 | MORETTI, DAVIDE | | 1-3 | 1-3 | 0-0 | 0 | 0 | 0 | 1 | 3 | 1 | 1 | 0 | 0 | 14 |
| | TEAM | | | | | 0 | 1 | 1 | 0 | | | 1 | | | |
| | TOTALS | | 22-44 | 4-15 | 24-28 | 4 | 23 | 27 | 19 | 72 | 9 | 13 | 4 | 3 | 200 |
| | | | | | | | | | | | D | eadba | all Re | eboui | nds: 3,0 |
| FG % 3FG % FT % | 5 1st Half: 1-7 1 | 0.0% 4.3% 0.0% | 6 2nd Ha | alf: | 14-24 3-8 10-14 | 58.3% 37.5% 71.4% |) | Game Game Game | | 22- 4- 24- | -15 | | 50.0 26.7 85.7 | 7% | |

Officials: Gerry Pollard, Rick Crawford, Darron George Technical Fouls: No. 2 West Virginia- None. Texas Tech- None. Attendance: 15098

| Score by periods | 1st | 2nd | Total |
|---------------------|-----|-----|-------|
| No. 2 West Virginia | 38 | 33 | 71 |
| Texas Tech | 31 | 41 | 72 |

Last FG - WVU 2nd-00:01, TTU 2nd-00:39.

Largest lead - No. 2 West Virginia by 11 2nd-12:58; Texas Tech by 6 2nd-00:15

WVU led for 29:25. TTU led for 7:00. Game was tied for 3:35.

| | In | Off | 2nd | Fast | |
|--------|-------|-----|--------|-------|-------|
| Points | Paint | T/O | Chance | Break | Bench |
| WVU | 14 | 18 | 18 | 0 | 20 |
| TTU | 28 | 13 | 18 | 8 | 26 |

Score tied - 7 times; Lead changed - 11 times



No. 2 West Virginia 38 • 15-2 (4-1 B12)

| 110. 2 | No. 2 West Virginia 38 • 15-2 (4-1 B12) | | | | | | | | | | | | | | |
|--|--|-------------|---|--|---|--|---|---|---|--|--|---|--|--|---|
| ## | Player | ĺ | Total FG-FGA | 3-Ptr FG-FGA | FT-FTA | Re Off | boun Def | ds Tot | PF | ΤP | А | то | Blk | S#I | Min |
| 02 | CARTER, JEVON | g | <u>5-11</u> | 4-6 | 1-2 | 0 | 3 | 3 | 1 | 15 | 0 | 0 | 0 | 2 | 20 |
| 04 | MILES JR., DAXTER | g | 1-5 | 1-5 | 2-2 | 1 | 0 | 1 | 2 | 5 | 4 | 0 | 0 | 1 | 15 |
| 15 | WEST,LAMONT | f | 1-2 | 1-1 | 0-0 | 1 | 2 | 3 | 2 | 3 | 0 | 2 | 0 | 0 | 17 |
| 21 | HARRIS, WESLEY | f | 0-0 | 0-0 | 0-0 | 0 | 0 | 0 | 2 | 0 | 0 | 1 | 0 | 1 | 2 |
| 50 | KONATE, SAGABA | f | 2-4 | 0-0 | 0-0 | 1 | 1 | 2 | 2 | 4 | 1 | 1 | 0 | 0 | 7 |
| 03 | BOLDEN, JAMES | | 0-0 | 0-0 | 0-0 | 0 | 0 | 0 | 3 | 0 | 0 | 0 | 0 | 0 | 2 |
| 13 | ALLEN, TEDDY | | 0-1 | 0-0 | 0-0 | 0 | 0 | 0 | 0 | 0 | 0 | 0 | 0 | 0 | 5 |
| 14 | HARLER,CHASE | | 0-0 | 0-0 | 0-0 | 0 | 0 | 0 | 0 | 0 | 1 | 0 | 0 | 0 | 3 |
| 23 | AHMAD,ESA | | 4-7 | 1-3 | 0-1 | 1 | 2 | 3 | 1 | 9 | 1 | 0 | 0 | 0 | 16 |
| 25 | BENDER,MACIEJ | | 1-2 | 0-0 | 0-0 | 1 | 0 | 1 | 1 | 2 | 0 | 1 | 0 | 0 | 5 |
| 31 | ROUT T, LOGAN | | 0-0 | 0-0 | 0-0 | 0 | 1 | 1 | 0 | 0 | 0 | 0 | 0 | 0 | 8 |
| | TEAM | | | | | 1 | 0 | 1 | 0 | | | 1 | | | |
| | Totals | | 14-32 | 7-15 | 3-5 | 6 | 9 | 15 | 14 | 38 | 7 | 6 | 0 | 4 | 100 |
| FG % | Half: | 14- | | 43.8% | | | | | | | - | | | - | |
| 3FG % FT % | Half: Half: | | -15 3-5 | 46.7% 60.0% | - | | | | | | | | | | |
| Texas Tech 31 • 15-2 (4-1 B12) | | | | | | | | | | | | | | | |
| Texa | s Tech 31 • 15-2 (4-1 B12) | | | | 0 | | | | | | | | | | |
| | ζ <i>γ</i> | 1 | Total | 3-Ptr | | | boun | | | тр | • | то | יווס | C# | Min |
| ## | Player | ~ | FG-FGA | 3-Ptr FG-FGA | FT-FTA | Off | Def | Tot | PF | TP | | | Blk_1 | | Min |
| ## 02 | Player SMITH,ZHAIRE | g | FG-FGA 2-4 | 3-Ptr FG-FGA 0-1 | FT-FTA 1-1 | Off 2 | Def 2 | Tot 4 | 0 | 5 | 1 | 1 | 1 | 1 | 16 |
| ## 02 05 | Player SMITH,ZHAIRE GRAY,JUSTIN | g | FG-FGA 2-4 2-2 | 3-Ptr FG-FGA 0-1 0-0 | FT-FTA 1-1 0-0 | Off 2 0 | Def 2 1 | Tot 4 1 | 0 2 | 5 4 | 1 0 | 1 0 | 1 0 | 1 0 | 16 9 |
| ## 02 05 10 | Player SMITH,ZHAIRE GRAY,JUSTIN STEVENSON,NIEM | g g | FG-FGA 2-4 2-2 0-2 | 3-Ptr FG-FGA 0-1 0-0 0-1 | FT-FTA 1-1 0-0 4-4 | Off 2 0 0 | Def 2 1 2 | Tot 4 1 2 | 0 2 1 | 5 4 4 | 1 0 1 | 1 0 1 | 1 0 0 | 1 0 0 | 16 9 12 |
| ## 02 05 10 12 | Player SMIT H,ZHAIRE GRAY,JUST IN ST EVENSON,NIEM EVANS,KEENAN | g g g | FG-FGA 2-4 2-2 0-2 2-4 | 3-Ptr FG-FGA 0-1 0-0 0-1 0-1 | FT-FTA 1-1 0-0 4-4 5-5 | Off 2 0 0 0 | Def 2 1 2 4 | Tot 4 1 2 4 | 0 2 1 2 | 5 4 4 9 | 1 0 1 0 | 1 0 1 2 | 1 0 0 | 1 0 0 | 16 9 12 12 |
| ## 02 05 10 12 32 | Player SMITH,ZHAIRE GRAY,JUSTIN STEVENSON,NIEM EVANS,KEENAN ODIASE,NORENSE | g g | FG-FGA 2-4 2-2 0-2 2-4 0-0 | 3-Ptr FG-FGA 0-1 0-0 0-1 0-1 0-1 0-0 | FT-FTA 1-1 0-0 4-4 5-5 0-0 | Off 2 0 0 0 0 | Def 2 1 2 4 4 | Tot 4 1 2 4 1 | 0 2 1 2 1 | 5 4 4 9 0 | 1 0 1 0 1 | 1 0 1 2 1 | 1 0 0 0 1 | 1 0 0 0 | 16 9 12 12 9 |
| ## 02 05 10 12 32 00 | Player SMIT H,ZHAIRE GRAY,JUST IN ST EVENSON,NIEM EVANS,KEENAN ODIASE,NORENSE HAMILT ON IV,T OMMY | g g g | FG-FGA 2-4 0-2 2-4 0-0 1-4 | 3-Ptr FG-FGA 0-1 0-0 0-1 0-1 0-0 0-0 | FT-FTA 1-1 0-0 4-4 5-5 0-0 0-0 | Off 2 0 0 0 0 0 1 | Def 2 1 2 4 1 1 1 | Tot 4 1 2 4 1 2 2 | 0 2 1 2 1 1 | 5 4 9 0 2 | 1 0 1 0 1 0 | 1 0 1 2 1 1 | 1 0 0 1 0 | 1 0 0 0 0 | 16 9 12 12 9 11 |
| ## 02 05 10 12 32 00 01 | Player SMITH,ZHAIRE GRAY,JUSTIN STEVENSON,NIEM EVANS,KEENAN ODIASE,NORENSE HAMILTON IV,TOMMY FRANCIS,BRANDONE | g g g | FG-FGA 2-4 0-2 2-4 0-0 1-4 1-2 | 3-Ptr FG-FGA 0-1 0-0 0-1 0-1 0-0 0-1 1-2 | FT-FTA 1-1 0-0 4-4 5-5 0-0 0-0 4-4 | Off 2 0 0 0 0 0 1 1 0 | Def 2 1 2 4 1 1 1 1 | Tot 4 1 2 4 1 2 2 1 | 0 2 1 2 1 1 1 | 5 4 9 0 2 7 | 1 0 1 0 1 0 0 | 1 0 1 2 1 1 2 | 1 0 0 1 0 0 | 1 0 0 0 0 0 0 | 16 9 12 12 9 11 |
| ## 02 05 10 12 32 00 01 03 | Player SMITH,ZHAIRE GRAY,JUSTIN STEVENSON,NIEM EVANS,KEENAN ODIASE,NORENSE HAMILTON IV,TOMMY FRANCIS,BRANDONE WEBSTER,JOSH | g g g | FG-FGA 2-4 0-2 2-4 0-0 1-4 1-2 0-0 | 3-Ptr FG-FGA 0-1 0-0 0-1 0-1 0-0 0-1 1-2 0-0 | FT-FTA 1-1 0-0 4-4 5-5 0-0 0-0 0-0 0-0 4-4 0-0 0-0 0-0 0-0 0-0 0-0 0-0 | Off 2 0 0 0 0 1 0 0 0 | Def 2 1 2 4 1 1 1 1 1 0 | Tot 4 1 2 4 1 2 1 2 1 0 | 0 2 1 2 1 1 1 1 0 | 5 4 9 0 2 7 0 | 1 0 1 0 1 0 0 0 | 1 0 1 2 1 1 2 0 | 1 0 0 1 0 0 0 0 | 1 0 0 0 0 0 0 0 | 16 9 12 12 9 11 11 5 |
| ## 02 05 10 12 32 00 01 03 23 | Player SMITH,ZHAIRE GRAY,JUSTIN STEVENSON,NIEM EVANS,KEENAN ODIASE,NORENSE HAMILTON IV,TOMMY FRANCIS,BRANDONE WEBSTER,JOSH CULVER,JARRETT | g g g | FG-FGA 2-4 0-2 2-4 0-0 1-4 0-0 0-10 0-2 | 3-Ptr FG-FGA 0-1 0-1 0-1 0-1 0-0 0-1 1-2 0-0 0-1 | FT-FTA 1-1 0-0 4-4 5-55 0-0 4-4 0-0 4-4 0-0 4-4 0-0 0-0 0-0 0-0 0-0 0-0 0-0 0-0 | Off 2 0 0 0 0 1 0 0 0 0 0 | Def 2 1 2 4 1 1 1 1 0 0 1 | Tot 4 1 2 4 1 2 1 2 1 0 1 | 0 2 1 2 1 1 1 0 1 | 5 4 9 0 2 7 0 0 | 1 0 1 0 0 0 0 0 | 1 0 1 2 1 1 2 0 0 0 | 1 0 0 1 0 0 0 0 0 | 1 0 0 0 0 0 0 0 0 0 | 16 9 12 12 9 11 11 5 9 |
| ## 02 05 10 12 32 00 01 03 | Player SMIT H,ZHAIRE GRAY,JUST IN ST EVENSON,NIEM EVANS,KEENAN ODIASE,NORENSE HAMILT ON IV,T OMMY FRANCIS,BRANDONE WEBST ER,JOSH CULVER,JARRET T MORETT I,DAVIDE | g g g | FG-FGA 2-4 0-2 2-4 0-0 1-4 1-2 0-0 | 3-Ptr FG-FGA 0-1 0-0 0-1 0-1 0-0 0-1 1-2 0-0 | FT-FTA 1-1 0-0 4-4 5-5 0-0 0-0 0-0 0-0 4-4 0-0 0-0 0-0 0-0 0-0 0-0 0-0 | Off 2 0 0 0 0 1 0 0 0 0 0 0 | Def 2 1 2 4 1 1 1 1 0 1 1 0 1 0 | Tot 4 1 2 4 1 2 1 2 1 0 0 1 0 | 0 2 1 2 1 1 1 0 1 1 | 5 4 9 0 2 7 0 | 1 0 1 0 1 0 0 0 | 1 0 1 2 1 1 2 0 0 0 1 | 1 0 0 1 0 0 0 0 | 1 0 0 0 0 0 0 0 | 16 9 12 12 9 11 11 5 |
| ## 02 05 10 12 32 00 01 03 23 | Player SMITH,ZHAIRE GRAY,JUSTIN STEVENSON,NIEM EVANS,KEENAN ODIASE,NORENSE HAMILTON IV,TOMMY FRANCIS,BRANDONE WEBSTER,JOSH CULVER,JARRETT | g g g | FG-FGA 2-4 0-2 2-4 0-0 1-4 0-0 0-10 0-2 | 3-Ptr FG-FGA 0-1 0-1 0-1 0-1 0-0 0-1 1-2 0-0 0-1 | FT-FTA 1-1 0-0 4-4 5-55 0-0 4-4 0-0 4-4 0-0 4-4 0-0 0-0 0-0 0-0 0-0 0-0 0-0 0-0 | Off 2 0 0 0 0 1 0 0 0 0 0 | Def 2 1 2 4 1 1 1 1 0 0 1 | Tot 4 1 2 4 1 2 1 2 1 0 1 | 0 2 1 2 1 1 1 0 1 | 5 4 9 0 2 7 0 0 | 1 0 1 0 0 0 0 0 | 1 0 1 2 1 1 2 0 0 0 | 1 0 0 1 0 0 0 0 0 | 1 0 0 0 0 0 0 0 0 0 | 16 9 12 12 9 11 11 5 9 |
| ## 02 05 10 12 32 00 01 03 23 | Player SMITH,ZHAIRE GRAY,JUSTIN STEVENSON,NIEM EVANS,KEENAN ODIASE,NORENSE HAMILTON IV,TOMMY FRANCIS,BRANDONE WEBSTER,JOSH CULVER,JARRETT MORETTI,DAVIDE TEAM | g g g | FG-FGA 2-4 0-2 2-4 0-0 1-4 0-0 0-2 0-0 0-2 0-0 0-2 0-0 0-2 0-0 0-2 0-3 0-4 0-5 0-6 0-7 0-8 8-20 | 3-Ptr FG-FGA 0-1 0-0 0-1 0-1 0-0 0-1 1-2 0-0 0-1 0-1 0-0 | FT-FTA 1-1 0-0 4-4 5-5 0-0 4-4 0-0 0-0 0-0 0-0 0-0 0-0 0-0 0-0 0-0 0-1 0-0 <t< td=""><td>Off 2 0 0 0 0 1 0 0 0 0 0 0 0</td><td>Def 2 1 2 4 1 1 1 0 1 0 0 0 0</td><td>Tot 4 1 2 4 1 2 1 2 1 0 1 0 1 0 0 0</td><td>0 2 1 2 1 1 1 0 1 1 0</td><td>5 4 9 0 2 7 0 0 0 0</td><td>1 0 1 0 0 0 0 0 0 0</td><td>1 0 1 2 1 1 2 0 0 0 1 1 1</td><td>1 0 0 1 0 0 0 0 0 0</td><td>1 0 0 0 0 0 0 0 0 0</td><td>16 9 12 12 9 11 11 5 9 6</td></t<> | Off 2 0 0 0 0 1 0 0 0 0 0 0 0 | Def 2 1 2 4 1 1 1 0 1 0 0 0 0 | Tot 4 1 2 4 1 2 1 2 1 0 1 0 1 0 0 0 | 0 2 1 2 1 1 1 0 1 1 0 | 5 4 9 0 2 7 0 0 0 0 | 1 0 1 0 0 0 0 0 0 0 | 1 0 1 2 1 1 2 0 0 0 1 1 1 | 1 0 0 1 0 0 0 0 0 0 | 1 0 0 0 0 0 0 0 0 0 | 16 9 12 12 9 11 11 5 9 6 |
| ## 02 05 10 12 32 00 01 03 23 25 | Player SMIT H,ZHAIRE GRAY,JUST IN ST EVENSON,NIEM EVANS,KEENAN ODIASE,NORENSE HAMILT ON IV,T OMMY FRANCIS,BRANDONE WEBST ER,JOSH CULVER,JARRET T MORETT I,DAVIDE TEAM Totals | g g c | FG-FGA 2-4 2-2 0-2 2-4 0-0 1-4 1-2 0-0 0-2 0-0 8-20 | 3-Ptr FG-FGA 0-1 0-0 0-1 0-1 0-1 1-2 0-0 0-1 0-1 0-0 1-7 | FT-FTA 1-1 0-0 4-4 5-5 0-0 0-0 0-0 0-0 0-0 4-4 0-0 0-0 4-4 0-0 4-4 0-0 4-4 0-0 14-14 % | Off 2 0 0 0 0 1 0 0 0 0 0 0 0 | Def 2 1 2 4 1 1 1 0 1 0 0 0 0 | Tot 4 1 2 4 1 2 1 2 1 0 1 0 1 0 0 0 | 0 2 1 2 1 1 1 0 1 1 0 | 5 4 9 0 2 7 0 0 0 | 1 0 1 0 0 0 0 0 0 0 | 1 0 1 2 1 1 2 0 0 0 1 1 1 | 1 0 0 1 0 0 0 0 0 0 | 1 0 0 0 0 0 0 0 0 0 | 16 9 12 9 11 11 5 9 6 |

Officials: Gerry Pollard, Rick Crawford, Darron George Technical Fouls: No. 2 West Virginia- None. Texas Tech- None.

| Score by periods | 1st | 2nd | Total |
|---------------------|-----|-----|-------|
| No. 2 West Virginia | 38 | 33 | 71 |
| Texas Tech | 31 | 41 | 72 |

| | In | Off | 2nd | Fast | |
|--------|-------|-----|--------|-------|-------|
| Points | Paint | T/O | Chance | Break | Bench |
| WVU | 10 | 15 | 11 | 0 | 11 |
| TTU | 12 | 7 | 4 | 6 | 9 |

Last FG - WVU 1st-00:08, TTU 1st-03:46.

WVU led for 15:30. TTU led for 2:34. Game was tied for 1:56.

Score tied - 3 times Lead changed - 8 times

No. 2 West Virginia vs Texas Tech 1/13/2018; 1:05 p.m. at Lubbock, TX (United Supermarkets Arena) Period 1 Play-By-Play



| VISITORS: No. 2 West Virginia | Time | Score | Margin | HOME: Texas Tech |
|-------------------------------------|-------|-------|--------|--|
| MISSED JUMPER by KONATE, SAGABA | 19:31 | | | |
| REBOUND (OFF) by MILES JR., DAXTER | 19:31 | | | |
| TURNOVER by TEAM | 19:28 | | | |
| | 19:27 | | | TURNOVER by EVANS, KEENAN |
| STEAL by HARRIS, WESLEY | 19:25 | | | |
| MISSED 3PTR by MILES JR.,DAXTER | 19:19 | | | |
| REBOUND (DEADB) by TEAM | 19:19 | | | |
| | 19:15 | | | |
| FOUL by HARRIS, WESLEY | | | | |
| | 19:02 | | | MISSED JUMPER by SMITH, ZHAIRE |
| REBOUND (DEF) by CARTER, JEVON | 19:02 | | | |
| MISSED JUMPER by KONATE, SAGABA | 18:53 | | | |
| | 18:53 | | | REBOUND (DEF) by EVANS, KEENAN |
| | 18:44 | | | TURNOVER by EVANS,KEENAN |
| GOOD! 3PTR by MILES JR.,DAXTER | 18:29 | 0-3 | V 3 | |
| ASSIST by KONATE, SAGABA | 18:29 | | | |
| FOUL by CARTER, JEVON | 18:19 | | | |
| | 18:05 | 2-3 | V 1 | GOOD! LAYUP by GRAY, JUSTIN [FB/PNT] |
| | 18:05 | | | ASSIST by SMITH, ZHAIRE |
| FOUL by HARRIS, WESLEY | 17:59 | | | |
| TURNOVER by HARRIS, WESLEY | 17:59 | | | |
| SUB IN: AHMAD,ESA | 17:59 | | | |
| SUB OUT: HARRIS, WESLEY | 17:59 | | | |
| ODB OOT TWARAO, WEDEET | 17:59 | | | SUB IN: CULVER, JARRETT |
| | 17:59 | | | SUB OUT: STEVENSON,NIEM |
| | 17:39 | | | SOB COT. STEVENSON, MEM |
| FOUL by AHMAD,ESA | | | | |
| | 17:39 | | | SUB IN: HAMILTON IV, TOMMY |
| | 17:39 | | | SUB OUT: ODIASE,NORENSE |
| | 17:28 | | | MISSED JUMPER by EVANS, KEENAN |
| | 17:28 | | | REBOUND (OFF) by SMITH, ZHAIRE |
| | 17:25 | 4-3 | H 1 | GOOD! DUNK by SMITH, ZHAIRE [PNT] |
| MISSED 3PTR by MILES JR., DAXTER | 16:59 | | | |
| REBOUND (OFF) by KONATE,SAGABA | 16:59 | | | |
| GOOD! LAYUP by KONATE, SAGABA [PNT] | 16:57 | 4-5 | V 1 | |
| | 16:51 | | | SUB IN: STEVENSON, NIEM |
| | 16:51 | | | SUB IN: FRANCIS, BRANDONE |
| | 16:51 | | | SUB OUT: SMITH, ZHAIRE |
| | 16:51 | | | SUB OUT: GRAY, JUSTIN |
| | 16:32 | 6-5 | H 1 | GOOD! JUMPER by HAMILTON IV, TOMMY [PNT] |
| | 16:21 | 00 | | FOUL by CULVER, JARRETT |
| SUB IN: BENDER,MACIEJ | 16:21 | | | |
| SUB OUT: KONATE, SAGABA | 16:21 | | | |
| SUB OUT. KONATE, SAGABA | | | | |
| | 16:21 | | | SUB IN: MORETTI, DAVIDE |
| | 16:21 | | | SUB OUT: EVANS,KEENAN |
| GOOD! 3PTR by AHMAD,ESA | 16:18 | 6-8 | V 2 | |
| ASSIST by MILES JR.,DAXTER | 16:18 | | | |
| | 16:12 | | | TURNOVER by STEVENSON, NIEM |
| GOOD! 3PTR by CARTER, JEVON | 15:50 | 6-11 | V 5 | |
| | 15:30 | | | MISSED LAYUP by HAMILTON IV, TOMMY |
| REBOUND (DEF) by AHMAD,ESA | 15:30 | | | |
| MISSED 3PTR by CARTER, JEVON | 15:15 | | | |
| REBOUND (OFF) by BENDER,MACIEJ | 15:15 | | | |
| GOOD! LAYUP by BENDER, MACIEJ [PNT] | 15:14 | 6-13 | V 7 | |
| | 14:55 | | | TURNOVER by HAMILTON IV, TOMMY |
| TIMEOUT media | 14:55 | | | |
| | 14:55 | | | SUB IN: ODIASE,NORENSE |
| | 14:55 | | | SUB IN: GRAY, JUSTIN |
| | | | | |
| | 14:55 | | | SUB IN: SMITH,ZHAIRE |
| | 14:55 | | | SUB IN: EVANS,KEENAN |
| | 14:55 | | | SUB OUT: STEVENSON,NIEM |
| | 14:55 | | | SUB OUT: CULVER, JARRETT |
| | 14:55 | | | SUB OUT: MORETTI, DAVIDE |
| | 14:55 | | | SUB OUT: HAMILTON IV, TOMMY |
| GOOD! JUMPER by AHMAD,ESA | 14:39 | 6-15 | V 9 | |
| ASSIST by MILES JR.,DAXTER | 14:39 | | | |
| | 14:04 | | | MISSED 3PTR by FRANCIS, BRANDONE |
| REBOUND (DEF) by WEST,LAMONT | 14:04 | | | |
| MISSED 3PTR by AHMAD,ESA | 13:48 | | | |
| , | 13:48 | | | REBOUND (DEF) by GRAY, JUSTIN |
| | 10.10 | | | |
| SUB IN: KONATE,SAGABA | 13:30 | | | |

| VISITORS: No. 2 West Virginia | Time | Score | Margin | HOME: Texas Tech |
|---|----------------|-------|--------|---|
| SUB OUT: BENDER,MACIEJ | 13:30 | | | |
| | 13:19 | | | MISSED 3PTR by EVANS, KEENAN |
| | 13:19 | | | REBOUND (OFF) by SMITH, ZHAIRE |
| | 13:13 | | | TURNOVER by TEAM |
| | 13:13 | | | SUB IN: STEVENSON,NIEM |
| | 13:13 13:13 | | | SUB IN: HAMILTON IV,TOMMY SUB OUT: ODIASE,NORENSE |
| | 13:13 | | | SUB OUT: ODIASE,NORENSE SUB OUT: FRANCIS,BRANDONE |
| | 13:00 | | | FOUL by GRAY,JUSTIN |
| | 13:00 | | | SUB IN: CULVER, JARRETT |
| | 13:00 | | | SUB OUT: GRAY, JUSTIN |
| MISSED 3PTR by CARTER, JEVON | 12:57 | | | |
| | 12:57 | | | REBOUND (DEF) by CULVER, JARRETT |
| | 12:47 | 8-15 | V 7 | GOOD! LAYUP by EVANS, KEENAN [FB/PNT] |
| FOUL by KONATE,SAGABA | 12:47 | | | |
| | 12:47 | 9-15 | V 6 | GOOD! FT by EVANS,KEENAN |
| SUB IN: ALLEN, TEDDY | 12:47 12:47 | | | |
| SUB OUT: AHMAD,ESA MISSED 3PTR by MILES JR.,DAXTER | 12:27 | | | |
| | 12:27 | | | REBOUND (DEF) by EVANS, KEENAN |
| | 12:10 | | | MISSED 3PTR by HAMILTON IV, TOMMY |
| REBOUND (DEF) by KONATE,SAGABA | 12:10 | | | |
| SUB IN: BOLDEN, JAMES | 12:02 | | | |
| SUB OUT: MILES JR., DAXTER | 12:02 | | | |
| | 12:02 | | | SUB IN: WEBSTER, JOSH |
| | 12:02 | | | SUB OUT: EVANS,KEENAN |
| FOUL by WEST, LAMONT | 11:51 | | | |
| TURNOVER by WEST,LAMONT | 11:51 | | | |
| | 11:51 11:24 | | | TIMEOUT media MISSED 3PTR by STEVENSON,NIEM |
| REBOUND (DEF) by CARTER, JEVON | 11:24 | | | MISSED SFIR by STEVENSON, MEM |
| REBOOND (DEI) BY CARTER, JEVON | 11:24 | | | SUB IN: EVANS,KEENAN |
| | 11:21 | | | SUB OUT: WEBSTER, JOSH |
| | 11:09 | | | FOUL by HAMILTON IV, TOMMY |
| SUB IN: AHMAD,ESA | 11:09 | | | |
| SUB OUT: WEST,LAMONT | 11:09 | | | |
| MISSED LAYUP by ALLEN, TEDDY | 11:07 | | | |
| | 11:07 | | | REBOUND (DEF) by HAMILTON IV, TOMMY |
| FOUL by BOLDEN, JAMES | 10:50 | | | |
| | 10:50 | 10-15 | V 5 | GOOD! FT by EVANS,KEENAN |
| | 10:50 10:50 | 11-15 | V 4 | GOOD! FT by EVANS,KEENAN SUB IN: GRAY,JUSTIN |
| | 10:50 | | | SUB OUT: SMITH,ZHAIRE |
| | 10:38 | | | FOUL by STEVENSON, NIEM |
| | 10:38 | | | SUB IN: FRANCIS, BRANDONE |
| | 10:38 | | | SUB OUT: STEVENSON, NIEM |
| GOOD! JUMPER by KONATE,SAGABA [PNT] | 10:23 | 11-17 | V 6 | |
| | 10:08 | | | MISSED 3PTR by CULVER, JARRETT |
| | 10:08 | | | REBOUND (OFF) by HAMILTON IV, TOMMY |
| FOUL by BOLDEN, JAMES | 09:53 | | | |
| | 09:53 | 12-17 | V 5 | GOOD! FT by EVANS,KEENAN |
| | 09:53 09:53 | 13-17 | V 4 | GOOD! FT by EVANS,KEENAN |
| SUB IN: MILES JR.,DAXTER SUB OUT: BOLDEN,JAMES | 09.53 | | | |
| SOB OUT. BOLDEN, JAWLES | 09:53 | | | SUB IN: SMITH,ZHAIRE |
| | 09:53 | | | SUB IN: ODIASE,NORENSE |
| | 09:53 | | | SUB OUT: HAMILTON IV, TOMMY |
| | 09:53 | | | SUB OUT: CULVER, JARRETT |
| FOUL by KONATE,SAGABA | 09:40 | | | |
| TURNOVER by KONATE, SAGABA | 09:40 | | | |
| SUB IN: BENDER,MACIEJ | 09:40 | | | |
| SUB OUT: KONATE,SAGABA | 09:40 | | | |
| STEAL by MILES ID DAYTED | 09:22 | | | TURNOVER by FRANCIS, BRANDONE |
| STEAL by MILES JR.,DAXTER TIMEOUT 30SEC | 09:22 09:22 | | | |
| | 09.22 | | | FOUL by EVANS,KEENAN |
| | 09:11 | | | SUB IN: MORETTI,DAVIDE |
| | 09:11 | | | SUB OUT: EVANS,KEENAN |
| MISSED JUMPER by CARTER, JEVON | 08:57 | | | |
| | 08:57 | | | REBOUND (DEF) by SMITH, ZHAIRE |
| | 08:39 | 15-17 | V 2 | GOOD! JUMPER by GRAY, JUSTIN |
| | 08:39 | | | ASSIST by ODIASE,NORENSE |
| TURNOVER by BENDER,MACIEJ | 08:15 | | | |
| | 08:14 | 17-17 | Т | STEAL by SMITH,ZHAIRE GOOD! LAYUP by SMITH,ZHAIRE [FB/PNT] |
| | 08:13 | 17-17 | | GOOD! LATOP BY SMITH, ZHAIKE [FB/PN1] |

| VISITORS: No. 2 West Virginia | Time | Score | Margin | HOME: Texas Tech |
|---|----------------|-------|--------|---|
| FOUL by MILES JR.,DAXTER | 08:13 | | | |
| | 08:12 | 18-17 | H 1 | GOOD! FT by SMITH,ZHAIRE |
| SUB IN: ROUTT,LOGAN | 08:12 | | | |
| SUB IN: WEST, LAMONT | 08:12 | | | |
| SUB OUT: ALLEN, TEDDY | 08:12 | | | |
| SUB OUT: BENDER,MACIEJ | 08:12 08:12 | | | |
| | 08:12 | | | SUB IN: STEVENSON,NIEM SUB OUT: FRANCIS,BRANDONE |
| MISSED 3PTR by AHMAD,ESA | 07:55 | | | SUB OUT. TRAINEIS, BRAINDOINE |
| | 07:55 | | | REBOUND (DEF) by STEVENSON, NIEM |
| | 07:44 | | | MISSED LAYUP by STEVENSON, NIEM |
| REBOUND (DEF) by WEST,LAMONT | 07:44 | | | |
| | 07:42 | | | FOUL by MORETTI, DAVIDE |
| TIMEOUT MEDIA | 07:42 | | | |
| MISSED 3PTR by MILES JR., DAXTER | 07:21 | | | |
| | 07:21 | | | REBOUND (DEF) by SMITH, ZHAIRE |
| | 06:57 | | | TURNOVER by MORETTI, DAVIDE |
| | 06:57 | | | SUB IN: EVANS,KEENAN |
| | 06:57 | | | SUB OUT: STEVENSON, NIEM |
| | 06:32 | | | FOUL by GRAY, JUSTIN |
| GOOD! FT by CARTER, JEVON | 06:32 | 18-18 | Т | |
| MISSED FT by CARTER, JEVON | 06:32 | | | |
| | 06:32 | | | REBOUND (DEF) by EVANS, KEENAN |
| | 06:32 | | | SUB IN: CULVER, JARRETT |
| | 06:32 | | | |
| | 06:24 | | | MISSED LAYUP by CULVER, JARRETT |
| REBOUND (DEF) by AHMAD,ESA MISSED LAYUP by AHMAD,ESA | 06:24 06:16 | | | |
| MISSED LATOP by AnMAD,ESA | 06:16 | | | |
| REBOUND (OFF) by WEST,LAMONT | 06:18 | | | BLOCK by ODIASE, NORENSE |
| GOOD! LAYUP by AHMAD,ESA [PNT] | 06:08 | 18-20 | V 2 | |
| GOOD! EATOF BY ANMAD, ESA [FINT] | 06:08 | 10-20 | ٧Z | FOUL by ODIASE, NORENSE |
| MISSED FT by AHMAD,ESA | 06:08 | | | TOOL BY ODIAGE, NORENOL |
| | 06:08 | | | REBOUND (DEF) by ODIASE, NORENSE |
| | 06:07 | | | TURNOVER by ODIASE,NORENSE |
| STEAL by CARTER, JEVON | 06:07 | | | |
| MISSED LAYUP by CARTER, JEVON | 06:02 | | | |
| ··· · · · · · · · · · · · · · · · · · | 06:02 | | | BLOCK by SMITH, ZHAIRE |
| REBOUND (OFF) by TEAM | 06:00 | | | |
| GOOD! 3PTR by WEST, LAMONT | 05:55 | 18-23 | V 5 | |
| ASSIST by MILES JR., DAXTER | 05:55 | | | |
| | 05:27 | 20-23 | V 3 | GOOD! DUNK by EVANS, KEENAN [PNT] |
| GOOD! 3PTR by CARTER, JEVON | 05:15 | 20-26 | V 6 | |
| ASSIST by MILES JR.,DAXTER | 05:15 | | | |
| | 04:58 | | | TURNOVER by SMITH, ZHAIRE |
| STEAL by CARTER, JEVON | 04:57 | | | |
| MISSED JUMPER by CARTER, JEVON | 04:54 | | | |
| | 04:54 | | | REBOUND (DEF) by EVANS, KEENAN |
| | 04:39 | | | MISSED 3PTR by SMITH, ZHAIRE |
| REBOUND (DEF) by CARTER, JEVON | 04:39 | | | |
| TURNOVER by WEST,LAMONT | 04:36 | | | |
| SUB IN: BOLDEN, JAMES | 04:36 | | | |
| SUB IN: ALLEN, TEDDY | 04:36 | | | |
| SUB OUT: CARTER, JEVON | 04:36 | | | |
| SUB OUT: WEST,LAMONT | 04:36 | | | |
| | 04:36 | | | SUB IN: FRANCIS, BRANDONE |
| | 04:36 | | | SUB IN: STEVENSON,NIEM |
| | 04:36 04:36 | | | |
| | 04:36 | | | SUB OUT: ODIASE,NORENSE SUB OUT: MORETTI,DAVIDE |
| FOUL by BOLDEN, JAMES | 04:14 | | | SOB COT. MORETTI, DAVIDE |
| TOOL BY BOLDEN, JAMLES | 04:14 | 21-26 | V 5 | GOOD! FT by FRANCIS, BRANDONE |
| | 04:14 | 22-26 | V 4 | GOOD! FT by FRANCIS, BRANDONE |
| SUB IN: CARTER, JEVON | 04:14 | 20 | | |
| SUB IN: WEST, LAMONT | 04:14 | | | |
| SUB OUT: BOLDEN, JAMES | 04:14 | | | |
| SUB OUT: ALLEN, TEDDY | 04:14 | | | |
| · · · · · · · · · · · · · · · · · · · | 04:14 | | | SUB OUT: SMITH,ZHAIRE |
| MISSED JUMPER by WEST, LAMONT | 03:56 | | | |
| · · · · · · · · · · · · · · · · · · · | 03:56 | | | REBOUND (DEF) by STEVENSON, NIEM |
| | 03:46 | 25-26 | V 1 | GOOD! 3PTR by FRANCIS, BRANDONE |
| | 03:46 | | | ASSIST by STEVENSON,NIEM |
| | 03:23 | | | FOUL by EVANS, KEENAN |
| GOOD! FT by MILES JR.,DAXTER | 03:23 | 25-27 | V 2 | |
| GOOD! FT by MILES JR., DAXTER | 03:23 | 25-28 | V 3 | |
| | | | | |

| VISITORS: No. 2 West Virginia | Time | Score | Margin | HOME: Texas Tech |
|---------------------------------|-------|-------|--------|------------------------------------|
| SUB IN: BENDER,MACIEJ | 03:23 | | | |
| SUB OUT: ROUTT,LOGAN | 03:23 | | | |
| | 03:23 | | | SUB IN: WEBSTER, JOSH |
| | 03:23 | | | SUB OUT: EVANS, KEENAN |
| FOUL by BENDER, MACIEJ | 02:59 | | | |
| | 02:59 | 26-28 | V 2 | GOOD! FT by STEVENSON, NIEM |
| | 02:59 | 27-28 | V 1 | GOOD! FT by STEVENSON, NIEM |
| | 02:59 | | | SUB IN: SMITH, ZHAIRE |
| | 02:59 | | | SUB OUT: CULVER, JARRETT |
| MISSED JUMPER by BENDER, MACIEJ | 02:45 | | | |
| | 02:45 | | | REBOUND (DEF) by FRANCIS, BRANDONE |
| FOUL by MILES JR.,DAXTER | 02:44 | | | |
| | 02:44 | 28-28 | Т | GOOD! FT by FRANCIS, BRANDONE |
| | 02:44 | 29-28 | H 1 | GOOD! FT by FRANCIS, BRANDONE |
| SUB IN: ROUTT,LOGAN | 02:44 | | | |
| SUB IN: HARLER, CHASE | 02:44 | | | |
| SUB OUT: MILES JR.,DAXTER | 02:44 | | | |
| SUB OUT: BENDER,MACIEJ | 02:44 | | | |
| GOOD! 3PTR by CARTER, JEVON | 02:32 | 29-31 | V 2 | |
| ASSIST by HARLER, CHASE | 02:32 | | | |
| | 02:11 | | | FOUL by FRANCIS, BRANDONE |
| | 02:11 | | | TURNOVER by FRANCIS, BRANDONE |
| GOOD! 3PTR by CARTER, JEVON | 01:48 | 29-34 | V 5 | |
| ASSIST by AHMAD,ESA | 01:48 | | | |
| | 01:37 | | | TIMEOUT 30SEC |
| FOUL by WEST, LAMONT | 01:25 | | | |
| | 01:25 | 30-34 | V 4 | GOOD! FT by STEVENSON, NIEM |
| | 01:25 | 31-34 | V 3 | GOOD! FT by STEVENSON, NIEM |
| MISSED LAYUP by CARTER, JEVON | 01:04 | | | |
| REBOUND (OFF) by AHMAD,ESA | 01:04 | | | |
| GOOD! LAYUP by AHMAD,ESA [PNT] | 01:00 | 31-36 | V 5 | |
| | 00:35 | | | MISSED LAYUP by HAMILTON IV, TOMMY |
| REBOUND (DEF) by ROUTT,LOGAN | 00:35 | | | |
| GOOD! JUMPER by CARTER, JEVON | 00:08 | 31-38 | V 7 | |

No. 2 West Virginia 38, Texas Tech 31

| Period 1-only | In Paint | Off T/O | 2nd Chance | Fast Break | Bench | |
|---------------|-------------|------------|---------------|---------------|-------|------------------------|
| WVU | 10 | 15 | 11 | 0 | 11 | Score tied - 2 times |
| TTU | 12 | 7 | 4 | 6 | 9 | Lead changed - 8 times |



No. 2 West Virginia 33 • 15-2 (4-1 B12)

| No. 2 | West Virginia 33 • 15-2 (4-1 B12) | | - | 0 D1 | | _ | | | | | | | | | |
|--|--|------------------|--|---|---|--|---|--|---|---|--|---|---|--|---|
| ## | Player | | Total FG-FGA | 3-Ptr FG-FGA | FT-FTA | Re Off | boun Def | ds Tot | PF | ΤP | A | то | Blk | S#I | Min |
| 02 | CARTER, JEVON | g | 5-11 | 1-3 | 2-2 | 0 | 0 | 0 | 3 | 13 | 2 | 3 | 0 | 1 | 19 |
| 04 | MILES JR., DAXTER | g | 0-2 | 0-1 | 0-0 | 0 | 0 | 0 | 3 | 0 | 1 | 3 | 0 | 0 | 17 |
| 15 | WEST,LAMONT | f | 0-2 | 0-2 | 0-0 | 0 | 1 | 1 | 1 | 0 | 0 | 0 | 0 | 0 | 10 |
| 21 | HARRIS, WESLEY | f | 2-3 | 2-3 | 2-2 | 0 | 0 | 0 | 2 | 8 | 0 | 0 | 1 | 0 | 14 |
| 50 | KONATE, SAGABA | f | 0-2 | 0-0 | 3-4 | 3 | 6 | 9 | 2 | 3 | 0 | 0 | 0 | 0 | 16 |
| 03 | BOLDEN, JAMES | | 0-1 | 0-1 | 0-0 | 1 | 0 | 1 | 0 | 0 | 0 | 0 | 0 | 0 | 2 |
| 13 | ALLEN, TEDDY | | 0-0 | 0-0 | 0-0 | 0 | 0 | 0 | 0 | 0 | 0 | 0 | 0 | 0 | 0 |
| 14 | HARLER,CHASE | | 0-1 | 0-1 | 0-0 | 0 | 0 | 0 | 0 | 0 | 0 | 0 | 0 | 0 | 1 |
| 23 | AHMAD,ESA | | 2-5 | 1-2 | 4-6 | 1 | 2 | 3 | 1 | 9 | 0 | 1 | 0 | 0 | 18 |
| 25 | BENDER,MACIEJ | | 0-0 | 0-0 | 0-0 | 0 | 0 | 0 | 0 | 0 | 0 | 0 | 0 | 0 | 0 |
| 31 | ROUTT,LOGAN | | 0-0 | 0-0 | 0-0 | 0 | 0 | 0 | 1 | 0 | 0 | 0 | 0 | 0 | 3 |
| | ТЕАМ | | | | | 1 | 1 | 2 | 0 | | | 0 | | | |
| | Totals | | 9-27 | 4-13 | 11-14 | 6 | 10 | 16 | 13 | 33 | 3 | 7 | 1 | 1 | 100 |
| FG % | Half: | | 27 | 33.3% | | | | | | | | | | | |
| 3FG % | | | | 46.7% | 0 | | | | | | | | | | |
| FT % | Half: | 11- | -14 | 78.6% | 6 | | | | | | | | | | |
| гт % Теха | Half: s Tech 41 • 15-2 (4-1 B12) | 11- | -14 | 78.6% | 0 | | | | | | | | | | |
| Теха | s Tech 41 • 15-2 (4-1 B12) | 11- | Total | 3-Ptr | | | eboun | | | TD | • | то | D II. | 04 | N 4 : |
| Texa ## | s Tech 41 • 15-2 (4-1 B12) Player | | Total FG-FGA | 3-Ptr FG-FGA | FT-FTA | Off | Def | Tot | PF 1 | TP | | | Blk_1 | | Min 15 |
| Texa ## 02 | s Tech 41 • 15-2 (4-1 B12) Player SMITH,ZHAIRE | g | Total FG-FGA 1-3 | 3-Ptr FG-FGA 0-0 | FT-FTA 2-4 | Off 1 | Def 3 | Tot 4 | 1 | 4 | 1 | 0 | 1 | 1 | 15 |
| Texa ## 02 05 | s Tech 41 • 15-2 (4-1 B12) Player SMIT H,ZHAIRE GRAY,JUST IN | g g | Total FG-FGA 1-3 0-1 | 3- Ptr FG- FGA 0-0 0-1 | FT-FTA 2-4 2-2 | 0ff 1 0 | Def 3 0 | Tot 4 0 | 1 0 | 4 2 | 1 0 | 0 0 | 1 1 | 1 0 | 15 8 |
| Texa ## 02 05 10 | s Tech 41 • 15-2 (4-1 B12) Player SMIT H,ZHAIRE GRAY,JUST IN ST EVENSON,NIEM | g g g | Total FG-FGA 1-3 0-1 0-1 | 3- Ptr FG-FGA 0-0 0-1 0-1 | FT-FTA 2-4 2-2 2-2 | 0ff 1 0 0 | Def 3 0 1 | Tot 4 0 1 | 1 0 0 | 4 2 2 | 1 0 1 | 0 0 0 | 1 1 0 | 1 0 0 | 15 8 9 |
| Texa ## 02 05 10 12 | s Tech 41 • 15-2 (4-1 B12) Player SMIT H,ZHAIRE GRAY,JUST IN ST EVENSON,NIEM EVANS,KEENAN | g g g | Total FG-FGA 1-3 0-1 0-1 4-6 | 3-Ptr FG-FGA 0-0 0-1 0-1 0-1 | FT-FTA 2-4 2-2 2-2 3-4 | Off 1 0 0 0 | Def 3 0 1 | Tot 4 0 1 1 | 1 0 0 2 | 4 2 2 11 | 1 0 1 2 | 0 0 0 2 | 1 1 0 0 | 1 0 0 0 | 15 8 9 14 |
| Texa ## 02 05 10 12 32 | s Tech 41 • 15-2 (4-1 B12) Player SMIT H,ZHAIRE GRAY,JUST IN ST EVENSON,NIEM EVANS,KEENAN ODIASE,NORENSE | g g g | Total FG-FGA 1-3 0-1 0-1 4-6 2-3 | 3- Ptr FG-FGA 0-0 0-1 0-1 0-1 0-1 0-0 | FT-FTA 2-4 2-2 2-2 3-4 1-2 | Off 1 0 0 0 0 | Def 3 0 1 1 3 | Tot 4 0 1 1 3 | 1 0 0 2 3 | 4 2 11 5 | 1 0 1 2 0 | 0 0 0 2 0 | 1 1 0 0 | 1 0 0 0 | 15 8 9 14 15 |
| Texa ## 02 05 10 12 32 00 | s Tech 41 • 15-2 (4-1 B12) Player SMIT H,ZHAIRE GRAY,JUST IN ST EVENSON,NIEM EVANS,KEENAN ODIASE,NORENSE HAMILT ON IV,T OMMY | g g g | Total FG-FGA 0-1 0-1 4-6 2-3 0-1 | 3-Ptr FG-FGA 0-0 0-1 0-1 0-1 0-0 0-0 | FT-FTA 2-4 2-2 2-2 3-4 1-2 0-0 | Off 1 0 0 0 0 0 0 | Def 3 0 1 1 3 0 | Tot 4 0 1 1 3 0 | 1 0 2 3 0 | 4 2 11 5 0 | 1 0 1 2 0 | 0 0 2 0 | 1 1 0 0 0 0 | 1 0 0 0 0 0 | 15 8 9 14 15 4 |
| Texa ## 02 05 10 12 32 00 01 | s Tech 41 • 15-2 (4-1 B12) Player SMIT H,ZHAIRE GRAY,JUST IN ST EVENSON,NIEM EVANS,KEENAN ODIASE,NORENSE HAMILT ON IV,T OMMY FRANCIS,BRANDONE | g g g | Total FG-FGA 1-3 0-1 0-1 4-6 2-3 0-1 4-4 | 3-Ptr FG-FGA 0-0 0-1 0-1 0-1 0-0 0-0 2-2 | FT-FTA 2-4 2-2 2-2 3-4 1-2 0-0 0-0 | Off 1 0 0 0 0 | Def 3 0 1 1 3 0 0 1 | Tot 4 0 1 1 3 | 1 0 2 3 0 2 | 4 2 11 5 0 10 | 1 0 1 2 0 0 0 | 0 0 2 0 1 | 1 0 0 0 0 0 | 1 0 0 0 | 15 8 9 14 15 4 15 |
| Texa ## 02 05 10 12 32 00 01 03 | s Tech 41 • 15-2 (4-1 B12) Player SMIT H,ZHAIRE GRAY,JUST IN ST EVENSON,NIEM EVANS,KEENAN ODIASE,NORENSE HAMILT ON IV,T OMMY FRANCIS,BRANDONE WEBST ER,JOSH | g g g | Total FG-FGA 1-3 0-1 0-1 4-6 2-3 0-1 4-4 0-0 | 3-Ptr FG-FGA 0-0 0-1 0-1 0-1 0-0 0-0 2-2 0-0 | FT-FTA 2-4 2-2 3-4 1-2 0-0 0-0 0-0 | Off 1 0 0 0 0 0 0 0 0 | Def 3 0 1 1 3 0 0 1 1 0 | Tot 4 0 1 1 3 0 1 1 0 1 0 | 1 0 2 3 0 2 0 | 4 2 11 5 0 | 1 0 1 2 0 0 0 0 0 | 0 0 2 0 1 0 0 | 1 1 0 0 0 0 0 0 0 | 1 0 0 0 0 0 1 0 | 15 8 9 14 15 4 15 1 |
| Texa ## 02 05 10 12 32 00 01 03 23 | s Tech 41 • 15-2 (4-1 B12) Player SMIT H,ZHAIRE GRAY,JUST IN ST EVENSON,NIEM EVANS,KEENAN ODIASE,NORENSE HAMILT ON IV,T OMMY FRANCIS,BRANDONE WEBST ER,JOSH CULVER,JARRET T | g g g | Total FG-FGA 1-3 0-1 4-6 2-3 0-1 4-4 0-0 2-2 | 3-Ptr FG-FGA 0-0 0-1 0-1 0-1 0-0 0-0 2-2 0-0 0-0 0-0 | FT-FTA 2-4 2-2 3-4 1-2 0-0 0-0 0-0 0-0 0-0 0-0 0-0 0-0 0-0 0-0 | Off 1 0 0 0 0 0 0 0 0 0 0 0 0 | Def 3 0 1 3 0 0 1 0 0 0 0 | Tot 4 0 1 1 3 0 1 0 1 0 0 0 | 1 0 2 3 0 2 | 4 2 11 5 0 10 0 4 | 1 0 1 2 0 0 0 | 0 0 2 0 1 0 0 0 0 | 1 0 0 0 0 0 0 0 0 | 1 0 0 0 0 0 1 | 15 8 9 14 15 4 15 1 11 |
| Texa ## 02 05 10 12 32 00 01 03 | s Tech 41 • 15-2 (4-1 B12) Player SMIT H,ZHAIRE GRAY,JUST IN ST EVENSON,NIEM EVANS,KEENAN ODIASE,NORENSE HAMILT ON IV,T OMMY FRANCIS,BRANDONE WEBST ER,JOSH | g g g | Total FG-FGA 1-3 0-1 0-1 4-6 2-3 0-1 4-4 0-0 | 3-Ptr FG-FGA 0-0 0-1 0-1 0-1 0-0 0-0 2-2 0-0 | FT-FTA 2-4 2-2 3-4 1-2 0-0 0-0 0-0 | Off 1 0 0 0 0 0 0 0 0 0 0 | Def 3 0 1 1 3 0 0 1 1 0 | Tot 4 0 1 1 3 0 1 1 0 1 0 | 1 0 2 3 0 2 0 1 | 4 2 11 5 0 10 0 | 1 0 1 2 0 0 0 0 0 1 | 0 0 2 0 1 0 0 | 1 1 0 0 0 0 0 0 0 | 1 0 0 0 0 0 1 0 0 | 15 8 9 14 15 4 15 1 |
| Texa ## 02 05 10 12 32 00 01 03 23 | PlayerSMIT H,ZHAIREGRAY,JUST INST EVENSON,NIEMEVANS,KEENANODIASE,NORENSEHAMILT ON IV,T OMMYFRANCIS,BRANDONEWEBST ER,JOSHCULVER,JARRET TMORET I,DAVIDE | g g g | Total FG-FGA 1-3 0-1 4-6 2-3 0-1 4-4 0-0 2-2 | 3-Ptr FG-FGA 0-0 0-1 0-1 0-1 0-0 0-0 2-2 0-0 0-0 0-0 | FT-FTA 2-4 2-2 3-4 1-2 0-0 0-0 0-0 0-0 0-0 0-0 0-0 0-0 0-0 0-0 | Off 1 0 0 0 0 0 0 0 0 0 0 0 0 0 0 0 | Def 3 0 1 3 0 1 3 0 1 0 0 0 0 0 | Tot 4 0 1 1 3 0 1 0 0 0 0 0 0 | 1 0 2 3 0 2 0 1 0 | 4 2 11 5 0 10 0 4 | 1 0 1 2 0 0 0 0 0 1 | 0 0 2 0 1 0 0 0 0 | 1 0 0 0 0 0 0 0 0 | 1 0 0 0 0 0 1 0 0 | 15 8 9 14 15 4 15 1 11 |
| Texa ## 02 05 10 12 32 00 01 03 23 25 FG % | STech 41 • 15-2 (4-1 B12) Player SMIT H,ZHAIRE GRAY,JUST IN ST EVENSON,NIEM EVANS,KEENAN ODIASE,NORENSE HAMILT ON IV,T OMMY FRANCIS,BRANDONE WEBST ER,JOSH CULVER,JARRET T MORET T I,DAVIDE T EAM Totals Half: | g g g c | Total FG-FGA 1-3 0-1 4-6 2-3 0-1 4-4 0-0 2-2 1-3 14-24 -24 | 3-Ptr FG-FGA 0-0 0-1 0-1 0-1 0-0 0-0 2-2 0-0 0-0 1-3 3-8 58.3% | FT-FTA 2-4 2-2 3-4 1-2 0-0 0-0 0-0 0-0 0-0 0-0 0-0 0-0 0-10 0-0 0-0 0-0 0-0 0-0 0-0 0-0 0-0 0-0 0-0 0-0 0-0 0-0 | Off 1 0 0 0 0 0 0 0 0 0 0 0 0 0 0 0 0 0 0 | Def 3 0 1 3 0 1 3 0 1 0 0 0 0 1 | Tot 4 0 1 3 0 1 3 0 1 0 0 0 0 0 1 | 1 0 2 3 0 2 0 1 0 0 0 | 4 2 11 5 0 10 0 4 3 | 1 0 1 2 0 0 0 0 0 1 1 1 | 0 0 2 0 1 0 0 0 0 0 0 | 1 0 0 0 0 0 0 0 0 0 0 | 1 0 0 0 0 1 0 0 0 0 | 15 8 9 14 15 4 15 1 11 8 |
| ## 02 05 10 12 32 00 01 03 23 25 | STech 41 • 15-2 (4-1 B12) Player SMIT H,ZHAIRE GRAY,JUST IN ST EVENSON,NIEM EVANS,KEENAN ODIASE,NORENSE HAMILT ON IV,T OMMY FRANCIS,BRANDONE WEBST ER,JOSH CULVER,JARRET T MORET T I,DAVIDE T EAM Totals Half: | 9 9 9 c | Total FG-FGA 1-3 0-1 4-6 2-3 0-1 4-4 0-0 2-2 1-3 14-24 | 3-Ptr FG-FGA 0-0 0-1 0-1 0-1 0-0 0-0 2-2 0-0 0-0 1-3 3-8 | FT-FTA 2-4 2-2 3-4 1-2 0-0 0-0 0-0 0-0 0-0 0-0 0-14 | Off 1 0 0 0 0 0 0 0 0 0 0 0 0 0 0 0 0 0 0 | Def 3 0 1 3 0 1 3 0 1 0 0 0 0 1 | Tot 4 0 1 3 0 1 3 0 1 0 0 0 0 0 1 | 1 0 2 3 0 2 0 1 0 0 0 | 4 2 11 5 0 10 0 4 3 | 1 0 1 2 0 0 0 0 0 1 1 1 | 0 0 2 0 1 0 0 0 0 0 0 | 1 0 0 0 0 0 0 0 0 0 0 | 1 0 0 0 0 1 0 0 0 0 | 15 8 9 14 15 4 15 1 11 8 |

Officials: Gerry Pollard, Rick Crawford, Darron George Technical Fouls: No. 2 West Virginia- None. Texas Tech- None.

| Score by periods | 1st | 2nd | Total |
|---------------------|-----|-----|-------|
| No. 2 West Virginia | 38 | 33 | 71 |
| Texas Tech | 31 | 41 | 72 |

| | In | Off | 2nd | Fast | |
|--------|-------|-----|--------|-------|-------|
| Points | Paint | T/O | Chance | Break | Bench |
| WVU | 4 | 3 | 7 | 0 | 9 |
| TTU | 16 | 6 | 0 | 2 | 17 |

Last FG - WVU 2nd-00:01, TTU 2nd-00:39. WVU led for 13:55. TTU led for 4:26. Game was tied for 1:39.

Score tied - 4 times Lead changed - 3 times

No. 2 West Virginia vs Texas Tech 1/13/2018; 1:05 p.m. at Lubbock, TX (United Supermarkets Arena) Period 2 Play-By-Play



| VISITORS: No. 2 West Virginia | Time | Score | Margin | HOME: Texas Tech |
|------------------------------------|-------|-------|--------|--|
| FOUL by MILES JR.,DAXTER | 19:48 | | | |
| FOUL by CARTER, JEVON | 19:38 | | | |
| | 19:38 | 32-38 | V 6 | GOOD! FT by EVANS,KEENAN |
| | 19:38 | | | MISSED FT by EVANS, KEENAN |
| REBOUND (DEF) by KONATE,SAGABA | 19:38 | | | |
| TURNOVER by CARTER, JEVON | 19:08 | | | |
| | 19:05 | | | STEAL by SMITH,ZHAIRE |
| | 18:46 | | | MISSED JUMPER by ODIASE,NORENSE |
| REBOUND (DEF) by KONATE,SAGABA | 18:46 | | | |
| MISSED 3PTR by WEST, LAMONT | 18:24 | | | |
| - | | | | |
| REBOUND (OFF) by KONATE,SAGABA | 18:24 | | | |
| | 18:20 | | | FOUL by EVANS,KEENAN |
| MISSED 3PTR by HARRIS, WESLEY | 18:10 | | | |
| REBOUND (OFF) by KONATE,SAGABA | 18:10 | | | |
| | 18:03 | | | SUB IN: CULVER, JARRETT |
| | 18:03 | | | SUB OUT: EVANS,KEENAN |
| MISSED LAYUP by MILES JR., DAXTER | 18:01 | | | |
| REBOUND (OFF) by KONATE, SAGABA | 18:01 | | | |
| | 17:59 | | | FOUL by ODIASE, NORENSE |
| GOOD! FT by KONATE,SAGABA | 17:59 | 32-39 | V 7 | |
| GOOD! FT by KONATE, SAGABA | 17:59 | 32-33 | V 8 | |
| GOOD! FT BY KONATE, SAGABA | | 32-40 | vo | |
| | 17:59 | | | SUB IN: WEBSTER, JOSH |
| | 17:59 | | | SUB IN: HAMILTON IV, TOMMY |
| | 17:59 | | | SUB OUT: STEVENSON, NIEM |
| | 17:59 | | | SUB OUT: ODIASE,NORENSE |
| FOUL by HARRIS, WESLEY | 17:45 | | | |
| SUB IN: AHMAD,ESA | 17:45 | | | |
| SUB OUT: HARRIS, WESLEY | 17:45 | | | |
| | 17:41 | | | MISSED JUMPER by SMITH, ZHAIRE |
| REBOUND (DEF) by KONATE,SAGABA | 17:41 | | | · · · · · · · · · · · · · · · · · · · |
| MISSED 3PTR by CARTER, JEVON | 17:31 | | | |
| WIGGED OF TIT BY GARTER, JEVON | 17:31 | | | REBOUND (DEF) by SMITH,ZHAIRE |
| | | | | |
| | 17:16 | | | MISSED LAYUP by HAMILTON IV, TOMMY |
| REBOUND (DEF) by WEST,LAMONT | 17:16 | | | |
| GOOD! LAYUP by CARTER, JEVON [PNT] | 17:08 | 32-42 | V 10 | |
| | 16:51 | | | MISSED 3PTR by GRAY, JUSTIN |
| | 16:51 | | | REBOUND (DEADB) by TEAM |
| FOUL by WEST, LAMONT | 16:48 | | | |
| SUB IN: HARRIS, WESLEY | 16:48 | | | |
| SUB OUT: WEST, LAMONT | 16:48 | | | |
| | 16:48 | | | SUB IN: EVANS,KEENAN |
| | 16:48 | | | SUB IN: FRANCIS, BRANDONE |
| | 16:48 | | | SUB IN: STEVENSON,NIEM |
| | 16:48 | | | SUB OUT: SMITH,ZHAIRE |
| | | | | |
| | 16:48 | | | SUB OUT: GRAY, JUSTIN |
| | 16:48 | | | SUB OUT: WEBSTER, JOSH |
| | 16:40 | 34-42 | V 8 | GOOD! LAYUP by FRANCIS, BRANDONE [PNT] |
| TURNOVER by CARTER, JEVON | 16:34 | | | |
| | 16:19 | | | TURNOVER by HAMILTON IV, TOMMY |
| STEAL by CARTER, JEVON | 16:17 | | | |
| MISSED JUMPER by KONATE, SAGABA | 16:04 | | | |
| ····· | 16:04 | | | REBOUND (DEF) by TEAM |
| SUB IN: ROUTT,LOGAN | 16:02 | | | |
| SUB OUT: KONATE,SAGABA | 16:02 | | | |
| SUB OUT. KONATE, SAGABA | | | | |
| | 16:02 | | | SUB IN: ODIASE,NORENSE |
| | 16:02 | | | SUB OUT: HAMILTON IV, TOMMY |
| | 15:50 | | | MISSED JUMPER by EVANS, KEENAN |
| REBOUND (DEF) by AHMAD,ESA | 15:50 | | | |
| GOOD! JUMPER by CARTER, JEVON | 15:41 | 34-44 | V 10 | |
| | 15:19 | 36-44 | V 8 | GOOD! LAYUP by ODIASE,NORENSE [PNT] |
| | 15:19 | | | ASSIST by STEVENSON, NIEM |
| MISSED 3PTR by CARTER, JEVON | 15:11 | | | · · · · · · · · · · · · · · · · · · · |
| REBOUND (DEADB) by TEAM | 15:11 | | | |
| | 15:11 | | | |
| | | | | |
| | 15:11 | | | SUB OUT: EVANS,KEENAN |
| FOUL by ROUTT,LOGAN | 15:07 | | | |
| | 15:06 | | | TIMEOUT media |
| | 14:45 | | | MISSED 3PTR by STEVENSON, NIEM |
| REBOUND (DEF) by TEAM | 14:44 | | | |
| | | | | |

| VISITORS: No. 2 West Virginia | Time | Score | Margin | HOME: Texas Tech |
|---|----------------|-------|----------------|---|
| MISSED JUMPER by AHMAD,ESA | 14:14 | | | |
| | 14:14 | | | SUB IN: SMITH, ZHAIRE |
| | 14:14 | | | SUB OUT: CULVER, JARRETT |
| REBOUND (DEADB) by TEAM | 14:13 | | | |
| GOOD! FT by HARRIS,WESLEY | 13:57 | 36-45 | V 9 | |
| | 13:57 | | | FOUL by FRANCIS, BRANDONE |
| GOOD! FT by HARRIS, WESLEY | 13:57 | 36-46 | V 10 | |
| TURNOVER by MILES JR.,DAXTER | 13:44 | | | |
| MISSED LAYUP by CARTER, JEVON | 13:37 | | | |
| | 13:37 | | | |
| | 13:35 | | | REBOUND (DEF) by EVANS, KEENAN |
| FOUL by HARRIS, WESLEY | 13:33 13:33 | | | |
| | 13:33 | | | SUB IN: GRAY,JUSTIN SUB OUT: ODIASE,NORENSE |
| | 13:19 | | | MISSED 3PTR by EVANS,KEENAN |
| | 13:19 | | | REBOUND (OFF) by SMITH,ZHAIRE |
| | 13:14 | | | MISSED 3PTR by MORETTI, DAVIDE |
| REBOUND (DEF) by AHMAD,ESA | 13:14 | | | |
| | 12:58 | | | FOUL by SMITH,ZHAIRE |
| MISSED FT by AHMAD,ESA | 12:58 | | | · · · · · · · · · · · · · · · · · · · |
| REBOUND (DEADB) by TEAM | 12:58 | | | |
| GOOD! FT by AHMAD,ESA | 12:58 | 36-47 | V 11 | |
| SUB IN: HARLER, CHASE | 12:58 | | | |
| SUB IN: KONATE, SAGABA | 12:58 | | | |
| SUB OUT: HARRIS, WESLEY | 12:58 | | | |
| SUB OUT: ROUTT,LOGAN | 12:58 | | | |
| | 12:58 | | | SUB IN: ODIASE,NORENSE |
| | 12:58 | | | SUB IN: CULVER, JARRETT |
| | 12:58 | | | SUB IN: EVANS,KEENAN |
| | 12:58 | | | SUB OUT: FRANCIS, BRANDONE |
| | 12:58 | | | SUB OUT: STEVENSON,NIEM |
| | 12:58 | 00.47 | 1/0 | SUB OUT: GRAY, JUSTIN |
| | 12:41 | 38-47 | V 9 | GOOD! DUNK by SMITH,ZHAIRE [PNT] |
| | 12:41 | | | ASSIST by CULVER, JARRETT |
| SUB IN: WEST, LAMONT | 12:21 12:21 | | | |
| SUB OUT: HARLER,CHASE FOUL by MILES JR.,DAXTER | 12:21 | | | |
| TURNOVER by MILES JR.,DAXTER | 12:14 | | | |
| SUB IN: HARLER, CHASE | 12:14 | | | |
| SUB OUT: MILES JR.,DAXTER | 12:14 | | | |
| | 12:00 | 40-47 | V 7 | GOOD! LAYUP by CULVER, JARRETT [PNT] |
| MISSED 3PTR by HARLER,CHASE | 11:41 | | | |
| | 11:41 | | | REBOUND (DEF) by ODIASE, NORENSE |
| | 11:25 | | | TIMEOUT media |
| SUB IN: HARRIS, WESLEY | 11:25 | | | |
| SUB OUT: HARLER, CHASE | 11:25 | | | |
| | 11:13 | 43-47 | V 4 | GOOD! 3PTR by MORETTI, DAVIDE |
| | 11:13 | | | ASSIST by EVANS, KEENAN |
| MISSED JUMPER by CARTER, JEVON | 10:45 | | | |
| | 10:45 | | | REBOUND (DEF) by SMITH, ZHAIRE |
| | 10:39 | 45-47 | V 2 | GOOD! LAYUP by EVANS, KEENAN [FB/PNT] |
| | 10:39 | | | ASSIST by SMITH,ZHAIRE |
| MISSED JUMPER by KONATE, SAGABA | 10:21 | | | |
| REBOUND (OFF) by TEAM | 10:21 | | | |
| | 10:18 | | | SUB IN: FRANCIS, BRANDONE |
| | 10:18 10:06 | | | SUB OUT: EVANS,KEENAN FOUL by CULVER,JARRETT |
| GOOD! FT by AHMAD,ESA | 10:06 | 45-48 | V 3 | FOUL BY COLVER, JARRETT |
| GOOD! FT by AHMAD,ESA | 10:06 | 45-49 | V 4 | |
| COOD: I T BY AINIAD, LOA | 10:06 | -00 | V 4 | SUB IN: EVANS,KEENAN |
| | 10:06 | | | SUB OUT: CULVER, JARRETT |
| | 09:46 | 48-49 | V 1 | GOOD! 3PTR by FRANCIS, BRANDONE |
| | 09:46 | | | ASSIST by MORETTI, DAVIDE |
| TIMEOUT 30SEC | 09:35 | | | |
| SUB IN: MILES JR.,DAXTER | 09:35 | | | |
| SUB OUT: WEST, LAMONT | 09:35 | | | |
| TURNOVER by MILES JR., DAXTER | 09:20 | | | |
| | 09:18 | | | STEAL by FRANCIS, BRANDONE |
| | 09:12 | | | MISSED 3PTR by MORETTI, DAVIDE |
| BLOCK by HARRIS, WESLEY | 09:12 | | | |
| REBOUND (DEF) by KONATE, SAGABA | 09:10 | 10 55 | | |
| GOOD! 3PTR by HARRIS, WESLEY | 09:03 | 48-52 | V 4 | |
| ASSIST by CARTER, JEVON | 09:03 | | | |
| REBOUND (DEF) by KONATE,SAGABA | 08:31 08:31 | | | MISSED LAYUP by SMITH,ZHAIRE |
| NEDOUND (DEF) BY NONATE, SAGADA | 00.31 | | | |

| VISITORS: No. 2 West Virginia | Time | Score | Margin | HOME: Texas Tech |
|---------------------------------|----------------|-------|------------|--|
| | 08:21 | | | FOUL by ODIASE,NORENSE |
| MISSED FT by AHMAD,ESA | 08:21 | | | |
| REBOUND (DEADB) by TEAM | 08:21 | | | |
| GOOD! FT by AHMAD,ESA | 08:21 | 48-53 | V 5 | |
| | 08:04 | 50-53 | V 3 | GOOD! LAYUP by ODIASE, NORENSE [PNT] |
| | 08:03 | | | ASSIST by EVANS, KEENAN |
| | 07:49 | | | FOUL by ODIASE,NORENSE |
| TIMEOUT media | 07:49 | | | |
| GOOD! FT by CARTER, JEVON | 07:49 | 50-54 | V 4 | |
| GOOD! FT by CARTER, JEVON | 07:49 | 50-55 | V 5 | |
| SUB IN: WEST, LAMONT | 07:49 | | | |
| SUB OUT: KONATE,SAGABA | 07:49 | | | |
| | 07:49 | | | SUB IN: CULVER, JARRETT |
| | 07:49 | | | SUB OUT: ODIASE,NORENSE |
| FOUL by CARTER, JEVON | 07:24 07:24 | 51-55 | V 4 | GOOD! FT by EVANS,KEENAN |
| | 07:24 | 52-55 | V 4 V 3 | GOOD! FT by EVANS, KEENAN GOOD! FT by EVANS, KEENAN |
| SUB IN: KONATE,SAGABA | 07:24 | 52-55 | V S | GOOD! IT BY EVANS, REENAN |
| SUB OUT: WEST,LAMONT | 07:24 | | | |
| SOB COT. WEST, LAWONT | 07:24 | | | SUB IN: HAMILTON IV, TOMMY |
| | 07:24 | | | SUB IN: GRAY, JUSTIN |
| | 07:24 | | | SUB OUT: MORETTI,DAVIDE |
| | 07:24 | | | SUB OUT: CULVER, JARRETT |
| TURNOVER by AHMAD,ESA | 07:10 | | | |
| | 06:47 | 54-55 | V 1 | GOOD! JUMPER by EVANS, KEENAN |
| TURNOVER by CARTER, JEVON | 06:37 | 04 00 | • 1 | |
| | 06:14 | 56-55 | H 1 | GOOD! JUMPER by FRANCIS, BRANDONE |
| GOOD! JUMPER by CARTER, JEVON | 05:49 | 56-57 | V 1 | |
| FOUL by CARTER, JEVON | 05:40 | | • • | |
| | 05:40 | 57-57 | Т | GOOD! FT by GRAY, JUSTIN |
| | 05:40 | 58-57 | H 1 | GOOD! FT by GRAY,JUSTIN |
| SUB IN: BOLDEN, JAMES | 05:40 | | | |
| SUB OUT: CARTER, JEVON | 05:40 | | | |
| | 05:40 | | | SUB IN: ODIASE,NORENSE |
| | 05:40 | | | SUB IN: STEVENSON, NIEM |
| | 05:40 | | | SUB OUT: HAMILTON IV, TOMMY |
| | 05:40 | | | SUB OUT: GRAY, JUSTIN |
| MISSED 3PTR by MILES JR.,DAXTER | 05:11 | | | |
| REBOUND (OFF) by AHMAD,ESA | 05:11 | | | |
| MISSED LAYUP by AHMAD,ESA | 05:07 | | | |
| | 05:07 | | | REBOUND (DEF) by FRANCIS, BRANDONE |
| | 04:51 | 60-57 | H 3 | GOOD! LAYUP by EVANS, KEENAN [PNT] |
| MISSED 3PTR by BOLDEN, JAMES | 04:36 | | | |
| REBOUND (OFF) by BOLDEN, JAMES | 04:36 | | | |
| GOOD! 3PTR by HARRIS,WESLEY | 04:25 | 60-60 | Т | |
| ASSIST by MILES JR.,DAXTER | 04:25 | | | |
| | 04:05 | | | FOUL by EVANS,KEENAN |
| | 04:05 | | | TURNOVER by EVANS, KEENAN |
| SUB IN: CARTER, JEVON | 04:05 | | | |
| SUB IN: WEST, LAMONT | 04:05 | | | |
| SUB OUT: BOLDEN, JAMES | 04:05 | | | |
| SUB OUT: HARRIS, WESLEY | 04:05 | | | |
| | 04:05 | | | SUB IN: CULVER, JARRETT |
| | 04:05 04:05 | | | SUB IN: GRAY, JUSTIN |
| | 04:05 | | | |
| MISSED LAYUP by CARTER, JEVON | 04:05 | | | SUB OUT: SMITH,ZHAIRE |
| WIGGED LATOR BY CARTER, JEVUN | 03:50 | | | BLOCK by GRAY, JUSTIN |
| | 03:48 | | | REBOUND (DEF) by STEVENSON,NIEM |
| | 03:29 | 63-60 | H 3 | GOOD! 3PTR by FRANCIS,BRANDONE |
| GOOD! 3PTR by AHMAD,ESA | 03:10 | 63-63 | Т | |
| ASSIST by CARTER, JEVON | 03:10 | 50 00 | | |
| | 02:50 | 65-63 | H 2 | GOOD! LAYUP by CULVER, JARRETT [PNT] |
| GOOD! JUMPER by CARTER, JEVON | 02:30 | 65-65 | T | |
| FOUL by AHMAD,ESA | 02:07 | | | |
| | 02:07 | | | TIMEOUT MEDIA |
| | 02:07 | 66-65 | H 1 | GOOD! FT by STEVENSON, NIEM |
| | 02:07 | 67-65 | H 2 | GOOD! FT by STEVENSON, NIEM |
| | 02:07 | | | SUB IN: SMITH, ZHAIRE |
| | 02:07 | | | SUB IN: EVANS, KEENAN |
| | 02:07 | | | SUB OUT: STEVENSON, NIEM |
| | 02:07 | | | SUB OUT: CULVER, JARRETT |
| | 01:50 | | | FOUL by FRANCIS, BRANDONE |
| MISSED FT by KONATE, SAGABA | 01:50 | | | |
| REBOUND (DEADB) by TEAM | 01:50 | | | |
| | | | | |

| VISITORS: No. 2 West Virginia | Time | Score | Margin | HOME: Texas Tech |
|--------------------------------|-------|-------|--------|----------------------------------|
| GOOD! FT by KONATE,SAGABA | 01:50 | 67-66 | H 1 | |
| SUB IN: HARRIS, WESLEY | 01:50 | | | |
| SUB OUT: WEST,LAMONT | 01:50 | | | |
| | 01:50 | | | SUB IN: CULVER, JARRETT |
| | 01:50 | | | SUB OUT: GRAY, JUSTIN |
| FOUL by KONATE, SAGABA | 01:22 | | | |
| | 01:22 | 68-66 | H 2 | GOOD! FT by SMITH, ZHAIRE |
| | 01:22 | | | MISSED FT by SMITH, ZHAIRE |
| REBOUND (DEF) by KONATE,SAGABA | 01:22 | | | |
| TIMEOUT 30SEC | 01:16 | | | |
| SUB IN: WEST, LAMONT | 01:16 | | | |
| SUB OUT: HARRIS, WESLEY | 01:16 | | | |
| MISSED 3PTR by WEST, LAMONT | 01:07 | | | |
| • · · · | 01:07 | | | REBOUND (DEF) by ODIASE, NORENSE |
| | 00:39 | 70-66 | H 4 | GOOD! JUMPER by EVANS, KEENAN |
| MISSED JUMPER by CARTER, JEVON | 00:32 | | | . , |
| | 00:32 | | | REBOUND (DEF) by ODIASE, NORENSE |
| FOUL by KONATE, SAGABA | 00:29 | | | |
| | 00:29 | | | MISSED FT by ODIASE, NORENSE |
| | 00:29 | | | REBOUND (DEADB) by TEAM |
| | 00:29 | 71-66 | H 5 | GOOD! FT by ODIASE,NORENSE |
| | 00:29 | | | TIMEOUT 30SEC |
| SUB IN: BOLDEN, JAMES | 00:29 | | | |
| SUB OUT: WEST, LAMONT | 00:29 | | | |
| MISSED 3PTR by AHMAD,ESA | 00:19 | | | |
| | 00:19 | | | REBOUND (DEF) by SMITH,ZHAIRE |
| FOUL by MILES JR.,DAXTER | 00:15 | | | |
| | 00:15 | | | MISSED FT by SMITH, ZHAIRE |
| | 00:15 | | | REBOUND (DEADB) by TEAM |
| | 00:15 | 72-66 | H 6 | GOOD! FT by SMITH,ZHAIRE |
| | 00:15 | 12-00 | 110 | TIMEOUT 30SEC |
| SUB IN: WEST, LAMONT | 00:15 | | | TIMEOUT 303EC |
| SUB IN: HARRIS, WESLEY | 00:15 | | | |
| SUB OUT: MILES JR.,DAXTER | 00:15 | | | |
| SUB OUT: KONATE, SAGABA | 00:15 | | | |
| GOOD! LAYUP by AHMAD,ESA [PNT] | 00:15 | 72-68 | Η4 | |
| | | 72-00 | Π4 | |
| TIMEOUT TEAM | 00:07 | | | |
| | 00:06 | | | |
| | 00:05 | | | |
| | 00:05 | 70 74 | 11.4 | SUB OUT: CULVER, JARRETT |
| GOOD! 3PTR by CARTER, JEVON | 00:01 | 72-71 | H 1 | |
| | | | | |

No. 2 West Virginia 71, Texas Tech 72

| Period 2-only | In Paint | Off T/O | 2nd Chance | Fast Break | Bench | |
|---------------|-------------|------------|---------------|---------------|-------|------------------------|
| WVU | 4 | 3 | 7 | 0 | 9 | Score tied - 6 times |
| TTU | 16 | 6 | 0 | 2 | 17 | Lead changed - 2 times |

No. 2 West Virginia vs Texas Tech 1/13/2018; 1:05 p.m. at Lubbock, TX (United Supermarkets Arena) Scoring/Runs Reference



Period 1

| Period 1 | | | | | |
|---------------------------|-------|-------|--------|------|--------------------------------|
| No. 2 West Virginia | VRun | Score | Margin | HRun | Texas Tech |
| 18:29 - MILES JR. 3PTR | - | 3-0 | -3 | | |
| | | 3-2 | -1 | | GRAY LAYUP [P] [F] - 18:05 |
| | | 3-4 | 1 | 4-0 | SMITH DUNK [P] - 17:25 |
| 16:57 - KONATE LAYUP [P] | - | 5-4 | -1 | | |
| | | 5-6 | 1 | | HAMILTON IV JUMPER [P] - 16:32 |
| 16:18 - AHMAD 3PTR | - | 8-6 | -2 | | |
| 15:50 - CARTER 3PTR | 6-0 | 11-6 | -5 | | |
| 15:14 - BENDER LAYUP [P] | 8-0 | 13-6 | -7 | | |
| 14:39 - AHMAD JUMPER | 10-0 | 15-6 | -9 | | |
| | | 15-8 | -7 | | EVANS LAYUP [P] [F] - 12:47 |
| | | 15-9 | -6 | 3-0 | EVANS FT - 12:47 |
| | | 15-10 | -5 | 4-0 | EVANS FT - 10:50 |
| | | 15-11 | -4 | 5-0 | EVANS FT - 10:50 |
| 10:23 - KONATE JUMPER [P] | - | 17-11 | -6 | | |
| | | 17-12 | -5 | | EVANS FT - 09:53 |
| | | 17-13 | -4 | 2-0 | EVANS FT - 09:53 |
| | | 17-15 | -2 | 4-0 | GRAY JUMPER - 08:39 |
| | | 17-17 | 0 | 6-0 | SMITH LAYUP [P] [F] - 08:13 |
| | | 17-18 | 1 | 7-0 | SMITH FT - 08:12 |
| 06:32 - CARTER FT | - | 18-18 | 0 | | |
| 06:08 - AHMAD LAYUP [P] | 3-0 | 20-18 | -2 | | |
| 05:55 - WEST 3PTR | 6-0 | 23-18 | -5 | | |
| | | 23-20 | -3 | | EVANS DUNK [P] - 05:27 |
| 05:15 - CARTER 3PTR | - | 26-20 | -6 | | |
| | | 26-21 | -5 | | FRANCIS FT - 04:14 |
| | | 26-22 | -4 | 2-0 | FRANCIS FT - 04:14 |
| | | 26-25 | -1 | 5-0 | FRANCIS 3PTR - 03:46 |
| 03:23 - MILES JR. FT | - | 27-25 | -2 | | |
| 03:23 - MILES JR. FT | 2-0 | 28-25 | -3 | | |
| | | 28-26 | -2 | | STEVENSON FT - 02:59 |
| | | 28-27 | -1 | 2-0 | STEVENSON FT - 02:59 |
| | | 28-28 | 0 | 3-0 | FRANCIS FT - 02:44 |
| | | 28-29 | 1 | 4-0 | FRANCIS FT - 02:44 |
| 02:32 - CARTER 3PTR | - | 31-29 | -2 | 10 | |
| 01:48 - CARTER 3PTR | 6-0 | 34-29 | -2 | | |
| | 0.0 | 34-30 | -4 | | STEVENSON FT - 01:25 |
| | | 34-31 | -4 | 2-0 | STEVENSON FT - 01:25 |
| 01:00 - AHMAD LAYUP [P] | - | 36-31 | -5 | 20 | STEVENSONTT - 01.23 |
| 00:08 - CARTER JUMPER | - 4-0 | 38-31 | -7 | | |
| 00.00 - CARTER JUNFER | 4-0 | 30-31 | -1 | | |

No. 2 West Virginia vs Texas Tech 1/13/2018; 1:05 p.m. at Lubbock, TX (United Supermarkets Arena) Scoring/Runs Reference



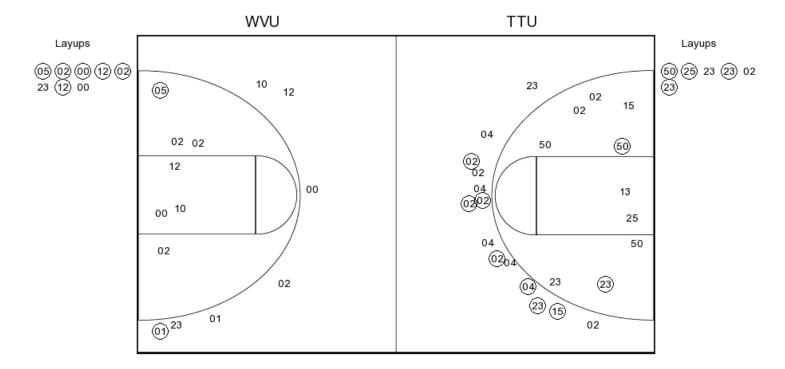
Period 2

| Period 2 | | | | | |
|--------------------------|------|-------|--------|------|--|
| No. 2 West Virginia | VRun | Score | Margin | HRun | Texas Tech |
| | | 38-32 | -6 | | EVANS FT - 19:38 |
| 17:59 - KONATE FT | - | 39-32 | -7 | | |
| 17:59 - KONATE FT | 2-0 | 40-32 | -8 | | |
| 17:08 - CARTER LAYUP [P] | 4-0 | 42-32 | -10 | | |
| | | 42-34 | -8 | | FRANCIS LAYUP [P] - 16:40 |
| 15:41 - CARTER JUMPER | - | 44-34 | -10 | | |
| | | 44-36 | -8 | | ODIASE LAYUP [P] - 15:19 |
| 13:57 - HARRIS FT | - | 45-36 | -9 | | |
| 13:57 - HARRIS FT | 2-0 | 46-36 | -10 | | |
| 12:58 - AHMAD FT | 3-0 | 47-36 | -11 | | |
| | | 47-38 | -9 | | SMITH DUNK [P] - 12:41 |
| | | 47-40 | -7 | 4-0 | CULVER LAYUP [P] - 12:00 |
| | | 47-43 | -4 | 7-0 | MORETTI 3PTR - 11:13 |
| | | 47-45 | -2 | 9-0 | EVANS LAYUP [P] [F] - 10:39 |
| 10:06 - AHMAD FT | - | 48-45 | -3 | | |
| 10:06 - AHMAD FT | 2-0 | 49-45 | -4 | | |
| | | 49-48 | -1 | | FRANCIS 3PTR - 09:46 |
| 09:03 - HARRIS 3PTR | - | 52-48 | -4 | | |
| 08:21 - AHMAD FT | 4-0 | 53-48 | -5 | | |
| | | 53-50 | -3 | | ODIASE LAYUP [P] - 08:04 |
| 07:49 - CARTER FT | - | 54-50 | -4 | | |
| 07:49 - CARTER FT | 2-0 | 55-50 | -5 | | |
| | | 55-51 | -4 | | EVANS FT - 07:24 |
| | | 55-52 | -3 | 2-0 | EVANS FT - 07:24 |
| | | 55-54 | -1 | 4-0 | EVANS JUMPER - 06:47 |
| | | 55-56 | 1 | 6-0 | FRANCIS JUMPER - 06:14 |
| 05:49 - CARTER JUMPER | - | 57-56 | -1 | | |
| | | 57-57 | 0 | | GRAY FT - 05:40 |
| | | 57-58 | 1 | 2-0 | GRAY FT - 05:40 |
| | | 57-60 | 3 | 4-0 | EVANS LAYUP [P] - 04:51 |
| 04:25 - HARRIS 3PTR | - | 60-60 | 0 | 10 | |
| | | 60-63 | 3 | | FRANCIS 3PTR - 03:29 |
| 03:10 - AHMAD 3PTR | - | 63-63 | 0 | | |
| | | 63-65 | 2 | | CULVER LAYUP [P] - 02:50 |
| 02:30 - CARTER JUMPER | | 65-65 | 0 | | |
| 02.30 - CARTER JOWF ER | - | 65-66 | 1 | | STEVENSON FT - 02:07 |
| | | 65-67 | 2 | 2-0 | STEVENSON FT - 02:07 STEVENSON FT - 02:07 |
| 01:50 - KONATE FT | - | 66-67 | 2 | 2-0 | 51EVENSON F1 - 02.07 |
| UT.50 - KONATE FT | - | | | | OMITU ET 04:00 |
| | | 66-68 | 2 | 2.0 | SMITH FT - 01:22 |
| | | 66-70 | 4 | 3-0 | EVANS JUMPER - 00:39 |
| | | 66-71 | 5 | 4-0 | ODIASE FT - 00:29 |
| | | 66-72 | 6 | 5-0 | SMITH FT - 00:15 |
| 00:06 - AHMAD LAYUP [P] | - | 68-72 | 4 | | |
| 00:01 - CARTER 3PTR | 5-0 | 71-72 | 1 | | |

No. 2 West Virginia vs Texas Tech OFFICIAL SHOT CHART 1/13/2018 at Lubbock, TX (United Supermarkets Arena)



PERIOD 1



WVU PERIOD 1

| FG Made | 14 |
|----------------|----|
| FG Attempted | 32 |
| 3PFG Made | 7 |
| 3PFG Attempted | 15 |

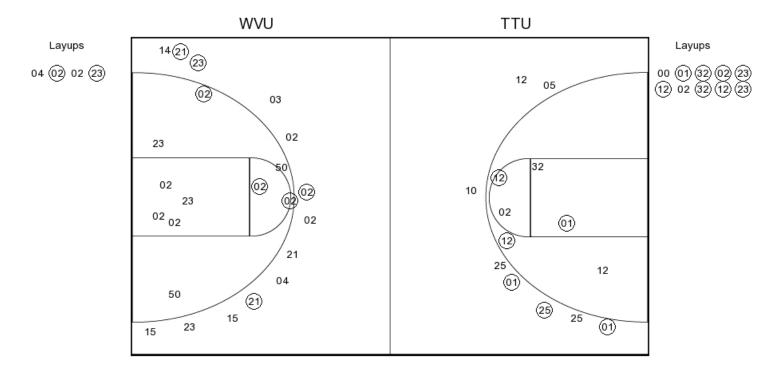
TTU PERIOD 1

| FG Made | 8 |
|----------------|----|
| FG Attempted | 20 |
| 3PFG Made | 1 |
| 3PFG Attempted | 7 |

No. 2 West Virginia vs Texas Tech OFFICIAL SHOT CHART 1/13/2018 at Lubbock, TX (United Supermarkets Arena)



PERIOD 2



WVU PERIOD 2

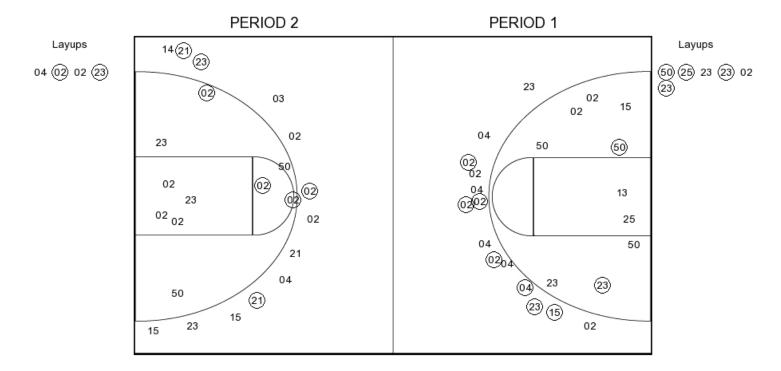
| FG Made | 9 |
|----------------|----|
| FG Attempted | 27 |
| 3PFG Made | 4 |
| 3PFG Attempted | 13 |

TTU PERIOD 2

| FG Made | 14 |
|----------------|----|
| FG Attempted | 24 |
| 3PFG Made | 3 |
| 3PFG Attempted | 8 |



No. 2 West Virginia



WVU PERIOD 1

| FG Made | 14 |
|----------------|----|
| FG Attempted | 32 |
| 3PFG Made | 7 |
| 3PFG Attempted | 15 |

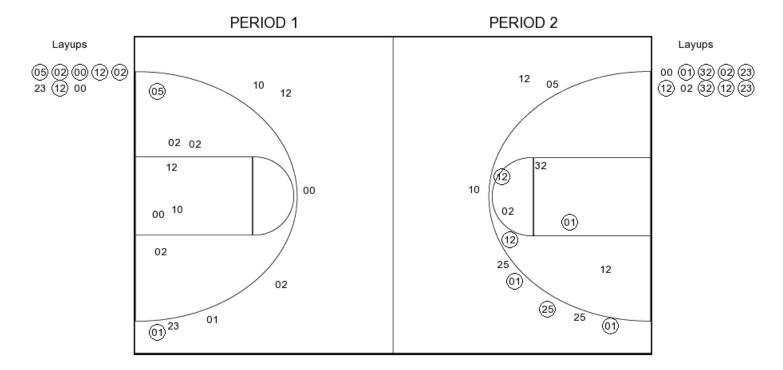
WVU PERIOD 2

| FG Made | 9 |
|----------------|----|
| FG Attempted | 27 |
| 3PFG Made | 4 |
| 3PFG Attempted | 13 |

No. 2 West Virginia vs Texas Tech OFFICIAL SHOT CHART 1/13/2018 at Lubbock, TX (United Supermarkets Arena)



Texas Tech



TTU PERIOD 1

| FG Made | 8 |
|----------------|----|
| FG Attempted | 20 |
| 3PFG Made | 1 |
| 3PFG Attempted | 7 |

TTU PERIOD 2

| FG Made | 14 |
|----------------|----|
| FG Attempted | 24 |
| 3PFG Made | 3 |
| 3PFG Attempted | 8 |