ARKANSAS VS. GEORGIA



2/2/2017 Fayetteville, Ark. (Bud Walton Arena)

FINAL STATS

UGA (10-11, 2-6 SEC)

69

66

ARKANSAS (13-8, 2-6 SEC)

Start Time: 7 p.m. Officials: Beverly Roberts, Felicia Grinter, Bruce Morris Attendance: 1603

Estimated Actual Attendance: 589 Fouled Out: Georgia, #23 Washington (1:39 4Q) Fouled Out: Arkansas, #21 Cosper (0:09.3 4Q)

Official Basketball Box Score -- Game Totals -- Final Statistics UGA vs ARKANSAS 2/2/2017 7 p.m. at Fayetteville, Ark. (Bud Walton Arena)

UGA 69 - 10-11, 2-6 SEC

| | | | - · · | 0.0 | | | | | | | | | | | |
|--|---|------------------|--|---|--|--|--|---|---|---|--|---|---|---|---|
| ## | Player | | Total FG-FGA | 3-Ptr FG-FGA | FT-FTA | Re Off | bound Def | IS Tot | PF | TP | А | то | Blk | Stl | Min |
| 01 | ARMBRISTER, SHANEA | g | 5-11 | 2-5 | 2-2 | 3 | 5 | 8 | 0 | 14 | 3 | 1 | 0 | 1 | 28 |
| 03 | PAUL, STEPHANIE | f | 0-4 | 0-2 | 0-0 | 2 | 4 | 6 | 2 | 0 | 1 | 1 | 0 | 0 | 21 |
| 11 | ROBERTS, PACHIS | g | 4-7 | 2-2 | 3-4 | 2 | 9 | 11 | 3 | 13 | 3 | 1 | 1 | 1 | 38 |
| 12 | CLARK, HALEY | g | 1-4 | 0-0 | 4-8 | 0 | 5 | 5 | 3 | 6 | 9 | 6 | 0 | 0 | 40 |
| 33 | ENGRAM, MACKENZIE | f | 2-10 | 0-2 | 3-5 | 2 | 4 | 6 | 1 | 7 | 1 | 2 | 0 | 0 | 20 |
| 04 | ROBINSON, CALIYA | | 9-14 | 0-2 | 2-4 | 2 | 7 | 9 | 4 | 20 | 2 | 2 | 7 | 0 | 26 |
| 23 | WASHINGTON, HALLE | | 2-3 | 0-0 | 1-2 | 0 | 1 | 1 | 5 | 5 | 0 | 0 | 1 | 1 | 14 |
| 24 | COSTA, SIMONE | | 1-4 | 0-1 | 2-2 | 0 | 0 | 0 | 0 | 4 | 1 | 1 | 0 | 0 | 14 |
| | TEAM | | | | | 1 | 1 | 2 | 0 | | | 0 | | | |
| | TOTALS | | 24-57 | 4-14 | 17-27 | 12 | 36 | 48 | 18 | 69 | 20 | 14 | 9 | 3 | 201 |
| | | | | | | | | | | | | Dead | oall R | ebou | inds: 7,2 |
| FG % | 1st Half: 14-32 43.8% 1st Qtr 8-19 42.1% | 2nd H 2nd Q | | | | | 24-57 7-15 | | 42.1% 46.7% | 4th C | Qtr | 3-10 | | 30 | .0% |
| 3FG % | 1st Half: 2-5 40.0% 1st Qtr 2-3 66.7% | 2nd H 2nd Q | | | | | 4-14 2-7 | | 28.6% 28.6% | 4th (| Otr | 0-2 | | 00 | .0% |
| FT % | 1st Half: 4-7 57.1% 1st Qtr 0-1 00.0% | 2nd H 2nd Q | alf: 13-2 | 0 65. | 0% Game | : | 17-27 5-8 | | 63.0% 62.5% | 4th C | | 8-12 | | | 6.7% |
| | 131 Q11 0-1 00.076 | | 4-0 | 00. | 1/0 010.00 | | 5-0 | | 02.3/0 | 4010 | عزاا | | | 00 | . / /0 |
| ٨RK | ANGAS 66 - 13-8 2-6 | SE(| ` | | | | | | | | | | | | |
| ARK | ANSAS 66 - 13-8, 2-6 | SEC | | 3-Ptr | | Re | ebound | ds | | | | | | | |
| | Player | | Total FG-FGA | 3-Ptr FG-FGA | FT-FTA | Off | ebound Def | Tot | | TP | A | то | Blk | Stl | Min |
| ## 00 | Player JACKSON,JESSICA | SEC | Total FG-FGA 6-23 | FG-FGA 3-10 | 11-16 | Off 5 | Def 0 | Tot 5 | 3 | 26 | A 1 | 1 | 2 | 0 | 34 |
| ## 00 03 | Player JACKSON,JESSICA MONK,MALICA | | Total FG-FGA 6-23 3-13 | FG-FGA 3-10 0-3 | 11-16 1-4 | 0ff 5 1 | Def 0 3 | Tot 5 4 | 3 3 | 26 7 | 1 4 | 1 3 | 2 0 | | 34 36 |
| ## 00 03 10 | Player JACKSON,JESSICA MONK,MALICA WILLIAMS,KIARA | f | Total FG-FGA 6-23 3-13 3-5 | FG-FGA 3-10 0-3 0-0 | 11-16 1-4 0-3 | Off 5 1 5 | Def 0 3 2 | Tot 5 4 7 | 3 3 0 | 26 7 6 | 1 4 2 | 1 3 1 | 2 0 0 | 0 3 1 | 34 36 22 |
| ## 00 03 10 14 | Player JACKSON,JESSICA MONK,MALICA WILLIAMS,KIARA MASON,JAILYN | f g c g | Total FG-FGA 6-23 3-13 3-5 3-11 | FG-FGA 3-10 0-3 0-0 2-3 | 11-16 1-4 0-3 0-0 | Off 5 1 5 1 | Def 0 3 2 3 | Tot 5 4 7 4 | 3 3 0 4 | 26 7 6 8 | 1 4 2 3 | 1 3 1 3 | 2 0 0 | 0 3 1 3 | 34 36 22 26 |
| ## 00 03 10 14 22 | Player JACKSON,JESSICA MONK,MALICA WILLIAMS,KIARA MASON,JAILYN ZIMMERMAN,BAILEY | f g c | Total FG-FGA 6-23 3-13 3-5 3-11 2-8 | FG-FGA 3-10 0-3 0-0 2-3 1-5 | 11-16 1-4 0-3 0-0 0-0 | Off 5 1 5 1 1 | Def 0 3 2 3 3 | Tot 5 4 7 4 4 4 | 3 3 0 4 2 | 26 7 6 8 5 | 1 4 2 3 0 | 1 3 1 3 0 | 2 0 0 0 | 0 3 1 3 0 | 34 36 22 26 24 |
| ## 00 03 10 14 22 02 | Player JACKSON,JESSICA MONK,MALICA WILLIAMS,KIARA MASON,JAILYN ZIMMERMAN,BAILEY WILSON,AALIYAH | f g c g | Total FG-FGA 6-23 3-13 3-5 3-11 2-8 1-9 | FG-FGA 3-10 0-3 0-0 2-3 1-5 0-2 | 11-16 1-4 0-3 0-0 0-0 0-0 | Off 5 1 5 1 1 1 2 | Def 0 3 2 3 3 3 1 | Tot 5 4 7 4 4 4 3 | 3 3 0 4 2 0 | 26 7 6 8 5 2 | 1 4 2 3 0 1 | 1 3 1 3 0 0 | 2 0 0 0 0 1 | 0 3 1 3 0 0 | 34 36 22 26 24 9 |
| ## 00 03 10 14 22 02 04 | Player JACKSON,JESSICA MONK,MALICA WILLIAMS,KIARA MASON,JAILYN ZIMMERMAN,BAILEY WILSON,AALIYAH SWENSON,KEIRYN | f g c g | Total FG-FGA 6-23 3-13 3-5 3-11 2-8 1-9 1-3 | FG-FGA 3-10 0-3 0-0 2-3 1-5 0-2 1-2 | 11-16 1-4 0-3 0-0 0-0 0-0 0-0 | Off 5 1 5 1 1 2 0 | Def 0 3 2 3 3 3 1 1 | Tot 5 4 7 4 4 3 3 1 | 3 3 0 4 2 0 3 | 26 7 6 8 5 2 3 | 1 4 2 3 0 1 | 1 3 1 3 0 0 0 0 | 2 0 0 0 1 0 | 0 3 1 3 0 0 1 | 34 36 22 26 24 9 14 |
| ## 00 03 10 14 22 02 04 20 | Player JACKSON,JESSICA MONK,MALICA WILLIAMS,KIARA MASON,JAILYN ZIMMERMAN,BAILEY WILSON,AALIYAH SWENSON,KEIRYN STOUT,SYDNEY | f g c g | Total FG-FGA 6-23 3-13 3-5 3-11 2-8 1-9 1-3 0-2 | FG-FGA 3-10 0-3 0-0 2-3 1-5 0-2 1-2 0-2 | 11-16 1-4 0-3 0-0 0-0 0-0 0-0 0-0 0-0 | Off 5 1 5 1 1 2 0 1 | Def 0 3 2 3 3 1 1 1 1 | Tot 5 4 7 4 4 3 1 2 | 3 3 0 4 2 0 3 2 | 26 7 6 8 5 2 3 0 | 1 4 2 3 0 1 0 0 | 1 3 1 3 0 0 0 0 0 | 2 0 0 0 1 0 0 | 0 3 1 3 0 0 1 0 | 34 36 22 26 24 9 14 6 |
| ## 00 03 10 14 22 02 04 20 21 | Player JACKSON,JESSICA MONK,MALICA WILLIAMS,KIARA MASON,JAILYN ZIMMERMAN,BAILEY WILSON,AALIYAH SWENSON,KEIRYN STOUT,SYDNEY COSPER,DEVIN | f g c g | Total FG-FGA 6-23 3-13 3-5 3-11 2-8 1-9 1-3 0-2 3-5 | FG-FGA 3-10 0-3 0-0 2-3 1-5 0-2 1-5 0-2 3-4 | 11-16 1-4 0-3 0-0 0-0 0-0 0-0 0-0 0-0 0-0 | Off 5 1 5 1 1 2 0 1 0 | Def 0 3 2 3 3 1 1 1 1 2 | Tot 5 4 7 4 4 3 1 2 2 | 3 3 0 4 2 0 3 2 5 | 26 7 6 8 5 2 3 0 9 | 1 4 2 3 0 1 0 0 1 | 1 3 1 3 0 0 0 0 0 0 0 | 2 0 0 1 0 0 1 0 | 0 3 1 3 0 0 1 0 1 0 | 34 36 22 26 24 9 14 6 24 |
| ## 00 03 10 14 22 02 04 20 | Player JACKSON,JESSICA MONK,MALICA WILLIAMS,KIARA MASON,JAILYN ZIMMERMAN,BAILEY WILSON,AALIYAH SWENSON,KEIRYN STOUT,SYDNEY COSPER,DEVIN COOLEY,ALECIA | f g c g | Total FG-FGA 6-23 3-13 3-5 3-11 2-8 1-9 1-3 0-2 | FG-FGA 3-10 0-3 0-0 2-3 1-5 0-2 1-2 0-2 | 11-16 1-4 0-3 0-0 0-0 0-0 0-0 0-0 0-0 | Off 5 1 5 1 1 2 0 1 0 0 | Def 0 3 2 3 3 1 1 1 1 2 0 | Tot 5 4 7 4 4 3 1 2 2 0 | 3 3 0 4 2 0 3 2 5 1 | 26 7 6 8 5 2 3 0 | 1 4 2 3 0 1 0 0 | 1 3 1 3 0 0 0 0 0 0 0 0 | 2 0 0 0 1 0 0 | 0 3 1 3 0 0 1 0 | 34 36 22 26 24 9 14 6 |
| ## 00 03 10 14 22 02 04 20 21 | Player JACKSON,JESSICA MONK,MALICA WILLIAMS,KIARA MASON,JAILYN ZIMMERMAN,BAILEY WILSON,AALIYAH SWENSON,KEIRYN STOUT,SYDNEY COSPER,DEVIN COOLEY,ALECIA TEAM | f g c g | Total FG-FGA 6-23 3-13 3-5 3-11 2-8 1-9 1-3 0-2 3-5 0-0 | FG-FGA 3-10 0-3 0-0 2-3 1-5 0-2 1-5 0-2 3-4 0-0 | 11-16 1-4 0-3 0-0 0-0 0-0 0-0 0-0 0-0 0-0 | Off 5 1 5 1 1 2 0 1 0 0 8 | Def 0 3 2 3 3 1 1 1 2 0 7 | Tot 5 4 7 4 4 3 1 2 2 0 15 | 3 3 0 4 2 0 3 2 5 1 0 | 26 7 6 8 5 2 3 0 9 0 | 1 4 2 3 0 1 0 1 0 | 1 3 1 3 0 0 0 0 0 0 0 0 1 | 2 0 0 1 0 1 0 1 0 | 0 3 1 3 0 0 1 0 1 0 | 34 36 22 26 24 9 14 6 24 5 |
| ## 00 03 10 14 22 02 04 20 21 | Player JACKSON,JESSICA MONK,MALICA WILLIAMS,KIARA MASON,JAILYN ZIMMERMAN,BAILEY WILSON,AALIYAH SWENSON,KEIRYN STOUT,SYDNEY COSPER,DEVIN COOLEY,ALECIA | f g c g | Total FG-FGA 6-23 3-13 3-5 3-11 2-8 1-9 1-3 0-2 3-5 | FG-FGA 3-10 0-3 0-0 2-3 1-5 0-2 1-5 0-2 3-4 | 11-16 1-4 0-3 0-0 0-0 0-0 0-0 0-0 0-0 0-0 | Off 5 1 5 1 1 2 0 1 0 0 | Def 0 3 2 3 3 1 1 1 1 2 0 | Tot 5 4 7 4 4 3 1 2 2 0 | 3 3 0 4 2 0 3 2 5 1 | 26 7 6 8 5 2 3 0 9 | 1 4 2 3 0 1 0 0 1 0 1 2 | 1 3 1 3 0 0 0 0 0 0 0 1 9 | 2 0 0 0 1 0 0 1 0 1 0 | 0 3 1 3 0 0 1 0 1 0 1 0 9 | 34 36 22 26 24 9 14 6 24 |

| FG % | 1st Half: | 11-42 | 26.2% | 2nd Half: | 11-37 | 29.7% | Game: | 22-79 | 27.8% | | | |
|-------|-----------|----------------|-------|-----------|-------|-------|---------|-------|-------|---------|------|-------|
| | 1st Qtr | 5-21 | 23.8% | 2nd Qtr | 6-21 | 28.6% | 3rd Qtr | 4-16 | 25.0% | 4th Qtr | 7-21 | 33.3% |
| 3FG % | 1st Half: | 6-16 | 37.5% | 2nd Half: | 4-15 | 26.7% | Game: | 10-31 | 32.3% | | | |
| | 1st Qtr | 3-10 | 30.0% | 2nd Qtr | 3-6 | 50.0% | 3rd Qtr | 1-7 | 14.3% | 4th Qtr | 3-8 | 37.5% |
| FT % | 1st Half: | 4-9 | 44.4% | 2nd Half: | 8-14 | 57.1% | Game: | 12-23 | 52.2% | | | |
| | 1st Qtr | 3-4 | 75.0% | 2nd Qtr | 1-5 | 20.0% | 3rd Qtr | 1-2 | 50.0% | 4th Qtr | 7-12 | 58.3% |
| | | — · · · | | | | | | | | | | |

Officials: Beverly Roberts, Felicia Grinter, Bruce Morris Technical Fouls: UGA- None. ARKANSAS- None. Attendance: 1603

Estimated Actual Attendance: 589

Fouled Out: Georgia, #23 Washington (1:39 4Q) Fouled Out: Arkansas, #21 Cosper (0:09.3 4Q)

| Score by periods | 1st | 2nd | 3rd | 4th | Total |
|------------------|-----|-----|-----|-----|-------|
| UGA | 18 | 16 | 21 | 14 | 69 |
| ARKANSAS | 16 | 16 | 10 | 24 | 66 |

Last FG - UGA 4th-05:12, AR 4th-00:11. Largest lead - UGA by 13 3rd-01:04; ARKANSAS by 8 2nd-07:04 UGA led for 26:41. AR led for 10:02. Game was tied for 3:17.

| Points | | | 2nd Chance | | Bench |
|--------|----|----|---------------|----|-------|
| UGA | 34 | 11 | 14 | 4 | 29 |
| AR | 24 | 13 | 14 | 13 | 14 |

Score tied - 5 times

Lead changed - 4 times

Official Basketball Box Score -- Game Totals -- First Half Statistics UGA vs ARKANSAS 2/2/2017 7 p.m. at Fayetteville, Ark. (Bud Walton Arena)

UGA 34 • 10-11, 2-6 SEC

| | | | | | Total | 3-Ptr | | Re | bound | ls | | | | | | | |
|-----------------------|-------------------------------|--------------------|-------------------------|-------------------------------|--------------------|--------|--------------------------------------|-----|-------------------------|-----|----|----|----|----|-----|-----|-----|
| ## | Player | | | | FG-FGA | FG-FGA | FT-FTA | Off | Def | Tot | PF | TP | Α | TO | Blk | Stl | Min |
| 01 | ARMB | RISTER, | SHANE | A g | 4-5 | 1-2 | 0-0 | 1 | 1 | 2 | 0 | 9 | 1 | 0 | 0 | 0 | 13 |
| 03 | PAUL, | STEPHA | NIE | f | 0-2 | 0-1 | 0-0 | 1 | 2 | 3 | 1 | 0 | 0 | 0 | 0 | 0 | 12 |
| 11 | ROBE | RTS,PAC | CHIS | g | 3-6 | 1-1 | 0-0 | 0 | 8 | 8 | 2 | 7 | 1 | 1 | 1 | 1 | 20 |
| 12 | CLAR | K,HALEY | | g | 1-4 | 0-0 | 1-2 | 0 | 1 | 1 | 1 | 3 | 7 | 2 | 0 | 0 | 20 |
| 33 | ENGR | AM,MAC | KENZIE | E f | 2-7 | 0-0 | 2-3 | 1 | 3 | 4 | 1 | 6 | 0 | 1 | 0 | 0 | 13 |
| 04 | ROBIN | ISON,CA | LIYA | | 4-7 | 0-0 | 1-2 | 1 | 4 | 5 | 1 | 9 | 2 | 0 | 5 | 0 | 12 |
| 23 | WASH | INGTON | I,HALLE | | 0-0 | 0-0 | 0-0 | 0 | 0 | 0 | 2 | 0 | 0 | 0 | 1 | 0 | 5 |
| 24 | COST | A,SIMON | ١E | | 0-1 | 0-1 | 0-0 | 0 | 0 | 0 | 0 | 0 | 0 | 0 | 0 | 0 | 5 |
| _ | TEAM | | | | | | | 1 | 0 | 1 | 0 | | | 0 | | | |
| | Totals | | | | 14-32 | 2-5 | 4-7 | 5 | 19 | 24 | 8 | 34 | 11 | 4 | 7 | 1 | 100 |
| FG % 3FG % FT % | 1st Qtr 1st Qtr 1st Qtr | 8-19 2-3 0-1 | 42.1% 66.7% 00.0% | 2nd Qtr 2nd Qtr 2nd Qtr | 6-13 0-2 4-6 | 00.0% | Half: 14-3 Half: 2-5 Half: 4-7 | | 43.89 40.09 57.19 | % | | | | | | | |

ARKANSAS 32 • 13-8, 2-6 SEC

| | | | | | Total | 3-Ptr | | Re | bound | s | | | | | | | |
|-----------------------|-------------------------------|-----------|-------------------------|-------------------------------|--------------------|---------|--|-----|-------------------------|-----|----|----|---|----|-----|-----|-----|
| ## | Player | | | | FG-FGA | FG-FGA | FT-FTA | Off | Def | Tot | PF | TP | Α | TO | Blk | Stl | Min |
| 00 | JACKS | ON,JESS | SICA | f | 3-11 | 3-5 | 3-4 | 0 | 0 | 0 | 0 | 12 | 1 | 0 | 1 | 0 | 17 |
| 03 | MONK | ,MALICA | | g | 2-7 | 0-2 | 1-2 | 0 | 0 | 0 | 0 | 5 | 1 | 1 | 0 | 0 | 17 |
| 10 | WILLIA | AMS,KIAR | RA | С | 2-4 | 0-0 | 0-3 | 4 | 2 | 6 | 0 | 4 | 2 | 1 | 0 | 0 | 13 |
| 14 | MASO | N,JAILYN | | g | 2-4 | 1-2 | 0-0 | 0 | 3 | 3 | 2 | 5 | 2 | 1 | 0 | 2 | 12 |
| 22 | ZIMME | ERMAN, BA | AILEY | f | 1-5 | 1-3 | 0-0 | 1 | 3 | 4 | 1 | 3 | 0 | 0 | 0 | 0 | 16 |
| 02 | WILSO | N,AALIYA | AH | | 0-7 | 0-1 | 0-0 | 2 | 1 | 3 | 0 | 0 | 1 | 0 | 1 | 0 | 7 |
| 04 | SWEN | SON,KEIF | RYN | | 0-0 | 0-0 | 0-0 | 0 | 1 | 1 | 2 | 0 | 0 | 0 | 0 | 0 | 2 |
| 20 | STOUT | Γ,SYDNE | Y | | 0-2 | 0-2 | 0-0 | 1 | 0 | 1 | 1 | 0 | 0 | 0 | 0 | 0 | 4 |
| 21 | COSPE | ER,DEVIN | 1 | | 1-2 | 1-1 | 0-0 | 0 | 0 | 0 | 2 | 3 | 0 | 0 | 1 | 0 | 8 |
| 35 | COOL | EY,ALECI | A | | 0-0 | 0-0 | 0-0 | 0 | 0 | 0 | 0 | 0 | 0 | 0 | 0 | 0 | 4 |
| | TEAM | | | | | | | 7 | 5 | 12 | 0 | | | 1 | | | |
| | Totals | | | | 11-42 | 6-16 | 4-9 | 15 | 15 | 30 | 8 | 32 | 7 | 4 | 3 | 2 | 100 |
| FG % 3FG % FT % | 1st Qtr 1st Qtr 1st Qtr | 3-10 | 23.8% 30.0% 75.0% | 2nd Qtr 2nd Qtr 2nd Qtr | 6-21 3-6 1-5 | 50.0% H | Half: 11-42 Half: 6-16 Half: 4-9 | | 26.2% 37.5% 44.4% | | | | | | | | |

Officials: Beverly Roberts, Felicia Grinter, Bruce Morris Technical Fouls: UGA- None. ARKANSAS- None. Estimated Actual Attendance: 589 Fouled Out: Georgia, #23 Washington (1:39 4Q) Fouled Out: Arkansas, #21 Cosper (0:09.3 4Q)

| Score by periods | 1st | 2nd | 3rd | 4th | Total |
|------------------|-----|-----|-----|-----|-------|
| UGA | 18 | 16 | 21 | 14 | 69 |
| ARKANSAS | 16 | 16 | 10 | 24 | 66 |

Off 2nd Fast In Points Paint T/O Chance Break Bench UGA 18 4 8 4 9 10 3 6 6 3

Last FG - UGA 2nd-01:10, AR 2nd-00:51.

UGA led for 6:41. AR led for 10:02. Game was tied for 3:17.

Score tied - 5 times Lead changed - 4 times

UGA vs ARKANSAS 2/2/2017; 7 p.m. at Fayetteville, Ark. (Bud Walton Arena) Period 1 Play-By-Play

| VISITORS: UGA | Time | Score | Margin | HOME: ARKANSAS |
|--|-------|-------|--------|---------------------------------------|
| GOOD! 3PTR by ARMBRISTER, SHANEA | 09:42 | 0-3 | V 3 | |
| ASSIST by CLARK, HALEY | 09:42 | | | |
| | 09:25 | | | MISSED LAYUP by JACKSON, JESSICA |
| REBOUND (DEF) by CLARK, HALEY | 09:25 | | | · · · |
| MISSED JUMPER by ROBERTS, PACHIS | 09:07 | | | |
| | 09:05 | | | REBOUND (DEF) by TEAM |
| | 08:54 | 3-3 | т | GOOD! 3PTR by MASON, JAILYN |
| | 08:54 | 0-0 | 1 | - |
| | | | 14.0 | ASSIST by MONK,MALICA |
| GOOD! 3PTR by ROBERTS, PACHIS | 08:34 | 3-6 | V 3 | |
| ASSIST by ARMBRISTER, SHANEA | 08:34 | | | |
| | 08:20 | | | MISSED JUMPER by MONK, MALICA |
| REBOUND (DEF) by ARMBRISTER, SHANEA | 08:20 | | | |
| MISSED 3PTR by ARMBRISTER, SHANEA | 08:11 | | | |
| | 08:11 | | | REBOUND (DEF) by MASON, JAILYN |
| | 08:03 | 6-6 | Т | GOOD! 3PTR by JACKSON, JESSICA [FB] |
| | 08:03 | | | ASSIST by MASON, JAILYN |
| MISSED LAYUP by ENGRAM,MACKENZIE | 07:45 | | | |
| | 07:45 | | | REBOUND (DEF) by ZIMMERMAN, BAILEY |
| | 07:43 | | | REDOOND (DEI) by ZIMMERIMAN, DAIEET |
| FOUL by ROBERTS, PACHIS | | 0.0 | 11.0 | |
| | 07:24 | 8-6 | H 2 | GOOD! LAYUP by WILLIAMS, KIARA [PNT] |
| MISSED JUMPER by CLARK, HALEY | 06:56 | | | |
| | 06:56 | | | REBOUND (DEF) by ZIMMERMAN, BAILEY |
| FOUL by CLARK, HALEY | 06:49 | | | |
| | 06:49 | 9-6 | H 3 | GOOD! FT by MONK, MALICA |
| | 06:49 | | | MISSED FT by MONK, MALICA |
| REBOUND (DEF) by ENGRAM, MACKENZIE | 06:49 | | | · · · · · · · · · · · · · · · · · · · |
| SUB IN: ROBINSON, CALIYA | 06:49 | | | |
| SUB OUT: PAUL, STEPHANIE | 06:49 | | | |
| GOOD! JUMPER by ARMBRISTER, SHANEA | 06:40 | 9-8 | H 1 | |
| | | 9-0 | пі | |
| ASSIST by ROBINSON, CALIYA | 06:40 | | | |
| | 06:23 | 11-8 | H 3 | GOOD! LAYUP by MONK, MALICA [PNT] |
| TURNOVER by ROBERTS, PACHIS | 06:04 | | | |
| | 06:02 | | | STEAL by MASON, JAILYN |
| | 05:58 | | | MISSED 3PTR by JACKSON, JESSICA |
| | 05:58 | | | REBOUND (OFF) by WILLIAMS, KIARA |
| | 05:38 | | | TURNOVER by WILLIAMS, KIARA |
| GOOD! JUMPER by CLARK, HALEY | 05:22 | 11-10 | H 1 | |
| ASSIST by ROBINSON, CALIYA | 05:22 | | | |
| | 05:03 | | | MISSED JUMPER by JACKSON, JESSICA |
| | | | | • |
| | 05:03 | | | REBOUND (OFF) by ZIMMERMAN, BAILEY |
| | 05:00 | | | MISSED JUMPER by ZIMMERMAN, BAILEY |
| BLOCK by ROBINSON, CALIYA | 05:00 | | | |
| | 05:00 | | | REBOUND (OFF) by TEAM |
| | 05:00 | | | TIMEOUT media |
| | 05:00 | | | SUB IN: SWENSON, KEIRYN |
| | 05:00 | | | SUB OUT: WILLIAMS, KIARA |
| FOUL by ROBINSON, CALIYA | 04:52 | | | , |
| | 04:52 | 12-10 | H 2 | GOOD! FT by JACKSON, JESSICA |
| | | | H 2 | |
| | 04:52 | 13-10 | | GOOD! FT by JACKSON, JESSICA |
| GOOD! LAYUP by ENGRAM, MACKENZIE [PNT] | 04:34 | 13-12 | H 1 | |
| ASSIST by CLARK, HALEY | 04:34 | | | |
| | 04:34 | | | FOUL by SWENSON, KEIRYN |
| MISSED FT by ENGRAM, MACKENZIE | 04:34 | | | |
| | 04:34 | | | REBOUND (DEF) by MASON, JAILYN |
| | 04:24 | | | MISSED 3PTR by ZIMMERMAN, BAILEY |
| REBOUND (DEF) by ROBERTS, PACHIS | 04:24 | | | · , - · · · |
| MISSED LAYUP by ROBINSON, CALIYA | 04:15 | | | |
| REBOUND (OFF) by ROBINSON, CALIYA | 04:15 | | | |
| TEDUDIND (UFF) BY NUDINOUN, UALITA | | | | |
| | 04:14 | | | FOUL by SWENSON, KEIRYN |

| VISITORS: UGA | Time | Score | Margin | HOME: ARKANSAS |
|---|-------|-------|--------|-------------------------------------|
| GOOD! JUMPER by ARMBRISTER, SHANEA | 04:14 | 13-14 | V 1 | |
| ASSIST by CLARK, HALEY | 04:14 | | | |
| | 04:14 | | | SUB IN: WILSON, AALIYAH |
| | 04:14 | | | SUB IN: COOLEY, ALECIA |
| | 04:14 | | | SUB OUT: SWENSON, KEIRYN |
| | 04:14 | | | SUB OUT: ZIMMERMAN, BAILEY |
| | 03:57 | | | MISSED JUMPER by WILSON, AALIYAH |
| REBOUND (DEF) by ROBERTS, PACHIS | 03:57 | | | MISSED JUMPER by WILSON, AALITAH |
| | | | | |
| MISSED JUMPER by ENGRAM, MACKENZIE | 03:45 | | | |
| REBOUND (OFF) by ARMBRISTER, SHANEA | 03:45 | | | |
| GOOD! LAYUP by ARMBRISTER, SHANEA [PNT] | 03:42 | 13-16 | V 3 | |
| | 03:13 | | | MISSED 3PTR by MASON, JAILYN |
| REBOUND (DEF) by ROBINSON, CALIYA | 03:13 | | | |
| MISSED JUMPER by ENGRAM, MACKENZIE | 03:02 | | | |
| | 03:02 | | | BLOCK by JACKSON, JESSICA |
| | 03:01 | | | REBOUND (DEF) by WILSON, AALIYAH |
| | 02:56 | 16-16 | Т | GOOD! 3PTR by JACKSON, JESSICA [FB] |
| | 02:56 | | | ASSIST by WILSON, AALIYAH |
| MISSED JUMPER by CLARK, HALEY | 02:29 | | | |
| · · | 02:29 | | | REBOUND (DEF) by TEAM |
| SUB IN: WASHINGTON, HALLE | 02:28 | | | ()-, |
| SUB OUT: ENGRAM,MACKENZIE | 02:28 | | | |
| | 02:28 | | | SUB IN: STOUT, SYDNEY |
| | 02:28 | | | SUB OUT: COOLEY, ALECIA |
| | 02:20 | | | |
| | | | | MISSED 3PTR by WILSON, AALIYAH |
| REBOUND (DEF) by ROBERTS, PACHIS | 02:18 | | | |
| MISSED LAYUP by ROBINSON, CALIYA | 02:09 | | | |
| | 02:09 | | | REBOUND (DEF) by MASON, JAILYN |
| | 02:01 | | | MISSED 3PTR by STOUT, SYDNEY |
| REBOUND (DEF) by ROBINSON, CALIYA | 02:01 | | | |
| GOOD! LAYUP by ROBERTS, PACHIS [FB/PNT] | 01:53 | 16-18 | V 2 | |
| ASSIST by CLARK, HALEY | 01:53 | | | |
| | 01:31 | | | MISSED JUMPER by WILSON, AALIYAH |
| | 01:31 | | | REBOUND (OFF) by WILSON, AALIYAH |
| | 01:26 | | | MISSED JUMPER by WILSON, AALIYAH |
| | 01:26 | | | REBOUND (OFF) by WILSON, AALIYAH |
| | 01:24 | | | MISSED JUMPER by WILSON, AALIYAH |
| BLOCK by ROBINSON, CALIYA | 01:24 | | | |
| | 01:24 | | | REBOUND (OFF) by TEAM |
| | 01:23 | | | MISSED JUMPER by MASON, JAILYN |
| REBOUND (DEF) by ENGRAM, MACKENZIE | 01:23 | | | |
| SUB IN: PAUL, STEPHANIE | 01:20 | | | |
| | 01:23 | | | |
| SUB IN: ENGRAM, MACKENZIE | | | | |
| SUB OUT: ARMBRISTER, SHANEA | 01:23 | | | |
| SUB OUT: ROBINSON,CALIYA | 01:23 | | | |
| | 01:23 | | | SUB IN: SWENSON, KEIRYN |
| | 01:23 | | | SUB OUT: JACKSON, JESSICA |
| | 01:14 | | | FOUL by STOUT, SYDNEY |
| | 01:14 | | | SUB IN: COSPER, DEVIN |
| | 01:14 | | | SUB OUT: MASON, JAILYN |
| MISSED JUMPER by ROBERTS, PACHIS | 01:04 | | | |
| | 01:04 | | | REBOUND (DEF) by SWENSON, KEIRYN |
| | 00:53 | | | MISSED 3PTR by STOUT, SYDNEY |
| REBOUND (DEF) by PAUL, STEPHANIE | 00:53 | | | |
| MISSED JUMPER by PAUL, STEPHANIE | 00:42 | | | |
| , ,- | 00:42 | | | REBOUND (DEF) by TEAM |
| | 00:06 | | | TURNOVER by TEAM |
| TURNOVER by CLARK, HALEY | 00:03 | | | |
| | 00:03 | | | MISSED 3PTR by MONK, MALICA |
| REBOUND (DEADB) by TEAM | 00:01 | | | WIGGED OF THE DY WORK, WALLOA |
| HEBOOND (DEADD) by TEAN | 00.01 | | | |

UGA 18, ARKANSAS 16

| Period 1-only | In Paint | Off T/O | 2nd Chance | Fast Break | Bench | |
|---------------|-------------|------------|---------------|---------------|-------|------------------------|
| UGA | 6 | 2 | 4 | 2 | 0 | Score tied - 0 times |
| AR | 4 | 0 | 2 | 6 | 0 | Lead changed - 2 times |

UGA vs ARKANSAS 2/2/2017; 7 p.m. at Fayetteville, Ark. (Bud Walton Arena) Period 2 Play-By-Play

| VISITORS: UGA | Time | Score | Margin | HOME: ARKANSAS |
|---------------------------------------|----------------|-------|--------|--|
| SUB IN: WASHINGTON, HALLE | 10:00 | | | |
| | 10:00 | | | SUB IN: COSPER, DEVIN |
| | 10:00 | | | SUB OUT: MONK,MALICA |
| | 09:50 | | | FOUL by MASON, JAILYN |
| | 09:50 | | | TURNOVER by MASON, JAILYN |
| FOUL by ENGRAM, MACKENZIE | 09:41 | | | |
| TURNOVER by ENGRAM, MACKENZIE | 09:41 | | | |
| | 09:28 | | | MISSED JUMPER by JACKSON, JESSICA |
| BLOCK by WASHINGTON, HALLE | 09:28 | | | |
| | 09:28 | | | REBOUND (OFF) by TEAM |
| | 09:18 | | | MISSED JUMPER by JACKSON, JESSICA |
| REBOUND (DEF) by PAUL, STEPHANIE | 09:18 | | | |
| MISSED JUMPER by ENGRAM, MACKENZIE | 08:54 | | | |
| | 08:54 | | | REBOUND (DEF) by TEAM |
| SUB IN: ROBINSON,CALIYA | 08:52 | | | |
| SUB OUT: ENGRAM,MACKENZIE | 08:52 | | | |
| | 08:38 | 19-18 | H 1 | GOOD! 3PTR by JACKSON, JESSICA |
| | 08:38 | | | ASSIST by WILLIAMS, KIARA |
| TURNOVER by CLARK, HALEY | 08:28 | | | |
| | 08:27 | | | STEAL by MASON, JAILYN |
| | 08:25 | 22-18 | H 4 | GOOD! 3PTR by COSPER, DEVIN |
| | 08:25 | - | | ASSIST by MASON, JAILYN |
| MISSED JUMPER by ROBERTS, PACHIS | 08:09 | | | ;- |
| | 08:09 | | | REBOUND (DEF) by WILLIAMS, KIARA |
| FOUL by WASHINGTON, HALLE | 08:05 | | | |
| SUB IN: COSTA,SIMONE | 08:05 | | | |
| SUB OUT: PAUL, STEPHANIE | 08:05 | | | |
| | 07:49 | 24-18 | H 6 | GOOD! LAYUP by MASON, JAILYN [PNT] |
| | 07:49 | 24 10 | 110 | ASSIST by WILLIAMS,KIARA |
| | 07:29 | | | FOUL by MASON, JAILYN |
| GOOD! FT by ROBINSON,CALIYA | 07:29 | 24-19 | H 5 | TOOL BY MASON, JAILTN |
| MISSED FT by ROBINSON,CALIYA | 07:29 | 24-19 | нJ | |
| MISSED FT by ROBINSON, CALITA | 07:29 | | | |
| | 07:29 | | | REBOUND (DEF) by WILLIAMS,KIARA SUB IN: MONK,MALICA |
| | 07:29 | | | SUB IN: MONK,MALICA SUB OUT: MASON,JAILYN |
| | | | | |
| | 07:18 | | | MISSED JUMPER by JACKSON, JESSICA |
| | 07:18 07:15 | | | |
| | | | | MISSED JUMPER by WILLIAMS, KIARA |
| BLOCK by ROBINSON, CALIYA | 07:15 | | | |
| | 07:13 | | | REBOUND (OFF) by WILLIAMS, KIARA |
| FOUL by WASHINGTON, HALLE | 07:12 | | | |
| | 07:12 | | | MISSED FT by WILLIAMS, KIARA |
| | 07:12 | | | REBOUND (DEADB) by TEAM |
| | 07:12 | | | MISSED FT by WILLIAMS, KIARA |
| | 07:12 | | | REBOUND (OFF) by WILLIAMS, KIARA |
| SUB OUT: WASHINGTON, HALLE | 07:12 | | | |
| | 07:04 | 27-19 | H 8 | GOOD! 3PTR by ZIMMERMAN, BAILEY |
| | 07:04 | | | ASSIST by JACKSON, JESSICA |
| TIMEOUT 30SEC | 07:01 | | | |
| GOOD! LAYUP by ROBINSON, CALIYA [PNT] | 06:44 | 27-21 | H 6 | |
| ASSIST by ROBERTS, PACHIS | 06:44 | | | |
| | 06:13 | | | MISSED 3PTR by MONK, MALICA |
| | 06:13 | | | REBOUND (OFF) by TEAM |
| FOUL by ROBERTS, PACHIS | 05:54 | | | |
| | 05:54 | 28-21 | H 7 | GOOD! FT by JACKSON, JESSICA |
| | 05:54 | | | MISSED FT by JACKSON, JESSICA |
| REBOUND (DEF) by ROBERTS, PACHIS | 05:54 | | | |
| MISSED 3PTR by COSTA, SIMONE | 05:40 | | | |
| - · · | 05:40 | | | BLOCK by COSPER, DEVIN |
| | 00.10 | | | |

| /ISITORS: UGA | Time | Score | Margin | HOME: ARKANSAS |
|---|-------|----------------|----------|-------------------------------------|
| REBOUND (OFF) by TEAM | 05:39 | | | |
| GOOD! LAYUP by ROBINSON, CALIYA [PNT] | 05:36 | 28-23 | H 5 | |
| ASSIST by CLARK, HALEY | 05:36 | | | |
| | 05:19 | | | MISSED JUMPER by MONK, MALICA |
| | 05:19 | | | REBOUND (OFF) by TEAM |
| SUB IN: PAUL, STEPHANIE | 05:17 | | | (-) -) |
| SUB OUT: ARMBRISTER, SHANEA | 05:17 | | | |
| SOB OOT. ANIMENIOTEN, SHANEA | 05:14 | | | |
| | | | | MISSED JUMPER by WILLIAMS, KIARA |
| BLOCK by ROBINSON, CALIYA | 05:14 | | | |
| REBOUND (DEF) by ROBERTS, PACHIS | 05:13 | | | |
| GOOD! LAYUP by ROBINSON, CALIYA [PNT] | 04:52 | 28-25 | H 3 | |
| | 04:30 | | | MISSED JUMPER by JACKSON, JESSICA |
| | 04:30 | | | REBOUND (OFF) by TEAM |
| | 04:20 | | | MISSED 3PTR by ZIMMERMAN, BAILEY |
| EBOUND (DEF) by ROBINSON,CALIYA | 04:20 | | | |
| | 03:54 | | | FOUL by COSPER, DEVIN |
| IISSED FT by CLARK, HALEY | 03:54 | | | |
| - | 03:54 | | | |
| EBOUND (DEADB) by TEAM | | ~~ ~~ | | |
| OOD! FT by CLARK, HALEY | 03:54 | 28-26 | H 2 | |
| | 03:54 | | | SUB IN: COOLEY, ALECIA |
| | 03:54 | | | SUB OUT: JACKSON, JESSICA |
| | 03:43 | 30-26 | H 4 | GOOD! LAYUP by WILLIAMS, KIARA [PNT |
| OUL by PAUL,STEPHANIE | 03:43 | | | |
| | 03:43 | | | MISSED FT by WILLIAMS, KIARA |
| EBOUND (DEF) by ROBINSON,CALIYA | 03:43 | | | |
| IISSED JUMPER by CLARK, HALEY | 03:22 | | | |
| ISOED JOINT ETT DY OLATIN, TALET | 03:22 | | | REBOUND (DEF) by TEAM |
| | | | | |
| | 03:03 | | | MISSED JUMPER by ZIMMERMAN, BAILEY |
| LOCK by ROBERTS, PACHIS | 03:03 | | | |
| | 03:02 | | | REBOUND (OFF) by TEAM |
| | 02:55 | | | MISSED JUMPER by COSPER, DEVIN |
| EBOUND (DEF) by ROBERTS, PACHIS | 02:55 | | | |
| | 02:46 | | | FOUL by COSPER, DEVIN |
| UB IN: ENGRAM,MACKENZIE | 02:46 | | | ,, |
| UB OUT: COSTA,SIMONE | 02:46 | | | |
| OB OUT. COOTA, SIMONE | 02:40 | | | SUB IN: WILSON, AALIYAH |
| | | | | |
| | 02:46 | | | SUB OUT: COSPER, DEVIN |
| IISSED JUMPER by ENGRAM, MACKENZIE | 02:43 | | | |
| | 02:43 | | | BLOCK by WILSON, AALIYAH |
| EBOUND (OFF) by PAUL, STEPHANIE | 02:42 | | | |
| IISSED JUMPER by ROBINSON, CALIYA | 02:36 | | | |
| | 02:36 | | | REBOUND (DEF) by ZIMMERMAN, BAILEY |
| | 02:29 | | | MISSED JUMPER by MONK,MALICA |
| | | | | |
| | 02:29 | | | |
| EBOUND (DEF) by ROBERTS, PACHIS | 02:27 | | | |
| OOD! LAYUP by ENGRAM,MACKENZIE [PNT] | 02:15 | 30-28 | H 2 | |
| SSIST by CLARK, HALEY | 02:15 | | | |
| | 01:57 | | | MISSED JUMPER by WILSON, AALIYAH |
| EBOUND (DEF) by ENGRAM,MACKENZIE | 01:57 | | | |
| OOD! LAYUP by ROBINSON, CALIYA [PNT] | 01:46 | 30-30 | Т | |
| SSIST by CLARK, HALEY | 01:46 | | | |
| ·, - , | 01:43 | | | TIMEOUT 30SEC |
| UB IN: ARMBRISTER, SHANEA | 01:43 | | | |
| - | | | | |
| UB OUT: ROBINSON,CALIYA | 01:43 | | | |
| | 01:43 | | | SUB IN: STOUT, SYDNEY |
| | 01:43 | | | SUB IN: JACKSON, JESSICA |
| | 01:43 | | | SUB OUT: COOLEY, ALECIA |
| | 01:43 | | | SUB OUT: WILLIAMS, KIARA |
| | 01:26 | | | MISSED 3PTR by JACKSON, JESSICA |
| | 01:26 | | | REBOUND (OFF) by STOUT, SYDNEY |
| | 01:14 | | | TURNOVER by MONK,MALICA |
| | 01.14 | | | |
| | | | | |
| • | 01:12 | 00.00 | | |
| GTEAL by ROBERTS,PACHIS GOOD! LAYUP by ROBERTS,PACHIS [FB/PNT] | | 30-32 32-32 | V 2 T | GOOD! JUMPER by MONK, MALICA [PNT] |

| VISITORS: UGA | Time | Score | Margin | HOME: ARKANSAS |
|------------------------------------|-------|-------|--------|----------------------------------|
| MISSED 3PTR by PAUL, STEPHANIE | 00:31 | | | |
| REBOUND (OFF) by ENGRAM, MACKENZIE | 00:31 | | | |
| | 00:30 | | | FOUL by ZIMMERMAN, BAILEY |
| GOOD! FT by ENGRAM, MACKENZIE | 00:30 | 32-33 | V 1 | |
| GOOD! FT by ENGRAM, MACKENZIE | 00:30 | 32-34 | V 2 | |
| | 00:00 | | | MISSED JUMPER by WILSON, AALIYAH |
| REBOUND (DEF) by ROBERTS, PACHIS | 00:00 | | | |

UGA 34, ARKANSAS 32

| Period 2-only | In Paint | Off T/O | 2nd Chance | Fast Break | Bench | |
|---------------|-------------|------------|---------------|---------------|-------|------------------------|
| UGA | 12 | 2 | 4 | 2 | 9 | Score tied - 2 times |
| AR | 6 | 3 | 4 | 0 | 3 | Lead changed - 2 times |

Official Basketball Box Score -- Game Totals -- Second Half Statistics UGA vs ARKANSAS 2/2/2017 7 p.m. at Fayetteville, Ark. (Bud Walton Arena)

UGA 35 • 10-11, 2-6 SEC

| | | | | | Total | 3-Ptr | | Re | bound | ls | | | | | | | |
|-----------------------|-------------------------------|--------------------|-------------------------|-------------------------------|---------------------|--------|---------------------------------------|-----|----------------------|-----|----|----|---|----|-----|-----|-----|
| ## | Player | | | | FG-FGA | FG-FGA | FT-FTA | Off | Def | Tot | PF | TP | Α | TO | Blk | Stl | Min |
| 01 | ARMB | RISTER, | SHANE | A g | 1-6 | 1-3 | 2-2 | 2 | 4 | 6 | 0 | 5 | 2 | 1 | 0 | 1 | 15 |
| 03 | PAUL, | STEPHA | NIE | f | 0-2 | 0-1 | 0-0 | 1 | 2 | 3 | 1 | 0 | 1 | 1 | 0 | 0 | 9 |
| 11 | ROBE | RTS,PAC | CHIS | g | 1-1 | 1-1 | 3-4 | 2 | 1 | 3 | 1 | 6 | 2 | 0 | 0 | 0 | 18 |
| 12 | CLAR | K,HALEY | , | g | 0-0 | 0-0 | 3-6 | 0 | 4 | 4 | 2 | 3 | 2 | 4 | 0 | 0 | 20 |
| 33 | ENGR | AM,MAC | KENZIE | f | 0-3 | 0-2 | 1-2 | 1 | 1 | 2 | 0 | 1 | 1 | 1 | 0 | 0 | 7 |
| 04 | ROBIN | ISON,CA | ALIYA | | 5-7 | 0-2 | 1-2 | 1 | 3 | 4 | 3 | 11 | 0 | 2 | 2 | 0 | 14 |
| 23 | WASH | INGTON | I,HALLE | | 2-3 | 0-0 | 1-2 | 0 | 1 | 1 | 3 | 5 | 0 | 0 | 0 | 1 | 9 |
| 24 | COST | A,SIMON | NE | | 1-3 | 0-0 | 2-2 | 0 | 0 | 0 | 0 | 4 | 1 | 1 | 0 | 0 | 9 |
| | TEAM | | | | | | | 0 | 1 | 1 | 0 | | | 0 | | | |
| | Totals | | | | 10-25 | 2-9 | 13-20 | 7 | 17 | 24 | 10 | 35 | 9 | 10 | 2 | 2 | 101 |
| FG % 3FG % FT % | 3rd Qtr 3rd Qtr 3rd Qtr | 7-15 2-7 5-8 | 46.7% 28.6% 62.5% | 4th Qtr 4th Qtr 4th Qtr | 3-10 0-2 8-12 | 00.0% | Half: 10-2 Half: 2-9 Half: 13-2 |) | 40.0 40.0 65.0 | % | | | | | | | |

ARKANSAS 34 • 13-8, 2-6 SEC

| | | | | Total | 3-Ptr | | Re | bound | s | | | | | | | |
|-----------------------|--|-------------------------|-------------------------------|---------------------|---------|--|-----|-------------------------|-----|----|----|---|----|-----|-----|-----|
| ## | Player | | | FG-FGA | FG-FGA | FT-FTA | Off | Def | Tot | PF | TP | Α | TO | Blk | Stl | Min |
| 00 | JACKSON, JES | SSICA | f | 3-12 | 0-5 | 8-12 | 5 | 0 | 5 | 3 | 14 | 0 | 1 | 1 | 0 | 17 |
| 03 | MONK, MALIC | A | g | 1-6 | 0-1 | 0-2 | 1 | 3 | 4 | 3 | 2 | 3 | 2 | 0 | 3 | 19 |
| 10 | WILLIAMS, KIA | ARA | С | 1-1 | 0-0 | 0-0 | 1 | 0 | 1 | 0 | 2 | 0 | 0 | 0 | 1 | 9 |
| 14 | MASON, JAILY | 'N | g | 1-7 | 1-1 | 0-0 | 1 | 0 | 1 | 2 | 3 | 1 | 2 | 0 | 1 | 14 |
| 22 | ZIMMERMAN, | BAILEY | f | 1-3 | 0-2 | 0-0 | 0 | 0 | 0 | 1 | 2 | 0 | 0 | 0 | 0 | 8 |
| 02 | WILSON, AALI | YAH | | 1-2 | 0-1 | 0-0 | 0 | 0 | 0 | 0 | 2 | 0 | 0 | 0 | 0 | 2 |
| 04 | SWENSON, KE | IRYN | | 1-3 | 1-2 | 0-0 | 0 | 0 | 0 | 1 | 3 | 0 | 0 | 0 | 1 | 12 |
| 20 | STOUT,SYDN | EY | | 0-0 | 0-0 | 0-0 | 0 | 1 | 1 | 1 | 0 | 0 | 0 | 0 | 0 | 2 |
| 21 | COSPER, DEV | IN | | 2-3 | 2-3 | 0-0 | 0 | 2 | 2 | 3 | 6 | 1 | 0 | 0 | 1 | 16 |
| 35 | COOLEY,ALE | CIA | | 0-0 | 0-0 | 0-0 | 0 | 0 | 0 | 1 | 0 | 0 | 0 | 0 | 0 | 1 |
| | TEAM | | | | | | 1 | 2 | 3 | 0 | | | 0 | | | |
| | Totals | | | 11-37 | 4-15 | 8-14 | 9 | 8 | 17 | 15 | 34 | 5 | 5 | 1 | 7 | 100 |
| FG % 3FG % FT % | 3rd Qtr 4-16 3rd Qtr 1-7 3rd Qtr 1-2 | 25.0% 14.3% 50.0% | 4th Qtr 4th Qtr 4th Qtr | 7-21 3-8 7-12 | 37.5% H | lalf: 11-3 lalf: 4-15 lalf: 8-14 | 5 | 29.7% 37.5% 57.1% | 6 | | | | | | | |

Officials: Beverly Roberts, Felicia Grinter, Bruce Morris Technical Fouls: UGA- None. ARKANSAS- None. Estimated Actual Attendance: 589 Fouled Out: Georgia, #23 Washington (1:39 4Q) Fouled Out: Arkansas, #21 Cosper (0:09.3 4Q)

| Score by periods | 1st | 2nd | 3rd | 4th | Total |
|------------------|-----|-----|-----|-----|-------|
| UGA | 18 | 16 | 21 | 14 | 69 |
| ARKANSAS | 16 | 16 | 10 | 24 | 66 |

Off 2nd Fast In Points Paint T/O Chance Break Bench UGA 16 7 6 0 20 7 14 10 7 11

Last FG - UGA 4th-05:12, AR 4th-00:11.

UGA led for 20:00. AR led for 0:00. Game was tied for 0:00.

Score tied - 0 times Lead changed - 0 times

UGA vs ARKANSAS 2/2/2017; 7 p.m. at Fayetteville, Ark. (Bud Walton Arena) Period 3 Play-By-Play

| VISITORS: UGA | Time | Score | Margin | HOME: ARKANSAS |
|--|-------------------------|-------|--------|---|
| SUB IN: ROBINSON,CALIYA | 10:00 | | | |
| SUB OUT: PAUL, STEPHANIE | 10:00 | | | |
| GOOD! LAYUP by ROBINSON, CALIYA [PNT] | 09:52 | 32-36 | V 4 | |
| ASSIST by ROBERTS, PACHIS | 09:52 | | | |
| | 09:36 | | | MISSED JUMPER by MONK, MALICA |
| | 09:36 | | | REBOUND (OFF) by WILLIAMS, KIARA |
| | 09:25 | | | MISSED JUMPER by JACKSON, JESSICA |
| BLOCK by ROBINSON, CALIYA | 09:25 | | | |
| | 09:24 | | | REBOUND (OFF) by JACKSON, JESSICA |
| | 09:17 | | | MISSED JUMPER by JACKSON, JESSICA |
| REBOUND (DEF) by ROBINSON, CALIYA | 09:17 | | | |
| MISSED 3PTR by ROBINSON, CALIYA | 09:07 | | | |
| | 09:07 | | | REBOUND (DEF) by MONK, MALICA |
| | 08:39 | | | MISSED LAYUP by MASON, JAILYN |
| REBOUND (DEF) by CLARK, HALEY | 08:39 | | | |
| TURNOVER by CLARK, HALEY | 08:35 | | | |
| | 08:34 | | | STEAL by MONK, MALICA |
| | 08:33 | 34-36 | V 2 | GOOD! LAYUP by WILLIAMS, KIARA [PNT] |
| GOOD! 3PTR by ARMBRISTER, SHANEA | 08:17 | 34-39 | V 5 | |
| ASSIST by CLARK, HALEY | 08:17 | | | |
| SUB IN: WASHINGTON, HALLE | 08:13 | | | |
| SUB OUT: ROBINSON,CALIYA | 08:13 | | | |
| | 07:55 | | | TURNOVER by JACKSON, JESSICA |
| STEAL by WASHINGTON, HALLE | 07:53 | | | |
| | 07:42 | | | SUB IN: SWENSON, KEIRYN |
| | 07:42 | | | SUB OUT: JACKSON, JESSICA |
| MISSED 3PTR by ENGRAM, MACKENZIE | 07:41 | | | |
| REBOUND (OFF) by ARMBRISTER, SHANEA | 07:41 | | | |
| MISSED 3PTR by ARMBRISTER, SHANEA | 07:22 | | | |
| REBOUND (OFF) by ENGRAM,MACKENZIE | 07:22 | | | |
| GOOD! 3PTR by ROBERTS, PACHIS | 07:16 | 34-42 | V 8 | |
| ASSIST by ENGRAM,MACKENZIE | 07:16 | 0.1.1 | | |
| ······································ | 06:55 | 36-42 | V 6 | GOOD! LAYUP by ZIMMERMAN, BAILEY [PNT] |
| | 06:55 | | | ASSIST by MASON, JAILYN |
| | 06:44 | | | FOUL by ZIMMERMAN, BAILEY |
| TURNOVER by ENGRAM, MACKENZIE | 06:36 | | | |
| | 06:35 | | | STEAL by WILLIAMS, KIARA |
| | 06:23 | | | FOUL by MASON, JAILYN |
| | 06:23 | | | TURNOVER by MASON, JAILYN |
| | 06:23 | | | SUB IN: COSPER, DEVIN |
| | 06:23 | | | SUB OUT: MASON, JAILYN |
| MISSED 3PTR by ENGRAM, MACKENZIE | 06:10 | | | |
| | 06:10 | | | REBOUND (DEF) by TEAM |
| | 05:59 | | | MISSED 3PTR by ZIMMERMAN.BAILEY |
| | 05:59 | | | MISSED SFIR by ZIMMERMAN, BAILET |
| REBOUND (DEF) by ENGRAM,MACKENZIE GOOD! LAYUP by WASHINGTON,HALLE [PNT] | 05:59 | 36-44 | V 8 | |
| | 05:47 | 30-44 | vo | |
| ASSIST by ARMBRISTER, SHANEA | | | | |
| | 05:28 05:28 | | | MISSED JUMPER by SWENSON, KEIRYN |
| REBOUND (DEF) by CLARK, HALEY | | | | |
| MISSED JUMPER by ENGRAM, MACKENZIE | 05:19 | | | |
| | 05:19 | | | REBOUND (DEADB) by TEAM |
| FOUL by ROBERTS, PACHIS | 05:17 | | | |
| SUB IN: PAUL, STEPHANIE | 05:17 | | | |
| STILL INTERNETANT CALLWA | 06.17 | | | |
| SUB IN: ROBINSON, CALIYA | 05:17 | | | |
| SUB OUT: ROBERTS, PACHIS | 05:17 | | | |
| | 05:17 05:17 | | | |
| SUB OUT: ROBERTS, PACHIS | 05:17 05:17 05:17 | | | SUB IN: JACKSON, JESSICA |
| SUB OUT: ROBERTS, PACHIS | 05:17 05:17 | | | SUB IN: JACKSON,JESSICA SUB IN: COOLEY,ALECIA SUB OUT: SWENSON,KEIRYN |

| VISITORS: UGA | Time | Score | Margin | HOME: ARKANSAS |
|---|----------------|-------|--------|--------------------------------------|
| | 05:17 | | | SUB OUT: WILLIAMS, KIARA |
| | 05:02 | 39-44 | V 5 | GOOD! 3PTR by COSPER, DEVIN |
| GOOD! LAYUP by WASHINGTON, HALLE [PNT] | 04:49 | 39-46 | V 7 | |
| ASSIST by CLARK, HALEY | 04:49 | | | |
| | 04:27 | | | MISSED 3PTR by JACKSON, JESSICA |
| REBOUND (DEF) by ROBINSON, CALIYA | 04:27 | | | |
| | 04:10 | | | FOUL by COOLEY, ALECIA |
| | 04:10 | | | |
| MISSED FT by WASHINGTON, HALLE | 04:10 | | | |
| REBOUND (DEADB) by TEAM | 04:10 | 00.47 | N/O | |
| GOOD! FT by WASHINGTON, HALLE | 04:10 | 39-47 | V 8 | |
| | 04:10 | | | SUB IN: STOUT, SYDNEY |
| | 04:10 | | | |
| | 03:44 03:44 | | | MISSED 3PTR by JACKSON, JESSICA |
| REBOUND (DEF) by CLARK,HALEY MISSED JUMPER by WASHINGTON,HALLE | 03:44 | | | |
| REBOUND (OFF) by ROBINSON,CALIYA | 03:32 | | | |
| REBOUND (OFF) by ROBINSON, CALITA | 03:18 | | | FOUL by JACKSON, JESSICA |
| MISSED FT by ROBINSON, CALIYA | 03:18 | | | |
| REBOUND (DEADB) by TEAM | 03:18 | | | |
| GOOD! FT by ROBINSON,CALIYA | 03:18 | 39-48 | V 9 | |
| SUB IN: ROBERTS, PACHIS | 03:18 | 00-+0 | V S | |
| SUB IN: ENGRAM, MACKENZIE | 03:18 | | | |
| SUB OUT: ARMBRISTER, SHANEA | 03:18 | | | |
| SUB OUT: ROBINSON,CALIYA | 03:18 | | | |
| | 03:18 | | | SUB IN: SWENSON, KEIRYN |
| | 03:18 | | | SUB OUT: ZIMMERMAN, BAILEY |
| | 03:08 | | | MISSED 3PTR by COSPER, DEVIN |
| REBOUND (DEF) by WASHINGTON, HALLE | 03:08 | | | |
| | 02:55 | | | FOUL by STOUT, SYDNEY |
| GOOD! FT by ENGRAM, MACKENZIE | 02:55 | 39-49 | V 10 | |
| MISSED FT by ENGRAM, MACKENZIE | 02:55 | | | |
| | 02:55 | | | REBOUND (DEF) by STOUT, SYDNEY |
| FOUL by WASHINGTON, HALLE | 02:38 | | | |
| | 02:38 | | | MISSED FT by JACKSON, JESSICA |
| | 02:38 | | | REBOUND (DEADB) by TEAM |
| | 02:38 | 40-49 | V 9 | GOOD! FT by JACKSON, JESSICA |
| SUB IN: COSTA, SIMONE | 02:38 | | | |
| SUB OUT: WASHINGTON, HALLE | 02:38 | | | |
| MISSED 3PTR by PAUL, STEPHANIE | 02:15 | | | |
| REBOUND (OFF) by ROBERTS, PACHIS | 02:15 | | | |
| | 02:08 | | | SUB IN: WILSON, AALIYAH |
| | 02:08 | | | SUB IN: WILLIAMS, KIARA |
| | 02:08 | | | SUB OUT: STOUT, SYDNEY |
| | 02:08 | | | SUB OUT: SWENSON, KEIRYN |
| MISSED LAYUP by COSTA, SIMONE | 01:59 | | | |
| REBOUND (OFF) by PAUL, STEPHANIE | 01:59 | | | |
| | 01:44 | | | FOUL by COSPER, DEVIN |
| GOOD! FT by COSTA, SIMONE | 01:44 | 40-50 | V 10 | |
| GOOD! FT by COSTA, SIMONE | 01:44 | 40-51 | V 11 | |
| | 01:32 | | | MISSED LAYUP by MONK, MALICA |
| | 01:32 | | | REBOUND (OFF) by MONK, MALICA |
| SUB IN: ROBINSON, CALIYA | 01:28 | | | |
| SUB OUT: ENGRAM,MACKENZIE | 01:28 | | | |
| | 01:22 | | | MISSED 3PTR by WILSON, AALIYAH |
| | 01:22 | 10 50 | 11.10 | |
| GOOD! LAYUP by COSTA, SIMONE [PNT] | 01:04 | 40-53 | V 13 | |
| | 00:50 | 42-53 | V 11 | GOOD! LAYUP by WILSON, AALIYAH [PNT] |
| | 00:50 | 40.55 | 140 | ASSIST by MONK, MALICA |
| GOOD! LAYUP by ROBINSON, CALIYA [PNT] | 00:19 | 42-55 | V 13 | |
| ASSIST by ROBERTS, PACHIS | 00:19 | | | |
| | 00:02 | | | MISSED 3PTR by JACKSON, JESSICA |
| REBOUND (DEF) by PAUL, STEPHANIE | 00:02 | | | |
| | | | | |

UGA 69, ARKANSAS 66

| Period 3-only | In Paint | Off T/O | 2nd Chance | Fast Break | Bench | |
|---------------|-------------|------------|---------------|---------------|-------|------------------------|
| UGA | 10 | 3 | 6 | 0 | 14 | Score tied - 0 times |
| AR | 6 | 2 | 0 | 0 | 5 | Lead changed - 0 times |

UGA vs ARKANSAS 2/2/2017; 7 p.m. at Fayetteville, Ark. (Bud Walton Arena) Period 4 Play-By-Play

| VISITORS: UGA | Time | Score | Margin | HOME: ARKANSAS |
|---|-------|-------|--------|--|
| SUB IN: COSTA, SIMONE | 10:00 | | | |
| SUB IN: ROBINSON,CALIYA | 10:00 | | | |
| SUB OUT: ARMBRISTER, SHANEA | 10:00 | | | |
| SUB OUT: ENGRAM, MACKENZIE | 10:00 | | | |
| | 10:00 | | | SUB IN: COSPER, DEVIN |
| | 10:00 | | | SUB OUT: MONK, MALICA |
| | 09:31 | | | MISSED 3PTR by ZIMMERMAN, BAILEY |
| | 09:31 | | | REBOUND (OFF) by JACKSON, JESSICA |
| FOUL by PAUL, STEPHANIE | 09:28 | | | |
| | 09:28 | | | MISSED FT by JACKSON, JESSICA |
| | 09:28 | | | REBOUND (DEADB) by TEAM |
| | 09:28 | 43-55 | V 12 | GOOD! FT by JACKSON, JESSICA |
| | 09:28 | | | SUB IN: MONK, MALICA |
| | 09:28 | | | SUB OUT: ZIMMERMAN, BAILEY |
| TURNOVER by CLARK, HALEY | 09:15 | | | |
| | 09:14 | | | STEAL by MONK, MALICA |
| FOUL by CLARK, HALEY | 09:13 | | | |
| | 09:13 | | | MISSED FT by MONK, MALICA |
| | 09:13 | | | REBOUND (DEADB) by TEAM |
| | 09:13 | | | MISSED FT by MONK, MALICA |
| REBOUND (DEF) by PAUL, STEPHANIE | 09:13 | | | |
| TURNOVER by PAUL, STEPHANIE | 09:09 | | | |
| | 09:08 | | | STEAL by COSPER, DEVIN |
| | 08:49 | | | MISSED JUMPER by MASON, JAILYN |
| BLOCK by ROBINSON, CALIYA | 08:49 | | | |
| | 08:48 | | | REBOUND (OFF) by TEAM |
| SUB IN: ARMBRISTER, SHANEA | 08:46 | | | |
| SUB OUT: PAUL, STEPHANIE | 08:46 | | | |
| FOUL by ROBINSON, CALIYA | 08:41 | | | |
| | 08:41 | 44-55 | V 11 | GOOD! FT by JACKSON, JESSICA |
| | 08:41 | 45-55 | V 10 | GOOD! FT by JACKSON, JESSICA |
| TURNOVER by COSTA, SIMONE | 08:35 | | | · |
| | 08:33 | | | STEAL by MONK, MALICA |
| | 08:20 | | | MISSED JUMPER by JACKSON, JESSICA |
| REBOUND (DEF) by ROBERTS, PACHIS | 08:20 | | | |
| | 08:12 | | | FOUL by COSPER, DEVIN |
| MISSED JUMPER by ARMBRISTER, SHANEA | 08:09 | | | |
| | 08:09 | | | BLOCK by JACKSON, JESSICA |
| | 08:08 | | | REBOUND (DEF) by MONK, MALICA |
| | 08:04 | | | TURNOVER by MONK, MALICA |
| GOOD! LAYUP by ROBINSON, CALIYA [PNT] | 07:52 | 45-57 | V 12 | |
| ASSIST by COSTA, SIMONE | 07:52 | | | |
| | 07:35 | | | TURNOVER by MONK, MALICA |
| TIMEOUT 30SEC | 07:35 | | | |
| | 07:35 | | | SUB IN: SWENSON, KEIRYN |
| | 07:35 | | | SUB OUT: WILLIAMS, KIARA |
| TURNOVER by ARMBRISTER, SHANEA | 07:34 | | | |
| · • · · · • • • • • • • • • • • • • • • | 07:33 | | | STEAL by SWENSON, KEIRYN |
| | 07:28 | 47-57 | V 10 | GOOD! LAYUP by JACKSON, JESSICA [FB/PNT] |
| GOOD! LAYUP by ROBINSON, CALIYA [PNT] | 07:13 | 47-59 | V 12 | |
| ASSIST by ARMBRISTER, SHANEA | 07:13 | | | |
| | 06:57 | | | MISSED 3PTR by JACKSON, JESSICA |
| REBOUND (DEF) by ARMBRISTER, SHANEA | 06:57 | | | |
| MISSED LAYUP by ARMBRISTER, SHANEA | 06:43 | | | |
| REBOUND (OFF) by ROBERTS, PACHIS | 06:43 | | | |
| MISSED 3PTR by ROBINSON,CALIYA | 06:37 | | | |
| | 06:37 | | | REBOUND (DEF) by TEAM |
| FOUL by ROBINSON, CALIYA | 06:15 | | | |
| | 06:09 | 50-59 | V 9 | GOOD! 3PTR by MASON, JAILYN |
| | 00.00 | 50 55 | | |

| ISITORS: UGA | Time | Score | Margin | HOME: ARKANSAS |
|--|----------------|-------|-------------|---------------------------------------|
| | 06:09 | | | ASSIST by MONK, MALICA |
| URNOVER by CLARK, HALEY | 05:52 | | | |
| | 05:51 | | | STEAL by MASON, JAILYN |
| | 05:47 | | | MISSED LAYUP by MASON, JAILYN |
| EBOUND (DEF) by ARMBRISTER, SHANEA | 05:47 | | | |
| | 05:41 | | | FOUL by JACKSON, JESSICA |
| UB IN: PAUL,STEPHANIE | 05:41 | | | |
| UB OUT: COSTA,SIMONE | 05:41 | | | |
| | 05:30 | | | FOUL by JACKSON, JESSICA |
| OOD! FT by ROBERTS, PACHIS | 05:30 | 50-60 | V 10 | |
| OOD! FT by ROBERTS, PACHIS | 05:30 | 50-61 | V 11 | |
| | 05:21 | | | TURNOVER by MASON, JAILYN |
| TEAL by ARMBRISTER, SHANEA | 05:19 | | | |
| OOD! JUMPER by ROBINSON, CALIYA [PNT] | 05:12 | 50-63 | V 13 | |
| SSIST by PAUL, STEPHANIE | 05:12 | | | |
| 2 · · | 04:57 | 52-63 | V 11 | GOOD! JUMPER by JACKSON, JESSICA [PNT |
| | 04:57 | | | ASSIST by COSPER, DEVIN |
| JRNOVER by ROBINSON, CALIYA | 04:34 | | | ,, |
| | 04:34 | | | TIMEOUT media |
| OUL by ROBINSON, CALIYA | 04:24 | | | |
| | 04:24 | 53-63 | V 10 | GOOD! FT by JACKSON, JESSICA |
| | 04:24 | 54-63 | V 10 V 9 | GOOD! FT by JACKSON, JESSICA |
| UB IN: WASHINGTON.HALLE | 04:24 | 54-05 | və | |
| UB OUT: ROBINSON,CALIYA | 04:24 | | | |
| | 04:24 | | | FOUL by MASON, JAILYN |
| | | | | FOUL by MASON, JAILYN |
| OUL by CLARK, HALEY | 04:14 | | | |
| JRNOVER by CLARK, HALEY | 04:14 | | | |
| | 04:01 | | | MISSED 3PTR by MONK, MALICA |
| EBOUND (DEF) by ARMBRISTER, SHANEA | 04:01 | | | |
| ISSED JUMPER by PAUL, STEPHANIE | 03:29 | | | |
| | 03:29 | | | REBOUND (DEF) by MONK,MALICA |
| | 03:09 | | | MISSED JUMPER by MASON, JAILYN |
| EBOUND (DEF) by CLARK,HALEY | 03:09 | | | |
| | 03:04 | | | FOUL by MONK,MALICA |
| ISSED FT by CLARK, HALEY | 03:04 | | | |
| EBOUND (DEADB) by TEAM | 03:04 | | | |
| OOD! FT by CLARK, HALEY | 03:04 | 54-64 | V 10 | |
| UB IN: ROBINSON,CALIYA | 03:04 | | | |
| UB OUT: PAUL,STEPHANIE | 03:04 | | | |
| | 02:48 | | | MISSED JUMPER by MASON, JAILYN |
| | 02:48 | | | REBOUND (DEADB) by TEAM |
| OUL by WASHINGTON, HALLE | 02:46 | | | |
| | 02:46 | | | MISSED FT by JACKSON, JESSICA |
| | 02:46 | | | REBOUND (DEADB) by TEAN |
| | 02:46 | | | MISSED FT by JACKSON, JESSICA |
| EBOUND (DEF) by ROBINSON,CALIYA | 02:46 | | | |
| ISSED JUMPER by ARMBRISTER, SHANEA | 02:25 | | | |
| | 02:25 | | | REBOUND (DEF) by COSPER, DEVIN |
| | 02:25 | | | MISSED 3PTR by SWENSON, KEIRYN |
| EBOUND (DEF) by ARMBRISTER, SHANEA | 02:05 | | | MICOLD OF THEY OWENGON, NEIGHT |
| JRNOVER by ROBINSON,CALIYA | 02.05 | | | |
| | | | | |
| | 01:45 | | | |
| | 01:45 | | | REBOUND (OFF) by JACKSON, JESSICA |
| OUL by WASHINGTON, HALLE | 01:39 | | | |
| | 01:39 | 55-64 | V 9 | GOOD! FT by JACKSON, JESSICA |
| | 01:39 | 56-64 | V 8 | GOOD! FT by JACKSON, JESSICA |
| MEOUT 30SEC | 01:39 | | | |
| JB IN: COSTA,SIMONE | 01:39 | | | |
| | 01:39 | | | |
| JB OUT: WASHINGTON, HALLE | | | | |
| - | 01:33 | | | |
| ISSED JUMPER by COSTA, SIMONE | 01:33 01:33 | | | |
| IISSED JUMPER by COSTA,SIMONE EBOUND (OFF) by ARMBRISTER,SHANEA | | | | |
| UB OUT: WASHINGTON,HALLE IISSED JUMPER by COSTA,SIMONE EBOUND (OFF) by ARMBRISTER,SHANEA IISSED 3PTR by ARMBRISTER,SHANEA | 01:33 | | | REBOUND (DEF) by COSPER, DEVIN |

| VISITORS: UGA | Time | Score | Margin | HOME: ARKANSAS |
|--------------------------------|-------|-------|--------|---|
| TIMEOUT 30SEC | 01:05 | | | |
| | 01:05 | | | SUB IN: ZIMMERMAN, BAILEY |
| | 01:05 | | | SUB OUT: JACKSON, JESSICA |
| | 01:02 | | | FOUL by MONK, MALICA |
| MISSED FT by CLARK, HALEY | 01:02 | | | |
| REBOUND (DEADB) by TEAM | 01:02 | | | |
| GOOD! FT by CLARK, HALEY | 01:02 | 59-65 | V 6 | |
| | 01:02 | | | SUB IN: JACKSON, JESSICA |
| | 01:02 | | | SUB OUT: ZIMMERMAN, BAILEY |
| | 00:51 | 62-65 | V 3 | GOOD! 3PTR by SWENSON, KEIRYN |
| | 00:51 | | | ASSIST by MONK, MALICA |
| | 00:47 | | | FOUL by MONK, MALICA |
| MISSED FT by CLARK, HALEY | 00:47 | | | |
| REBOUND (DEADB) by TEAM | 00:47 | | | |
| GOOD! FT by CLARK, HALEY | 00:47 | 62-66 | V 4 | |
| | 00:41 | 64-66 | V 2 | GOOD! LAYUP by MONK, MALICA [FB/PNT] |
| | 00:32 | | | FOUL by SWENSON KEIRYN |
| GOOD! FT by ARMBRISTER, SHANEA | 00:32 | 64-67 | V 3 | |
| GOOD! FT by ARMBRISTER, SHANEA | 00:32 | 64-68 | V 4 | |
| | 00:16 | | | MISSED JUMPER by MONK.MALICA |
| | 00:16 | | | REBOUND (OFF) by MASON, JAILYN |
| | 00:14 | | | MISSED JUMPER by MASON, JAILYN |
| | 00:14 | | | REBOUND (OFF) by JACKSON, JESSICA |
| | 00:11 | 66-68 | V 2 | GOOD! LAYUP by JACKSON, JESSICA [PNT] |
| TIMEOUT 30SEC | 00:11 | | | , <u>,</u> |
| | 00:11 | | | SUB IN: ZIMMERMAN, BAILEY |
| | 00:11 | | | SUB OUT: JACKSON, JESSICA |
| | 00:09 | | | FOUL by COSPER, DEVIN |
| MISSED FT by ROBERTS, PACHIS | 00:09 | | | |
| REBOUND (DEADB) by TEAM | 00:09 | | | |
| GOOD! FT by ROBERTS, PACHIS | 00:09 | 66-69 | V 3 | |
| | 00:09 | 00 00 | VÖ | TIMEOUT TEAM |
| | 00:09 | | | SUB IN: JACKSON, JESSICA |
| | 00:09 | | | SUB OUT: COSPER.DEVIN |
| | 00:02 | | | MISSED 3PTR by JACKSON, JESSICA |
| | 00:02 | | | REBOUND (OFF) by JACKSON, JESSICA |
| | 00:02 | | | MISSED LAYUP by JACKSON, JESSICA |
| REBOUND (DEADB) by TEAM | 00:00 | | | WIGGED LATOF BY JACKSON, JESSICA |
| TEDOUND (DEADD) BY TEAM | 00.00 | | | |

UGA 69, ARKANSAS 66

| Period 4-only | In Paint | Off T/O | 2nd Chance | Fast Break | Bench | |
|---------------|-------------|------------|---------------|---------------|-------|------------------------|
| UGA | 6 | 4 | 0 | 0 | 6 | Score tied - 0 times |
| AR | 8 | 8 | 7 | 7 | 6 | Lead changed - 0 times |

UGA vs ARKANSAS 2/2/2017; 7 p.m. at Fayetteville, Ark. (Bud Walton Arena) Scoring/Runs Reference

| UGA | | Score | Marg | | ARKANSAS |
|----------------------------------|---|-------|------|---|-------------------------------|
| 09:42 - ARMBRISTER 3PTR | 3 | 3-0 | -3 | | |
| | | 3-3 | 0 | 3 | MASON 3PTR - 08:54 |
| 08:34 - ROBERTS 3PTR | 3 | 6-3 | -3 | | |
| | | 6-6 | 0 | 3 | JACKSON 3PTR [F] - 08:03 |
| | | 6-8 | 2 | 2 | WILLIAMS LAYUP [P] - 07:24 |
| | | 6-9 | 3 | 1 | MONK FT - 06:49 |
| 06:40 - ARMBRISTER JUMPER | 2 | 8-9 | 1 | | |
| | | 8-11 | 3 | 2 | MONK LAYUP [P] - 06:23 |
| 05:22 - CLARK JUMPER | 2 | 10-11 | 1 | | |
| | | 10-12 | 2 | 1 | JACKSON FT - 04:52 |
| | | 10-13 | 3 | 1 | JACKSON FT - 04:52 |
| 04:34 - ENGRAM LAYUP [P] | 2 | 12-13 | 1 | | |
| 04:14 - ARMBRISTER JUMPER | 2 | 14-13 | -1 | | |
| 03:42 - ARMBRISTER LAYUP [P] | 2 | 16-13 | -3 | | |
| | | 16-16 | 0 | 3 | JACKSON 3PTR [F] - 02:56 |
| 01:53 - ROBERTS LAYUP [P] [F] | 2 | 18-16 | -2 | | |

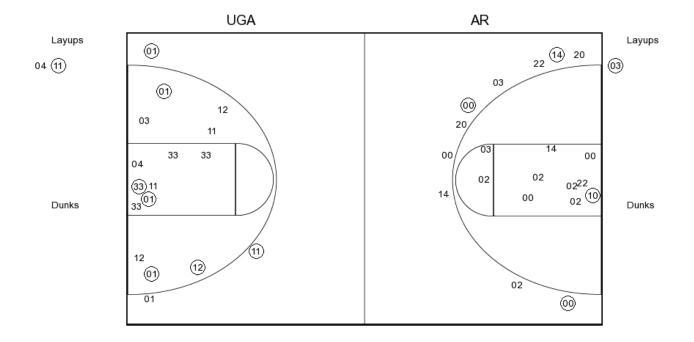
| UGA | | Score | Marg | | ARKANSAS |
|----------------------------------|---|-------|--------|---|-------------------------------|
| | | 18-19 | 1 | 3 | JACKSON 3PTR - 08:38 |
| | | 18-22 | 4 | 3 | COSPER 3PTR - 08:25 |
| | | 18-24 | 6 | 2 | MASON LAYUP [P] - 07:49 |
| 07:29 - ROBINSON FT | 1 | 19-24 | 5 | | |
| | | 19-27 | 8 | 3 | ZIMMERMAN 3PTR - 07:04 |
| 06:44 - ROBINSON LAYUP [P] | 2 | 21-27 | 6 | | |
| | | 21-28 | 7 | 1 | JACKSON FT - 05:54 |
| 05:36 - ROBINSON LAYUP [P] | 2 | 23-28 | 5 | | |
| 04:52 - ROBINSON LAYUP [P] | 2 | 25-28 | 3 | | |
| 03:54 - CLARK FT | 1 | 26-28 | 2 | | |
| | | 26-30 | 4 | 2 | WILLIAMS LAYUP [P] - 03:43 |
| 02:15 - ENGRAM LAYUP [P] | 2 | 28-30 | 2 | | |
| 01:46 - ROBINSON LAYUP [P] | 2 | 30-30 | 0 | | |
| 01:10 - ROBERTS LAYUP [P] [F] | 2 | 32-30 | -2 | | |
| | | 32-32 | 0 | 2 | MONK JUMPER [P] - 00:51 |
| 00:30 - ENGRAM FT | 1 | 33-32 | -1 | | |
| 00:30 - ENGRAM FT | 1 | 34-32 | -2 | | |
| Period 4 | | | | | |
| UGA | | Sco | re Mai | g | ARKANSAS |
| | | 55-4 | 3 -12 | 1 | JACKSON FT - 09:28 |
| | | 55-4 | 4 -11 | 1 | JACKSON FT - 08:41 |
| | | 55-4 | 5 -10 | 1 | JACKSON FT - 08:41 |

| UGA | | Score | Marg | | ARKANSAS |
|---------------------------------|---|-------|------|---|--------------------------------|
| 09:52 - ROBINSON LAYUP [P] | 2 | 36-32 | -4 | _ | |
| | _ | 36-34 | -2 | 2 | WILLIAMS LAYUP [P] - 08:33 |
| 08:17 - ARMBRISTER 3PTR | 3 | 39-34 | -5 | | |
| 07:16 - ROBERTS 3PTR | 3 | 42-34 | -8 | | |
| | | 42-36 | -6 | 2 | ZIMMERMAN LAYUP [P] - 06:55 |
| 05:47 - WASHINGTON LAYUP [P] | 2 | 44-36 | -8 | | |
| | | 44-39 | -5 | 3 | COSPER 3PTR - 05:02 |
| 04:49 - WASHINGTON LAYUP [P] | 2 | 46-39 | -7 | | |
| 04:10 - WASHINGTON FT | 1 | 47-39 | -8 | | |
| 03:18 - ROBINSON FT | 1 | 48-39 | -9 | | |
| 02:55 - ENGRAM FT | 1 | 49-39 | -10 | | |
| | | 49-40 | -9 | 1 | JACKSON FT - 02:38 |
| 01:44 - COSTA FT | 1 | 50-40 | -10 | | |
| 01:44 - COSTA FT | 1 | 51-40 | -11 | | |
| 01:04 - COSTA LAYUP [P] | 2 | 53-40 | -13 | | |
| | | 53-42 | -11 | 2 | WILSON LAYUP [P] - 00:50 |
| 00:19 - ROBINSON LAYUP [P] | 2 | 55-42 | -13 | | |

| | | 55-44 -11 | 1 | JACKSON FT - 08:41 |
|--------------------------------|---|-----------|---|----------------------------------|
| | | 55-45 -10 | 1 | JACKSON FT - 08:41 |
| 07:52 - ROBINSON LAYUP [P] | 2 | 57-45 -12 | | |
| | | 57-47 -10 | 2 | JACKSON LAYUP [P] [F] - 07:28 |
| 07:13 - ROBINSON LAYUP [P] | 2 | 59-47 -12 | | |
| | | 59-50 -9 | 3 | MASON 3PTR - 06:09 |
| 05:30 - ROBERTS FT | 1 | 60-50 -10 | | |
| 05:30 - ROBERTS FT | 1 | 61-50 -11 | | |
| 05:12 - ROBINSON JUMPEF [P] | 2 | 63-50 -13 | | |
| | | 63-52 -11 | 2 | JACKSON JUMPER [P] - 04:57 |
| | | 63-53 -10 | 1 | JACKSON FT - 04:24 |
| | | 63-54 -9 | 1 | JACKSON FT - 04:24 |
| 03:04 - CLARK FT | 1 | 64-54 -10 | | |
| | | 64-55 -9 | 1 | JACKSON FT - 01:39 |
| | | 64-56 -8 | 1 | JACKSON FT - 01:39 |
| | | 64-59 -5 | 3 | COSPER 3PTR [F] - 01:12 |
| 01:02 - CLARK FT | 1 | 65-59 -6 | | |
| | | 65-62 -3 | 3 | SWENSON 3PTR - 00:51 |
| 00:47 - CLARK FT | 1 | 66-62 -4 | | |
| | | 66-64 -2 | 2 | MONK LAYUP [P][F] - 00:41 |
| 00:32 - ARMBRISTER FT | 1 | 67-64 -3 | | |
| 00:32 - ARMBRISTER FT | 1 | 68-64 -4 | | |
| | | 68-66 -2 | 2 | JACKSON LAYUP [P] - 00:11 |
| 00:09 - ROBERTS FT | 1 | 69-66 -3 | | |

UGA vs ARKANSAS OFFICIAL SHOT CHART 2/2/2017 at Fayetteville, Ark. (Bud Walton Arena)

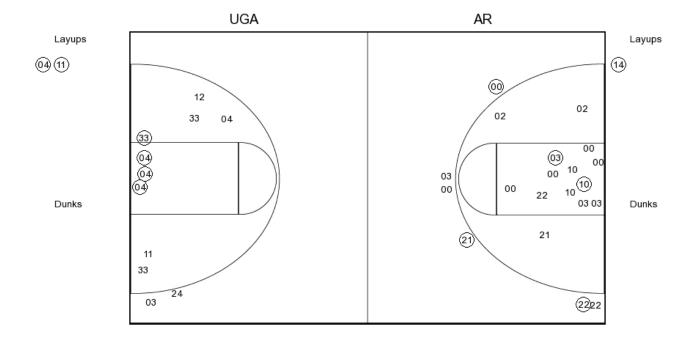
PERIOD 1




| UGA PERIOD 1 | | AR PERIOD 1 | |
|----------------|----|----------------|----|
| FG Made | 14 | FG Made | 11 |
| FG Attempted | 32 | FG Attempted | 42 |
| 3PFG Made | 2 | 3PFG Made | 6 |
| 3PFG Attempted | 5 | 3PFG Attempted | 16 |

2/2/2017 at Fayetteville, Ark. (Bud Walton Arena)

PERIOD 2



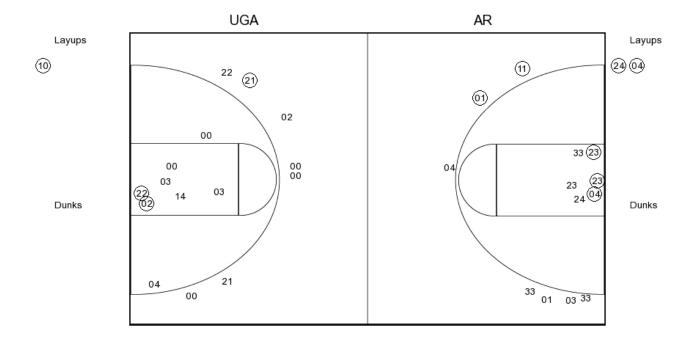


AR PERIOD 2 FG Made

FG Attempted 3PFG Made **3PFG Attempted**

UGA vs ARKANSAS OFFICIAL SHOT CHART 2/2/2017 at Fayetteville, Ark. (Bud Walton Arena)

PERIOD 3



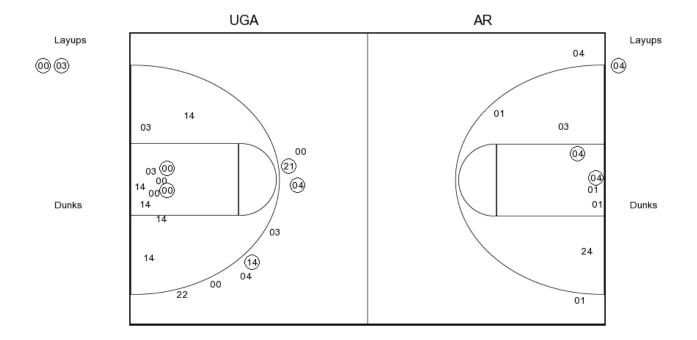
| UGA | PERIC | <u> DD 3</u> |
|-----|-------|--------------|
| | | |

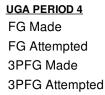
| FG Made | 10 |
|----------------|----|
| FG Attempted | 25 |
| 3PFG Made | 2 |
| 3PFG Attempted | 9 |

| AR PERIOD 3 | |
|----------------|----|
| FG Made | 11 |
| FG Attempted | 37 |
| 3PFG Made | 4 |
| 3PFG Attempted | 15 |

2/2/2017 at Fayetteville, Ark. (Bud Walton Arena)

PERIOD 4



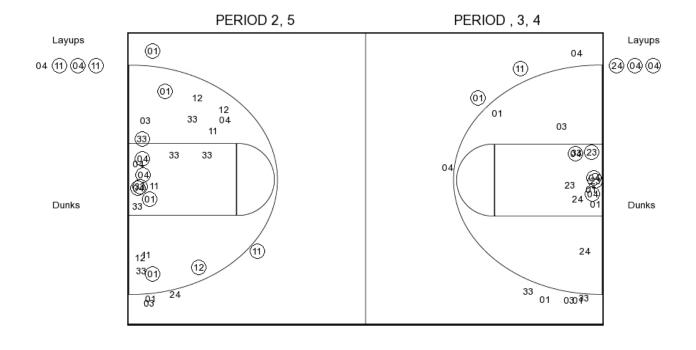


AR PERIOD 4

FG Made FG Attempted 3PFG Made **3PFG Attempted**

2/2/2017 at Fayetteville, Ark. (Bud Walton Arena)

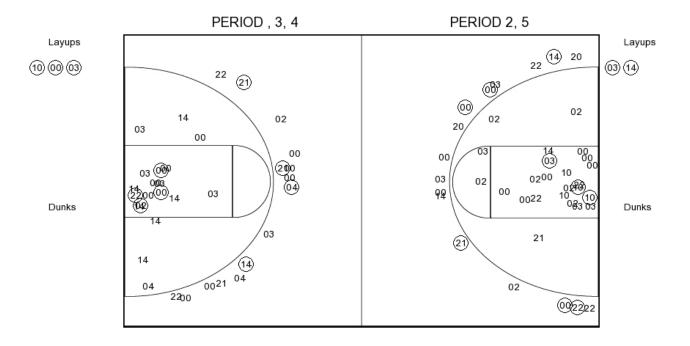
UGA



| | UGA PERIOD 2 |
|----|----------------|
| 14 | FG Made |
| 32 | FG Attempted |
| 2 | 3PFG Made |
| 5 | 3PFG Attempted |
| | 32 2 |

2/2/2017 at Fayetteville, Ark. (Bud Walton Arena)

ARKANSAS



| <u>AR PERIOD 1</u> |
|--------------------|
|--------------------|

| FG Made | 11 |
|----------------|----|
| FG Attempted | 42 |
| 3PFG Made | 6 |
| 3PFG Attempted | 16 |

AR PERIOD 2 FG Made FG Attempted 3PFG Made **3PFG Attempted**